

Aquis Park Gold Coast QLD Professional Race 7: ABC BUILDING ONE TEAM RATINGS BAND 0 - 58 Handicap - 1350m



03 December 2022 - 16:10

Track Rating: Good 4, Weather: Overcast, Rail Position: +2m 950-350m C/way

Section Field		s			Overall 1:19.54 (0:10.73)	1200m 1:08.81 (0:10.89)	1000m 0:57.92 (0:11.32)	800m 0:46.60 (0:11.30)	600m 0:35.30 (0:11.65)	400m 0:23.65 (0:11.57)	Last 600m 0:35.30	
Rank	TAI	B Horse/Jockey	Top Speed [km/h]	Fastest Section								Distance Travelled [m]
1	2	RAMOKA	66.6	0:11.01	1:19.54 [1]	1:08.40 [6]	0:57.39 [6]	0:46.31 [4]	0:34.96 [4]	0:23.65 [2]	0:34.96	
		Melea Castle	1000m	1200m	(0:11.14)	(0:11.01)	(0:11.08)	(0:11.35)	(0:11.31)	(0:11.57)		
2	8	GRACIE BLUE	65.6	0:11.11	1:19.56 [2]	1:08.43 [5]	0:57.32 [7]	0:46.03 [7]	0:34.62 [7]	0:23.14 [8]	0:34.62	-8
		Rikki Jamieson	1200m	1200m	(0:11.13)	(0:11.11)	(0:11.29)	(0:11.41)	(0:11.48)	(0:11.33)		
3	9	PIXIE MAGIC	66.9	0:10.73	1:19.62 [3]	1:08.89 [1]	0:57.79 [2]	0:46.40 [3]	0:35.06 [3]	0:23.53 [4]	0:35.06	-2
		Robbie Fradd	1200m	Overall	(0:10.73)	(0:11.10)	(0:11.39)	(0:11.34)	(0:11.53)	(0:11.48)		
4	5	FEDERAL AGENT	67.5	0:10.80	1:20.20 [4]	1:08.93 [7]	0:58.13 [3]	0:47.17 [2]	0:35.85 [1]	0:24.28 [1]	0:35.85	-1
		Craig Robertson	1000m	1200m	(0:11.27)	(0:10.80)	(0:10.96)	(0:11.32)	(0:11.57)	(0:11.92)		
5	10	SKILLED ARTIST	66.5	0:11.12	1:20.36 [5]	1:08.90 [8]	0:57.73 [8]	0:46.52 [9]	0:35.40 [9]	0:23.93 [9]	0:35.40	-5
		Lani Allen	1200m	800m	(0:11.46)	(0:11.17)	(0:11.21)	(0:11.12)	(0:11.47)	(0:11.81)		
6	11	XUANNU	67.9	0:10.77	1:20.78 [6]	1:10.01 [2]	0:59.16 [1]	0:47.84 [1]	0:36.54 [1]	0:24.86 [3]	0:36.54	-8
		Troy See	1200m	Overall	(0:10.77)	(0:10.85)	(0:11.32)	(0:11.30)	(0:11.68)	(0:11.98)		
7	3	TOP BABE	66.0	0:11.02	1:21.12 [7]	1:10.10 [3]	0:59.05 [4]	0:47.79 [5]	0:36.43 [5]	0:24.91 [5]	0:36.43	-9
		Karl Zechner	1200m	Overall	(0:11.02)	(0:11.05)	(0:11.26)	(0:11.36)	(0:11.52)	(0:11.86)		
8	7	CLEAR THE BILL	65.9	0:11.02	1:21.16 [8]	1:10.14 [4]	0:59.05 [5]	0:47.68 [6]	0:36.40 [6]	0:24.91 [6]	0:36.40	-6
		Micheal Hellyer	Overall	Overall	(0:11.02)	(0:11.09)	(0:11.37)	(0:11.28)	(0:11.49)	(0:11.99)		
9	12	RUSSIAN ROMEO	66.7	0:11.07	1:21.22 [9]	1:09.49 [9]	0:58.42 [9]	0:47.33 [8]	0:36.25 [8]	0:24.81 [7]	0:36.25	+4
		Brooke Ainsworth	800m	1200m	(0:11.73)	(0:11.07)	(0:11.09)	(0:11.08)	(0:11.44)	(0:11.82)		

Scratched: In Great Nic (#6), Vantastic (#1), World Charmer (#4)

Report Created: Sat 3 December 2022 16:27 GMT+ (Note: Timing is based on position data)

[] Ranking at each section and finish .:-..- No data available at this section

NA No data available

SCN Saddle cloth number
DNF Did not finish
DNT Did not track





Aquis Park Gold Coast QLD Professional Race 7: ABC BUILDING ONE TEAM RATINGS BAND 0 - 58 Handicap - 1350m



03 December 2022 - 16:10

Track Rating: Good 4, Weather: Overcast, Rail Position: +2m 950-350m C/way

 Section
 200m
 Last 600m

 Field Times
 0:12.08 (0:12.08)
 0:35.30

					,			
Rank	TAE	B Horse/Jockey	Top Speed [km/h]	Fastest Section		Margin		Distance Travelled [m]
1	2	RAMOKA	66.6	0:11.01	0:12.08 [1]	1:19.54	0:34.96	
		Melea Castle	1000m	1200m	(0:12.08)			
2	8	GRACIE BLUE	65.6	0:11.11	0:11.81 [3]	0.1L	0:34.62	-8
		Rikki Jamieson	1200m	1200m	(0:11.81)			
3	9	PIXIE MAGIC	66.9	0:10.73	0:12.05 [2]	0.3L	0:35.06	-2
		Robbie Fradd	1200m	Overall	(0:12.05)			
4	5	FEDERAL AGENT	67.5	0:10.80	0:12.36 [4]	3.6L	0:35.85	-1
		Craig Robertson	1000m	1200m	(0:12.36)			
5	10	SKILLED ARTIST	66.5	0:11.12	0:12.12 [9]	4.4L	0:35.40	-5
		Lani Allen	1200m	800m	(0:12.12)			
6	11	XUANNU	67.9	0:10.77	0:12.88 [5]	6.9L	0:36.54	-8
		Troy See	1200m	Overall	(0:12.88)			
7	3	TOP BABE	66.0	0:11.02	0:13.05 [6]	8.7L	0:36.43	-9
		Karl Zechner	1200m	Overall	(0:13.05)			
8	7	CLEAR THE BILL	65.9	0:11.02	0:12.92 [8]	8.9L	0:36.40	-6
		Micheal Hellyer	Overall	Overall	(0:12.92)			
9	12	RUSSIAN ROMEO	66.7	0:11.07	0:12.99 [7]	9.2L	0:36.25	+4
		Brooke Ainsworth	800m	1200m	(0:12.99)			

Scratched: In Great Nic (#6), Vantastic (#1), World Charmer (#4)

Report Created: Sat 3 December 2022 16:27 GMT+ (Note: Timing is based on position data)

[] Ranking at each section and finish .:-..- No data available at this section

NA

No data available at this sec No data available SCN Saddle cloth number
DNF Did not finish
DNT Did not track





Horse/Jockey Name	Ramoka
Final Rank	1
Fastest Section Time (Section)	0:11.01 (1200m)
Top Speed [km/h] (Section)	66.6 (1000m)
Race State	Finished



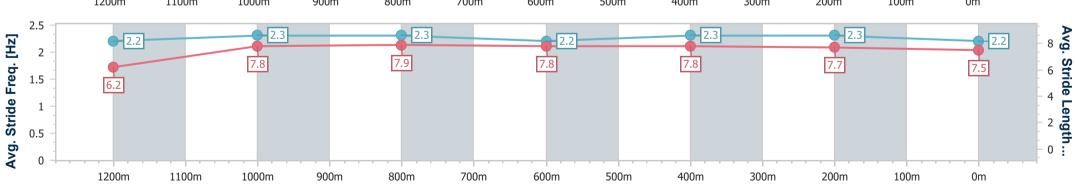
Race 7: ABC BUILDING ONE TEAM RATINGS BAND 0 - 58 Handicap - 1350m



03 December 2022 - 16:10

Track Rating: Good 4. Weather: Overcast, Rail Position: +2m 950-

		riiisiieu				350m C/way							
Section	Overall	1200m	1000m	800m	600m	400m	200m						
Section Times	1:19.54 [1] (0:11.14)	1:08.40 [6] (0:11.01)	0:57.39 [6] (0:11.08)	0:46.31 [4] (0:11.35)	0:34.96 [4] (0:11.31)	0:23.65 [2] (0:11.57)	0:12.08 [1] (0:12.08)						
Average Speed [km/	h] 48.5	65.3	65.2	63.8	64.6	62.6	59.5						
Top Speed [km/h]	64.1	66.5	66.6	65.0	65.8	63.7	61.4						
Avg. Dist. to Rail [m	1.9	0.4	0.9	1.6	2.6	6.9	10.1						
Avg. Stride Freq. [H	z] 2.2	2.3	2.3	2.2	2.3	2.3	2.2						
Avg. Stride Length [m] 6.2	7.8	7.9	7.8	7.8	7.7	7.5						
0 3 48.5 6 9		65.3		65.2		63.8		64.6		62.6		59.5	- 80 - 60 - 40 - 20
1200	m 1100m	1000m	900m	800m	700m	600m	500m	400m	300m	200m	100m	0m	



Report Created: Sat 3 December 2022 16:27 GMT+10

Ranking at each section and finish []

No data available at this section -:----

No data available NA





Horse/Jockey Name	Gracie Blue
Final Rank	2
Fastest Section Time (Section)	0:11.11 (1200m)
Top Speed [km/h] (Section)	65.6 (1200m)
Race State	Finished



Race 7: ABC BUILDING ONE TEAM RATINGS BAND 0 - 58 Handicap - 1350m



03 December 2022 - 16:10

Track Rating: Good 4, Weather: Overcast, Rail Position: +2m 950-350m C/way

										ooom o/may			
Section	Overall	1200m	1000m	800m	600m	400m	200m						
Section Times	1:19.56 [2] (0:11.13)	1:08.43 [5] (0:11.11)	0:57.32 [7] (0:11.29)	0:46.03 [7] (0:11.41)	0:34.62 [7] (0:11.48)	0:23.14 [8] (0:11.33)	0:11.81 [3] (0:11.81)						
Average Speed [km/h]	48.6	64.8	63.3	62.9	62.5	63.6	61.0						
Top Speed [km/h]	64.1	65.6	64.4	64.3	64.0	64.6	63.6						
Avg. Dist. to Rail [m]	1.0	1.1	1.0	0.8	0.7	0.7	1.9						
Avg. Stride Freq. [Hz]	2.2	2.4	2.4	2.3	2.3	2.4	2.4						
vg. Stride Length [m]	6.1	7.5	7.5	7.6	7.4	7.3	7.1						
3 - 48.6 6 - 9 - 12 -		7		7		7		8		3		61	Average Speed [km
1200m	1100m	1000m	900m	800m	700m	600m	500m	400m	300m	200m	100m	0m	
2.5 - 2.2 1.5 - 6.1 1 - 0.5 -		7.5		7.5		7.6]	7.4		7.3		7.1	8 6 4 2 0

600m

500m

400m

300m

200m

Report Created: Sat 3 December 2022 16:27 GMT+10

1100m

1000m

900m

800m

700m

[] Ranking at each section and finish

-:--- No data available at this section

1200m

NA No data available



0m

Page 4/11



Horse/Jockey Name	Pixie Magic
Final Rank	3
Fastest Section Time (Section)	0:10.73 (Overall)
Top Speed [km/h] (Section)	66.9 (1200m)
Race State	Finished



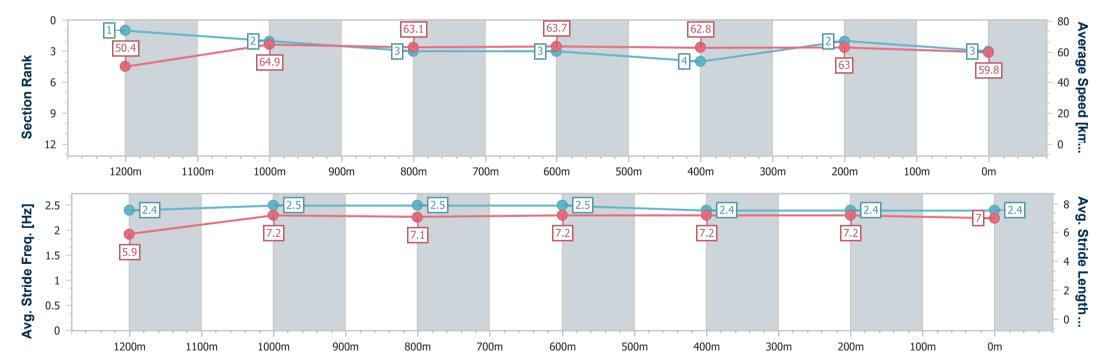
Race 7: ABC BUILDING ONE TEAM RATINGS BAND 0 - 58 Handicap - 1350m



03 December 2022 - 16:10

Track Rating: Good 4, Weather: Overcast, Rail Position: +2m 950-350m C/way

Section	Overall	1200m	1000m	800m	600m	400m	200m
Section Times	1:19.62 [3] (0:10.73)	1:08.89 [1] (0:11.10)	0:57.79 [2] (0:11.39)	0:46.40 [3] (0:11.34)	0:35.06 [3] (0:11.53)	0:23.53 [4] (0:11.48)	0:12.05 [2] (0:12.05)
Average Speed [km/h]	50.4	64.9	63.1	63.7	62.8	63.0	59.8
Top Speed [km/h]	65.9	66.9	64.1	64.3	63.6	64.2	62.5
Avg. Dist. to Rail [m]	8.7	1.6	0.9	0.8	1.2	7.7	11.5
Avg. Stride Freq. [Hz]	2.4	2.5	2.5	2.5	2.4	2.4	2.4
Avg. Stride Length [m]	5.9	7.2	7.1	7.2	7.2	7.2	7.0



600m

400m

300m

200m

Report Created: Sat 3 December 2022 16:27 GMT+10

1100m

1000m

900m

800m

700m

Ranking at each section and finish []

No data available at this section -0----

1200m

No data available NA



0m

Page 5/11



Horse/Jockey Name	Federal Agent
Final Rank	4
Fastest Section Time (Section)	0:10.80 (1200m)
Top Speed [km/h] (Section)	67.5 (1000m)
Race State	Finished



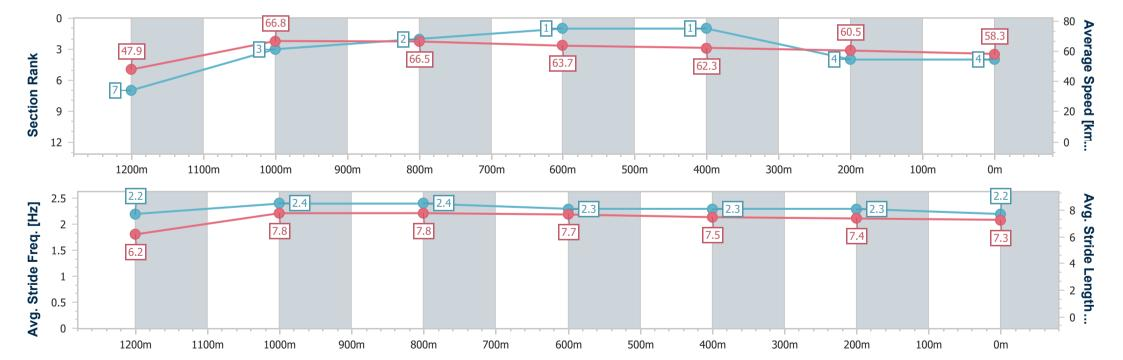
Race 7: ABC BUILDING ONE TEAM RATINGS BAND 0 - 58 Handicap - 1350m



03 December 2022 - 16:10

Track Rating: Good 4, Weather: Overcast, Rail Position: +2m 950-350m C/way

Section	Overall	1200m	1000m	800m	600m	400m	200m
Section Times	1:20.20 [4] (0:11.27)	1:08.93 [7] (0:10.80)	0:58.13 [3] (0:10.96)	0:47.17 [2] (0:11.32)	0:35.85 [1] (0:11.57)	0:24.28 [1] (0:11.92)	0:12.36 [4] (0:12.36)
Average Speed [km/h]	47.9	66.8	66.5	63.7	62.3	60.5	58.3
Top Speed [km/h]	66.9	67.5	67.5	65.4	63.2	61.7	60.1
Avg. Dist. to Rail [m]	5.5	0.9	2.2	1.0	0.2	4.3	6.5
Avg. Stride Freq. [Hz]	2.2	2.4	2.4	2.3	2.3	2.3	2.2
Avg. Stride Length [m]	6.2	7.8	7.8	7.7	7.5	7.4	7.3



Report Created: Sat 3 December 2022 16:27 GMT+10

[] Ranking at each section and finish

-:--- No data available at this section

NA No data available



Page 6/11



Horse/Jockey Name	Skilled Artist
Final Rank	5
Fastest Section Time (Section)	0:11.12 (800m)
Top Speed [km/h] (Section)	66.5 (1200m)
Race State	Finished



Race 7: ABC BUILDING ONE TEAM RATINGS BAND 0 - 58 Handicap - 1350m



03 December 2022 - 16:10

Track Rating: Good 4, Weather: Overcast, Rail Position: +2m 950-350m C/way

										coom critay			
Section	Overall	1200m	1000m	800m	600m	400m	200m						
Section Times	1:20.36 [5] (0:11.46)	1:08.90 [8] (0:11.17)	0:57.73 [8] (0:11.21)	0:46.52 [9] (0:11.12)	0:35.40 [9] (0:11.47)	0:23.93 [9] (0:11.81)	0:12.12 [9] (0:12.12)						
Average Speed [km/h]	47.1	64.5	64.2	64.3	62.8	61.3	59.4						
Top Speed [km/h]	62.8	66.5	66.0	66.2	64.5	63.6	62.3						
Avg. Dist. to Rail [m]	7.1	1.2	0.4	1.0	0.5	6.3	9.7						
Avg. Stride Freq. [Hz]	2.3	2.5	2.5	2.4	2.4	2.4	2.4						
Avg. Stride Length [m]	5.8	7.3	7.1	7.3	7.1	7.1	6.9						
0 3 - 47.1 6 - 9 12 -		8		9		9		62.8		9		59.4	80 Average Speed [km
1200m	1100m	1000m	900m	800m	700m	600m	500m	400m	300m	200m	100m	0m	
2.5 2 1.5 0.5		7.3		7.1		7.3		7.1		7.1		6.9	Avg. Stride Length

600m

500m

400m

300m

200m

Report Created: Sat 3 December 2022 16:27 GMT+10

1100m

1000m

900m

800m

700m

[] Ranking at each section and finish

-:--- No data available at this section

1200m

NA No data available



0m

Page 7/11



Horse/Jockey Name	Xuannu
Final Rank	6
Fastest Section Time (Section)	0:10.77 (Overall)
Top Speed [km/h] (Section)	67.9 (1200m)
Race State	Finished



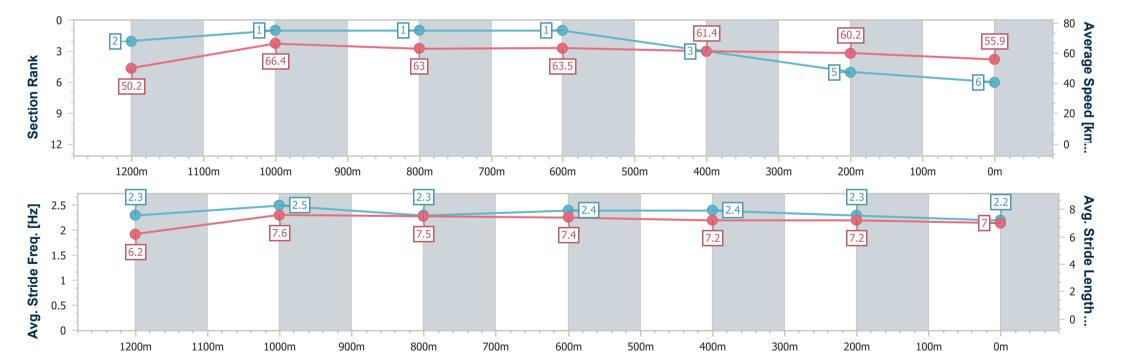
Race 7: ABC BUILDING ONE TEAM RATINGS BAND 0 - 58 Handicap - 1350m



03 December 2022 - 16:10

Track Rating: Good 4, Weather: Overcast, Rail Position: +2m 950-350m C/way

Section	Overall	1200m	1000m	800m	600m	400m	200m
Section Times	1:20.78 [6] (0:10.77)	1:10.01 [2] (0:10.85)	0:59.16 [1] (0:11.32)	0:47.84 [1] (0:11.30)	0:36.54 [1] (0:11.68)	0:24.86 [3] (0:11.98)	0:12.88 [5] (0:12.88)
Average Speed [km/h]	50.2	66.4	63.0	63.5	61.4	60.2	55.9
Top Speed [km/h]	66.9	67.9	64.4	65.1	63.0	62.1	59.3
Avg. Dist. to Rail [m]	4.9	1.5	1.3	1.0	0.6	3.4	4.4
Avg. Stride Freq. [Hz]	2.3	2.5	2.3	2.4	2.4	2.3	2.2
Avg. Stride Length [m]	6.2	7.6	7.5	7.4	7.2	7.2	7.0



Report Created: Sat 3 December 2022 16:27 GMT+10

[] Ranking at each section and finish

-:--- No data available at this section

NA No data available



Page 8/11



Horse/Jockey Name	Top Babe
Final Rank	7
Fastest Section Time (Section)	0:11.02 (Overall)
Top Speed [km/h] (Section)	66.0 (1200m)
Race State	Finished



Race 7: ABC BUILDING ONE TEAM RATINGS BAND 0 - 58 Handicap - 1350m



03 December 2022 - 16:10

Track Rating: Good 4, Weather: Overcast, Rail Position: +2m 950-

	Otato		monea					muon ruun	.g. 000u 4, 110	350m C/way	rum r controlli	- 2111 000-	
Section	Overall	1200m	1000m	800m	600m	400m	200m						
Section Times	1:21.12 [7] (0:11.02)	1:10.10 [3] (0:11.05)	0:59.05 [4] (0:11.26)	0:47.79 [5] (0:11.36)	0:36.43 [5] (0:11.52)	0:24.91 [5] (0:11.86)	0:13.05 [6] (0:13.05)						
verage Speed [km/h]	49.1	65.3	63.3	62.9	62.0	60.9	55.1						
Top Speed [km/h]	65.1	66.0	65.0	64.8	65.1	62.3	57.8						
Avg. Dist. to Rail [m]	3.4	1.6	1.7	1.5	1.1	1.6	3.2						
vg. Stride Freq. [Hz]	2.2	2.4	2.4	2.3	2.4	2.3	2.2						
vg. Stride Length [m]	6.1	7.5	7.4	7.5	7.2	7.3	6.9						
3 - 3 - 49.1 9 - 12 -		65.3		5		5		5		60.9		7	- 80 - 60 - 40 - 20 - 0
1200m 2.5 2 -	1100m	1000m	900m	800m	700m	600m	500m	400m	300m	200m 2.3 7.3	100m	0m 2.2 6.9	- 8 - 6 - 2 - 2

Report Created: Sat 3 December 2022 16:27 GMT+10

1100m

1000m

900m

800m

700m

600m

500m

400m

300m

200m

Ranking at each section and finish []

No data available at this section -:----

1200m

No data available NA



0m



Horse/Jockey Name	Clear The Bill
Final Rank	8
Fastest Section Time (Section)	0:11.02 (Overall)
Top Speed [km/h] (Section)	65.9 (Overall)
Race State	Finished



Race 7: ABC BUILDING ONE TEAM RATINGS BAND 0 - 58 Handicap - 1350m



03 December 2022 - 16:10

Track Rating: Good 4, Weather: Overcast, Rail Position: +2m 950-350m C/wav

								·	,. 000a 4, 110a	350m C/way			
Section	Overall	1200m	1000m	800m	600m	400m	200m						
Section Times	1:21.16 [8] (0:11.02)	1:10.14 [4] (0:11.09)	0:59.05 [5] (0:11.37)	0:47.68 [6] (0:11.28)	0:36.40 [6] (0:11.49)	0:24.91 [6] (0:11.99)	0:12.92 [8] (0:12.92)						
verage Speed [km/h]	49.1	64.9	63.2	63.6	62.4	60.3	55.7						
Top Speed [km/h]	65.9	65.8	65.2	64.9	63.7	62.3	58.7						
vg. Dist. to Rail [m]	6.3	0.6	0.4	0.9	0.8	5.3	8.6						
vg. Stride Freq. [Hz]	2.4	2.5	2.4	2.4	2.4	2.4	2.3						
/g. Stride Length [m]	5.8	7.1	7.2	7.4	7.2	7.2	6.9						
3 - 4 - 49.1 9 - 12 -		5		63.2		63.6		6		8		55.7	- 60 - 40 - 20 - 0
1200m 2.5 2.4 2.5 1.5 1.5 0.5	1100m	1000m	900m	800m	700m	600m	500m	400m 2.4 7.2	300m	200m 2.4 7.2	100m	0m 2.3 6.9	

600m

500m

400m

300m

200m

Report Created: Sat 3 December 2022 16:27 GMT+10

1100m

1000m

900m

800m

700m

[] Ranking at each section and finish

-:--- No data available at this section

1200m

NA No data available



0m



Horse/Jockey Name	Russian Romeo
Final Rank	9
Fastest Section Time (Section)	0:11.07 (1200m)
Top Speed [km/h] (Section)	66.7 (800m)
Race State	Finished



Race 7: ABC BUILDING ONE TEAM RATINGS BAND 0 - 58 Handicap - 1350m



03 December 2022 - 16:10

Track Rating: Good 4, Weather: Overcast, Rail Position: +2m 950-

									3	350m C/way			
Section	Overall	1200m	1000m	800m	600m	400m	200m						
Section Times	1:21.22 [9] (0:11.73)	1:09.49 [9] (0:11.07)	0:58.42 [9] (0:11.09)	0:47.33 [8] (0:11.08)	0:36.25 [8] (0:11.44)	0:24.81 [7] (0:11.82)	0:12.99 [7] (0:12.99)						
Average Speed [km/h]	46.0	65.1	65.5	65.8	64.0	61.3	55.4						
Top Speed [km/h]	62.2	66.1	66.2	66.7	64.6	62.9	58.7						
Avg. Dist. to Rail [m]	7.4	1.2	1.8	3.4	3.1	8.4	13.0						
Avg. Stride Freq. [Hz]	2.1	2.3	2.3	2.3	2.3	2.2	2.1						
Avg. Stride Length [m]	6.3	8.1	8.1	8.1	7.9	7.8	7.3						
0 3 - 46 6 - 9 9 12 -		9		65.5		65.8		7		7		55.4	80 A 60 a 6
1200m	1100m	1000m	900m	800m	700m	600m	500m	400m	300m	200m	100m	0m	
2.5 2 1.5 6.3 1		8.1		8.1		8.1		7.9		7.8		7.3	8 00 00 00 00 00 00 00 00 00 00 00 00 00

Report Created: Sat 3 December 2022 16:27 GMT+10

1100m

1000m

900m

800m

700m

600m

500m

400m

300m

200m

Ranking at each section and finish []

No data available at this section -:----

1200m

No data available NA



0m