

Ipswich QLD Professional Race 7: IPSWICH EVENTS & ENTERTAINMENT CENTRE BENCHMARK 58 Handicap - 1100m 07 December 2022 - 17:51



Track Rating: Good 3, Weather: Fine, Rail Position: +4m Entire Course

Section Field		5				Overall 1:04.63 (0:08.25)	1000m 0:56.38 (0:10.51)	800m 0:45.87 (0:10.81)	600m 0:35.06 (0:11.39)	400m 0:23.67 (0:11.80)	200m 0:11.87 (0:11.87)		Last 600m 0:35.06	
Rank	TAE	Horse/Jockey	Barrier	Top Speed [km/h]	Fastest Section							Margin		Distance Travelled [m]
1	1	ATLANTIC WAY	6	70.3	0:08.35	1:04.63 [1]	0:56.28 [3]	0:45.87 [1]	0:35.06 [2]	0:23.67 [1]	0:11.85 [2]	1:04.63	0:35.06	
		Jake Molloy		1000m	Overall	(0:08.35)	(0:10.41)	(0:10.81)	(0:11.39)	(0:11.82)	(0:11.85)			
2	10	CASROCK	2	70.0	0:08.33	1:04.93 [2]	0:56.60 [2]	0:46.13 [2]	0:35.13 [3]	0:23.87 [2]	0:12.17 [1]	1.8L	0:35.13	+2
		Kyle Wilson-Taylor		1000m	Overall	(0:08.33)	(0:10.47)	(0:11.00)	(0:11.26)	(0:11.70)	(0:12.17)			
3	3	CORONEL	5	68.4	0:08.79	1:04.96 [3]	0:56.17 [8]	0:45.29 [8]	0:34.50 [8]	0:23.43 [8]	0:11.79 [5]	2L	0:34.50	+1
		Yvette Lewis		1000m	Overall	(0:08.79)	(0:10.88)	(0:10.79)	(0:11.07)	(0:11.64)	(0:11.79)			
4	13	STARS 'N' RICHES	1	69.1	0:08.61	1:05.05 [4]	0:56.44 [6]	0:45.75 [7]	0:35.05 [7]	0:23.84 [5]	0:12.00 [4]	2.5L	0:35.05	+1
		Ben Thompson		1000m	Overall	(0:08.61)	(0:10.69)	(0:10.70)	(0:11.21)	(0:11.84)	(0:12.00)			
5	17	ZEELUCK	3	69.0	0:08.63	1:05.08 [5]	0:56.45 [6]	0:45.87 [6]	0:35.05 [6]	0:23.75 [6]	0:12.02 [3]	2.6L	0:35.05	+3
		Jason Taylor		1000m	Overall	(0:08.63)	(0:10.58)	(0:10.82)	(0:11.30)	(0:11.73)	(0:12.02)			
6	4	DOCTOR JACK	13	71.0	0:08.25	1:06.09 [6]	0:57.84 [1]	0:47.23 [4]	0:36.25 [4]	0:24.84 [4]	0:12.74 [6]	8.4L	0:36.25	+12
		Rikki Jamieson		1000m	Overall	(0:08.25)	(0:10.61)	(0:10.98)	(0:11.41)	(0:12.10)	(0:12.74)			
7	6	MARTINI DANCER	10	70.0	0:08.37	1:06.44 [7]	0:58.07 [4]	0:47.55 [5]	0:36.49 [5]	0:24.96 [7]	0:12.78 [7]	10.4L	0:36.49	+10
		Georgina Cartwright		1000m	Overall	(0:08.37)	(0:10.52)	(0:11.06)	(0:11.53)	(0:12.18)	(0:12.78)			
8	14	ALEXANDRA ROAD	9	70.2	0:08.39	1:07.55 [8]	0:59.16 [5]	0:48.73 [3]	0:37.96 [1]	0:26.35 [3]	0:13.73 [8]	16.9L	0:37.96	+6
		Tegan Harrison		1000m	Overall	(0:08.39)	(0:10.43)	(0:10.77)	(0:11.61)	(0:12.62)	(0:13.73)			

Scratched: I'm A Foxygirl (#16), Secret Cash (#9), Master Red (#2), Agraciana (#5), Burdekin (#7), Okay Okay (#8), Well Branded (#11), Evening Star (#12), Thunder Moon (#15)

Report Created: Wed 7 December 2022 18:05 GMT (Note: Timing is based on position data)

- [] Ranking at each section and finish
- -:--- No data available at this section

NA No data available

SCN Saddle cloth number

DNF Did not finish

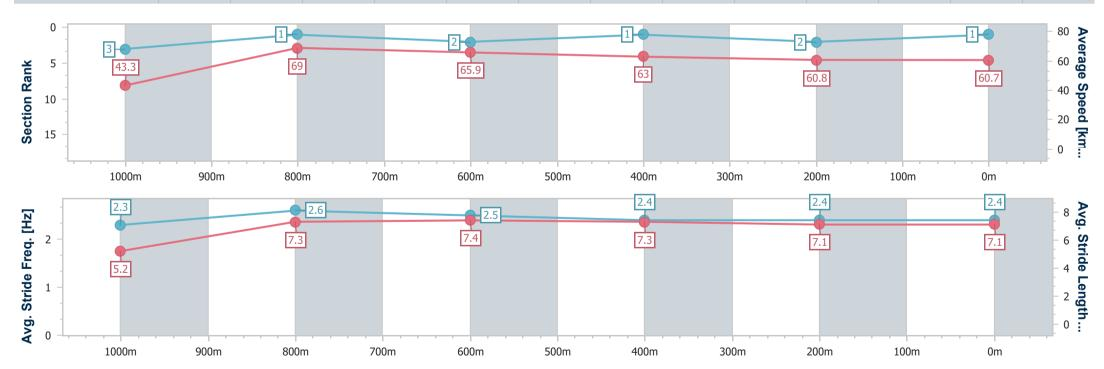
DNT Did not track



Page 1/9

Horse/Jockey Name	Atlantic Way			
Final Rank	1	0	Ipswich QLD Professional	
Fastest Section Time (Section)	0:08.35 (Overall)	DACING	Race 7: IPSWICH EVENTS & ENTERTAINMENT CENTRE BENCHMARK 58 Handicap - 1100m	Ipswichturfclub
Top Speed [km/h] (Section)	70.3 (1000m)	QUEENSLAND	07 December 2022 - 17:51	ipswichtunelub
Race State	Finished		Track Rating: Good 3, Weather: Fine, Rail Position: +4m Entire	
			Course	

Section	Overall	1000m	800m	600m	400m	200m				
Section Times	1:04.63 [1] (0:08.35)	0:56.28 [3] (0:10.41)	0:45.87 [1] (0:10.81)	0:35.06 [2] (0:11.39)	0:23.67 [1] (0:11.82)	0:11.85 [2] (0:11.85)				
Average Speed [km/h]	43.3	69.0	65.9	63.0	60.8	60.7				
Top Speed [km/h]	65.1	70.3	68.8	64.9	63.0	63.2				
Avg. Dist. to Rail [m]	5.8	1.0	2.1	1.5	0.6	1.3				
Avg. Stride Freq. [Hz]	2.3	2.6	2.5	2.4	2.4	2.4				
Avg. Stride Length [m]	5.2	7.3	7.4	7.3	7.1	7.1				



[] Ranking at each section and finish

-:--- No data available at this section

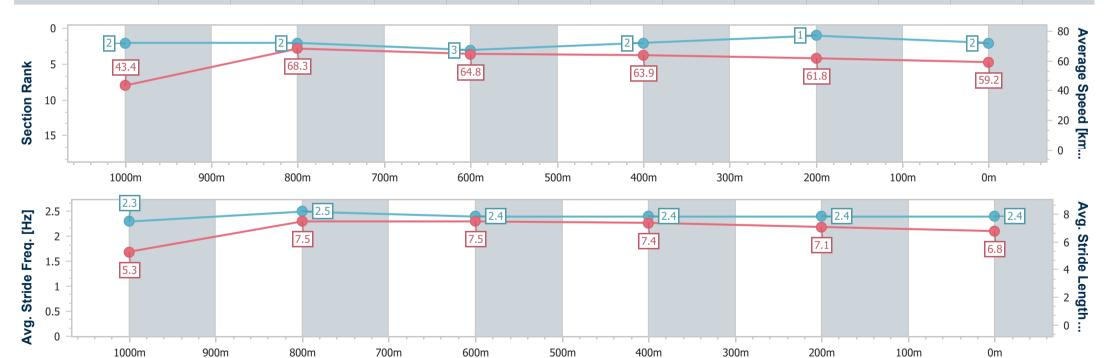
NA No data available



Page 2/9

Horse/Jockey Name	Casrock			
Final Rank	2		Ipswich QLD Professional	
Fastest Section Time (Section)	0:08.33 (Overall)	PACING	Race 7: IPSWICH EVENTS & ENTERTAINMENT CENTRE BENCHMARK 58 Handicap - 1100m	Ipswichturfclub
Top Speed [km/h] (Section)	70.0 (1000m)		07 December 2022 - 17:51	
Race State	Finished		Track Rating: Good 3, Weather: Fine, Rail Position: +4m Entire	
			Course	

Section	Overall	1000m	800m	600m	400m	200m			
Section Times	1:04.93 [2] (0:08.33)	0:56.60 [2] (0:10.47)	0:46.13 [2] (0:11.00)	0:35.13 [3] (0:11.26)	0:23.87 [2] (0:11.70)	0:12.17 [1] (0:12.17)			
Average Speed [km/h]	43.4	68.3	64.8	63.9	61.8	59.2			
Top Speed [km/h]	64.3	70.0	67.8	65.3	63.1	61.7			
Avg. Dist. to Rail [m]	2.5	2.0	2.3	0.9	1.6	4.3			
Avg. Stride Freq. [Hz]	2.3	2.5	2.4	2.4	2.4	2.4			
Avg. Stride Length [m]	5.3	7.5	7.5	7.4	7.1	6.8			



[] Ranking at each section and finish

-:--- No data available at this section

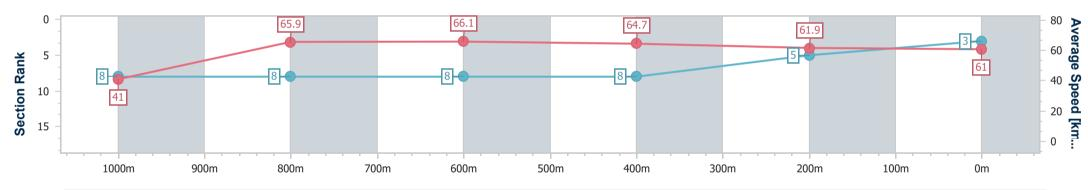
NA No data available

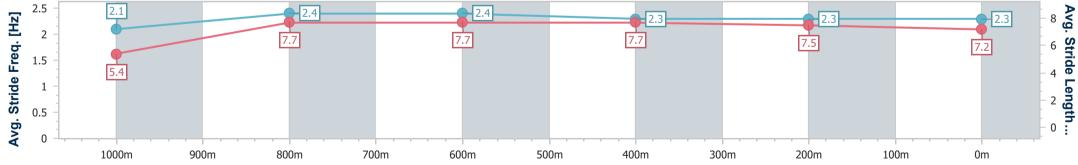


Page 3/9

Horse/Jockey Name	Coronel		
Final Rank	3	Ipswich QLD Professional	
Fastest Section Time (Section)	0:08.79 (Overall)	Race 7: IPSWICH EVENTS & ENTERTAINMENT CENTRE BENCHMARK 58 Handicap - 1100m	Ipswichturfclub
Top Speed [km/h] (Section)	68.4 (1000m)	07 December 2022 - 17:51	ipswichtunclub
Race State	Finished	Track Rating: Good 3, Weather: Fine, Rail Position: +4m Entire	
		Course	

Section	Overall	1000m	800m	600m	400m	200m				
Section Times	1:04.96 [3] (0:08.79)	0:56.17 [8] (0:10.88)	0:45.29 [8] (0:10.79)	0:34.50 [8] (0:11.07)	0:23.43 [8] (0:11.64)	0:11.79 [5] (0:11.79)				
Average Speed [km/h]	41.0	65.9	66.1	64.7	61.9	61.0				
Top Speed [km/h]	63.1	68.4	68.0	66.2	63.2	62.9				
Avg. Dist. to Rail [m]	5.3	1.4	2.3	1.3	1.0	2.2				
Avg. Stride Freq. [Hz]	2.1	2.4	2.4	2.3	2.3	2.3				
Avg. Stride Length [m]	5.4	7.7	7.7	7.7	7.5	7.2				





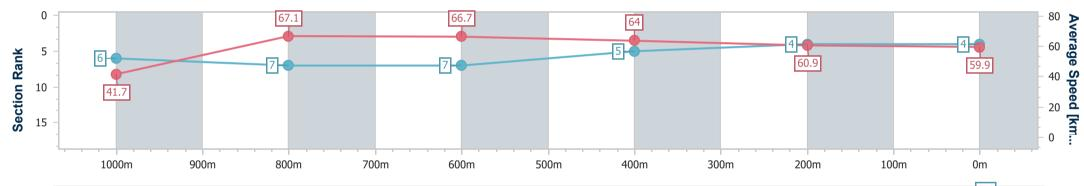
- [] Ranking at each section and finish
- -:--.- No data available at this section
- NA No data available

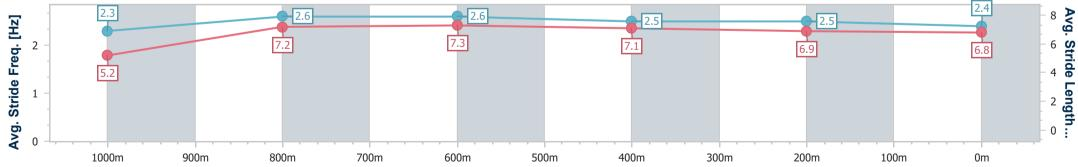


Page 4/9

Horse/Jockey Name	Stars 'N' Riches			
Final Rank	4	0	Ipswich QLD Professional	
Fastest Section Time (Section)	0:08.61 (Overall)	RACING	Race 7: IPSWICH EVENTS & ENTERTAINMENT CENTRE BENCHMARK 58 Handicap - 1100m	Ipswichturfclub
Top Speed [km/h] (Section)	69.1 (1000m)	QUEENSLAND	07 December 2022 - 17:51	ipswichtunclub
Race State	Finished		Track Rating: Good 3, Weather: Fine, Rail Position: +4m Entire	
			Course	

Section	Overall	1000m	800m	600m	400m	200m			
Section Times	1:05.05 [4] (0:08.61)	0:56.44 [6] (0:10.69)	0:45.75 [7] (0:10.70)	0:35.05 [7] (0:11.21)	0:23.84 [5] (0:11.84)	0:12.00 [4] (0:12.00)			
Average Speed [km/h]	41.7	67.1	66.7	64.0	60.9	59.9			
Top Speed [km/h]	63.2	69.1	68.7	65.4	62.3	61.5			
Avg. Dist. to Rail [m]	2.9	1.1	2.3	1.0	1.6	5.0			
Avg. Stride Freq. [Hz]	2.3	2.6	2.6	2.5	2.5	2.4			
Avg. Stride Length [m]	5.2	7.2	7.3	7.1	6.9	6.8			





[] Ranking at each section and finish

-:--- No data available at this section

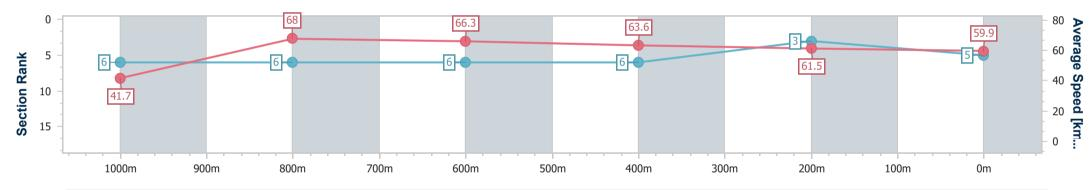
NA No data available

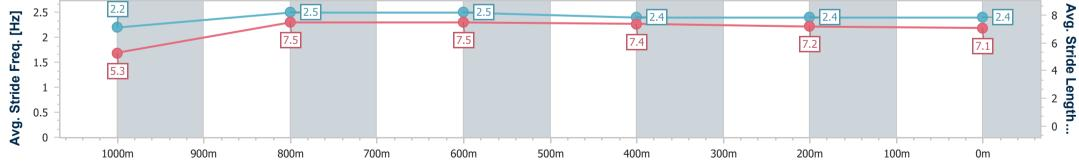


Page 5/9

Horse/Jockey Name Final Rank Fastest Section Time (Section) Top Speed [km/h] (Section) Race State	Zeeluck 5 0:08.63 (Overall) 69.0 (1000m) Finished	RACING	Ipswich QLD Professional Race 7: IPSWICH EVENTS & ENTERTAINMENT CENTRE BENCHMARK 58 Handicap - 1100m 07 December 2022 - 17:51 Track Rating: Good 3, Weather: Fine, Rail Position: +4m Entire	Ipswichtur
Race State	rinisnea		Track Rating: Good 3, Weather: Fine, Rail Position: +4m Entire Course	

Section	Overall	1000m	800m	600m	400m	200m				
Section Times	1:05.08 [5] (0:08.63)	0:56.45 [6] (0:10.58)	0:45.87 [6] (0:10.82)	0:35.05 [6] (0:11.30)	0:23.75 [6] (0:11.73)	0:12.02 [3] (0:12.02)				
Average Speed [km/h]	41.7	68.0	66.3	63.6	61.5	59.9				
Top Speed [km/h]	65.5	69.0	68.7	65.8	62.7	61.0				
Avg. Dist. to Rail [m]	3.7	0.5	0.9	0.6	2.2	6.5				
Avg. Stride Freq. [Hz]	2.2	2.5	2.5	2.4	2.4	2.4				
Avg. Stride Length [m]	5.3	7.5	7.5	7.4	7.2	7.1				





[] Ranking at each section and finish

-:--- No data available at this section

NA No data available

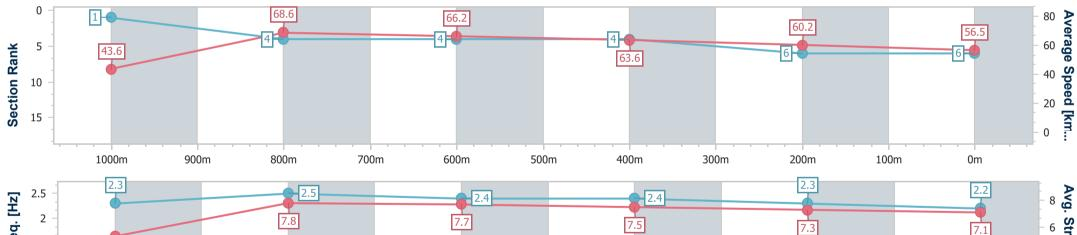


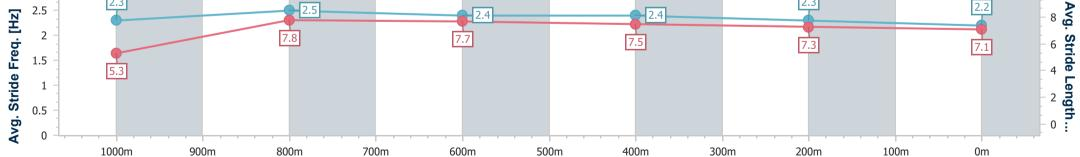
irfelub

Page 6/9

Horse/Jockey Name	Doctor Jack			
Final Rank	6	0	Ipswich QLD Professional	
Fastest Section Time (Section)	0:08.25 (Overall)	RACING	Race 7: IPSWICH EVENTS & ENTERTAINMENT CENTRE BENCHMARK 58 Handicap - 1100m	Ipswichturfclub
Top Speed [km/h] (Section)	71.0 (1000m)	QUEENSLAND	07 December 2022 - 17:51	ipswichtunclub
Race State	Finished		Track Rating: Good 3, Weather: Fine, Rail Position: +4m Entire	
			Course	

Section	Overall	1000m	800m	600m	400m	200m			
Section Times	1:06.09 [6] (0:08.25)	0:57.84 [1] (0:10.61)	0:47.23 [4] (0:10.98)	0:36.25 [4] (0:11.41)	0:24.84 [4] (0:12.10)	0:12.74 [6] (0:12.74)			
Average Speed [km/h]	43.6	68.6	66.2	63.6	60.2	56.5			
Top Speed [km/h]	66.5	71.0	67.4	65.9	61.5	59.5			
Avg. Dist. to Rail [m]	10.2	5.2	2.4	2.1	3.6	5.1			
Avg. Stride Freq. [Hz]	2.3	2.5	2.4	2.4	2.3	2.2			
Avg. Stride Length [m]	5.3	7.8	7.7	7.5	7.3	7.1			





[] Ranking at each section and finish

-:--- No data available at this section

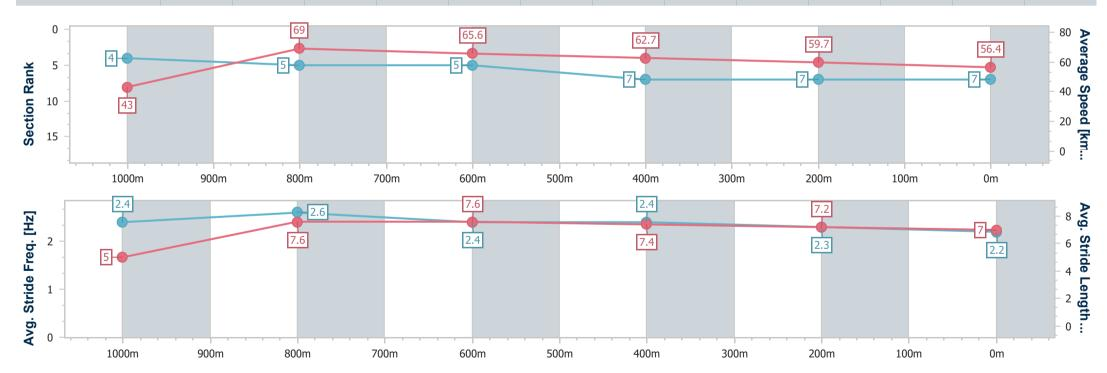
NA No data available



Page 7/9

Horse/Jockey Name	Martini Dancer					
Final Rank	7	0	Ipswich QLD Professional			
Fastest Section Time (Section)	0:08.37 (Overall)		Race 7: IPSWICH EVENTS & ENTERTAINMENT CENTRE BENCHMARK 58 Handicap - 1100m	Ipswichturfclub		
Top Speed [km/h] (Section)	70.0 (1000m)	GUEENSLAND	07 December 2022 - 17:51	ipswichlunclub		
Race State	Finished		Track Rating: Good 3, Weather: Fine, Rail Position: +4m Entire			
			Course			

Section	Overall	1000m	800m	600m	400m	200m			
Section Times	1:06.44 [7] (0:08.37)	0:58.07 [4] (0:10.52)	0:47.55 [5] (0:11.06)	0:36.49 [5] (0:11.53)	0:24.96 [7] (0:12.18)	0:12.78 [7] (0:12.78)			
Average Speed [km/h]	43.0	69.0	65.6	62.7	59.7	56.4			
Top Speed [km/h]	66.1	70.0	67.9	65.3	61.2	59.0			
Avg. Dist. to Rail [m]	9.5	4.9	1.6	1.3	3.6	4.3			
Avg. Stride Freq. [Hz]	2.4	2.6	2.4	2.4	2.3	2.2			
Avg. Stride Length [m]	5.0	7.6	7.6	7.4	7.2	7.0			



[] Ranking at each section and finish

-:--- No data available at this section

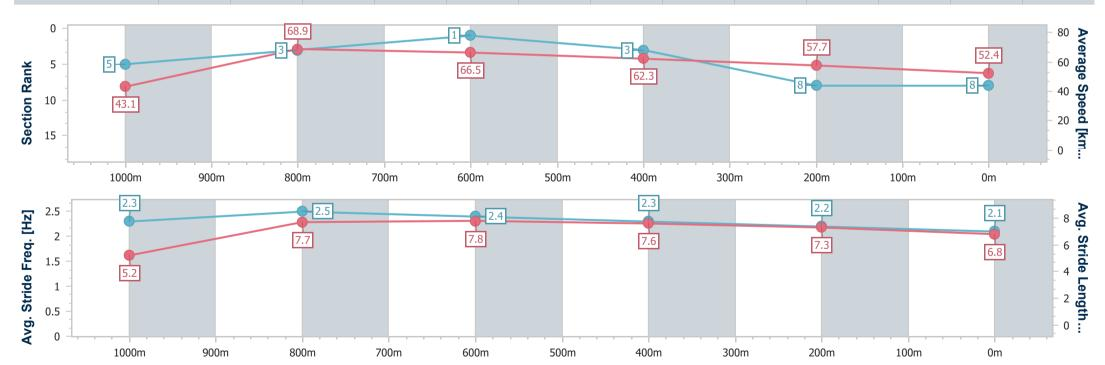
NA No data available



Page 8/9

	Horse/Jockey Name	Alexandra Road					
	Final Rank	8	0	Ipswich QLD Professional			
	Fastest Section Time (Section)	0:08.39 (Overall)	RACING	Race 7: IPSWICH EVENTS & ENTERTAINMENT CENTRE BENCHMARK 58 Handicap - 1100m	Ipswichturfclub		
	Top Speed [km/h] (Section)	70.2 (1000m)	QUEENSLAND				
	Race State	Finished		Track Rating: Good 3, Weather: Fine, Rail Position: +4m Entire			
				Course			

Section	Overall	1000m	800m	600m	400m	200m			
Section Times	1:07.55 [8] (0:08.39)	0:59.16 [5] (0:10.43)	0:48.73 [3] (0:10.77)	0:37.96 [1] (0:11.61)	0:26.35 [3] (0:12.62)	0:13.73 [8] (0:13.73)			
Average Speed [km/h]	43.1	68.9	66.5	62.3	57.7	52.4			
Top Speed [km/h]	65.0	70.2	69.4	63.9	60.1	56.2			
Avg. Dist. to Rail [m]	6.6	1.4	1.2	0.8	3.5	3.8			
Avg. Stride Freq. [Hz]	2.3	2.5	2.4	2.3	2.2	2.1			
Avg. Stride Length [m]	5.2	7.7	7.8	7.6	7.3	6.8			



[] Ranking at each section and finish

-:--.- No data available at this section

NA No data available



Page 9/9