

Toowoomba QLD Professional

Race 4: WIN TELEVISION Maiden Plate - 1125m

24 December 2022 - 14:17



Track Rating: Good 4, Weather: Fine, Rail Position: +4m Entire

Section Field		S				Overall 1:06.26 (0:08.62)	1000m 0:57.64 (0:11.06)	800m 0:46.58 (0:11.19)	600m 0:35.39 (0:11.66)	400m 0:23.73 (0:11.75)	200m 0:11.98 (0:11.98)	Last 600m 0:35.39	
Rank	TAE	3 Horse/Jockey	Barrier	Top Speed [km/h]	Fastest Section								Distance Travelled [m]
1	4	OUR MAGNUS	10	68.0	0:08.90	1:06.26 [1]	0:57.36 [6]	0:46.58 [1]	0:35.39 [2]	0:23.73 [2]	0:11.98 [2]	0:35.39	
		Gary Geran		1000m	Overall	(0:08.90)	(0:10.78)	(0:11.19)	(0:11.66)	(0:11.75)	(0:11.98)		
2	3	HILL BILLY FLYER	8	67.0	0:08.66	1:06.45 [2]	0:57.79 [2]	0:46.70 [3]	0:35.45 [3]	0:23.86 [3]	0:12.04 [3]	0:35.45	-3
		Kenji Yoshida		1000m	Overall	(0:08.66)	(0:11.09)	(0:11.25)	(0:11.59)	(0:11.82)	(0:12.04)		
3	2	CYCLONE GUS	5	66.1	0:08.62	1:06.54 [3]	0:57.92 [1]	0:46.73 [2]	0:35.56 [1]	0:23.90 [1]	0:12.24 [1]	0:35.56	-9
		Montanna Savva		800m	Overall	(0:08.62)	(0:11.19)	(0:11.17)	(0:11.66)	(0:11.66)	(0:12.24)		
4	9	THE REAL SAINT	1	67.0	0:09.09	1:07.18 [4]	0:58.09 [8]	0:46.93 [7]	0:35.76 [7]	0:24.28 [4]	0:12.34 [4]	0:35.76	-8
		Nathan Evans		1000m	Overall	(0:09.09)	(0:11.16)	(0:11.17)	(0:11.48)	(0:11.94)	(0:12.34)		
5	7	PHARAONIC	6	65.7	0:09.02	1:07.55 [5]	0:58.53 [7]	0:47.25 [9]	0:36.09 [8]	0:24.32 [7]	0:12.23 [7]	0:36.09	-2
		Jake Molloy		800m	Overall	(0:09.02)	(0:11.28)	(0:11.16)	(0:11.77)	(0:12.09)	(0:12.23)		
6	1	CHEERS MATE	3	65.2	0:08.72	1:07.94 [6]	0:59.22 [3]	0:47.98 [5]	0:36.67 [5]	0:24.80 [6]	0:12.53 [6]	0:36.67	+1
		Stephanie Lacy		800m	Overall	(0:08.72)	(0:11.24)	(0:11.31)	(0:11.87)	(0:12.27)	(0:12.53)		
7	8	CRY ME A RIVER	7	66.8	0:09.08	1:07.96 [7]	0:58.88 [9]	0:47.71 [8]	0:36.10 [9]	0:24.30 [9]	0:12.28 [8]	0:36.10	-3
		Wanderson D'Avila		1000m	Overall	(0:09.08)	(0:11.17)	(0:11.61)	(0:11.80)	(0:12.02)	(0:12.28)		
8	5	BRINGME	2	65.6	0:08.83	1:07.98 [8]	0:59.15 [4]	0:48.00 [4]	0:36.68 [4]	0:24.83 [5]	0:12.54 [5]	0:36.68	-6
		Tessa Townsend		1000m	Overall	(0:08.83)	(0:11.15)	(0:11.32)	(0:11.85)	(0:12.29)	(0:12.54)		
9	6	MAGIC STEPS	4	65.7	0:08.82	1:09.68 [9]	1:00.86 [5]	0:49.56 [6]	0:38.36 [6]	0:26.03 [8]	0:13.29 [9]	0:38.36	+2
		Nozi Tomizawa		800m	Overall	(0:08.82)	(0:11.30)	(0:11.20)	(0:12.33)	(0:12.74)	(0:13.29)		

Scratched: Hello Angel (#10)

Report Created: Sat 24 December 2022 14:38 GMT (Note: Timing is based on position data)

- [] Ranking at each section and finish
- -:--- No data available at this section

NA No data available

SCN Saddle cloth number **DNF** Did not finish

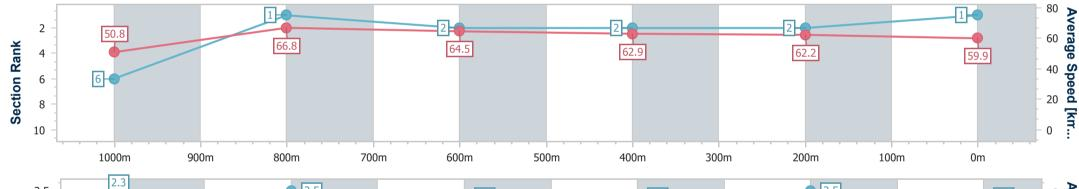
DNT Did not track

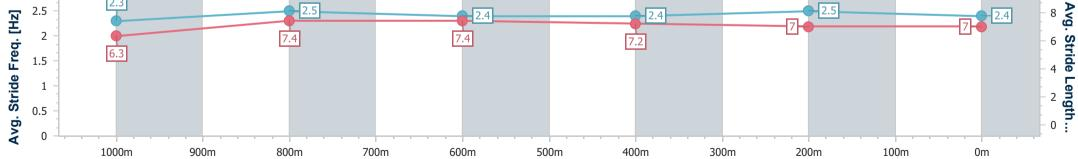


Page 1/10

Horse/Jockey Name	Our Magnus			
Final Rank	1	0	Toowoomba QLD Professional	
Fastest Section Time (Section)	0:08.90 (Overall)		Race 4: WIN TELEVISION Maiden Plate - 1125m	CP
Top Speed [km/h] (Section)	68.0 (1000m)		24 December 2022 - 14:17	
Race State	Finished		Track Rating: Good 4, Weather: Fine, Rail Position: +4m Entire	

Section	Overall	1000m	800m	600m	400m	200m				
Section Times	1:06.26 [1] (0:08.90)	0:57.36 [6] (0:10.78)	0:46.58 [1] (0:11.19)	0:35.39 [2] (0:11.66)	0:23.73 [2] (0:11.75)	0:11.98 [2] (0:11.98)				
Average Speed [km/h]	50.8	66.8	64.5	62.9	62.2	59.9				
Top Speed [km/h]	64.7	68.0	67.5	64.0	63.8	61.4				
Avg. Dist. to Rail [m]	6.3	0.4	1.3	3.2	4.7	5.9				
Avg. Stride Freq. [Hz]	2.3	2.5	2.4	2.4	2.5	2.4				
Avg. Stride Length [m]	6.3	7.4	7.4	7.2	7.0	7.0				





[] Ranking at each section and finish

-:--- No data available at this section

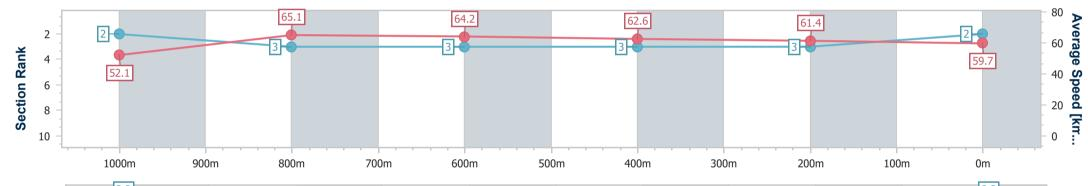
NA No data available

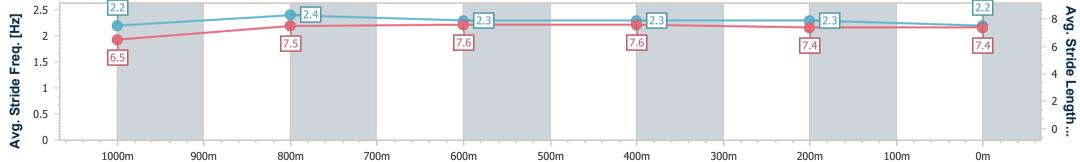


Page 2/10

Horse/Jockey Name Final Rank Fastest Section Time (Section) Top Speed [km/h] (Section) Race State	Hill Billy Flyer 2 0:08.66 (Overall) 67.0 (1000m) Finished	RACING	Toowoomba QLD Professional Race 4: WIN TELEVISION Maiden Plate - 1125m 24 December 2022 - 14:17 Track Rating: Good 4, Weather: Fine, Rail Position: +4m Entire	
		_		

Section	Overall	1000m	800m	600m	400m	200m				
Section Times	1:06.45 [2] (0:08.66)	0:57.79 [2] (0:11.09)	0:46.70 [3] (0:11.25)	0:35.45 [3] (0:11.59)	0:23.86 [3] (0:11.82)	0:12.04 [3] (0:12.04)				
Average Speed [km/h]	52.1	65.1	64.2	62.6	61.4	59.7				
Top Speed [km/h]	64.0	67.0	66.9	64.0	63.0	61.8				
Avg. Dist. to Rail [m]	5.6	1.0	1.0	1.5	2.7	3.4				
Avg. Stride Freq. [Hz]	2.2	2.4	2.3	2.3	2.3	2.2				
Avg. Stride Length [m]	6.5	7.5	7.6	7.6	7.4	7.4				





[] Ranking at each section and finish

-:--- No data available at this section

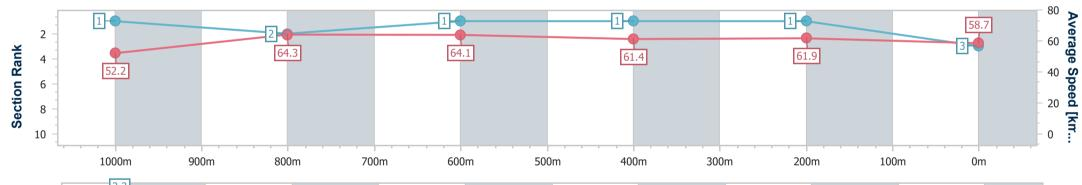
NA No data available

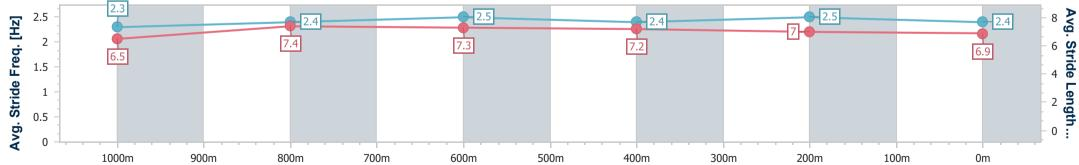


Page 3/10

Fastest Section Time (Section) 0:08.62 (Overall) Top Speed [km/h] (Section) 66.1 (800m) Race State Finished		Top Speed [km/h] (Section)	66.1 (800m)	RACING	24 December 2022 - 14:17	CP Lene-Harrison Harris
---	--	----------------------------	-------------	--------	--------------------------	----------------------------

Section	Overall	1000m	800m	600m	400m	200m				
Section Times	1:06.54 [3] (0:08.62)	0:57.92 [1] (0:11.19)	0:46.73 [2] (0:11.17)	0:35.56 [1] (0:11.66)	0:23.90 [1] (0:11.66)	0:12.24 [1] (0:12.24)				
Average Speed [km/h]	52.2	64.3	64.1	61.4	61.9	58.7				
Top Speed [km/h]	62.1	65.7	66.1	63.2	62.6	60.5				
Avg. Dist. to Rail [m]	2.2	1.3	1.1	1.3	1.2	2.0				
Avg. Stride Freq. [Hz]	2.3	2.4	2.5	2.4	2.5	2.4				
Avg. Stride Length [m]	6.5	7.4	7.3	7.2	7.0	6.9				





[] Ranking at each section and finish

-:--- No data available at this section

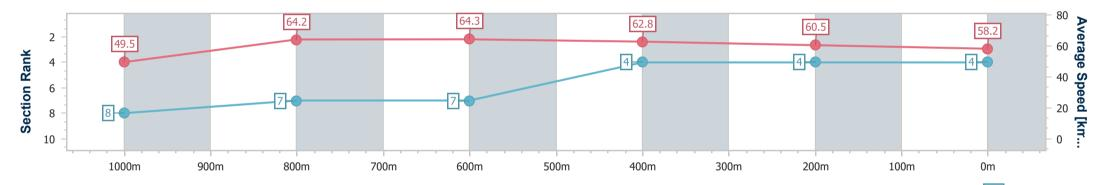
NA No data available

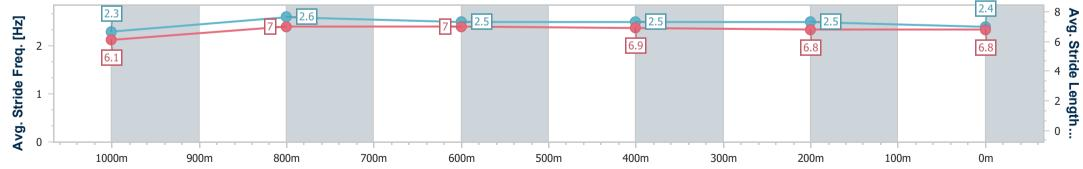


Page 4/10

	Horse/Jockey Name	The Real Saint			
	Final Rank	4	0	Toowoomba QLD Professional	
	Fastest Section Time (Section)	0:09.09 (Overall)	DACING	Race 4: WIN TELEVISION Maiden Plate - 1125m	CP
	Top Speed [km/h] (Section)	67.0 (1000m)		24 December 2022 - 14:17	
	Race State	Finished		Track Rating: Good 4, Weather: Fine, Rail Position: +4m Entire	

Section	Overall	1000m	800m	600m	400m	200m				
Section Times	1:07.18 [4] (0:09.09)	0:58.09 [8] (0:11.16)	0:46.93 [7] (0:11.17)	0:35.76 [7] (0:11.48)	0:24.28 [4] (0:11.94)	0:12.34 [4] (0:12.34)				
Average Speed [km/h]	49.5	64.2	64.3	62.8	60.5	58.2				
Top Speed [km/h]	60.2	67.0	66.3	64.4	61.4	59.9				
Avg. Dist. to Rail [m]	1.5	1.5	0.7	0.2	1.1	1.9				
Avg. Stride Freq. [Hz]	2.3	2.6	2.5	2.5	2.5	2.4				
Avg. Stride Length [m]	6.1	7.0	7.0	6.9	6.8	6.8				





[] Ranking at each section and finish

-:--- No data available at this section

NA No data available



Page 5/10

Horse/Jockey Name	Pharaonic	
Final Rank	5	
Fastest Section Time (Section)	0:09.02 (Overall)	Race 4
Top Speed [km/h] (Section)	65.7 (800m)	
Race State	Finished	Track Rating

Toowoomba QLD Professional

Race 4: WIN TELEVISION Maiden Plate - 1125m

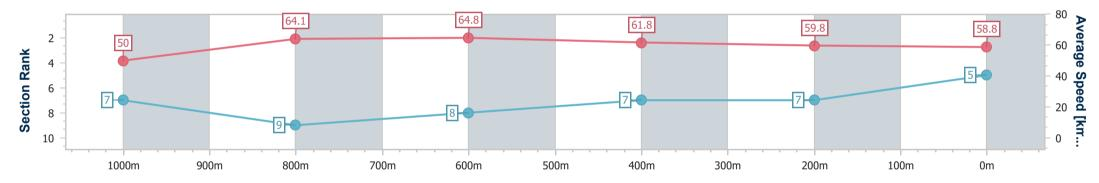


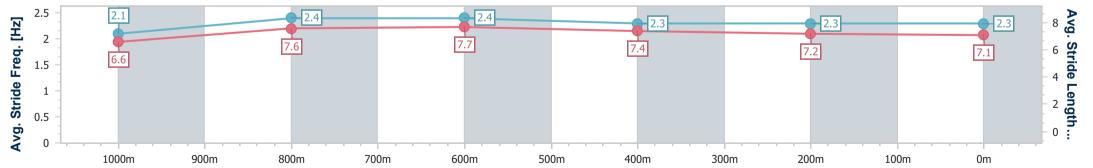
Page 6/10

data processed by

24 December 2022 - 14:17 Track Rating: Good 4, Weather: Fine, Rail Position: +4m Entire

Section	Overall	1000m	800m	600m	400m	200m			
Section Times	1:07.55 [5] (0:09.02)	0:58.53 [7] (0:11.28)	0:47.25 [9] (0:11.16)	0:36.09 [8] (0:11.77)	0:24.32 [7] (0:12.09)	0:12.23 [7] (0:12.23)			
Average Speed [km/h]	50.0	64.1	64.8	61.8	59.8	58.8			
Top Speed [km/h]	64.8	65.7	65.7	65.7	60.8	59.8			
Avg. Dist. to Rail [m]	3.0	1.0	1.3	2.0	1.3	0.8			
Avg. Stride Freq. [Hz]	2.1	2.4	2.4	2.3	2.3	2.3			
Avg. Stride Length [m]	6.6	7.6	7.7	7.4	7.2	7.1			





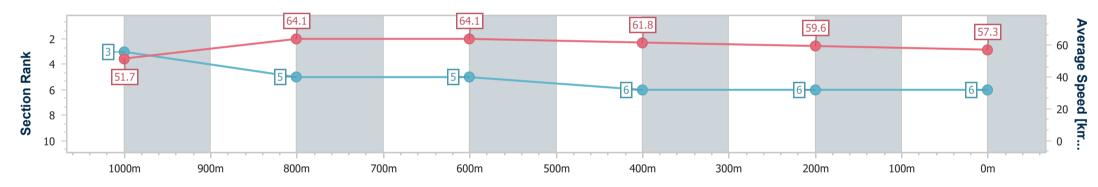
Report Created: Sat 24 December 2022 14:38 GMT+10

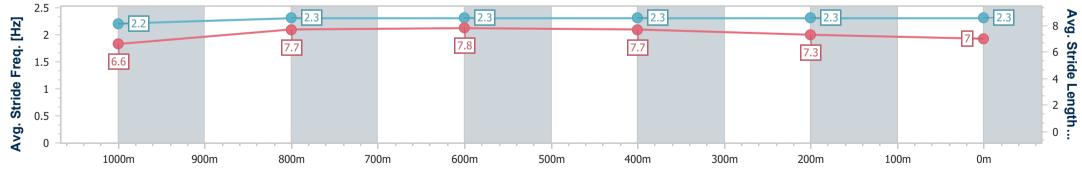
[] Ranking at each section and finish

-:--- No data available at this section

NA No data available

Section	Overall	1000m	800m	600m	400m	200m				
Section Times	1:07.94 [6] (0:08.72)	0:59.22 [3] (0:11.24)	0:47.98 [5] (0:11.31)	0:36.67 [5] (0:11.87)	0:24.80 [6] (0:12.27)	0:12.53 [6] (0:12.53)				
Average Speed [km/h]	51.7	64.1	64.1	61.8	59.6	57.3				
Top Speed [km/h]	63.0	65.1	65.2	63.7	60.7	59.5				
Avg. Dist. to Rail [m]	1.1	0.9	2.5	3.9	4.1	3.1				
Avg. Stride Freq. [Hz]	2.2	2.3	2.3	2.3	2.3	2.3				
Avg. Stride Length [m]	6.6	7.7	7.8	7.7	7.3	7.0				





[] Ranking at each section and finish

-:--- No data available at this section

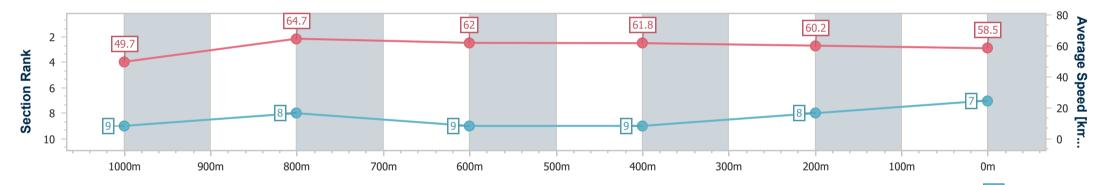
NA No data available

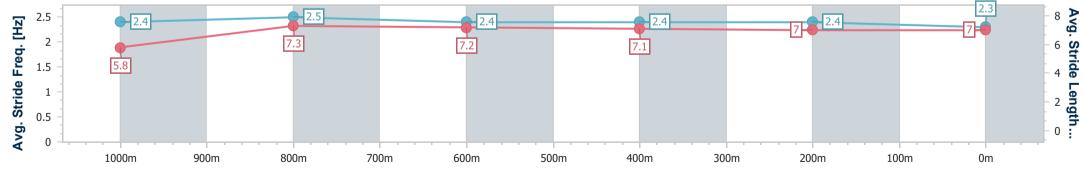


Page 7/10

Horse/Jockey Name	Cry Me A River		Toowoomba QLD Professional	
Final Rank	1	- 1		
Fastest Section Time (Section)	0:09.08 (Overall)	PACING	Race 4: WIN TELEVISION Maiden Plate - 1125m	CP
Top Speed [km/h] (Section)	66.8 (1000m)		24 December 2022 - 14:17	
Race State	Finished		Track Rating: Good 4, Weather: Fine, Rail Position: +4m Entire	

Section	Overall	1000m	800m	600m	400m	200m				
Section Times	1:07.96 [7] (0:09.08)	0:58.88 [9] (0:11.17)	0:47.71 [8] (0:11.61)	0:36.10 [9] (0:11.80)	0:24.30 [9] (0:12.02)	0:12.28 [8] (0:12.28)				
Average Speed [km/h]	49.7	64.7	62.0	61.8	60.2	58.5				
Top Speed [km/h]	61.3	66.8	63.1	63.2	61.4	59.8				
Avg. Dist. to Rail [m]	4.6	1.1	0.4	2.4	1.5	1.4				
Avg. Stride Freq. [Hz]	2.4	2.5	2.4	2.4	2.4	2.3				
Avg. Stride Length [m]	5.8	7.3	7.2	7.1	7.0	7.0				





[] Ranking at each section and finish

-:--- No data available at this section

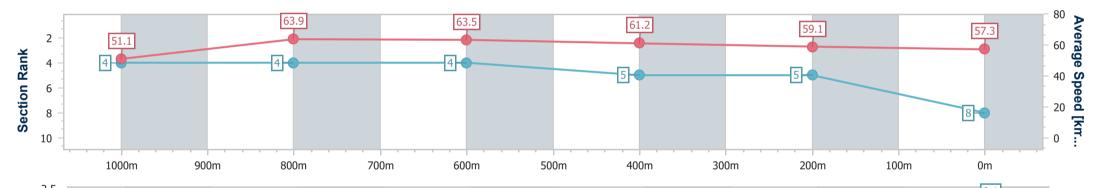
NA No data available

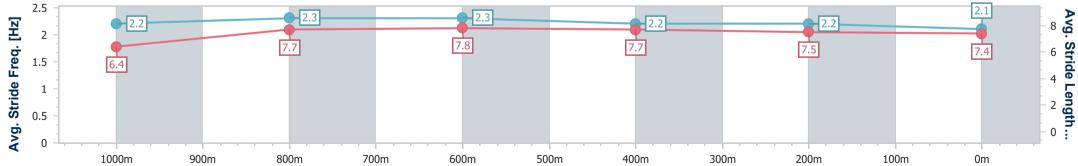


Page 8/10

Horse/Jockey Name	Bringme		
Final Rank	8	0	Toowoomba QLD Professional
Fastest Section Time (Section)	0:08.83 (Overall)		Race 4: WIN TELEVISION Maiden Plate - 1125m
Top Speed [km/h] (Section)	65.6 (1000m)		24 December 2022 - 14:17
Race State	Finished		Track Rating: Good 4, Weather: Fine, Rail Position: +4m

Section	Overall	1000m	800m	600m	400m	200m				
Section Times	1:07.98 [8] (0:08.83)	0:59.15 [4] (0:11.15)	0:48.00 [4] (0:11.32)	0:36.68 [4] (0:11.85)	0:24.83 [5] (0:12.29)	0:12.54 [5] (0:12.54)				
Average Speed [km/h]	51.1	63.9	63.5	61.2	59.1	57.3				
Top Speed [km/h]	61.9	65.6	64.2	63.8	60.1	59.1				
Avg. Dist. to Rail [m]	1.2	2.3	0.8	1.5	2.9	3.0				
Avg. Stride Freq. [Hz]	2.2	2.3	2.3	2.2	2.2	2.1				
Avg. Stride Length [m]	6.4	7.7	7.8	7.7	7.5	7.4				





[] Ranking at each section and finish

-:--- No data available at this section

NA No data available



Page 9/10

· Overall) Dm)	Toowoomba QLD Pro Race 4: WIN TELEVISION Maio 24 December 2022 - Track Rating: Good 4, Weather: Fine, F	den Plat · 14:17
(iteps (Overall) 0m) d	(Overall) Om) Composed of the second secon

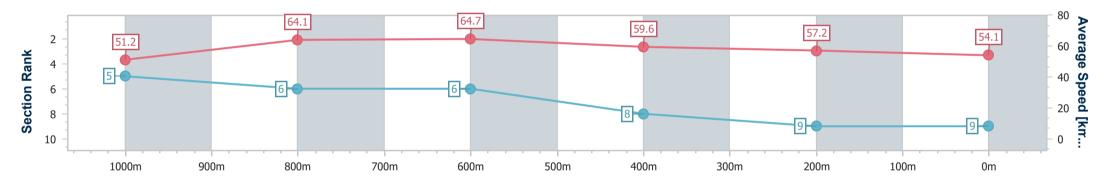
LD Professional

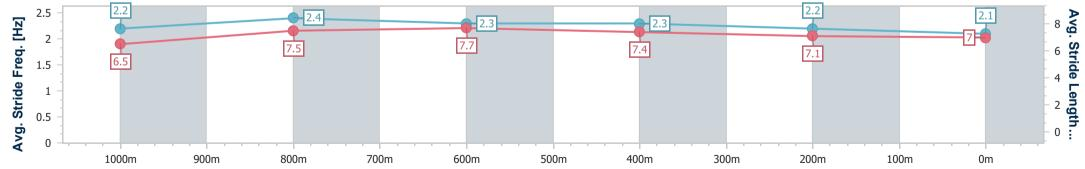
N Maiden Plate - 1125m



Fine, Rail Position: +4m Entire

Section	Overall	1000m	800m	600m	400m	200m		
Section Times	1:09.68 [9] (0:08.82)	1:00.86 [5] (0:11.30)	0:49.56 [6] (0:11.20)	0:38.36 [6] (0:12.33)	0:26.03 [8] (0:12.74)	0:13.29 [9] (0:13.29)		
Average Speed [km/h]	51.2	64.1	64.7	59.6	57.2	54.1		
Top Speed [km/h]	62.4	65.5	65.7	64.6	58.4	56.1		
Avg. Dist. to Rail [m]	1.2	1.1	2.6	3.6	4.2	4.1		
Avg. Stride Freq. [Hz]	2.2	2.4	2.3	2.3	2.2	2.1		
Avg. Stride Length [m]	6.5	7.5	7.7	7.4	7.1	7.0		





Report Created: Sat 24 December 2022 14:38 GMT+10

Ranking at each section and finish 11

No data available at this section -0----

NA No data available



Page 10/10