

### Toowoomba QLD Professional

### Race 1: EUREKA STUD Maiden Plate - 1000m

31 December 2022 - 17:21



Track Rating: Good 4, Weather: Overcast, Rail Position: True Entire

	Sectio Field 1		ş				Overall 0:59.32 (0:13.62)	800m 0:45.70 (0:11.10)	600m 0:34.60 (0:11.43)	400m 0:23.17 (0:11.53)	200m 0:11.64 (0:11.64)	Last 600m 0:34.60	
Jake Molloy	Rank	TAB	Horse/Jockey	Barrier									Distance Travelled [m]
2 9 KiHI 1 68.4 0:11.05 0:59.51 [2] 0:45.72 [4] 0:34.67 [3] 0:23.11 [3] 0:11.74 [2] 0:34.67 -4 Georgina Cartwright	1	5	WHERE'S TEKAY NOW	12	67.4	0:11.11	0:59.32 [1]	0:45.70 [1]	0:34.59 [2]	0:23.14 [2]	0:11.64 [1]	0:34.59	
Georgina Cartwright Georgi			Jake Molloy		Overall	800m	(0:13.62)	(0:11.11)	(0:11.45)	(0:11.50)	(0:11.64)		
3         4         POINT BREAK Isabella Rabjones         4         67.0         0:10.98 0:59.92 [3] 0:46.18 [3] 0:35.20 [1] 0:23.77 [1] 0:12.12 [3] 0:35.20   +4 0:35.20	2	9	KIHI	1	68.4	0:11.05	0:59.51 [2]	0:45.72 [4]	0:34.67 [3]	0:23.11 [3]	0:11.74 [2]	0:34.67	-4
Isabella Rabjones   800m   800m   (0:13.74)   (0:10.98)   (0:11.45)   (0:11.65)   (0:12.12)			Georgina Cartwright		Overall	800m	(0:13.79)	(0:11.05)	(0:11.56)	(0:11.37)	(0:11.74)		
4       10 METHIL Wanderson D'Avila       6       66.2       0:11.45       1:00.17 [4]       0:46.44 [2]       0:34.99 [5]       0:23.30 [5]       0:11.67 [5]       0:34.99       +6         Wanderson D'Avila       Overall       800m       (0:13.73)       (0:11.69)       (0:11.69)       (0:11.67)       (0:11.67)       0:34.99       +6         5       2 SUBSTITUTION       7       67.5       0:10.97       1:00.55 [5]       0:46.56 [6]       0:35.59 [4]       0:24.06 [4]       0:12.22 [4]       0:35.59       +2         Adin Thompson       800m       800m       800m       (0:10.97)       (0:11.53)       (0:11.84)       (0:12.22 [4]       0:35.59       +2         Fall SENUSCOMING       11       65.5       0:11.49       1:00.59 [6]       0:46.45 [8]       0:34.96 [8]       0:23.38 [8]       0:11.74 [7]       0:34.96       +4         Taylor Marshall       800m       800m       (0:14.14)       (0:11.49)       (0:11.58)       (0:11.64)       (0:11.74)       (0:11.74)       (0:11.74)       0:35.56 [7]       0:24.02 [6]       0:12.16 [6]       0:35.56       +4         Stephanie Lacy       800m       800m       (0:14.07)       (0:11.35)       0:35.59 [9]       0:24.08 [9]       0:12.34 [9]       0:35.59 </th <td>3</td> <th>4</th> <td>POINT BREAK</td> <td>4</td> <td>67.0</td> <td>0:10.98</td> <td>0:59.92 [3]</td> <td>0:46.18 [3]</td> <td>0:35.20 [1]</td> <td>0:23.77 [1]</td> <td>0:12.12 [3]</td> <td>0:35.20</td> <td>+4</td>	3	4	POINT BREAK	4	67.0	0:10.98	0:59.92 [3]	0:46.18 [3]	0:35.20 [1]	0:23.77 [1]	0:12.12 [3]	0:35.20	+4
Wanderson D'Avila   Overall   800m   (0:13.73)   (0:11.45)   (0:11.69)   (0:11.63)   (0:11.67)			Isabella Rabjones		800m	800m	(0:13.74)	(0:10.98)	(0:11.43)	(0:11.65)	(0:12.12)		
5         2         SUBSTITUTION         7         67.5         0:10.97         1:00.55 [5]         0:46.56 [6]         0:35.59 [4]         0:24.06 [4]         0:12.22 [4]         0:35.59         +2           Adin Thompson         800m         800m         (0:13.99)         (0:10.97)         (0:11.53)         (0:11.84)         (0:12.22)           6         1         SEENUSCOMING Taylor Marshall         11         65.5         0:11.49         1:00.59 [6]         0:46.45 [8]         0:34.96 [8]         0:23.38 [8]         0:11.74 [7]         0:34.96         +4           Taylor Marshall         800m         800m         (0:11.49)         (0:11.58)         (0:11.64)         (0:11.74)           7         3         TURF EDITION         8         66.0         0:11.35         1:00.98 [7]         0:46.91 [7]         0:35.56 [7]         0:24.02 [6]         0:12.16 [6]         0:35.56         +4           Stephanie Lacy         800m         800m         (0:14.07)         (0:11.35)         (0:11.54)         (0:11.86)         (0:12.16)           8         6 AYNAT         3         65.2         0:11.37         1:01.78 [8]         0:46.96 [9]         0:35.59 [9]         0:24.08 [9]         0:12.34 [9]         0:35.59         +0	4	10	METHIL	6	66.2	0:11.45	1:00.17 [4]	0:46.44 [2]	0:34.99 [5]	0:23.30 [5]	0:11.67 [5]	0:34.99	+6
Adin Thompson 800m 800m (0:13.99) (0:10.97) (0:11.53) (0:11.84) (0:12.22)  6 1 SEENUSCOMING 11 65.5 0:11.49 1:00.59 [6] 0:46.45 [8] 0:34.96 [8] 0:23.38 [8] 0:11.74 [7] 0:34.96 +4  Taylor Marshall 800m 800m (0:14.14) (0:11.49) (0:11.58) (0:11.64) (0:11.74)  7 3 TURF EDITION 8 66.0 0:11.35 1:00.98 [7] 0:46.91 [7] 0:35.56 [7] 0:24.02 [6] 0:12.16 [6] 0:35.56 +4  Stephanie Lacy 800m 800m (0:14.07) (0:11.35) (0:11.54) (0:11.86) (0:12.16)  8 6 AYNAT 3 65.2 0:11.37 1:01.78 [8] 0:46.96 [9] 0:35.59 [9] 0:24.08 [9] 0:12.34 [9] 0:35.59 +0  Nathan Evans 600m 800m (0:14.82) (0:11.37) (0:11.51) (0:11.74) (0:12.34)  9 12 RUIHI 2 65.2 0:11.53 1:02.18 [9] 0:48.35 [5] 0:36.82 [6] 0:25.19 [7] 0:12.88 [8] 0:36.82 +0			Wanderson D'Avila		Overall	800m	(0:13.73)	(0:11.45)	(0:11.69)	(0:11.63)	(0:11.67)		
6 1 SEENUSCOMING Taylor Marshall 800m 800m (0:14.14) (0:11.49) (0:11.58) (0:11.58) (0:11.64) (0:11.74)  7 3 TURF EDITION 8 66.0 0:11.35 1:00.98 [7] 0:46.91 [7] 0:35.56 [7] 0:24.02 [6] 0:12.16 [6] 0:35.56 +4  Stephanie Lacy 800m 800m (0:14.07) (0:11.35) (0:11.54) (0:11.54) (0:11.86) (0:12.16)  8 6 AYNAT 3 65.2 0:11.37 1:01.78 [8] 0:46.96 [9] 0:35.59 [9] 0:24.08 [9] 0:12.34 [9] 0:12.34 [9] 0:35.59 +0  Nathan Evans 600m 800m (0:14.82) (0:11.37) (0:11.37) (0:11.51) (0:11.74) (0:12.34)  9 12 RUIHI 2 65.5 0:11.49 1:00.59 [6] 0:46.45 [8] 0:34.96 [8] 0:23.38 [8] 0:11.74 [7] 0:34.96 (0:11.74) (0:11.74) (0:11.74) (0:11.74) (0:12.34)  9 12 RUIHI 2 65.5 0:11.49 1:00.59 [6] 0:46.45 [8] 0:34.96 [8] 0:34.96 [8] 0:24.02 [6] 0:11.74 [7] 0:12.16 [6] 0:12.16 [6] 0:35.56 +4  0:35.56 +4  0:35.59 0:35.59 [9] 0:24.08 [9] 0:12.34 [9] 0:35.59 +0  0:36.82 [6] 0:25.19 [7] 0:12.88 [8]	5	2	SUBSTITUTION	7	67.5	0:10.97	1:00.55 [5]	0:46.56 [6]	0:35.59 [4]	0:24.06 [4]	0:12.22 [4]	0:35.59	+2
Taylor Marshall 800m 800m (0:14.14) (0:11.49) (0:11.58) (0:11.64) (0:11.74)  7 3 TURF EDITION 8 66.0 0:11.35 1:00.98 [7] 0:46.91 [7] 0:35.56 [7] 0:24.02 [6] 0:12.16 [6] 0:35.56 +4  Stephanie Lacy 800m 800m (0:14.07) (0:11.35) (0:11.54) (0:11.86) (0:12.16)  8 6 AYNAT 3 65.2 0:11.37 1:01.78 [8] 0:46.96 [9] 0:35.59 [9] 0:24.08 [9] 0:12.34 [9] 0:35.59 +0  Nathan Evans 600m 800m (0:14.82) (0:11.37) (0:11.51) (0:11.74) (0:12.34)  9 12 RUIHI 2 65.2 0:11.53 1:02.18 [9] 0:48.35 [5] 0:36.82 [6] 0:25.19 [7] 0:12.88 [8] 0:36.82 +0			Adin Thompson		800m	800m	(0:13.99)	(0:10.97)	(0:11.53)	(0:11.84)	(0:12.22)		
7 3 TURF EDITION 8 66.0 0:11.35 1:00.98 [7] 0:46.91 [7] 0:35.56 [7] 0:24.02 [6] 0:12.16 [6] 0:35.56 +4  Stephanie Lacy 800m 800m (0:14.07) (0:11.35) (0:11.54) (0:11.86) (0:12.16)  8 6 AYNAT 3 65.2 0:11.37 1:01.78 [8] 0:46.96 [9] 0:35.59 [9] 0:24.08 [9] 0:12.34 [9] 0:35.59 +0  Nathan Evans 600m 800m (0:14.82) (0:11.37) (0:11.51) (0:11.74) (0:12.34)  9 12 RUIHI 2 65.2 0:11.53 1:02.18 [9] 0:48.35 [5] 0:36.82 [6] 0:25.19 [7] 0:12.88 [8] 0:36.82 +0	6	1	SEENUSCOMING	11	65.5	0:11.49	1:00.59 [6]	0:46.45 [8]	0:34.96 [8]	0:23.38 [8]	0:11.74 [7]	0:34.96	+4
Stephanie Lacy       800m       800m       (0:14.07)       (0:11.35)       (0:11.54)       (0:11.86)       (0:12.16)         8       6       AYNAT       3       65.2       0:11.37       1:01.78 [8]       0:46.96 [9]       0:35.59 [9]       0:24.08 [9]       0:12.34 [9]       0:35.59       +0         Nathan Evans       600m       800m       (0:14.82)       (0:11.37)       (0:11.51)       (0:11.74)       (0:12.34)         9       12       RUIHI       2       65.2       0:11.53       1:02.18 [9]       0:48.35 [5]       0:36.82 [6]       0:25.19 [7]       0:12.88 [8]       0:36.82       +0			Taylor Marshall		800m	800m	(0:14.14)	(0:11.49)	(0:11.58)	(0:11.64)	(0:11.74)		
8 6 AYNAT 3 65.2 0:11.37 1:01.78 [8] 0:46.96 [9] 0:35.59 [9] 0:24.08 [9] 0:12.34 [9] 0:12.34 [9] 0:35.59 +0  Nathan Evans 600m 800m (0:14.82) (0:11.37) (0:11.51) (0:11.74) (0:12.34)  9 12 RUIHI 2 65.2 0:11.53 1:02.18 [9] 0:48.35 [5] 0:36.82 [6] 0:25.19 [7] 0:12.88 [8] 0:36.82 +0	7	3	TURF EDITION	8	66.0	0:11.35	1:00.98 [7]	0:46.91 [7]	0:35.56 [7]	0:24.02 [6]	0:12.16 [6]	0:35.56	+4
Nathan Evans     600m     800m     (0:14.82)     (0:11.37)     (0:11.51)     (0:11.74)     (0:12.34)       9     12     RUIHI     2     65.2     0:11.53     1:02.18 [9]     0:48.35 [5]     0:36.82 [6]     0:25.19 [7]     0:12.88 [8]     0:36.82     +0			Stephanie Lacy		800m	800m	(0:14.07)	(0:11.35)	(0:11.54)	(0:11.86)	(0:12.16)		
9 12 RUIHI 2 65.2 0:11.53 1:02.18 [9] 0:48.35 [5] 0:36.82 [6] 0:25.19 [7] 0:12.88 [8] 0:36.82 +0	8	6	AYNAT	3	65.2	0:11.37	1:01.78 [8]	0:46.96 [9]	0:35.59 [9]	0:24.08 [9]	0:12.34 [9]	0:35.59	+0
			Nathan Evans		600m	800m	(0:14.82)	(0:11.37)	(0:11.51)	(0:11.74)	(0:12.34)		
Kenji Yoshida 800m 800m (0:13.83) (0:11.53) (0:12.31) (0:12.88)	9	12	RUIHI	2	65.2	0:11.53	1:02.18 [9]	0:48.35 [5]	0:36.82 [6]	0:25.19 [7]	0:12.88 [8]	0:36.82	+0
			Kenji Yoshida		800m	800m	(0:13.83)	(0:11.53)	(0:11.63)	(0:12.31)	(0:12.88)		

Scratched: Ashmolean (#7), Everlasting Stars (#8), Rock Lobster (#11)

Report Created: Sat 31 December 2022 17:44 GMT (Note: Timing is based on position data)

[] Ranking at each section and finish .:-..- No data available at this section

No data available

NA

SCN Saddle cloth number
DNF Did not finish
DNT Did not track





#### Horse/Jockey Name Where's Tekay Now **Final Rank Fastest Section Time (Section)** 0:11.11 (800m) Top Speed [km/h] (Section) 67.4 (Overall) Race State Finished



### Toowoomba QLD Professional

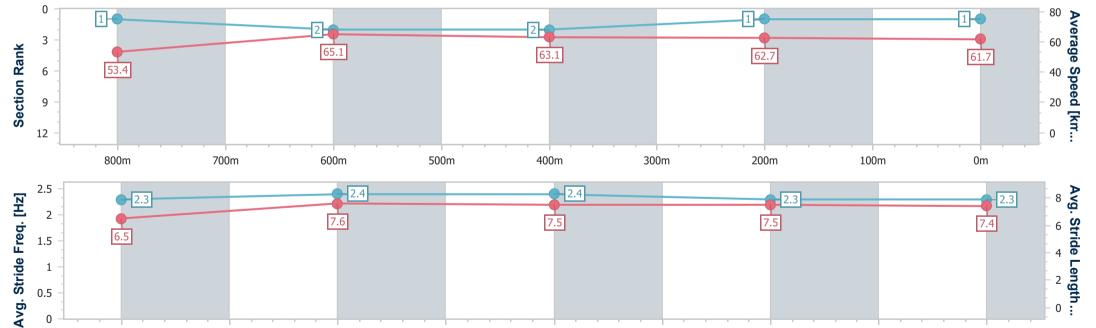
Race 1: EUREKA STUD Maiden Plate - 1000m



31 December 2022 - 17:21

Track Rating: Good 4, Weather: Overcast, Rail Position: True Entire

Section	Overall	800m	600m	400m	200m
Section Times	0:59.32 [1] (0:13.62)	0:45.70 [1] (0:11.11)	0:34.59 [2] (0:11.45)	0:23.14 [2] (0:11.50)	0:11.64 [1] (0:11.64)
Average Speed [km/h]	53.4	65.1	63.1	62.7	61.7
Top Speed [km/h]	67.4	66.5	66.4	63.9	62.5
Avg. Dist. to Rail [m]	6.6	0.9	0.6	0.7	1.6
Avg. Stride Freq. [Hz]	2.3	2.4	2.4	2.3	2.3
Avg. Stride Length [m]	6.5	7.6	7.5	7.5	7.4



400m

300m

200m

Report Created: Sat 31 December 2022 17:44 GMT+10

700m

600m

500m

[] Ranking at each section and finish

No data available at this section -:----

800m

No data available NA

0



0m



## Horse/Jockey Name Kihi Final Rank 2 Fastest Section Time (Section) 0:11.05 (800m) Top Speed [km/h] (Section) 68.4 (Overall) Race State Finished



### Toowoomba QLD Professional

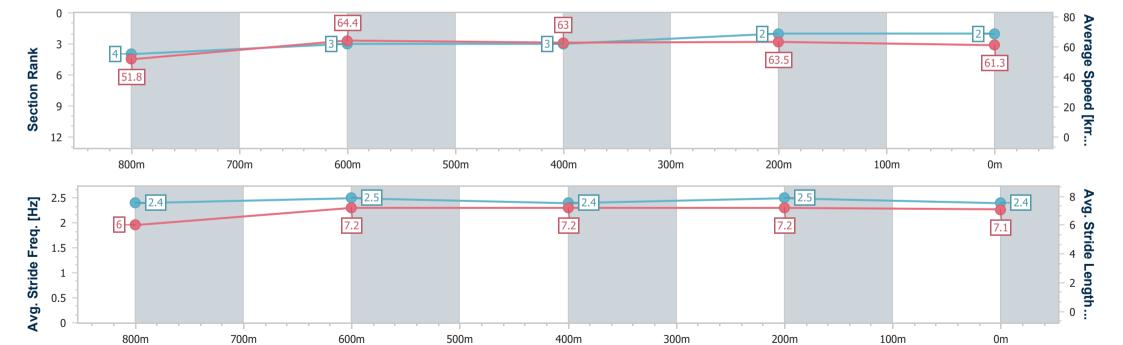
Race 1: EUREKA STUD Maiden Plate - 1000m



31 December 2022 - 17:21

Track Rating: Good 4, Weather: Overcast, Rail Position: True Entire

Section	Overall	800m	600m	400m	200n
Section Times	0:59.51 [2] (0:13.79)	0:45.72 [4] (0:11.05)	0:34.67 [3] (0:11.56)	0:23.11 [3] (0:11.37)	0:11.74 [2] (0:11.74)
Average Speed [km/h]	51.8	64.4	63.0	63.5	61.3
Top Speed [km/h]	68.4	66.1	65.2	64.6	63.6
Avg. Dist. to Rail [m]	1.8	2.6	2.1	1.0	2.5
Avg. Stride Freq. [Hz]	2.4	2.5	2.4	2.5	2.4
Avg. Stride Length [m]	6.0	7.2	7.2	7.2	7.1



Report Created: Sat 31 December 2022 17:44 GMT+10

[] Ranking at each section and finish

-:--- No data available at this section

NA No data available



Page 3/10



### Horse/Jockey Name Point Break Final Rank 3 Fastest Section Time (Section) 0:10.98 (800m) Top Speed [km/h] (Section) 67.0 (800m) Race State Finished



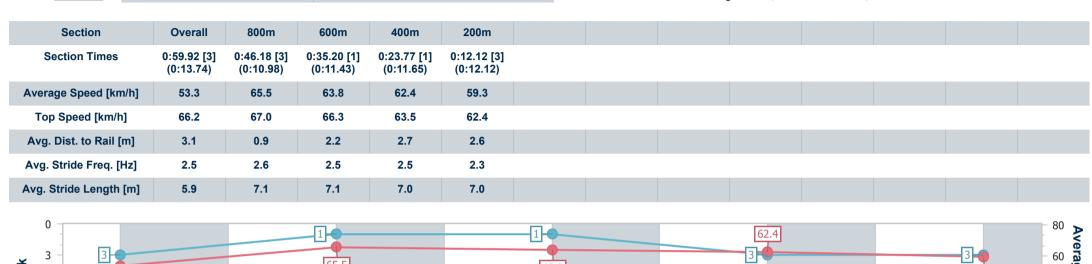
### Toowoomba QLD Professional

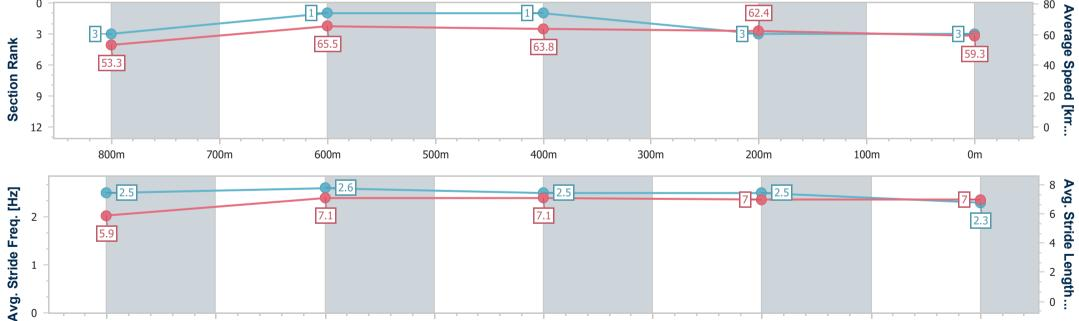
Race 1: EUREKA STUD Maiden Plate - 1000m



31 December 2022 - 17:21

Track Rating: Good 4, Weather: Overcast, Rail Position: True Entire





400m

300m

200m

Report Created: Sat 31 December 2022 17:44 GMT+10

700m

600m

500m

[] Ranking at each section and finish

-:--- No data available at this section

800m

NA No data available



0m



## Horse/Jockey Name Methil Final Rank 4 Fastest Section Time (Section) 0:11.45 (800m) Top Speed [km/h] (Section) 66.2 (Overall) Race State Finished



### Toowoomba QLD Professional

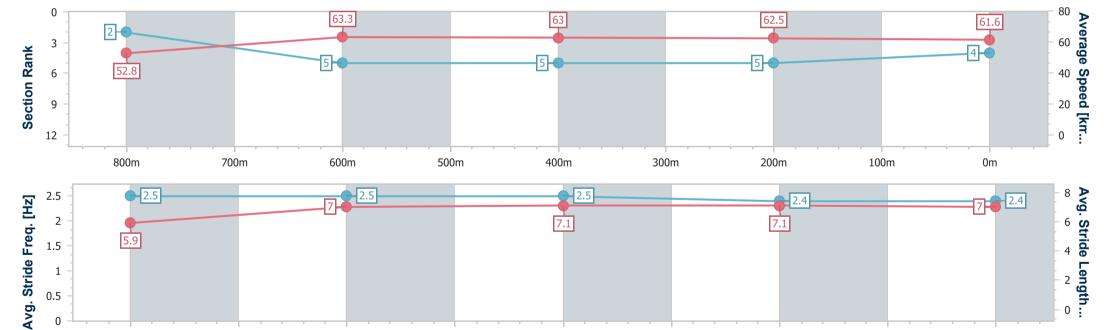
Race 1: EUREKA STUD Maiden Plate - 1000m



31 December 2022 - 17:21

Track Rating: Good 4, Weather: Overcast, Rail Position: True Entire

Section	Overall	800m	600m	400m	200m
Section Times	1:00.17 [4] (0:13.73)	0:46.44 [2] (0:11.45)	0:34.99 [5] (0:11.69)	0:23.30 [5] (0:11.63)	0:11.67 [5] (0:11.67)
Average Speed [km/h]	52.8	63.3	63.0	62.5	61.6
Top Speed [km/h]	66.2	66.1	65.3	63.5	63.1
Avg. Dist. to Rail [m]	4.2	2.5	4.1	2.4	2.4
Avg. Stride Freq. [Hz]	2.5	2.5	2.5	2.4	2.4
Avg. Stride Length [m]	5.9	7.0	7.1	7.1	7.0



400m

300m

200m

Report Created: Sat 31 December 2022 17:44 GMT+10

700m

600m

500m

[] Ranking at each section and finish

-:--- No data available at this section

800m

NA No data available



0m

Page 5/10



### Horse/Jockey Name Final Rank 5 Fastest Section Time (Section) Top Speed [km/h] (Section) Race State Substitution 5 67.5 (800m) Finished



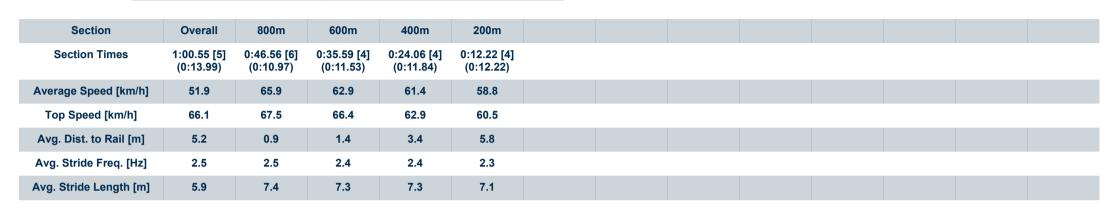
### Toowoomba QLD Professional

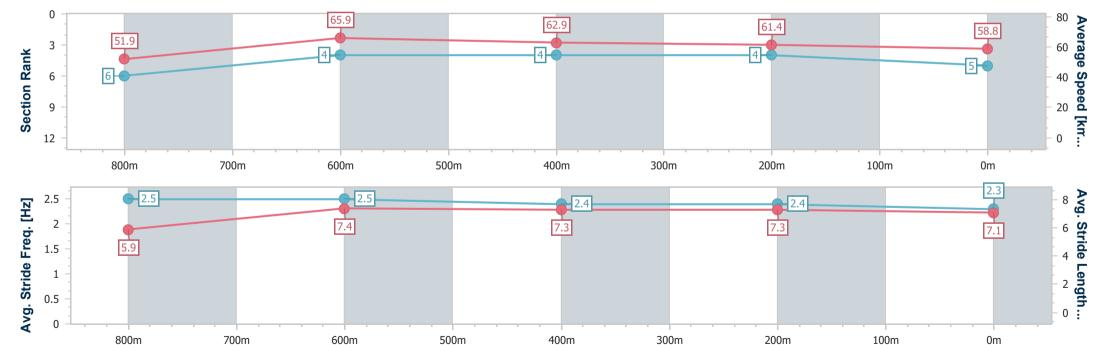
Race 1: EUREKA STUD Maiden Plate - 1000m



31 December 2022 - 17:21

Track Rating: Good 4, Weather: Overcast, Rail Position: True Entire





Report Created: Sat 31 December 2022 17:44 GMT+10

[] Ranking at each section and finish

-:--- No data available at this section

NA No data available





# Horse/Jockey Name Final Rank Fastest Section Time (Section) Top Speed [km/h] (Section) Race State Seenuscoming 6 0:11.49 (800m) Finished



### Toowoomba QLD Professional

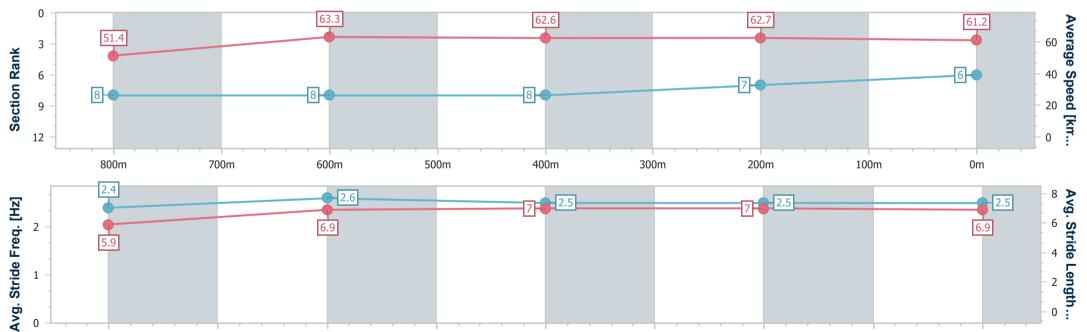
Race 1: EUREKA STUD Maiden Plate - 1000m



31 December 2022 - 17:21

Track Rating: Good 4, Weather: Overcast, Rail Position: True Entire

Section	Overall	800m	600m	400m	200m
Section Times	1:00.59 [6] (0:14.14)	0:46.45 [8] (0:11.49)	0:34.96 [8] (0:11.58)	0:23.38 [8] (0:11.64)	0:11.74 [7] (0:11.74)
Average Speed [km/h]	51.4	63.3	62.6	62.7	61.2
Top Speed [km/h]	65.2	65.5	64.4	64.1	63.3
Avg. Dist. to Rail [m]	5.1	2.4	1.2	3.8	6.0
Avg. Stride Freq. [Hz]	2.4	2.6	2.5	2.5	2.5
Avg. Stride Length [m]	5.9	6.9	7.0	7.0	6.9



400m

300m

200m

Report Created: Sat 31 December 2022 17:44 GMT+10

700m

600m

500m

[] Ranking at each section and finish

-:--- No data available at this section

800m

NA No data available



0m

Page 7/10



# Horse/Jockey Name Final Rank 7 Fastest Section Time (Section) Top Speed [km/h] (Section) Race State Turf Edition 7 66.0 (800m) Finished



### Toowoomba QLD Professional

Race 1: EUREKA STUD Maiden Plate - 1000m



31 December 2022 - 17:21

Track Rating: Good 4, Weather: Overcast, Rail Position: True Entire

Section	Overall	800m	600m	400m	200m						
Section Times	1:00.98 [7] (0:14.07)	0:46.91 [7] (0:11.35)	0:35.56 [7] (0:11.54)	0:24.02 [6] (0:11.86)	0:12.16 [6] (0:12.16)						
Average Speed [km/h]	51.7	63.8	62.9	61.4	59.1						
Top Speed [km/h]	64.7	66.0	65.5	63.1	62.3						
Avg. Dist. to Rail [m]	7.1	1.4	1.7	2.7	1.8						
Avg. Stride Freq. [Hz]	2.4	2.4	2.4	2.4	2.3						
Avg. Stride Length [m]	6.2	7.3	7.2	7.1	7.0						
3 - 51.7 6 - 7 9 - 12 -			7			6		6		7	- 60 - 40 - 20 - 0
800m	70	)0m	600m	50	)0m	400m	300m	200m	100m	0m	
2.5 - 2.4 2 - 1.5 - 6.2 1 - 0.5 - 6.2			7.3			7.2		7.1		7 2.3	- 8 - 6 - 4 - 2

400m

300m

200m

Report Created: Sat 31 December 2022 17:44 GMT+10

700m

600m

500m

[] Ranking at each section and finish

-:--- No data available at this section

800m

NA No data available



0m

Page 8/10



#### Horse/Jockey Name Aynat **Final Rank** 0:11.37 (800m) Fastest Section Time (Section) Top Speed [km/h] (Section) 65.2 (600m) **Race State** Finished



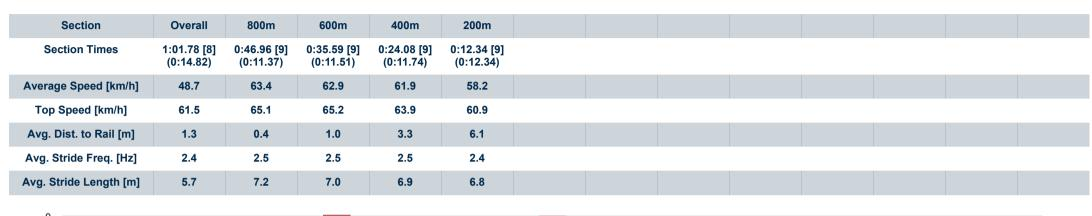
### Toowoomba QLD Professional

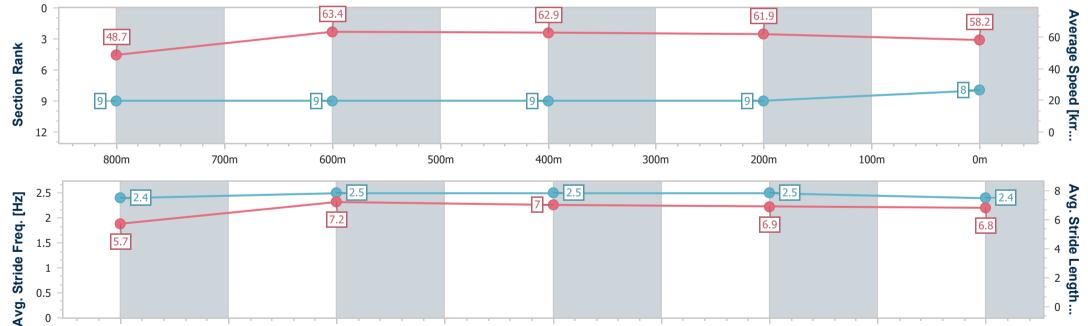
Race 1: EUREKA STUD Maiden Plate - 1000m



31 December 2022 - 17:21

Track Rating: Good 4, Weather: Overcast, Rail Position: True Entire





400m

300m

Report Created: Sat 31 December 2022 17:44 GMT+10

700m

600m

500m

[] Ranking at each section and finish

No data available at this section -:----No data available

NA

800m



100m

200m



Page 9/10



# Horse/Jockey Name Ruihi Final Rank 9 Fastest Section Time (Section) 0:11.53 (800m) Top Speed [km/h] (Section) 65.2 (800m) Race State Finished



### Toowoomba QLD Professional

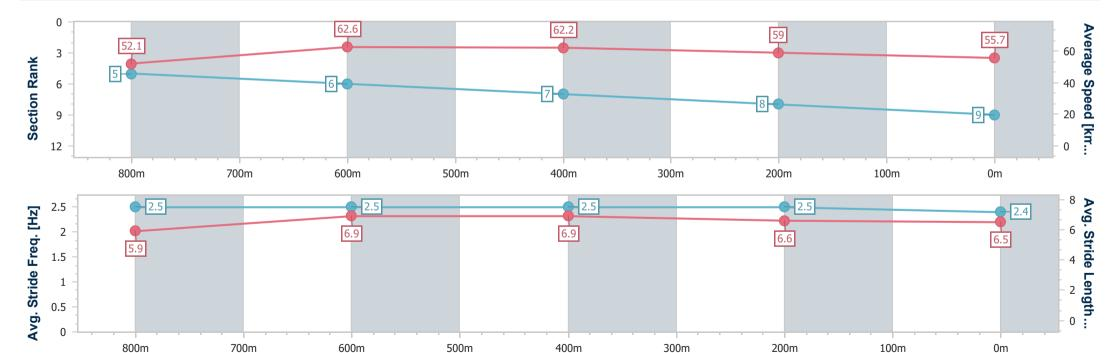
Race 1: EUREKA STUD Maiden Plate - 1000m



31 December 2022 - 17:21

Track Rating: Good 4, Weather: Overcast, Rail Position: True Entire

Section	Overall	800m	600m	400m	200m
Section	Overall	000111	600111	400111	200111
Section Times	1:02.18 [9] (0:13.83)	0:48.35 [5] (0:11.53)	0:36.82 [6] (0:11.63)	0:25.19 [7] (0:12.31)	0:12.88 [8] (0:12.88)
Average Speed [km/h]	52.1	62.6	62.2	59.0	55.7
Top Speed [km/h]	64.6	65.2	65.2	60.9	59.1
Avg. Dist. to Rail [m]	1.4	0.8	1.0	2.5	3.5
Avg. Stride Freq. [Hz]	2.5	2.5	2.5	2.5	2.4
Avg. Stride Length [m]	5.9	6.9	6.9	6.6	6.5



Report Created: Sat 31 December 2022 17:44 GMT+10

[] Ranking at each section and finish

-:--- No data available at this section

NA No data available



Page 10/10