

Race 4: LADBROKES MARKET CONTROL Maiden Handicap - 1400m



04 January 2023 - 15:19

Track Rating: Good 4, Weather: Fine, Rail Position: +9m Entire Course

Section Field		5				Overall 1:24.25 (0:13.73)	1200m 1:10.52 (0:10.81)	1000m 0:59.71 (0:11.38)	800m 0:48.33 (0:11.86)	600m 0:36.47 (0:12.00)	400m 0:24.47 (0:11.96)	Last 600m 0:36.47	
Rank	TAB	Horse/Jockey	Barrier	Top Speed [km/h]	Fastest Section								Distance Travelled [m]
1	7	SPILL THE SECRET	4	67.2	0:10.96	1:24.25 [1]	1:10.33 [3]	0:59.37 [6]	0:47.94 [4]	0:36.19 [3]	0:24.25 [3]	0:36.19	
		Justin Stanley		1200m	1200m	(0:13.92)	(0:10.96)	(0:11.43)	(0:11.75)	(0:11.94)	(0:11.74)		
2	12	SUBSTANCE	2	66.2	0:11.19	1:24.40 [2]	1:10.05 [10]	0:58.86 [11]	0:47.36 [10]	0:35.62 [12]	0:23.87 [12]	0:35.62	+8
		Jaden Lloyd		1200m	1200m	(0:14.35)	(0:11.19)	(0:11.50)	(0:11.74)	(0:11.75)	(0:11.70)		
3	10	GLIDE ON BY	6	67.2	0:11.08	1:24.46 [3]	1:10.46 [7]	0:59.38 [7]	0:47.68 [9]	0:35.94 [9]	0:24.01 [10]	0:35.94	-1
		Kyle Wilson-Taylor		1200m	1200m	(0:14.00)	(0:11.08)	(0:11.70)	(0:11.74)	(0:11.93)	(0:11.56)		
4	4	BALTRAY	5	65.7	0:11.26	1:24.54 [4]	1:09.97 [12]	0:58.71 [12]	0:47.31 [12]	0:35.68 [13]	0:24.03 [11]	0:35.68	+2
		Michael Cahill		1200m	1200m	(0:14.57)	(0:11.26)	(0:11.40)	(0:11.63)	(0:11.65)	(0:11.90)		
5	3	WRITTEN WITH BLOOD	3	66.9	0:11.11	1:24.64 [5]	1:10.45 [9]	0:59.34 [9]	0:48.01 [7]	0:36.29 [8]	0:24.49 [6]	0:36.29	+6
		Martin Harley		1000m	1200m	(0:14.19)	(0:11.11)	(0:11.33)	(0:11.72)	(0:11.80)	(0:11.86)		
6	6	RED HOT RUBIX	10	68.9	0:10.78	1:25.02 [6]	1:11.09 [4]	1:00.31 [3]	0:48.79 [3]	0:36.89 [4]	0:24.95 [4]	0:36.89	+8
		Lani Allen		1200m	1200m	(0:13.93)	(0:10.78)	(0:11.52)	(0:11.90)	(0:11.94)	(0:11.98)		
7	17	DOUBLE OH SEVEN	9	69.7	0:10.89	1:25.11 [7]	1:11.18 [5]	1:00.29 [5]	0:48.66 [6]	0:36.83 [6]	0:24.88 [7]	0:36.83	+6
		Jackson Murphy		1200m	1200m	(0:13.93)	(0:10.89)	(0:11.63)	(0:11.83)	(0:11.95)	(0:11.98)		
8	11	OUTA TAORMINA	8	65.8	0:11.20	1:25.24 [8]	1:10.59 [13]	0:59.39 [13]	0:47.95 [13]	0:36.51 [11]	0:24.81 [9]	0:36.51	+10
		Micheal Hellyer		1200m	1200m	(0:14.65)	(0:11.20)	(0:11.44)	(0:11.44)	(0:11.70)	(0:11.89)		
9	14	I AM PEARL	14	67.5	0:10.81	1:25.31 [9]	1:11.58 [1]	1:00.77 [1]	0:49.39 [1]	0:37.53 [1]	0:25.53 [1]	0:37.53	+1
		Georgina Cartwright		1200m	1200m	(0:13.73)	(0:10.81)	(0:11.38)	(0:11.86)	(0:12.00)	(0:12.14)		
10	2	TOOLATEMATE	15	69.9	0:10.86	1:25.40 [10]	1:11.46 [6]	1:00.60 [4]	0:49.03 [5]	0:37.17 [5]	0:25.26 [5]	0:37.17	+12
		Boris Thornton		Overall	1200m	(0:13.94)	(0:10.86)	(0:11.57)	(0:11.86)	(0:11.91)	(0:12.02)		

Scratched: Chicago Field (#1), Deal An Ace (#5), Kalends (#8), Sea Of Qi (#9)

Report Created: Wed 4 January 2023 15:58 GMT+1 (Note: Timing is based on position data)

[] Ranking at each section and finish .:-..- No data available at this section

NA No data available

SCN Saddle cloth number
DNF Did not finish
DNT Did not track





Race 4: LADBROKES MARKET CONTROL Maiden Handicap - 1400m



04 January 2023 - 15:19

Track Rating: Good 4, Weather: Fine, Rail Position: +9m Entire Course

Section Field						Overall 1:24.25 (0:13.73)	1200m 1:10.52 (0:10.81)	1000m 0:59.71 (0:11.38)	800m 0:48.33 (0:11.86)	600m 0:36.47 (0:12.00)	400m 0:24.47 (0:11.96)	Last 600m 0:36.47	
Rank	TAB	Horse/Jockey	Barrier	Top Speed [km/h]	Fastest Section								Distance Travelled [m]
11	15	O'CALLOGHAN	17	68.6	0:10.71	1:25.61 [11]	1:11.72 [2]	1:01.01 [2]	0:49.60 [2]	0:37.76 [2]	0:25.78 [2]	0:37.76	+5
		Ben Thompson		1200m	1200m	(0:13.89)	(0:10.71)	(0:11.41)	(0:11.84)	(0:11.98)	(0:12.17)		
12	13	BONNIE VALE	1	67.1	0:11.05	1:26.14 [12]	1:12.00 [8]	1:00.95 [8]	0:49.48 [8]	0:37.85 [7]	0:25.86 [8]	0:37.85	+2
		Scott Galloway		1200m	1200m	(0:14.14)	(0:11.05)	(0:11.47)	(0:11.63)	(0:11.99)	(0:11.96)		
13	16	TRUST IN A GALE	7	67.5	0:11.07	1:26.40 [13]	1:11.96 [11]	1:00.89 [10]	0:49.33 [11]	0:37.69 [10]	0:25.82 [13]	0:37.69	+9
		Marnu Potgieter		1200m	1200m	(0:14.44)	(0:11.07)	(0:11.56)	(0:11.64)	(0:11.87)	(0:12.19)		

Scratched: Chicago Field (#1), Deal An Ace (#5), Kalends (#8), Sea Of Qi (#9)





Race 4: LADBROKES MARKET CONTROL Maiden Handicap - 1400m



04 January 2023 - 15:19

Track Rating: Good 4, Weather: Fine, Rail Position: +9m Entire Course

Section	200m	Last 600m
Field Times	0:12.51	0:36.47
	(0:12.51)	

Rank	ТАВ	Horse/Jockey	Barrier	Top Speed [km/h]	Fastest Section		Margin		Distance Travelled [m]
1	7	SPILL THE SECRET	4	67.2	0:10.96	0:12.51 [1]	1:24.25	0:36.19	
		Justin Stanley		1200m	1200m	(0:12.51)			
2	12	SUBSTANCE	2	66.2	0:11.19	0:12.17 [9]	0.84L	0:35.62	+8
		Jaden Lloyd		1200m	1200m	(0:12.17)			
3	10	GLIDE ON BY	6	67.2	0:11.08	0:12.45 [4]	1.19L	0:35.94	-1
		Kyle Wilson-Taylor		1200m	1200m	(0:12.45)			
4	4	BALTRAY	5	65.7	0:11.26	0:12.13 [12]	1.65L	0:35.68	+2
		Michael Cahill		1200m	1200m	(0:12.13)			
5	3	WRITTEN WITH BLOOD	3	66.9	0:11.11	0:12.63 [5]	2.27L	0:36.29	+6
		Martin Harley		1000m	1200m	(0:12.63)			
6	6	RED HOT RUBIX	10	68.9	0:10.78	0:12.97 [6]	4.49L	0:36.89	+8
		Lani Allen		1200m	1200m	(0:12.97)			
7	17	DOUBLE OH SEVEN	9	69.7	0:10.89	0:12.90 [8]	5.05L	0:36.83	+6
		Jackson Murphy		1200m	1200m	(0:12.90)			
8	11	OUTA TAORMINA	8	65.8	0:11.20	0:12.92 [11]	5.78L	0:36.51	+10
		Micheal Hellyer		1200m	1200m	(0:12.92)			
9	14	I AM PEARL	14	67.5	0:10.81	0:13.39 [2]	6.19L	0:37.53	+1
		Georgina Cartwright		1200m	1200m	(0:13.39)			
10	2	TOOLATEMATE	15	69.9	0:10.86	0:13.24 [7]	6.72L	0:37.17	+12
		Boris Thornton		Overall	1200m	(0:13.24)			

Scratched: Chicago Field (#1), Deal An Ace (#5), Kalends (#8), Sea Of Qi (#9)

Report Created: Wed 4 January 2023 15:58 GMT+1 (Note: Timing is based on position data)

[] Ranking at each section and finish

NA

No data available at this section
No data available

DNF DNT

SCN Saddle cloth number
DNF Did not finish
DNT Did not track





Race 4: LADBROKES MARKET CONTROL Maiden Handicap - 1400m



04 January 2023 - 15:19

Track Rating: Good 4, Weather: Fine, Rail Position: +9m Entire Course

Section Field		s				200m 0:12.51 (0:12.51)				600m 6.47	
Rank	TAE	3 Horse/Jockey	Barrier	Top Speed [km/h]	Fastest Section		Margin				Distance Travelled [m]
11	15	O'CALLOGHAN	17	68.6	0:10.71	0:13.61 [3]	7.99L		0:3	37.76	+5
		Ben Thompson		1200m	1200m	(0:13.61)					
12	13	BONNIE VALE	1	67.1	0:11.05	0:13.90 [10]	11.11L		0:3	37.85	+2
		Scott Galloway		1200m	1200m	(0:13.90)					
13	16	TRUST IN A GALE	7	67.5	0:11.07	0:13.63 [13]	12.64L		0:3	37.69	+9
		Marnu Potgieter		1200m	1200m	(0:13.63)					

Scratched: Chicago Field (#1), Deal An Ace (#5), Kalends (#8), Sea Of Qi (#9)





NA

Ranking at each section and finish No data available at this section No data available SCN Saddle cloth number
DNF Did not finish
DNT Did not track





Horse/Jockey Name	Spill The Secret
Final Rank	1
Fastest Section Time (Section)	0:10.96 (1200m)
Top Speed [km/h] (Section)	67.2 (1200m)
Race State	Finished



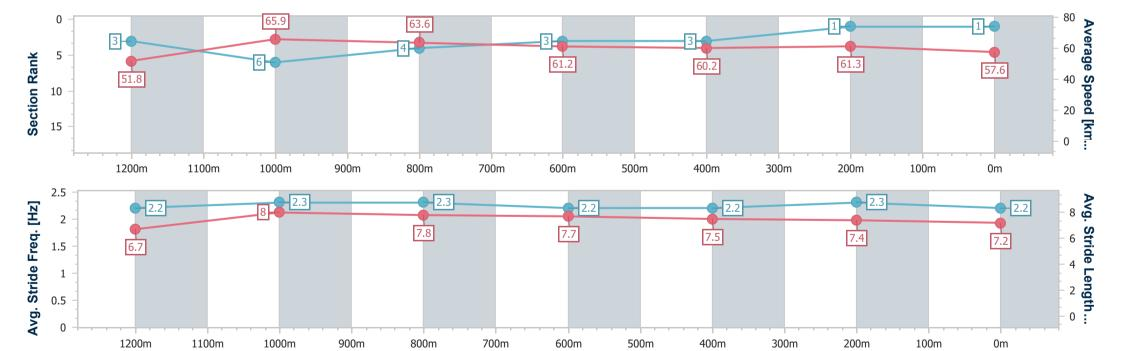
Race 4: LADBROKES MARKET CONTROL Maiden Handicap - 1400m



04 January 2023 - 15:19

Track Rating: Good 4, Weather: Fine, Rail Position: +9m Entire Course

Section	Overall	1200m	1000m	800m	600m	400m	200m
Section Times	1:24.25 [1] (0:13.92)	1:10.33 [3] (0:10.96)	0:59.37 [6] (0:11.43)	0:47.94 [4] (0:11.75)	0:36.19 [3] (0:11.94)	0:24.25 [3] (0:11.74)	0:12.51 [1] (0:12.51)
Average Speed [km/h]	51.8	65.9	63.6	61.2	60.2	61.3	57.6
Top Speed [km/h]	65.9	67.2	64.2	62.3	61.5	62.1	59.9
Avg. Dist. to Rail [m]	2.7	1.8	1.7	0.4	0.7	2.7	3.0
Avg. Stride Freq. [Hz]	2.2	2.3	2.3	2.2	2.2	2.3	2.2
Avg. Stride Length [m]	6.7	8.0	7.8	7.7	7.5	7.4	7.2



Report Created: Wed 4 January 2023 15:58 GMT+10

[] Ranking at each section and finish

-:--- No data available at this section

NA No data available



Page 5/17



Horse/Jockey Name	Substance
Final Rank	2
Fastest Section Time (Section)	0:11.19 (1200m)
Top Speed [km/h] (Section)	66.2 (1200m)
Race State	Finished



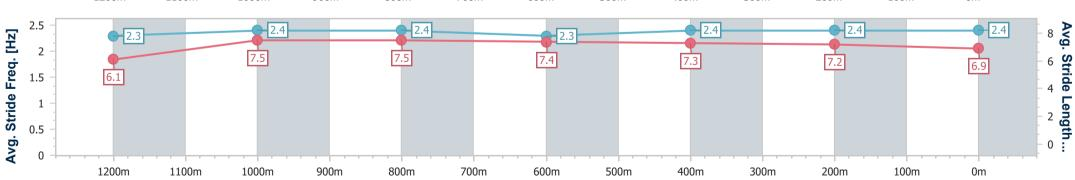
Race 4: LADBROKES MARKET CONTROL Maiden Handicap - 1400m



04 January 2023 - 15:19

Track Rating: Good 4, Weather: Fine, Rail Position: +9m Entire
Course

									g. 000a .,	Course			
Section	Overall	1200m	1000m	800m	600m	400m	200m						
Section Times	1:24.40 [2] (0:14.35)	1:10.05 [10] (0:11.19)	0:58.86 [11] (0:11.50)	0:47.36 [10] (0:11.74)	0:35.62 [12] (0:11.75)	0:23.87 [12] (0:11.70)	0:12.17 [9] (0:12.17)						
Average Speed [km/h]	50.3	64.5	63.5	62.1	62.2	61.6	59.3						
Top Speed [km/h]	65.0	66.2	64.5	64.3	63.1	63.2	60.8						
Avg. Dist. to Rail [m]	1.7	2.3	3.2	2.3	3.2	6.7	6.9						
Avg. Stride Freq. [Hz]	2.3	2.4	2.4	2.3	2.4	2.4	2.4						
vg. Stride Length [m]	6.1	7.5	7.5	7.4	7.3	7.2	6.9						
5 - 50.3		64.5		63.5		12		12		9		59.3	80 - 60 - 40 - 20
1200m	1100m	1000m	900m	800m	700m	600m	500m	400m	300m	200m	100m	0m	
2.5		2.4		2.4		2.3		2.4		2.4]	2.4	8



Report Created: Wed 4 January 2023 15:58 GMT+10

[] Ranking at each section and finish

-:--- No data available at this section

NA No data available





Horse/Jockey Name	Glide On By
Final Rank	3
Fastest Section Time (Section)	0:11.08 (1200m)
Top Speed [km/h] (Section)	67.2 (1200m)
Race State	Finished



Race 4: LADBROKES MARKET CONTROL Maiden Handicap - 1400m



04 January 2023 - 15:19

Track Rating: Good 4, Weather: Fine, Rail Position: +9m Entire Course

BRISBANE RACING CLUB

										Course			
Section	Overall	1200m	1000m	800m	600m	400m	200m						
Section Times	1:24.46 [3] (0:14.00)	1:10.46 [7] (0:11.08)	0:59.38 [7] (0:11.70)	0:47.68 [9] (0:11.74)	0:35.94 [9] (0:11.93)	0:24.01 [10] (0:11.56)	0:12.45 [4] (0:12.45)						
Average Speed [km/h]	51.5	65.2	62.4	61.1	59.9	62.3	57.9						
Top Speed [km/h]	67.0	67.2	64.4	62.2	61.6	63.6	61.0						
Avg. Dist. to Rail [m]	3.9	3.6	2.6	1.5	1.5	1.3	2.0						
vg. Stride Freq. [Hz]	2.4	2.5	2.4	2.4	2.4	2.5	2.4						
vg. Stride Length [m]	6.0	7.3	7.2	7.1	7.0	7.0	6.7						
0 5 5 10 15		7		9		9		59.9		62.3		57.9	- 60 - 40 - 20 - 0
1200m	1100m	1000m	900m	800m	700m	600m	500m	400m	300m	200m	100m	0m	
2.5 - 2.4 2 - 6 1.5 - 1 - 0.5 - 0		7.3		7.2		7.1		7 2.4		7 2.5		6.7	- 6
0 1200m	1100m	1000m	900m	800m	700m	600m	500m	400m	300m	200m	100m	0m	

Report Created: Wed 4 January 2023 15:58 GMT+10

[] Ranking at each section and finish

-:--- No data available at this section

NA No data available



Page 7/17



Horse/Jockey Name	Baltray	
Final Rank	4	
Fastest Section Time (Section)	0:11.26 (1200m)	
Top Speed [km/h] (Section)	65.7 (1200m)	
Paca Stata	Finished	



Race 4: LADBROKES MARKET CONTROL Maiden Handicap - 1400m



04 January 2023 - 15:19

Track Rating: Good 4, Weather: Fine, Rail Position: +9m Entire Course

BRISBANE RACING CLUB

										Course			
Section	Overall	1200m	1000m	800m	600m	400m	200m						
Section Times	1:24.54 [4] (0:14.57)	1:09.97 [12] (0:11.26)	0:58.71 [12] (0:11.40)	0:47.31 [12] (0:11.63)	0:35.68 [13] (0:11.65)	0:24.03 [11] (0:11.90)	0:12.13 [12] (0:12.13)						
verage Speed [km/h]	49.5	64.1	63.8	62.2	61.9	60.6	59.4						
Top Speed [km/h]	64.9	65.7	64.9	64.2	62.5	61.9	61.1						
Avg. Dist. to Rail [m]	2.7	1.8	1.8	1.3	0.9	0.9	4.5						
Avg. Stride Freq. [Hz]	2.1	2.3	2.2	2.2	2.2	2.2	2.3						
vg. Stride Length [m]	6.5	7.9	7.9	7.8	7.8	7.5	7.3						
0 5 10 15 1200m	1100m	1000m	900m	63.8 12 800m	700m	62.2 13	500m	61.9 111 400m	300m	200m	100m	59.4 4	80 - 60 - 40 - 20
2.5 2 1.5 - 6.5 1 - 0.5 -	1100111	7.9		7.9		7.8		7.8	566111	7.5		7.3	- 8 - 6 - 4 - 2
0	1100m	1000m	900m	800m	700m	600m	500m	400m	300m	200m	100m	0m	

Report Created: Wed 4 January 2023 15:58 GMT+10

[] Ranking at each section and finish

-:--- No data available at this section

NA No data available



Page 8/17



Horse/Jockey Name	Written With Blood
Final Rank	5
Fastest Section Time (Section)	0:11.11 (1200m)
Top Speed [km/h] (Section)	66.9 (1000m)
Race State	Finished



Race 4: LADBROKES MARKET CONTROL Maiden Handicap - 1400m



04 January 2023 - 15:19

Track Rating: Good 4, Weather: Fine, Rail Position: +9m Entire Course

	BRISBANE	:
е	RACING CLUE	3

										Course			
Section	Overall	1200m	1000m	800m	600m	400m	200m						
Section Times	1:24.64 [5] (0:14.19)	1:10.45 [9] (0:11.11)	0:59.34 [9] (0:11.33)	0:48.01 [7] (0:11.72)	0:36.29 [8] (0:11.80)	0:24.49 [6] (0:11.86)	0:12.63 [5] (0:12.63)						
Average Speed [km/h]	50.8	65.0	64.5	62.2	61.5	60.7	57.0						
Top Speed [km/h]	65.8	66.8	66.9	65.1	62.5	62.5	59.2						
Avg. Dist. to Rail [m]	2.4	2.6	3.0	2.6	1.9	2.5	3.1						
vg. Stride Freq. [Hz]	2.2	2.3	2.3	2.2	2.2	2.3	2.2						
vg. Stride Length [m]	6.6	8.0	7.8	7.8	7.6	7.5	7.1						
5 - 50.8		9		7		62.2		61.5		5		57	- 60 - 40 - 20
1200m	1100m	1000m	900m	800m	700m	600m	500m	400m	300m	200m	100m	0m	
2.5 2 1.5 1 - 0.5 -		8 2.3		7.8		7.8		7.6		7.5		7.1	
2 - 2.2 1.5 - 6.6 1 - 0.5 - 0	1100m	1000m	900m	800m	700m	600m	500m	400m	300m	200m	100m	0m	

Report Created: Wed 4 January 2023 15:58 GMT+10

[] Ranking at each section and finish

-:--- No data available at this section

NA No data available



Page 9/17



Horse/Jockey Name	Red Hot Rubix
Final Rank	6
Fastest Section Time (Section)	0:10.78 (1200m)
Top Speed [km/h] (Section)	68.9 (1200m)
Race State	Finished



Race 4: LADBROKES MARKET CONTROL Maiden Handicap - 1400m



04 January 2023 - 15:19

Track Rating: Good 4, Weather: Fine, Rail Position: +9m Entire Course

BRISBANE RACING CLUB

Section	Overall	1200m	1000m	800m	600m	400m	200m						
Section Times	1:25.02 [6] (0:13.93)	1:11.09 [4] (0:10.78)	1:00.31 [3] (0:11.52)	0:48.79 [3] (0:11.90)	0:36.89 [4] (0:11.94)	0:24.95 [4] (0:11.98)	0:12.97 [6] (0:12.97)						
Average Speed [km/h]	51.9	67.0	63.5	61.3	61.1	60.0	55.5						
Top Speed [km/h]	67.5	68.9	64.5	62.3	61.7	61.4	58.1						
Avg. Dist. to Rail [m]	6.2	4.4	3.5	3.0	2.6	4.6	4.4						
Avg. Stride Freq. [Hz]	2.3	2.5	2.3	2.3	2.3	2.3	2.3						
Avg. Stride Length [m]	6.2	7.6	7.6	7.4	7.3	7.2	6.8						
5 - 10 - 51.9		3		63.5		61.3		61.1		60		55.5	- 60 - 40 - 20 - 0
1200m	1100m	1000m	900m	800m	700m	600m	500m	400m	300m	200m	100m	0m	
2.5 2 1.5 6.2		7.6		7.6		7.4		7.3		7.2		6.8	- 8 - 6 - 4

600m

500m

400m

300m

200m

Report Created: Wed 4 January 2023 15:58 GMT+10

1100m

1000m

900m

800m

700m

[] Ranking at each section and finish

-:--- No data available at this section

1200m

NA No data available



0m

100m



Horse/Jockey Name	Double Oh Seven
Final Rank	7
Fastest Section Time (Section)	0:10.89 (1200m)
Top Speed [km/h] (Section)	69.7 (1200m)
Race State	Finished



Race 4: LADBROKES MARKET CONTROL Maiden Handicap 1400m

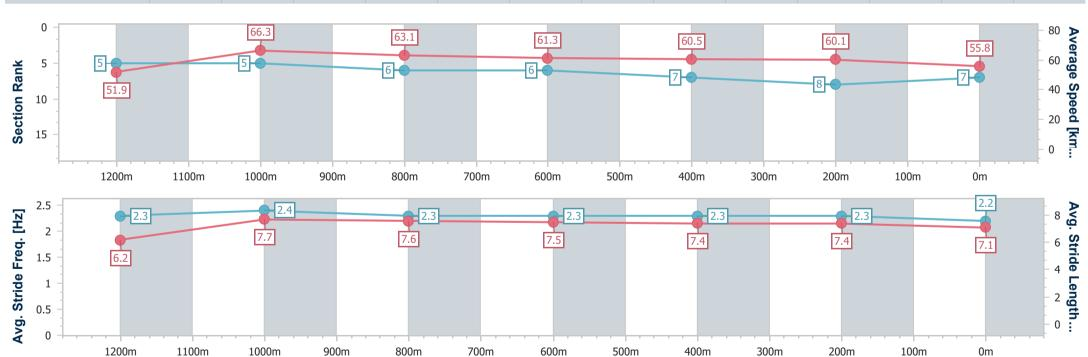


RACING CLUB

04 January 2023 - 15:19

Track Rating: Good 4, Weather: Fine, Rail Position: +9m Entire Course

Section	Overall	1200m	1000m	800m	600m	400m	200m		
Section Times	1:25.11 [7] (0:13.93)	1:11.18 [5] (0:10.89)	1:00.29 [5] (0:11.63)	0:48.66 [6] (0:11.83)	0:36.83 [6] (0:11.95)	0:24.88 [7] (0:11.98)	0:12.90 [8] (0:12.90)		
Average Speed [km/h]	51.9	66.3	63.1	61.3	60.5	60.1	55.8		
Top Speed [km/h]	68.9	69.7	64.1	62.7	61.1	61.6	58.2		
Avg. Dist. to Rail [m]	6.1	3.9	3.5	1.9	1.1	2.5	3.6		
Avg. Stride Freq. [Hz]	2.3	2.4	2.3	2.3	2.3	2.3	2.2		
Avg. Stride Length [m]	6.2	7.7	7.6	7.5	7.4	7.4	7.1		



Report Created: Wed 4 January 2023 15:58 GMT+10

[] Ranking at each section and finish

No data available at this section -0----

No data available NA



Page 11/17



Horse/Jockey Name	Outa Taormina
Final Rank	8
Fastest Section Time (Section)	0:11.20 (1200m)
Top Speed [km/h] (Section)	65.8 (1200m)
Pace State	Finished



Race 4: LADBROKES MARKET CONTROL Maiden Handicap - 1400m



04 January 2023 - 15:19

Track Rating: Good 4, Weather: Fine, Rail Position: +9m Entire Course

BRISBANE RACING CLUB

Section	Overall	1200m	1000m	800m	600m	400m	200m						
Section Times	1:25.24 [8] (0:14.65)	1:10.59 [13] (0:11.20)	0:59.39 [13] (0:11.44)	0:47.95 [13] (0:11.44)	0:36.51 [11] (0:11.70)	0:24.81 [9] (0:11.89)	0:12.92 [11] (0:12.92)						
Average Speed [km/h]	49.2	64.5	64.2	64.1	62.6	60.6	55.7						
Top Speed [km/h]	65.5	65.8	65.1	65.1	63.7	62.5	57.5						
Avg. Dist. to Rail [m]	5.1	3.4	4.0	3.7	4.0	7.3	8.7						
Avg. Stride Freq. [Hz]	2.0	2.2	2.2	2.2	2.2	2.2	2.1						
vg. Stride Length [m]	6.7	8.2	8.2	8.2	8.0	7.7	7.3						
0 5 10 15	1100	13	0000	13	7000	64.1	FOOL	9	2004	60.6	100	55.7	- 80 - 60 - 40 - 20
1200m 2 1.5 0.5 0	1100m	1000m	900m	800m	700m	600m	500m	400m	300m	200m 2.2 7.7	100m	0m 2.1 7.3	- 8 - 6 - 4 - 2
0 1200m	1100m	1000m	900m	800m	700m	600m	500m	400m	300m	200m	100m	0m	

Report Created: Wed 4 January 2023 15:58 GMT+10

[] Ranking at each section and finish

-:--- No data available at this section

NA No data available



Page 12/17



Avg. Stride Freq. [Hz]

Avg. Stride Length [m]

2.4

6.2

2.5

7.4

Horse/Jockey Name	I Am Pearl
Final Rank	9
Fastest Section Time (Section)	0:10.81 (1200m)
Top Speed [km/h] (Section)	67.5 (1200m)
Race State	Finished

2.4

7.4

2.3

7.2

2.4

7.0



2.3

6.5

Eagle Farm QLD Professional

Race 4: LADBROKES MARKET CONTROL Maiden Handicap - 1400m



RACING CLUB

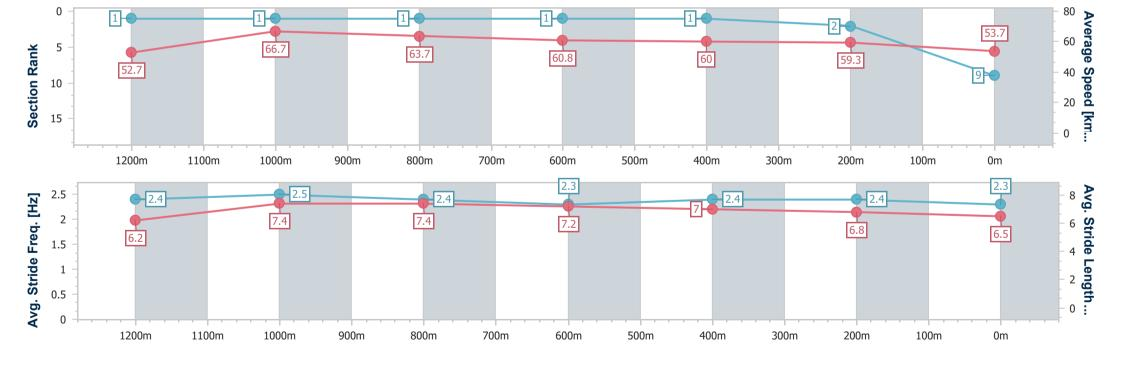
04 January 2023 - 15:19

Track Rating: Good 4, Weather: Fine, Rail Position: +9m Entire Course

Section	Overall	1200m	1000m	800m	600m	400m	200m
Section Times	1:25.31 [9] (0:13.73)	1:11.58 [1] (0:10.81)	1:00.77 [1] (0:11.38)	0:49.39 [1] (0:11.86)	0:37.53 [1] (0:12.00)	0:25.53 [1] (0:12.14)	0:13.39 [2] (0:13.39)
Average Speed [km/h]	52.7	66.7	63.7	60.8	60.0	59.3	53.7
Top Speed [km/h]	66.1	67.5	65.5	62.5	61.5	61.0	56.8
Avg. Dist. to Rail [m]	7.5	1.8	1.5	0.6	0.2	0.3	0.2

2.4

6.8



Report Created: Wed 4 January 2023 15:58 GMT+10

[] Ranking at each section and finish

-:--- No data available at this section

NA No data available



Page 13/17



Horse/Jockey Name	Toolatemate
Final Rank	10
Fastest Section Time (Section)	0:10.86 (1200m)
Top Speed [km/h] (Section)	69.9 (Overall)
Race State	Finished



Race 4: LADBROKES MARKET CONTROL Maiden Handicap - 1400m

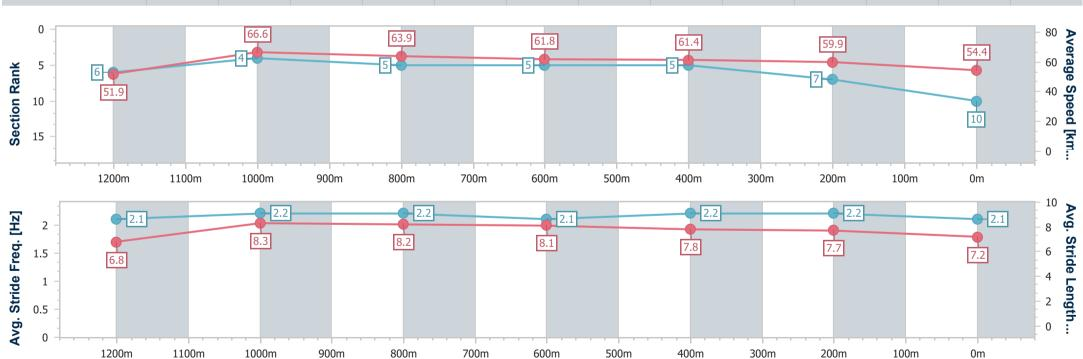


04 January 2023 - 15:19

Track Rating: Good 4, Weather: Fine, Rail Position: +9m Entire Course

BRISBANE RACING CLUB

Section	Overall	1200m	1000m	800m	600m	400m	200m				
Section Times	1:25.40 [10] (0:13.94)	1:11.46 [6] (0:10.86)	1:00.60 [4] (0:11.57)	0:49.03 [5] (0:11.86)	0:37.17 [5] (0:11.91)	0:25.26 [5] (0:12.02)	0:13.24 [7] (0:13.24)				
Average Speed [km/h]	51.9	66.6	63.9	61.8	61.4	59.9	54.4				
Top Speed [km/h]	69.9	69.7	65.6	62.3	62.4	62.3	57.4				
Avg. Dist. to Rail [m]	9.2	5.9	5.4	3.9	3.1	6.0	7.1				
Avg. Stride Freq. [Hz]	2.1	2.2	2.2	2.1	2.2	2.2	2.1				
Avg. Stride Length [m]	6.8	8.3	8.2	8.1	7.8	7.7	7.2				
_											
0		66.6		63.9		61.8		61.4	59.9	54.4	- 80 A Vera



Report Created: Wed 4 January 2023 15:58 GMT+10

[] Ranking at each section and finish

-:--- No data available at this section

NA No data available



Page 14/17



Horse/Jockey Name	O'calloghan
Final Rank	11
Fastest Section Time (Section)	0:10.71 (1200m)
Top Speed [km/h] (Section)	68.6 (1200m)
Race State	Finished



Race 4: LADBROKES MARKET CONTROL Maiden Handicap - 1400m

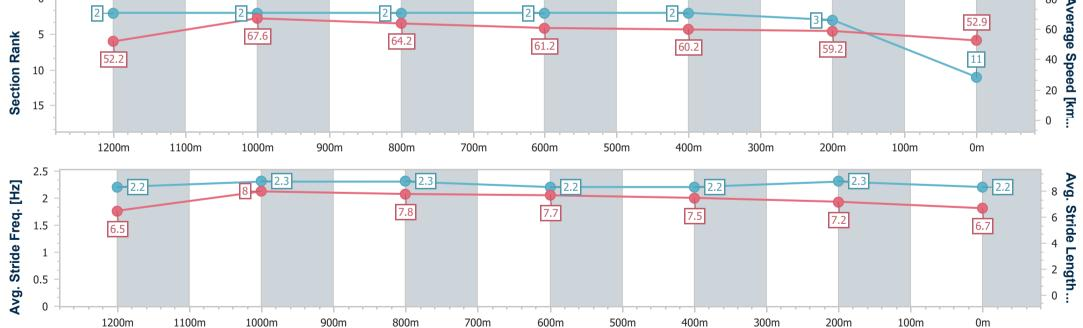


04 January 2023 - 15:19

Track Rating: Good 4, Weather: Fine, Rail Position: +9m Entire Course

BRISBANE RACING CLUB

Section	Overall	1200m	1000m	800m	600m	400m	200m				
Section Times	1:25.61 [11] (0:13.89)	1:11.72 [2] (0:10.71)	1:01.01 [2] (0:11.41)	0:49.60 [2] (0:11.84)	0:37.76 [2] (0:11.98)	0:25.78 [2] (0:12.17)	0:13.61 [3] (0:13.61)				
Average Speed [km/h]	52.2	67.6	64.2	61.2	60.2	59.2	52.9				
Top Speed [km/h]	67.4	68.6	66.1	62.7	60.9	61.4	55.5				
Avg. Dist. to Rail [m]	10.0	6.2	3.6	1.2	0.3	1.3	1.8				
Avg. Stride Freq. [Hz]	2.2	2.3	2.3	2.2	2.2	2.3	2.2				
Avg. Stride Length [m]	6.5	8.0	7.8	7.7	7.5	7.2	6.7				
0											80 >
2		2		2		2		2	3	52.9	60 20



Report Created: Wed 4 January 2023 15:58 GMT+10

[] Ranking at each section and finish

-:--- No data available at this section

NA No data available



Page 15/17



Horse/Jockey Name	Bonnie Vale
Final Rank	12
Fastest Section Time (Section)	0:11.05 (1200m)
Top Speed [km/h] (Section)	67.1 (1200m)
Race State	Finished



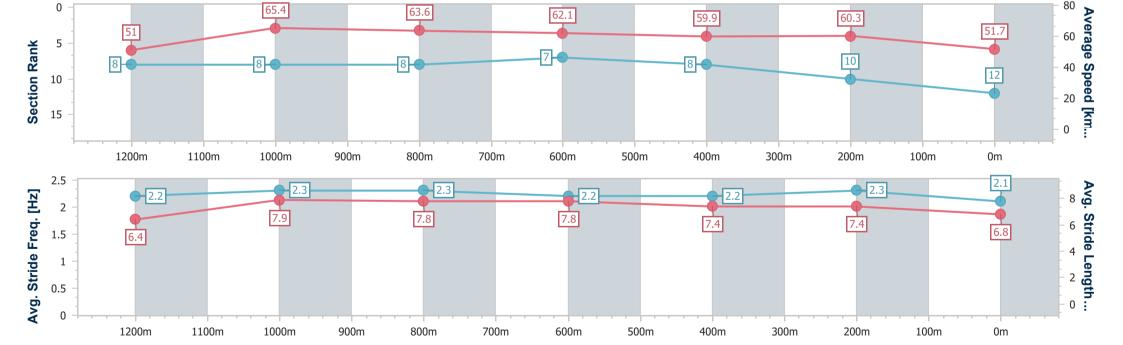
Race 4: LADBROKES MARKET CONTROL Maiden Handicap - 1400m



04 January 2023 - 15:19

Track Rating: Good 4, Weather: Fine, Rail Position: +9m Entire Course

	Section	Overall	1200m	1000m	800m	600m	400m	200m			
	Section Times	1:26.14 [12] (0:14.14)	1:12.00 [8] (0:11.05)	1:00.95 [8] (0:11.47)	0:49.48 [8] (0:11.63)	0:37.85 [7] (0:11.99)	0:25.86 [8] (0:11.96)	0:13.90 [10] (0:13.90)			
	Average Speed [km/h]	51.0	65.4	63.6	62.1	59.9	60.3	51.7			
	Top Speed [km/h]	65.5	67.1	65.0	65.2	61.1	61.9	58.0			
	Avg. Dist. to Rail [m]	1.4	2.4	2.5	1.1	0.4	0.6	1.4			
	Avg. Stride Freq. [Hz]	2.2	2.3	2.3	2.2	2.2	2.3	2.1			
4	Avg. Stride Length [m]	6.4	7.9	7.8	7.8	7.4	7.4	6.8			



Report Created: Wed 4 January 2023 15:58 GMT+10

[] Ranking at each section and finish

-:--- No data available at this section

NA No data available



Page 16/17



Horse/Jockey Name	Trust In A Gale
Final Rank	13
Fastest Section Time (Section)	0:11.07 (1200m)
Top Speed [km/h] (Section)	67.5 (1200m)
Race State	Finished



Race 4: LADBROKES MARKET CONTROL Maiden Handicap - 1400m

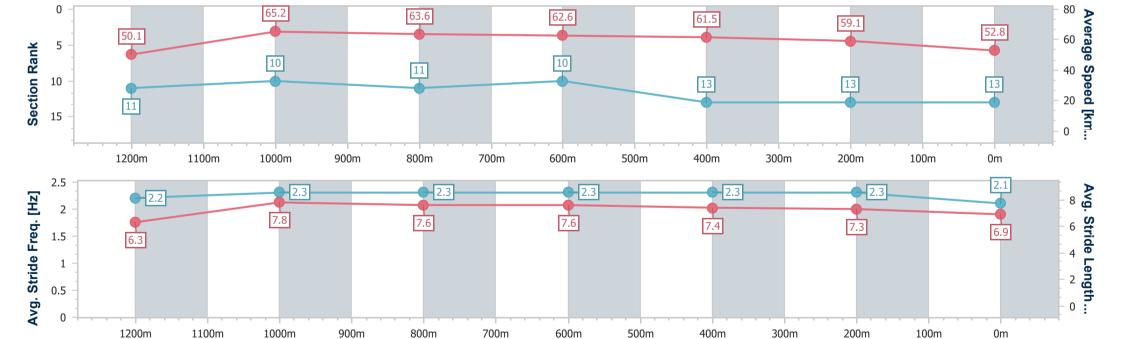


RACING CLUB

04 January 2023 - 15:19

Track Rating: Good 4, Weather: Fine, Rail Position: +9m Entire Course

Section	Overall	1200m	1000m	800m	600m	400m	200m
Section Times	1:26.40 [13] (0:14.44)	1:11.96 [11] (0:11.07)	1:00.89 [10] (0:11.56)	0:49.33 [11] (0:11.64)	0:37.69 [10] (0:11.87)	0:25.82 [13] (0:12.19)	0:13.63 [13] (0:13.63)
Average Speed [km/h]	50.1	65.2	63.6	62.6	61.5	59.1	52.8
Top Speed [km/h]	64.0	67.5	65.2	65.0	62.5	60.5	56.0
Avg. Dist. to Rail [m]	4.8	3.3	4.3	3.1	2.7	4.7	4.4
Avg. Stride Freq. [Hz]	2.2	2.3	2.3	2.3	2.3	2.3	2.1
Avg. Stride Length [m]	6.3	7.8	7.6	7.6	7.4	7.3	6.9



Report Created: Wed 4 January 2023 15:58 GMT+10

[] Ranking at each section and finish

-:--- No data available at this section

NA No data available



Page 17/17