

Eagle Farm QLD Professional Race 5: ZOUSAIN FIRST YEARLINGS SELLING 2023 BENCHMARK 72 Handicap - 1400m 04 January 2023 - 15:53



Track Rating: Good 4, Weather: Fine, Rail Position: +9m Entire Course

| Section Field | | 5 | | | | Overall 1:23.13 (0:13.84) | 1200m 1:09.29 (0:10.80) | 1000m 0:58.49 (0:11.30) | 800m 0:47.19 (0:11.51) | 600m 0:35.68 (0:11.59) | 400m 0:24.09 (0:11.66) | Last 600m 0:35.68 | |
|------------------|-----|--------------------|---------|---------------------|--------------------|---------------------------------|-------------------------------|-------------------------------|------------------------------|------------------------------|------------------------------|----------------------|---------------------------|
| Rank | TAE | Horse/Jockey | Barrier | Top Speed [km/h] | Fastest Section | | | | | | | | Distance Travelled [m] |
| 1 | 1 | MIX | 7 | 68.2 | 0:10.96 | 1:23.13 [1] | 1:08.70 [10] | 0:57.74 [10] | 0:46.41 [10] | 0:34.87 [10] | 0:23.35 [10] | 0:34.87 | |
| | | Paul Hammersley | | 1200m | 1200m | (0:14.43) | (0:10.96) | (0:11.33) | (0:11.54) | (0:11.52) | (0:11.15) | | |
| 2 | 5 | BRIARS KINGDOM | 4 | 67.2 | 0:10.96 | 1:23.29 [2] | 1:09.40 [3] | 0:58.44 [5] | 0:47.12 [4] | 0:35.55 [4] | 0:23.96 [4] | 0:35.55 | +4 |
| | | Kyle Wilson-Taylor | | 1200m | 1200m | (0:13.89) | (0:10.96) | (0:11.32) | (0:11.57) | (0:11.59) | (0:11.39) | | |
| 3 | 8 | BILLY'S BRO | 10 | 68.1 | 0:10.80 | 1:23.39 [3] | 1:09.55 [1] | 0:58.75 [1] | 0:47.42 [2] | 0:35.94 [1] | 0:24.35 [1] | 0:35.94 | +0 |
| | | Taylor Marshall | | 1200m | 1200m | (0:13.84) | (0:10.80) | (0:11.33) | (0:11.48) | (0:11.59) | (0:11.66) | | |
| 4 | 3 | BROOK HILL | 3 | 67.8 | 0:10.93 | 1:23.59 [4] | 1:09.51 [6] | 0:58.58 [7] | 0:47.22 [6] | 0:35.58 [8] | 0:24.02 [7] | 0:35.58 | +2 |
| | | Martin Harley | | 1200m | 1200m | (0:14.08) | (0:10.93) | (0:11.36) | (0:11.64) | (0:11.56) | (0:11.56) | | |
| 5 | 9 | MERIMEE | 9 | 67.3 | 0:10.86 | 1:23.64 [5] | 1:09.25 [9] | 0:58.39 [9] | 0:47.09 [9] | 0:35.48 [9] | 0:23.96 [8] | 0:35.48 | +6 |
| | | Jim Byrne | | 1200m | 1200m | (0:14.39) | (0:10.86) | (0:11.30) | (0:11.61) | (0:11.52) | (0:11.42) | | |
| 6 | 4 | MAJESTICS REQUEST | 8 | 67.3 | 0:10.88 | 1:23.77 [6] | 1:09.65 [7] | 0:58.77 [6] | 0:47.37 [7] | 0:35.82 [6] | 0:24.23 [6] | 0:35.82 | +7 |
| | | Boris Thornton | | 1200m | 1200m | (0:14.12) | (0:10.88) | (0:11.40) | (0:11.55) | (0:11.59) | (0:11.36) | | |
| 7 | 6 | SAVVY LAD | 11 | 68.7 | 0:10.93 | 1:24.09 [7] | 1:09.89 [8] | 0:58.96 [8] | 0:47.57 [8] | 0:36.09 [7] | 0:24.60 [5] | 0:36.09 | +6 |
| | | Michael Cahill | | 1200m | 1200m | (0:14.20) | (0:10.93) | (0:11.39) | (0:11.48) | (0:11.49) | (0:11.64) | | |
| 8 | 11 | DARING BELLE | 6 | 67.6 | 0:10.82 | 1:24.15 [8] | 1:10.21 [5] | 0:59.39 [3] | 0:48.05 [3] | 0:36.51 [3] | 0:24.87 [3] | 0:36.51 | +5 |
| | | Ben Thompson | | 1200m | 1200m | (0:13.94) | (0:10.82) | (0:11.34) | (0:11.54) | (0:11.64) | (0:11.82) | | |
| 9 | 10 | SEDUCTION QUEEN | 12 | 69.0 | 0:10.78 | 1:24.58 [9] | 1:10.67 [4] | 0:59.89 [2] | 0:48.64 [1] | 0:37.06 [2] | 0:25.43 [2] | 0:37.06 | +4 |
| | | Jaden Lloyd | | 1200m | 1200m | (0:13.91) | (0:10.78) | (0:11.25) | (0:11.58) | (0:11.63) | (0:11.88) | | |
| 10 | 12 | BOULT | 1 | 67.7 | 0:10.97 | 1:26.07 [10] | 1:12.23 [1] | 1:01.26 [4] | 0:49.90 [5] | 0:38.23 [5] | 0:26.36 [9] | 0:38.23 | -2 |
| | | Marnu Potgieter | | 1200m | 1200m | (0:13.84) | (0:10.97) | (0:11.36) | (0:11.67) | (0:11.87) | (0:12.67) | | |

Scratched: Bold Warrior (#2), Love Sensation (#7)

Report Created: Wed 4 January 2023 16:06 GMT+1 (Note: Timing is based on position data)

- [] Ranking at each section and finish
- -:--- No data available at this section
- NA No data available

SCNSaddle cloth numberDNFDid not finish

DNT Did not track



Page 1/12



Eagle Farm QLD Professional Race 5: ZOUSAIN FIRST YEARLINGS SELLING 2023 BENCHMARK 72 Handicap - 1400m 04 January 2023 - 15:53



Track Rating: Good 4, Weather: Fine, Rail Position: +9m Entire Course

| Section Field | | 5 | | | | 200m 0:12.43 (0:12.43) | | | Last 600m 0:35.68 | |
|------------------|-----|--------------------|---------|---------------------|--------------------|------------------------------|---------|--|----------------------|---------------------------|
| Rank | TAE | B Horse/Jockey | Barrier | Top Speed [km/h] | Fastest Section | | Margin | | | Distance Travelled [m] |
| 1 | 1 | MIX | 7 | 68.2 | 0:10.96 | 0:12.20 [4] | 1:23.13 | | 0:34.87 | |
| | | Paul Hammersley | | 1200m | 1200m | (0:12.20) | | | | |
| 2 | 5 | BRIARS KINGDOM | 4 | 67.2 | 0:10.96 | 0:12.57 [2] | 0.89L | | 0:35.55 | +4 |
| | | Kyle Wilson-Taylor | | 1200m | 1200m | (0:12.57) | | | | |
| 3 | 8 | BILLY'S BRO | 10 | 68.1 | 0:10.80 | 0:12.69 [1] | 1.5L | | 0:35.94 | +0 |
| | | Taylor Marshall | | 1200m | 1200m | (0:12.69) | | | | |
| 4 | 3 | BROOK HILL | 3 | 67.8 | 0:10.93 | 0:12.46 [9] | 2.67L | | 0:35.58 | +2 |
| | | Martin Harley | | 1200m | 1200m | (0:12.46) | | | | |
| 5 | 9 | MERIMEE | 9 | 67.3 | 0:10.86 | 0:12.54 [6] | 3L | | 0:35.48 | +6 |
| | | Jim Byrne | | 1200m | 1200m | (0:12.54) | | | | |
| 6 | 4 | MAJESTICS REQUEST | 8 | 67.3 | 0:10.88 | 0:12.87 [3] | 3.71L | | 0:35.82 | +7 |
| | | Boris Thornton | | 1200m | 1200m | (0:12.87) | | | | |
| 7 | 6 | SAVVY LAD | 11 | 68.7 | 0:10.93 | 0:12.96 [8] | 5.6L | | 0:36.09 | +6 |
| | | Michael Cahill | | 1200m | 1200m | (0:12.96) | | | | |
| 8 | 11 | DARING BELLE | 6 | 67.6 | 0:10.82 | 0:13.05 [7] | 5.97L | | 0:36.51 | +5 |
| | | Ben Thompson | | 1200m | 1200m | (0:13.05) | | | | |
| 9 | 10 | SEDUCTION QUEEN | 12 | 69.0 | 0:10.78 | 0:13.55 [5] | 8.49L | | 0:37.06 | +4 |
| | | Jaden Lloyd | | 1200m | 1200m | (0:13.55) | | | | |
| 10 | 12 | BOULT | 1 | 67.7 | 0:10.97 | 0:13.69 [10] | 17.29L | | 0:38.23 | -2 |
| | | Marnu Potgieter | | 1200m | 1200m | (0:13.69) | | | | |

Scratched: Bold Warrior (#2), Love Sensation (#7)

Report Created: Wed 4 January 2023 16:06 GMT+1 (Note: Timing is based on position data)

- [] Ranking at each section and finish
- No data available at this section -0-----

No data available NA

SCN Saddle cloth number DNF Did not finish

DNT

Did not track



Page 2/12

| · \ | |
|-----|--|
| | |

| Horse/Jockey Name | Mix |
|--------------------------------|-----------------|
| Final Rank | 1 |
| Fastest Section Time (Section) | 0:10.96 (1200m) |
| Top Speed [km/h] (Section) | 68.2 (1200m) |
| Race State | Finished |

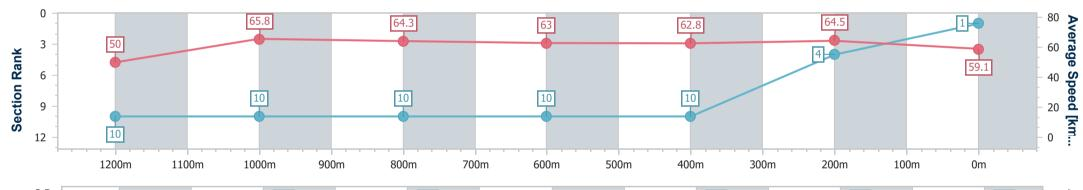


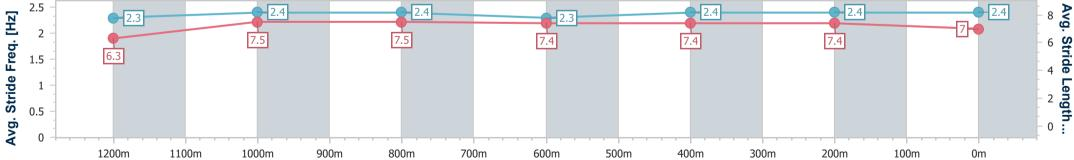
Race 5: ZOUSAIN FIRST YEARLINGS SELLING 2023 BENCHMARK 72 Handicap - 1400m 04 January 2023 - 15:53



Track Rating: Good 4, Weather: Fine, Rail Position: +9m Entire Course

| Section | Overall | 1200m | 1000m | 800m | 600m | 400m | 200m | | | |
|------------------------|--------------------------|---------------------------|---------------------------|---------------------------|---------------------------|---------------------------|--------------------------|--|--|--|
| Section Times | 1:23.13 [1] (0:14.43) | 1:08.70 [10] (0:10.96) | 0:57.74 [10] (0:11.33) | 0:46.41 [10] (0:11.54) | 0:34.87 [10] (0:11.52) | 0:23.35 [10] (0:11.15) | 0:12.20 [4] (0:12.20) | | | |
| Average Speed [km/h] | 50.0 | 65.8 | 64.3 | 63.0 | 62.8 | 64.5 | 59.1 | | | |
| Top Speed [km/h] | 64.4 | 68.2 | 65.2 | 64.1 | 64.9 | 65.5 | 62.3 | | | |
| Avg. Dist. to Rail [m] | 4.2 | 2.8 | 2.4 | 1.8 | 1.1 | 1.2 | 0.4 | | | |
| Avg. Stride Freq. [Hz] | 2.3 | 2.4 | 2.4 | 2.3 | 2.4 | 2.4 | 2.4 | | | |
| Avg. Stride Length [m] | 6.3 | 7.5 | 7.5 | 7.4 | 7.4 | 7.4 | 7.0 | | | |





Report Created: Wed 4 January 2023 16:06 GMT+10

[] Ranking at each section and finish

-:--- No data available at this section

NA No data available



Page 3/12

| Horse/Jockey Name | Briars Kingdom |
|--------------------------------|-----------------|
| Final Rank | 2 |
| Fastest Section Time (Section) | 0:10.96 (1200m) |
| Top Speed [km/h] (Section) | 67.2 (1200m) |
| Race State | Finished |

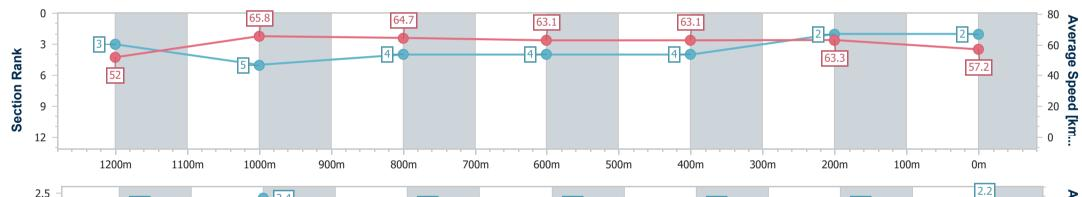


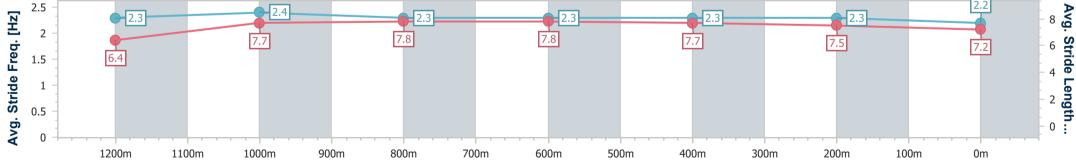
Race 5: ZOUSAIN FIRST YEARLINGS SELLING 2023 BENCHMARK 72 Handicap - 1400m 04 January 2023 - 15:53



Track Rating: Good 4, Weather: Fine, Rail Position: +9m Entire Course

| Section | Overall | 1200m | 1000m | 800m | 600m | 400m | 200m | | | | |
|------------------------|--------------------------|--------------------------|--------------------------|--------------------------|--------------------------|--------------------------|--------------------------|--|--|--|--|
| Section Times | 1:23.29 [2] (0:13.89) | 1:09.40 [3] (0:10.96) | 0:58.44 [5] (0:11.32) | 0:47.12 [4] (0:11.57) | 0:35.55 [4] (0:11.59) | 0:23.96 [4] (0:11.39) | 0:12.57 [2] (0:12.57) | | | | |
| Average Speed [km/h] | 52.0 | 65.8 | 64.7 | 63.1 | 63.1 | 63.3 | 57.2 | | | | |
| Top Speed [km/h] | 66.3 | 67.2 | 66.1 | 64.5 | 63.7 | 64.5 | 60.4 | | | | |
| Avg. Dist. to Rail [m] | 2.3 | 2.4 | 3.1 | 3.3 | 3.0 | 1.8 | 4.9 | | | | |
| Avg. Stride Freq. [Hz] | 2.3 | 2.4 | 2.3 | 2.3 | 2.3 | 2.3 | 2.2 | | | | |
| Avg. Stride Length [m] | 6.4 | 7.7 | 7.8 | 7.8 | 7.7 | 7.5 | 7.2 | | | | |





Report Created: Wed 4 January 2023 16:06 GMT+10

[] Ranking at each section and finish

-:--- No data available at this section

NA No data available



Page 4/12

| Billy's Bro |
|-----------------|
| 3 |
| 0:10.80 (1200m) |
| 68.1 (1200m) |
| Finished |
| |

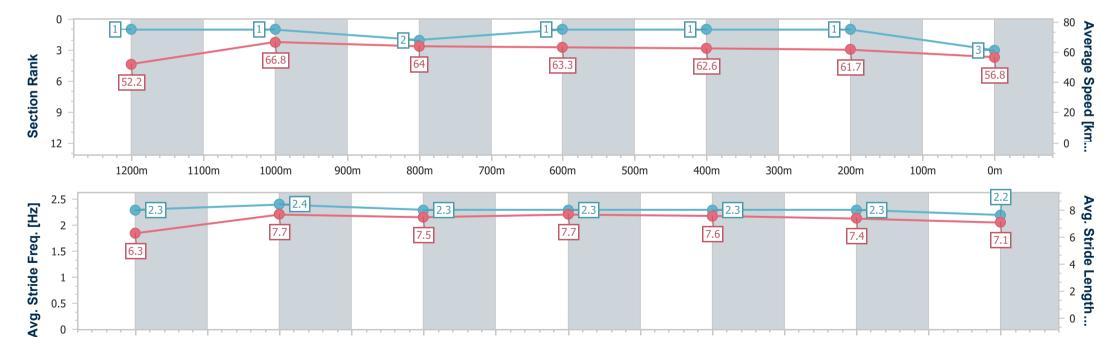


Race 5: ZOUSAIN FIRST YEARLINGS SELLING 2023 BENCHMARK 72 Handicap - 1400m 04 January 2023 - 15:53



Track Rating: Good 4, Weather: Fine, Rail Position: +9m Entire Course

| Section | Overall | 1200m | 1000m | 800m | 600m | 400m | 200m | | | |
|------------------------|--------------------------|--------------------------|--------------------------|--------------------------|--------------------------|--------------------------|--------------------------|--|--|--|
| Section Times | 1:23.39 [3] (0:13.84) | 1:09.55 [1] (0:10.80) | 0:58.75 [1] (0:11.33) | 0:47.42 [2] (0:11.48) | 0:35.94 [1] (0:11.59) | 0:24.35 [1] (0:11.66) | 0:12.69 [1] (0:12.69) | | | |
| Average Speed [km/h] | 52.2 | 66.8 | 64.0 | 63.3 | 62.6 | 61.7 | 56.8 | | | |
| Top Speed [km/h] | 68.0 | 68.1 | 64.9 | 64.9 | 63.8 | 62.8 | 59.6 | | | |
| Avg. Dist. to Rail [m] | 6.0 | 2.6 | 1.7 | 1.5 | 1.7 | 3.3 | 7.0 | | | |
| Avg. Stride Freq. [Hz] | 2.3 | 2.4 | 2.3 | 2.3 | 2.3 | 2.3 | 2.2 | | | |
| Avg. Stride Length [m] | 6.3 | 7.7 | 7.5 | 7.7 | 7.6 | 7.4 | 7.1 | | | |



600m

500m

400m

300m

200m

Report Created: Wed 4 January 2023 16:06 GMT+10

1100m

1000m

900m

800m

700m

[] Ranking at each section and finish

1200m

No data available at this section $\{a_i^*\}_{i=1,\dots,n-1}$

No data available NA

0.5

0



0m

Page 5/12

100m

| Horse/Jockey Name | Brook Hill |
|--------------------------------|-----------------|
| Final Rank | 4 |
| Fastest Section Time (Section) | 0:10.93 (1200m) |
| Top Speed [km/h] (Section) | 67.8 (1200m) |
| Race State | Finished |

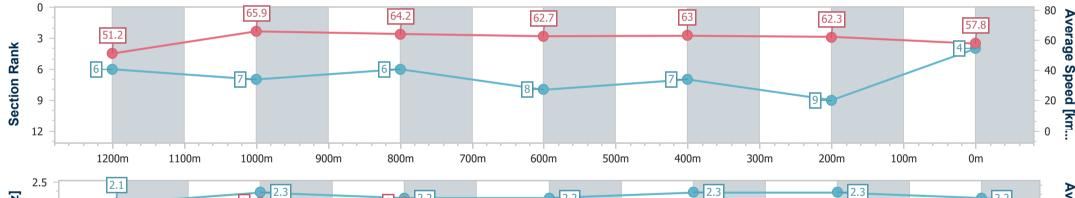


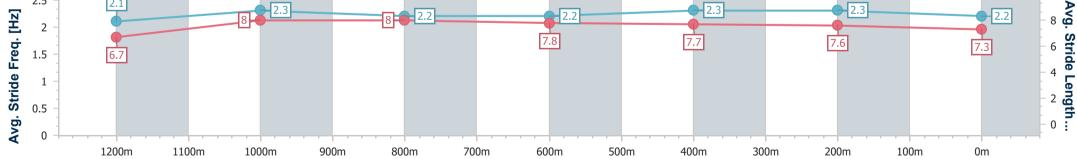
Race 5: ZOUSAIN FIRST YEARLINGS SELLING 2023 BENCHMARK 72 Handicap - 1400m 04 January 2023 - 15:53



Track Rating: Good 4, Weather: Fine, Rail Position: +9m Entire Course

| Section | Overall | 1200m | 1000m | 800m | 600m | 400m | 200m | |
|------------------------|--------------------------|--------------------------|--------------------------|--------------------------|--------------------------|--------------------------|--------------------------|--|
| Section Times | 1:23.59 [4] (0:14.08) | 1:09.51 [6] (0:10.93) | 0:58.58 [7] (0:11.36) | 0:47.22 [6] (0:11.64) | 0:35.58 [8] (0:11.56) | 0:24.02 [7] (0:11.56) | 0:12.46 [9] (0:12.46) | |
| Average Speed [km/h] | 51.2 | 65.9 | 64.2 | 62.7 | 63.0 | 62.3 | 57.8 | |
| Top Speed [km/h] | 66.8 | 67.8 | 64.6 | 63.5 | 63.9 | 63.5 | 60.3 | |
| Avg. Dist. to Rail [m] | 2.0 | 1.9 | 2.5 | 2.9 | 2.7 | 2.7 | 1.5 | |
| Avg. Stride Freq. [Hz] | 2.1 | 2.3 | 2.2 | 2.2 | 2.3 | 2.3 | 2.2 | |
| Avg. Stride Length [m] | 6.7 | 8.0 | 8.0 | 7.8 | 7.7 | 7.6 | 7.3 | |





Report Created: Wed 4 January 2023 16:06 GMT+10

[] Ranking at each section and finish

-:--- No data available at this section

NA No data available



Page 6/12

| Horse/Jockey Name | Merimee |
|--------------------------------|-----------------|
| Final Rank | 5 |
| Fastest Section Time (Section) | 0:10.86 (1200m) |
| Top Speed [km/h] (Section) | 67.3 (1200m) |
| Race State | Finished |

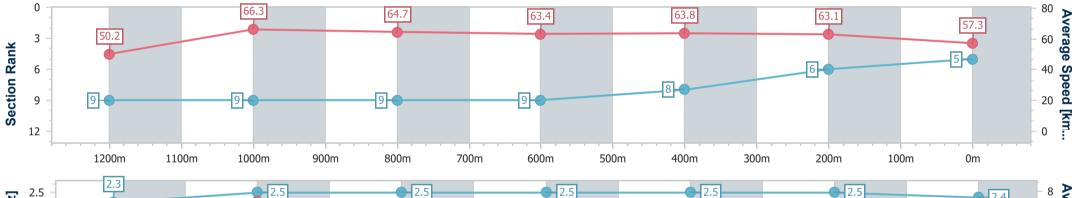


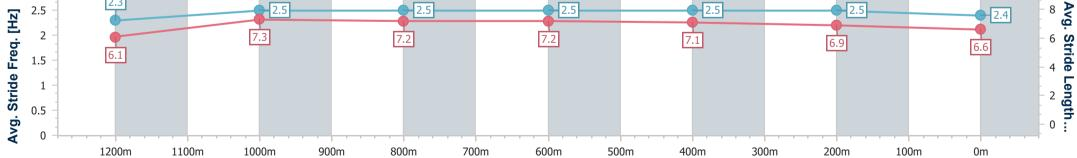
Race 5: ZOUSAIN FIRST YEARLINGS SELLING 2023 BENCHMARK 72 Handicap - 1400m 04 January 2023 - 15:53



Track Rating: Good 4, Weather: Fine, Rail Position: +9m Entire Course

| Section | Overall | 1200m | 1000m | 800m | 600m | 400m | 200m |
|------------------------|--------------------------|--------------------------|--------------------------|--------------------------|--------------------------|--------------------------|--------------------------|
| Section Times | 1:23.64 [5] (0:14.39) | 1:09.25 [9] (0:10.86) | 0:58.39 [9] (0:11.30) | 0:47.09 [9] (0:11.61) | 0:35.48 [9] (0:11.52) | 0:23.96 [8] (0:11.42) | 0:12.54 [6] (0:12.54) |
| Average Speed [km/h] | 50.2 | 66.3 | 64.7 | 63.4 | 63.8 | 63.1 | 57.3 |
| Top Speed [km/h] | 65.8 | 67.3 | 66.0 | 64.3 | 64.7 | 64.7 | 60.7 |
| Avg. Dist. to Rail [m] | 5.0 | 2.5 | 3.3 | 4.5 | 4.5 | 5.3 | 7.3 |
| Avg. Stride Freq. [Hz] | 2.3 | 2.5 | 2.5 | 2.5 | 2.5 | 2.5 | 2.4 |
| Avg. Stride Length [m] | 6.1 | 7.3 | 7.2 | 7.2 | 7.1 | 6.9 | 6.6 |





Report Created: Wed 4 January 2023 16:06 GMT+10

[] Ranking at each section and finish

-:--- No data available at this section

NA No data available



Page 7/12

| Horse/Jockey Name | Majestics Request |
|--------------------------------|-------------------|
| Final Rank | 6 |
| Fastest Section Time (Section) | 0:10.88 (1200m) |
| Top Speed [km/h] (Section) | 67.3 (1200m) |
| Race State | Finished |

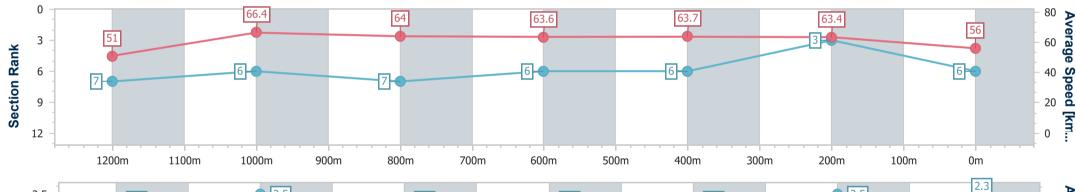


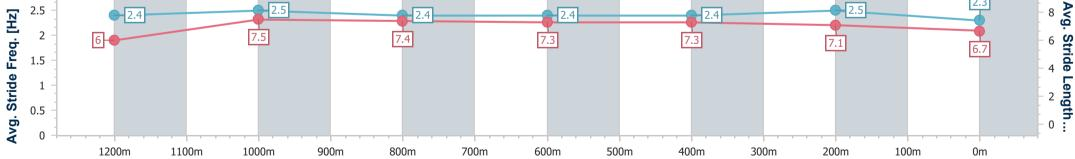
Race 5: ZOUSAIN FIRST YEARLINGS SELLING 2023 BENCHMARK 72 Handicap - 1400m 04 January 2023 - 15:53



Track Rating: Good 4, Weather: Fine, Rail Position: +9m Entire Course

| Section | Overall | 1200m | 1000m | 800m | 600m | 400m | 200m | | | |
|------------------------|--------------------------|--------------------------|--------------------------|--------------------------|--------------------------|--------------------------|--------------------------|--|--|--|
| Section Times | 1:23.77 [6] (0:14.12) | 1:09.65 [7] (0:10.88) | 0:58.77 [6] (0:11.40) | 0:47.37 [7] (0:11.55) | 0:35.82 [6] (0:11.59) | 0:24.23 [6] (0:11.36) | 0:12.87 [3] (0:12.87) | | | |
| Average Speed [km/h] | 51.0 | 66.4 | 64.0 | 63.6 | 63.7 | 63.4 | 56.0 | | | |
| Top Speed [km/h] | 66.6 | 67.3 | 66.8 | 64.7 | 64.8 | 64.8 | 60.1 | | | |
| Avg. Dist. to Rail [m] | 4.1 | 2.4 | 3.0 | 4.1 | 5.3 | 6.5 | 5.8 | | | |
| Avg. Stride Freq. [Hz] | 2.4 | 2.5 | 2.4 | 2.4 | 2.4 | 2.5 | 2.3 | | | |
| Avg. Stride Length [m] | 6.0 | 7.5 | 7.4 | 7.3 | 7.3 | 7.1 | 6.7 | | | |





Report Created: Wed 4 January 2023 16:06 GMT+10

[] Ranking at each section and finish

-:--- No data available at this section

NA No data available



Page 8/12

| Horse/Jockey Name | Savvy Lad |
|--------------------------------|-----------------|
| Final Rank | 7 |
| Fastest Section Time (Section) | 0:10.93 (1200m) |
| Top Speed [km/h] (Section) | 68.7 (1200m) |
| Race State | Finished |

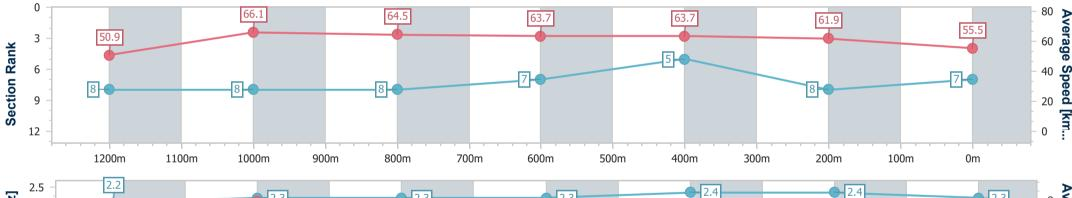


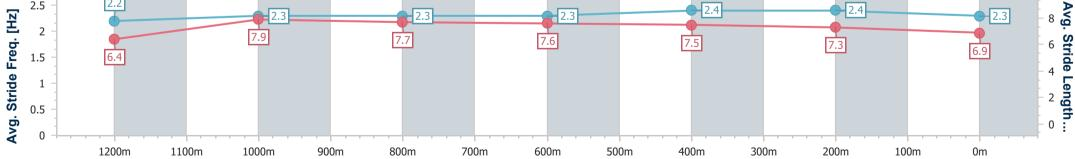
Race 5: ZOUSAIN FIRST YEARLINGS SELLING 2023 BENCHMARK 72 Handicap - 1400m 04 January 2023 - 15:53



Track Rating: Good 4, Weather: Fine, Rail Position: +9m Entire Course

| Section | Overall | 1200m | 1000m | 800m | 600m | 400m | 200m |
|------------------------|--------------------------|--------------------------|--------------------------|--------------------------|--------------------------|--------------------------|--------------------------|
| Section Times | 1:24.09 [7] (0:14.20) | 1:09.89 [8] (0:10.93) | 0:58.96 [8] (0:11.39) | 0:47.57 [8] (0:11.48) | 0:36.09 [7] (0:11.49) | 0:24.60 [5] (0:11.64) | 0:12.96 [8] (0:12.96) |
| Average Speed [km/h] | 50.9 | 66.1 | 64.5 | 63.7 | 63.7 | 61.9 | 55.5 |
| Top Speed [km/h] | 65.2 | 68.7 | 65.2 | 64.0 | 64.0 | 63.6 | 59.3 |
| Avg. Dist. to Rail [m] | 7.1 | 4.3 | 4.1 | 3.3 | 3.5 | 6.4 | 7.6 |
| Avg. Stride Freq. [Hz] | 2.2 | 2.3 | 2.3 | 2.3 | 2.4 | 2.4 | 2.3 |
| Avg. Stride Length [m] | 6.4 | 7.9 | 7.7 | 7.6 | 7.5 | 7.3 | 6.9 |





Report Created: Wed 4 January 2023 16:06 GMT+10

[] Ranking at each section and finish

-:--- No data available at this section

NA No data available



Page 9/12

| Horse/Jockey Name | Daring Belle |
|--------------------------------|-----------------|
| Final Rank | 8 |
| Fastest Section Time (Section) | 0:10.82 (1200m) |
| Top Speed [km/h] (Section) | 67.6 (1200m) |
| Race State | Finished |

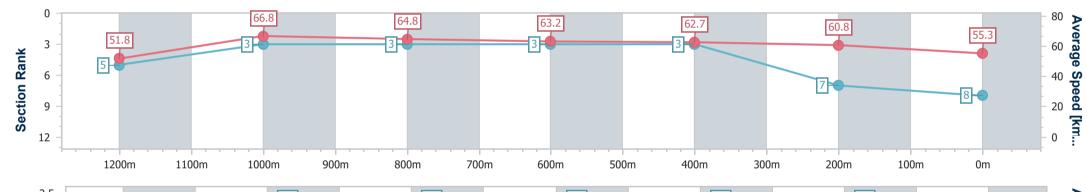


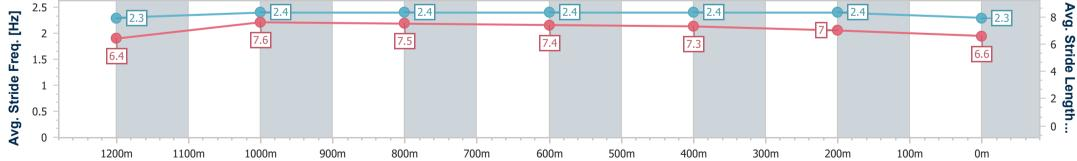
Race 5: ZOUSAIN FIRST YEARLINGS SELLING 2023 BENCHMARK 72 Handicap - 1400m 04 January 2023 - 15:53



Track Rating: Good 4, Weather: Fine, Rail Position: +9m Entire Course

| Section | Overall | 1200m | 1000m | 800m | 600m | 400m | 200m |
|------------------------|--------------------------|--------------------------|--------------------------|--------------------------|--------------------------|--------------------------|--------------------------|
| Section Times | 1:24.15 [8] (0:13.94) | 1:10.21 [5] (0:10.82) | 0:59.39 [3] (0:11.34) | 0:48.05 [3] (0:11.54) | 0:36.51 [3] (0:11.64) | 0:24.87 [3] (0:11.82) | 0:13.05 [7] (0:13.05) |
| Average Speed [km/h] | 51.8 | 66.8 | 64.8 | 63.2 | 62.7 | 60.8 | 55.3 |
| Top Speed [km/h] | 65.2 | 67.6 | 66.0 | 64.5 | 64.4 | 63.0 | 58.2 |
| Avg. Dist. to Rail [m] | 3.9 | 4.7 | 4.1 | 2.7 | 3.0 | 4.8 | 5.1 |
| Avg. Stride Freq. [Hz] | 2.3 | 2.4 | 2.4 | 2.4 | 2.4 | 2.4 | 2.3 |
| Avg. Stride Length [m] | 6.4 | 7.6 | 7.5 | 7.4 | 7.3 | 7.0 | 6.6 |





Report Created: Wed 4 January 2023 16:06 GMT+10

[] Ranking at each section and finish

-:--- No data available at this section

NA No data available



Page 10/12

| Seduction Queen |
|-----------------|
| 9 |
| 0:10.78 (1200m) |
| 69.0 (1200m) |
| Finished |
| |



Race 5: ZOUSAIN FIRST YEARLINGS SELLING 2023 BENCHMARK 72 Handicap - 1400m 04 January 2023 - 15:53

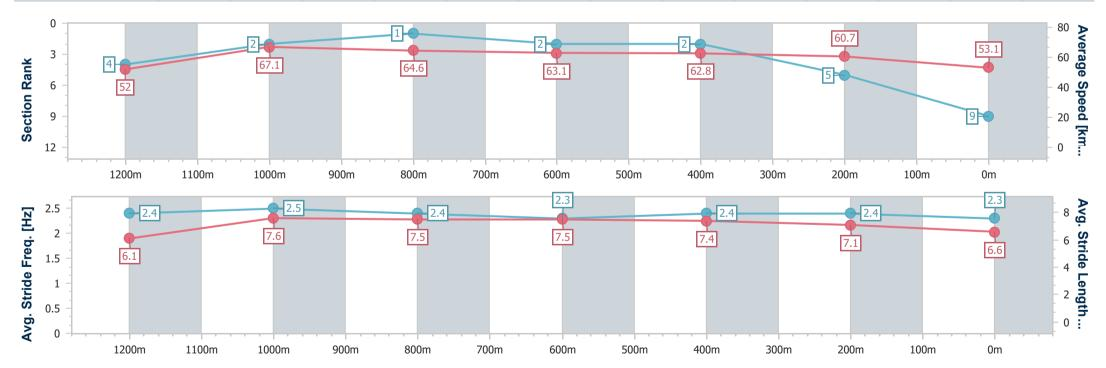
data processed by



Page 11/12

Track Rating: Good 4, Weather: Fine, Rail Position: +9m Entire Course

| Section | Overall | 1200m | 1000m | 800m | 600m | 400m | 200m |
|------------------------|--------------------------|--------------------------|--------------------------|--------------------------|--------------------------|--------------------------|--------------------------|
| Section Times | 1:24.58 [9] (0:13.91) | 1:10.67 [4] (0:10.78) | 0:59.89 [2] (0:11.25) | 0:48.64 [1] (0:11.58) | 0:37.06 [2] (0:11.63) | 0:25.43 [2] (0:11.88) | 0:13.55 [5] (0:13.55) |
| Average Speed [km/h] | 52.0 | 67.1 | 64.6 | 63.1 | 62.8 | 60.7 | 53.1 |
| Top Speed [km/h] | 66.7 | 69.0 | 66.9 | 64.3 | 63.5 | 63.2 | 58.3 |
| Avg. Dist. to Rail [m] | 8.2 | 4.0 | 2.1 | 3.3 | 3.0 | 3.1 | 2.4 |
| Avg. Stride Freq. [Hz] | 2.4 | 2.5 | 2.4 | 2.3 | 2.4 | 2.4 | 2.3 |
| Avg. Stride Length [m] | 6.1 | 7.6 | 7.5 | 7.5 | 7.4 | 7.1 | 6.6 |



Report Created: Wed 4 January 2023 16:06 GMT+10

[] Ranking at each section and finish

-:--- No data available at this section

NA No data available

| Horse/Jockey Name | Boult |
|--------------------------------|-----------------|
| Final Rank | 10 |
| Fastest Section Time (Section) | 0:10.97 (1200m) |
| Top Speed [km/h] (Section) | 67.7 (1200m) |
| Race State | Finished |

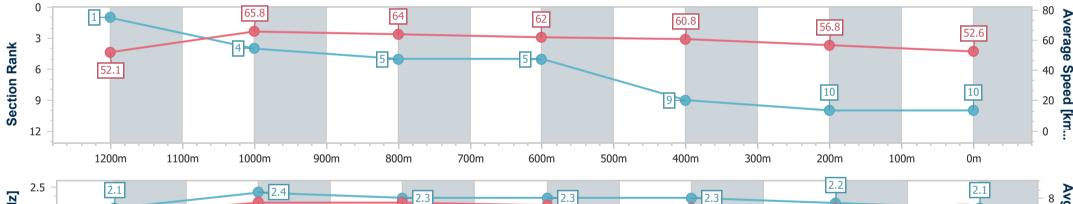


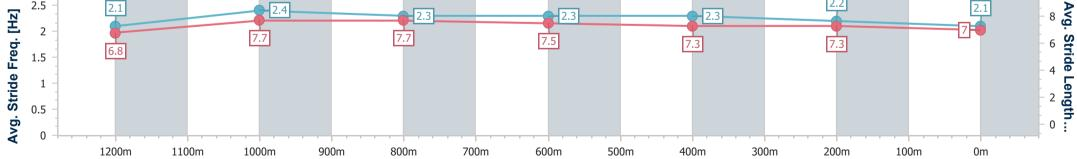
Race 5: ZOUSAIN FIRST YEARLINGS SELLING 2023 BENCHMARK 72 Handicap - 1400m 04 January 2023 - 15:53



Track Rating: Good 4, Weather: Fine, Rail Position: +9m Entire Course

| Section | Overall | 1200m | 1000m | 800m | 600m | 400m | 200m | | |
|------------------------|---------------------------|--------------------------|--------------------------|--------------------------|--------------------------|--------------------------|---------------------------|--|--|
| Section Times | 1:26.07 [10] (0:13.84) | 1:12.23 [1] (0:10.97) | 1:01.26 [4] (0:11.36) | 0:49.90 [5] (0:11.67) | 0:38.23 [5] (0:11.87) | 0:26.36 [9] (0:12.67) | 0:13.69 [10] (0:13.69) | | |
| Average Speed [km/h] | 52.1 | 65.8 | 64.0 | 62.0 | 60.8 | 56.8 | 52.6 | | |
| Top Speed [km/h] | 67.7 | 67.7 | 65.3 | 63.1 | 61.9 | 60.3 | 54.2 | | |
| Avg. Dist. to Rail [m] | 1.0 | 1.6 | 1.7 | 1.3 | 0.5 | 1.0 | 0.7 | | |
| Avg. Stride Freq. [Hz] | 2.1 | 2.4 | 2.3 | 2.3 | 2.3 | 2.2 | 2.1 | | |
| Avg. Stride Length [m] | 6.8 | 7.7 | 7.7 | 7.5 | 7.3 | 7.3 | 7.0 | | |





Report Created: Wed 4 January 2023 16:06 GMT+10

[] Ranking at each section and finish

-:--- No data available at this section

NA No data available



Page 12/12