

Eagle Farm QLD Professional Race 6: XXXX DRY QTIS Three-Year-Old BENCHMARK 68 Handicap -1000m 04 January 2023 - 16:28



## Track Rating: Good 4, Weather: Fine, Rail Position: +9m Entire Course

Section Field		<b>i</b>				Overall 0:57.42 (0:13.22)	800m 0:44.20 (0:10.74)	600m 0:33.46 (0:10.86)	400m 0:22.60 (0:10.76)	200m 0:11.84 (0:11.84)		Last 600m 0:33.46	
Rank	TAB	Horse/Jockey	Barrier	Top Speed [km/h]	Fastest Section						Margin		Distance Travelled [m]
1	2	BEAST MODE	7	70.0	0:10.73	0:57.42 [1]	0:44.09 [2]	0:33.36 [2]	0:22.60 [2]	0:11.84 [2]	0:57.42	0:33.36	
		Martin Harley		800m	800m	(0:13.33)	(0:10.73)	(0:10.76)	(0:10.76)	(0:11.84)			
2	3	DURNSTEIN	1	69.0	0:10.65	0:57.51 [2]	0:43.97 [5]	0:33.32 [3]	0:22.47 [3]	0:11.65 [3]	0.52L	0:33.32	-1
		Ben Looker		Overall	800m	(0:13.54)	(0:10.65)	(0:10.85)	(0:10.82)	(0:11.65)			
3	5	AL PAL'S GAL	3	69.3	0:10.74	0:57.64 [3]	0:44.42 [1]	0:33.68 [1]	0:22.81 [1]	0:11.91 [1]	1.27L	0:33.68	-1
		Nathan Evans		Overall	800m	(0:13.22)	(0:10.74)	(0:10.87)	(0:10.90)	(0:11.91)			
4	12	SPANISH ANGELS	5	69.3	0:10.64	0:57.72 [4]	0:43.91 [7]	0:33.27 [6]	0:22.43 [6]	0:11.74 [5]	1.76L	0:33.27	+2
		Nikita Beriman		Overall	800m	(0:13.81)	(0:10.64)	(0:10.84)	(0:10.69)	(0:11.74)			
5	11	MINKS STAR	9	70.0	0:10.77	0:57.74 [5]	0:44.28 [3]	0:33.50 [5]	0:22.73 [4]	0:11.87 [4]	1.85L	0:33.50	+8
		Stephanie Thornton		Overall	600m	(0:13.46)	(0:10.78)	(0:10.77)	(0:10.86)	(0:11.87)			
6	6	CLOVER'S PRINCE	2	69.3	0:10.74	0:57.99 [6]	0:44.44 [4]	0:33.70 [4]	0:22.74 [5]	0:11.87 [6]	3.36L	0:33.70	+3
		Ben Thompson		800m	800m	(0:13.55)	(0:10.74)	(0:10.96)	(0:10.87)	(0:11.87)			
7	1	MISHANI WARFARE	4	68.1	0:10.79	0:58.11 [7]	0:44.40 [6]	0:33.61 [7]	0:22.71 [7]	0:11.81 [7]	4.07L	0:33.61	+3
		Melea Castle		800m	800m	(0:13.71)	(0:10.79)	(0:10.90)	(0:10.90)	(0:11.81)			
8	4	HUBBUB	11	69.0	0:10.81	0:58.37 [8]	0:44.54 [8]	0:33.73 [8]	0:22.82 [8]	0:11.90 [8]	5.59L	0:33.73	+2
		Justin Huxtable		800m	800m	(0:13.83)	(0:10.81)	(0:10.91)	(0:10.92)	(0:11.90)			

Scratched: Vodka Martini (#7), Alert State (#8), Mishani Persuasion (#9), Controlocracy (#10)

Report Created: Wed 4 January 2023 16:51 GMT+1 (Note: Timing is based on position data)

- [] Ranking at each section and finish
- No data available at this section -0-----

No data available NA

SCN Saddle cloth number DNF

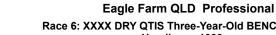
Did not finish

DNT Did not track



Page 1/9

Horse/Jockey Name	Beast Mode
Final Rank	1
Fastest Section Time (Section)	0:10.73 (800m)
Top Speed [km/h] (Section)	70.0 (800m)
Race State	Finished



TAB

Race 6: XXXX DRY QTIS Three-Year-Old BENCHMARK 68 Handicap - 1000m 04 January 2023 - 16:28

data processed by

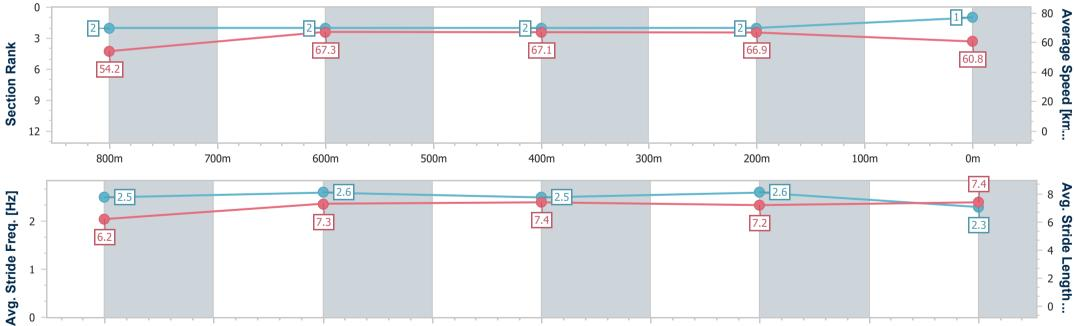


Page 2/9

TRIPLESDATA

Track Rating: Good 4, Weather: Fine, Rail Position: +9m Entire Course

Section	Overall	800m	600m	400m	200m				
Section Times	0:57.42 [1] (0:13.33)	0:44.09 [2] (0:10.73)	0:33.36 [2] (0:10.76)	0:22.60 [2] (0:10.76)	0:11.84 [2] (0:11.84)				
Average Speed [km/h]	54.2	67.3	67.1	66.9	60.8				
Top Speed [km/h]	68.5	70.0	68.4	68.3	64.0				
Avg. Dist. to Rail [m]	2.7	0.6	0.7	1.8	2.8				
Avg. Stride Freq. [Hz]	2.5	2.6	2.5	2.6	2.3				
Avg. Stride Length [m]	6.2	7.3	7.4	7.2	7.4				



0 800m 700m 600m 500m 400m 300m 200m 100m 0m

Report Created: Wed 4 January 2023 16:51 GMT+10

Ranking at each section and finish []

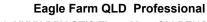
No data available at this section  $\{a_i^*\}_{i=1,\dots,n-1}$ 

No data available NA

E

Т

Horse/Jockey Name	Durnstein
Final Rank	2
Fastest Section Time (Section)	0:10.65 (800m)
Top Speed [km/h] (Section)	69.0 (Overall)
Race State	Finished



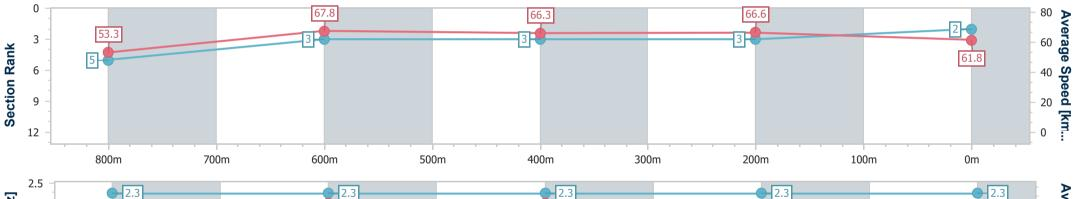
Race 6: XXXX DRY QTIS Three-Year-Old BENCHMARK 68 Handicap - 1000m 04 January 2023 - 16:28

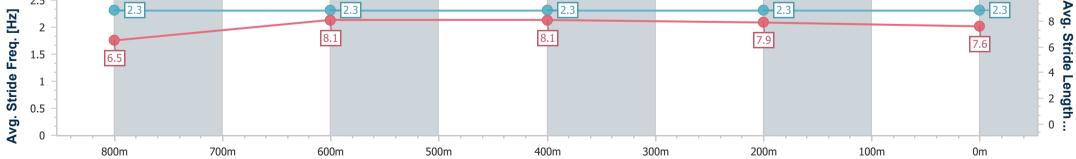


Track Rating: Good 4, Weather: Fine, Rail Position: +9m Entire Course

Section	Overall	800m	600m	400m	200m				
Section Times	0:57.51 [2] (0:13.54)	0:43.97 [5] (0:10.65)	0:33.32 [3] (0:10.85)	0:22.47 [3] (0:10.82)	0:11.65 [3] (0:11.65)				
Average Speed [km/h]	53.3	67.8	66.3	66.6	61.8				
Top Speed [km/h]	69.0	69.0	67.7	67.7	65.5				
Avg. Dist. to Rail [m]	1.2	0.6	0.4	1.8	3.5				
Avg. Stride Freq. [Hz]	2.3	2.3	2.3	2.3	2.3				
Avg. Stride Length [m]	6.5	8.1	8.1	7.9	7.6				

TAB





Report Created: Wed 4 January 2023 16:51 GMT+10

[] Ranking at each section and finish

-:--- No data available at this section

NA No data available



Page 3/9

1	

Al Pal's Gal
3
0:10.74 (800m)
69.3 (Overall)
Finished



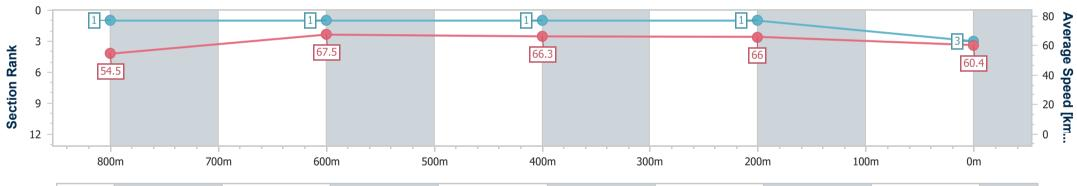
Eagle Farm QLD Professional

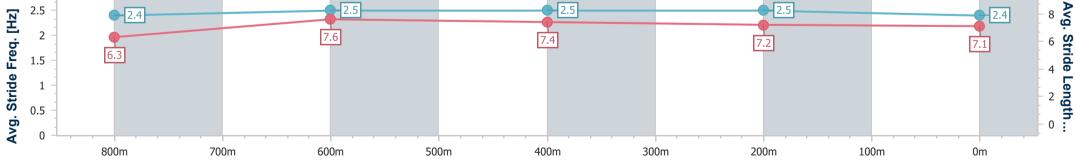
Race 6: XXXX DRY QTIS Three-Year-Old BENCHMARK 68 Handicap - 1000m 04 January 2023 - 16:28



Track Rating: Good 4, Weather: Fine, Rail Position: +9m Entire Course

Section	Overall	800m	600m	400m	200m				
Section Times	0:57.64 [3] (0:13.22)	0:44.42 [1] (0:10.74)	0:33.68 [1] (0:10.87)	0:22.81 [1] (0:10.90)	0:11.91 [1] (0:11.91)				
Average Speed [km/h]	54.5	67.5	66.3	66.0	60.4				
Top Speed [km/h]	69.3	69.0	68.3	68.2	66.6				
Avg. Dist. to Rail [m]	1.1	1.6	0.3	0.3	0.3				
Avg. Stride Freq. [Hz]	2.4	2.5	2.5	2.5	2.4				
Avg. Stride Length [m]	6.3	7.6	7.4	7.2	7.1				





Report Created: Wed 4 January 2023 16:51 GMT+10

[] Ranking at each section and finish

-:--- No data available at this section

NA No data available



Page 4/9

Horse/Jockey Name	Spanish Angels
Final Rank	4
Fastest Section Time (Section)	0:10.64 (800m)
Top Speed [km/h] (Section)	69.3 (Overall)
Race State	Finished



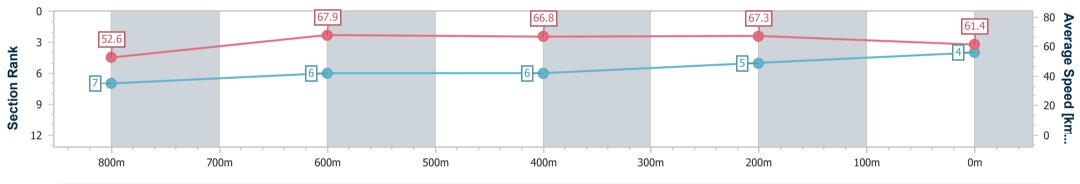
Eagle Farm QLD Professional

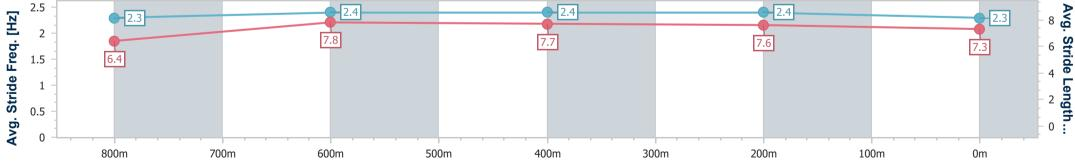
Race 6: XXXX DRY QTIS Three-Year-Old BENCHMARK 68 Handicap - 1000m 04 January 2023 - 16:28



Track Rating: Good 4, Weather: Fine, Rail Position: +9m Entire Course

Section	Overall	800m	600m	400m	200m				
Section Times	0:57.72 [4] (0:13.81)	0:43.91 [7] (0:10.64)	0:33.27 [6] (0:10.84)	0:22.43 [6] (0:10.69)	0:11.74 [5] (0:11.74)				
Average Speed [km/h]	52.6	67.9	66.8	67.3	61.4				
Top Speed [km/h]	69.3	68.9	68.2	69.1	65.9				
Avg. Dist. to Rail [m]	3.6	0.9	1.2	3.1	4.4				
Avg. Stride Freq. [Hz]	2.3	2.4	2.4	2.4	2.3				
Avg. Stride Length [m]	6.4	7.8	7.7	7.6	7.3				





Report Created: Wed 4 January 2023 16:51 GMT+10

Ranking at each section and finish []

No data available at this section  $\{a_i^*\}_{i=1,\dots,n-1}$ 

No data available NA



Page 5/9

Horse/Jockey Name Minks Star   Final Rank 5   Fastest Section Time (Section) 0:10.77 (600m)	
Eastest Section Time (Section) 0:10 77 (600m)	
Top Speed [km/h] (Section) 70.0 (Overall)	
Race State Finished	



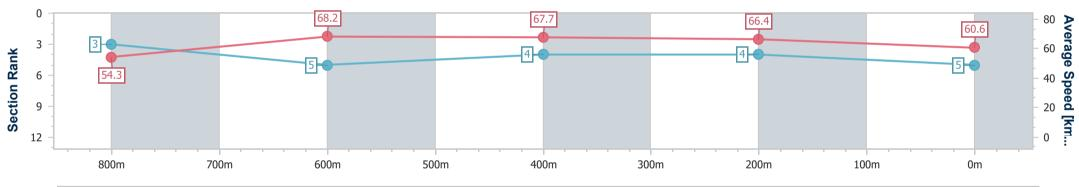
Eagle Farm QLD Professional

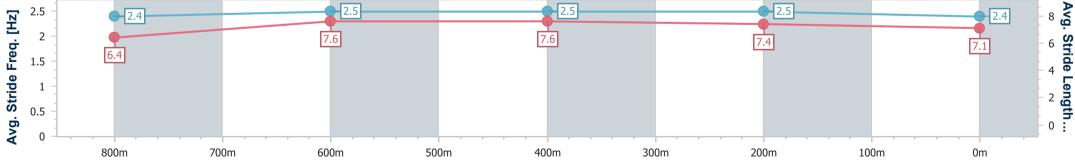
Race 6: XXXX DRY QTIS Three-Year-Old BENCHMARK 68 Handicap - 1000m 04 January 2023 - 16:28



Track Rating: Good 4, Weather: Fine, Rail Position: +9m Entire Course

Section	Overall	800m	600m	400m	200m				
Section Times	0:57.74 [5] (0:13.46)	0:44.28 [3] (0:10.78)	0:33.50 [5] (0:10.77)	0:22.73 [4] (0:10.86)	0:11.87 [4] (0:11.87)				
Average Speed [km/h]	54.3	68.2	67.7	66.4	60.6				
Top Speed [km/h]	70.0	69.2	69.3	68.2	63.8				
Avg. Dist. to Rail [m]	5.6	4.4	3.0	4.3	5.9				
Avg. Stride Freq. [Hz]	2.4	2.5	2.5	2.5	2.4				
Avg. Stride Length [m]	6.4	7.6	7.6	7.4	7.1				





Report Created: Wed 4 January 2023 16:51 GMT+10

[] Ranking at each section and finish

-:--- No data available at this section

NA No data available



Page 6/9

1	

Horse/Jockey Name	Clover's Prince
Final Rank	6
Fastest Section Time (Section)	0:10.74 (800m)
Top Speed [km/h] (Section)	69.3 (800m)
Race State	Finished



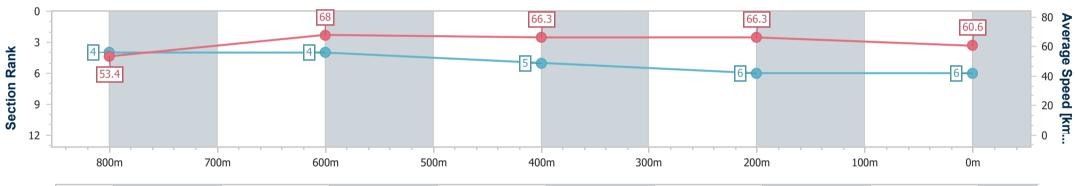
Race 6: XXXX DRY QTIS Three-Year-Old BENCHMARK 68 Handicap - 1000m 04 January 2023 - 16:28

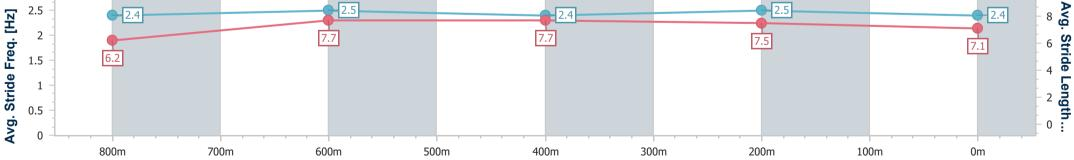


Track Rating: Good 4, Weather: Fine, Rail Position: +9m Entire Course

Section	Overall	800m	600m	400m	200m				
Section Times	0:57.99 [6] (0:13.55)	0:44.44 [4] (0:10.74)	0:33.70 [4] (0:10.96)	0:22.74 [5] (0:10.87)	0:11.87 [6] (0:11.87)				
Average Speed [km/h]	53.4	68.0	66.3	66.3	60.6				
Top Speed [km/h]	68.2	69.3	67.4	67.7	62.8				
Avg. Dist. to Rail [m]	1.6	2.9	2.0	5.2	6.6				
Avg. Stride Freq. [Hz]	2.4	2.5	2.4	2.5	2.4				
Avg. Stride Length [m]	6.2	7.7	7.7	7.5	7.1				

TAB





Report Created: Wed 4 January 2023 16:51 GMT+10

Ranking at each section and finish []

No data available at this section  $\{a_i^*\}_{i=1,\dots,n-1}$ 

No data available NA



Page 7/9

Horse/Jockey Name	Mishani Warfare
Final Rank	7
Fastest Section Time (Section)	0:10.79 (800m)
Top Speed [km/h] (Section)	68.1 (800m)
Race State	Finished



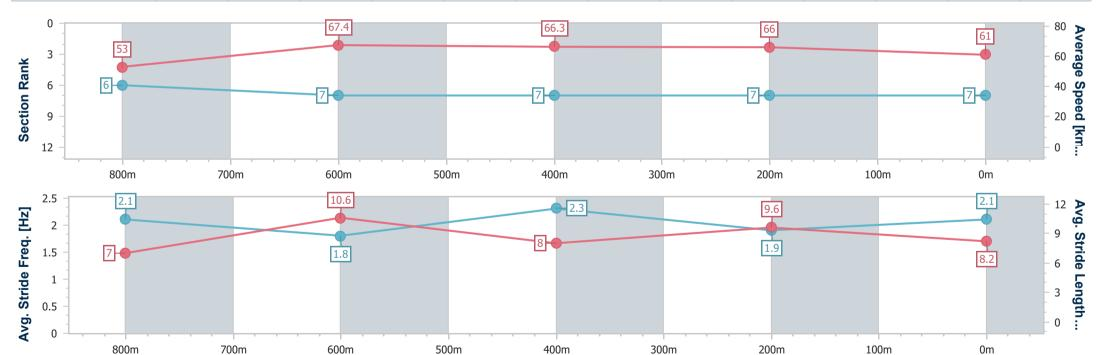
Eagle Farm QLD Professional

Race 6: XXXX DRY QTIS Three-Year-Old BENCHMARK 68 Handicap - 1000m 04 January 2023 - 16:28



Track Rating: Good 4, Weather: Fine, Rail Position: +9m Entire Course

Section	Overall	800m	600m	400m	200m				
Section Times	0:58.11 [7] (0:13.71)	0:44.40 [6] (0:10.79)	0:33.61 [7] (0:10.90)	0:22.71 [7] (0:10.90)	0:11.81 [7] (0:11.81)				
Average Speed [km/h]	53.0	67.4	66.3	66.0	61.0				
Top Speed [km/h]	66.7	68.1	67.2	67.4	63.6				
Avg. Dist. to Rail [m]	2.9	2.4	1.0	4.9	8.1				
Avg. Stride Freq. [Hz]	2.1	1.8	2.3	1.9	2.1				
Avg. Stride Length [m]	7.0	10.6	8.0	9.6	8.2				



## Report Created: Wed 4 January 2023 16:51 GMT+10

Ranking at each section and finish []

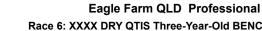
No data available at this section  $\{a_i^*\}_{i=1,\dots,n-1}$ 

No data available NA



Page 8/9

Horse/Jockey Name	Hubbub
Final Rank	8
Fastest Section Time (Section)	0:10.81 (800m)
Top Speed [km/h] (Section)	69.0 (800m)
Race State	Finished



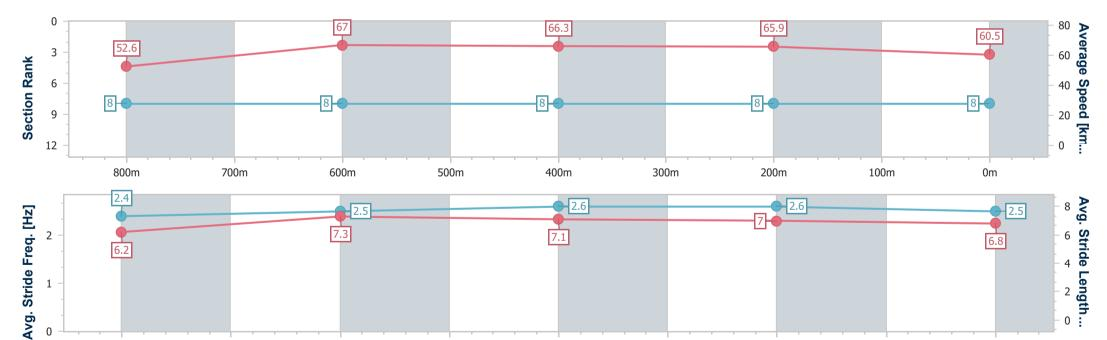
TAB

Race 6: XXXX DRY QTIS Three-Year-Old BENCHMARK 68 Handicap - 1000m 04 January 2023 - 16:28



Track Rating: Good 4, Weather: Fine, Rail Position: +9m Entire Course

Section	Overall	800m	600m	400m	200m				
Section Times	0:58.37 [8] (0:13.83)	0:44.54 [8] (0:10.81)	0:33.73 [8] (0:10.91)	0:22.82 [8] (0:10.92)	0:11.90 [8] (0:11.90)				
Average Speed [km/h]	52.6	67.0	66.3	65.9	60.5				
Top Speed [km/h]	67.6	69.0	68.9	68.0	63.8				
Avg. Dist. to Rail [m]	5.6	1.2	0.9	0.8	1.4				
Avg. Stride Freq. [Hz]	2.4	2.5	2.6	2.6	2.5				
Avg. Stride Length [m]	6.2	7.3	7.1	7.0	6.8				



300m

200m

## 800m 700m 600m 500m 400m

Report Created: Wed 4 January 2023 16:51 GMT+10

Ranking at each section and finish []

No data available at this section -0----

No data available NA

0



0m

Page 9/9

100m