

Sunshine Coast QLD Professional

Race 1: TAB Maiden Handicap - 1000m

06 January 2023 - 17:38



Track Rating: Good 4, Weather: Fine, Rail Position: +5m Entire Course

Section Field		5				Overall 0:59.13 (0:13.47)	800m 0:45.66 (0:11.30)	600m 0:34.36 (0:11.45)	400m 0:22.91 (0:11.22)	200m 0:11.69 (0:11.69)		Last 600m 0:34.36	
Rank	TAE	3 Horse/Jockey	Barrier	Top Speed [km/h]	Fastest Section						Margin		Distance Travelled [m]
1	2	ZOOCUPOLA	9	66.3	0:11.04	0:59.13 [1]	0:45.07 [10]	0:33.88 [10]	0:22.58 [6]	0:11.54 [3]	0:59.13	0:33.88	
		Ben Thompson		800m	400m	(0:14.06)	(0:11.19)	(0:11.30)	(0:11.04)	(0:11.54)			
2	3	OUR ROCKETMAN	13	67.8	0:10.86	0:59.14 [2]	0:44.89 [11]	0:33.77 [11]	0:22.41 [10]	0:11.55 [6]	0.01L	0:33.77	-3
		Nikita Beriman		800m	400m	(0:14.25)	(0:11.12)	(0:11.36)	(0:10.86)	(0:11.55)			
3	12	GOODSCENT	1	65.8	0:11.13	0:59.17 [3]	0:45.53 [3]	0:34.16 [6]	0:22.68 [4]	0:11.55 [5]	0.04L	0:34.16	-7
		Kyle Wilson-Taylor		400m	400m	(0:13.64)	(0:11.37)	(0:11.48)	(0:11.13)	(0:11.55)			
4	11	ROCK LOBSTER	4	66.7	0:11.00	0:59.18 [4]	0:45.24 [9]	0:33.92 [9]	0:22.52 [9]	0:11.52 [7]	0.05L	0:33.92	-8
		Adin Thompson		400m	400m	(0:13.94)	(0:11.32)	(0:11.40)	(0:11.00)	(0:11.52)			
5	15	LAGUNA DE CHICABEL	10	66.1	0:11.13	0:59.24 [5]	0:45.45 [6]	0:34.24 [5]	0:22.74 [5]	0:11.61 [4]	0.11L	0:34.24	-2
		Scott Galloway		800m	400m	(0:13.79)	(0:11.21)	(0:11.50)	(0:11.13)	(0:11.61)			
6	16	MISS TEFE	3	66.4	0:11.15	0:59.26 [6]	0:45.79 [1]	0:34.46 [2]	0:22.97 [2]	0:11.82 [1]	0.13L	0:34.46	-3
		Stephanie Thornton		800m	400m	(0:13.47)	(0:11.33)	(0:11.49)	(0:11.15)	(0:11.82)			
7	4	COUNTER COMMAND	8	66.1	0:11.04	0:59.57 [7]	0:45.68 [8]	0:34.35 [8]	0:22.89 [8]	0:11.85 [8]	0.44L	0:34.35	-2
		Justin Huxtable		400m	400m	(0:13.89)	(0:11.33)	(0:11.46)	(0:11.04)	(0:11.85)			
8	13	BAMBOLEO	11	66.8	0:11.16	1:00.07 [8]	0:46.42 [4]	0:35.26 [3]	0:23.78 [3]	0:12.46 [2]	0.94L	0:35.26	-3
		Tiffani Brooker		800m	800m	(0:13.65)	(0:11.16)	(0:11.48)	(0:11.32)	(0:12.46)			
9	14	EARLSTON	6	65.7	0:11.35	1:00.13 [9]	0:46.47 [5]	0:35.12 [4]	0:23.48 [7]	0:12.08 [10]	1L	0:35.12	-5
		Samantha Collett		800m	800m	(0:13.66)	(0:11.35)	(0:11.64)	(0:11.40)	(0:12.08)			
10	7	DAULAT TAMAKAHGAO	7	67.5	0:11.32	1:00.39 [10]	0:46.56 [7]	0:35.24 [7]	0:23.57 [11]	0:12.13 [11]	1.26L	0:35.24	-5
		Elione Chaves		Overall	800m	(0:13.83)	(0:11.32)	(0:11.67)	(0:11.44)	(0:12.13)			

Scratched: Dead Man's Hand (#1), Granite Prince (#5), Our Armistice (#8), Better Off Single (#9), King Of Wanchai (#10)

Report Created: Fri 6 January 2023 18:12 GMT+10 (Note: Timing is based on position data)

- [] Ranking at each section and finish
- -:--.- No data available at this section
- NA No data available

- SCN Saddle cloth number DNF Did not finish
- DNT Did not track





Sunshine Coast QLD Professional

Race 1: TAB Maiden Handicap - 1000m

06 January 2023 - 17:38



Track Rating: Good 4, Weather: Fine, Rail Position: +5m Entire Course

Section Field Times				Overall 0:59.13 (0:13.47)	800m 0:45.66 (0:11.30)	600m 0:34.36 (0:11.45)	400m 0:22.91 (0:11.22)	200m 0:11.69 (0:11.69)		Last 600m 0:34.36			
Rank	ТАВ	Horse/Jockey	Barrier	Top Speed [km/h]	Fastest Section						Margin		Distance Travelled [m]
11	6	LOVEZELADYS	2	66.1	0:11.25	1:00.50 [11]	0:46.98 [2]	0:35.73 [1]	0:24.28 [1]	0:12.69 [9]	1.37L	0:35.73	-10
		Matthew Powell		Overall	800m	(0:13.52)	(0:11.25)	(0:11.45)	(0:11.59)	(0:12.69)			

Scratched: Dead Man's Hand (#1), Granite Prince (#5), Our Armistice (#8), Better Off Single (#9), King Of Wanchai (#10)

Report Created: Fri 6 January 2023 18:12 GMT+10 (Note: Timing is based on position data)

- [] Ranking at each section and finish
- -:--- No data available at this section

NA No data available

SCN Saddle cloth number DNF Did not finish

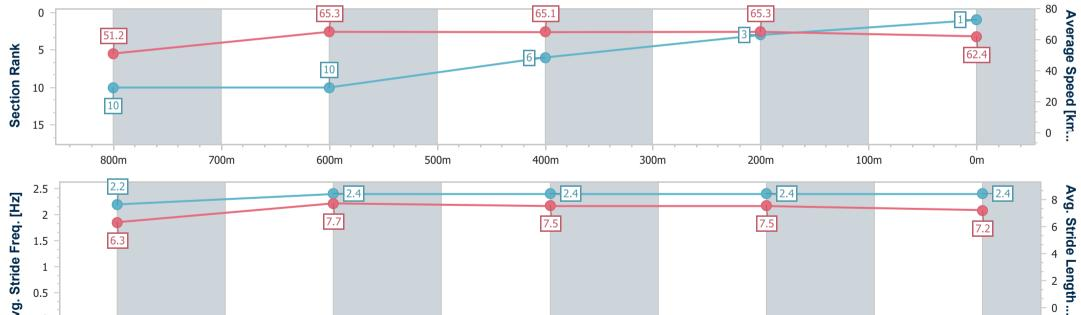
DNT Did not track

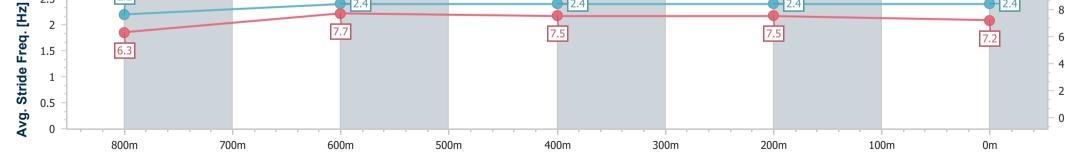


Page 2/13

Horse/Jockey Name	Zoocupola		
Final Rank	1	0	Sunshine Coast QLD Professional
Fastest Section Time (Section)	0:11.04 (400m)	U	Race 1: TAB Maiden Handicap - 1000m
Top Speed [km/h] (Section)	66.3 (800m)		06 January 2023 - 17:38
Race State	Finished		Track Rating: Good 4, Weather: Fine, Rail Position: +5m Entire Course

Section 400m 200m Overall 800m 600m Section Times 0:59.13 [1] 0:45.07 [10] 0:33.88 [10] 0:22.58 [6] 0:11.54 [3] (0:14.06)(0:11.04)(0:11.54) (0:11.19)(0:11.30)Average Speed [km/h] 51.2 65.1 65.3 62.4 65.3 Top Speed [km/h] 65.2 66.3 66.0 66.3 65.0 Avg. Dist. to Rail [m] 7.1 3.8 3.9 6.6 6.8 Avg. Stride Freq. [Hz] 2.2 2.4 2.4 2.4 2.4 Avg. Stride Length [m] 6.3 7.7 7.5 7.5 7.2





Report Created: Fri 6 January 2023 18:12 GMT+10

[] Ranking at each section and finish

No data available at this section -1-----

NA No data available

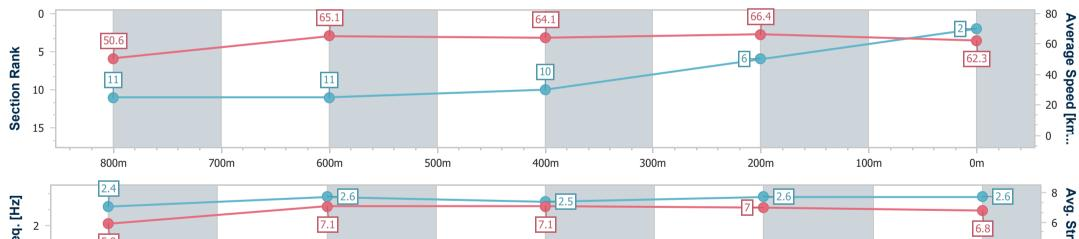


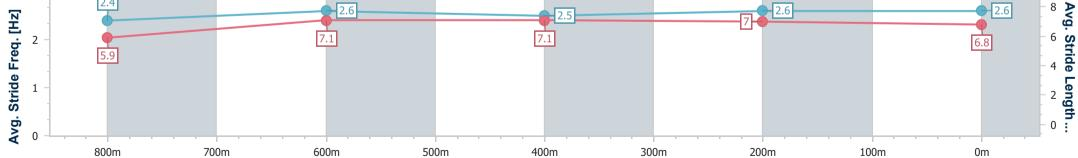
Page 3/13

SCTC SUNSHINE COAST TURF CLUB

Horse/Jockey Name Our Rocketman	
Final Rank 2 Sunshine Coast QLD Professional	
Fastest Section Time (Section) 0:10.86 (400m) Race 1: TAB Maiden Handicap - 1000m	SCTC SUNSHINE COAST TURF CLUB
Top Speed [km/h] (Section) 67.8 (800m) RACING OUERELAND 06 January 2023 - 17:38	
Race State Finished Track Rating: Good 4, Weather: Fine, Rail Position: +5m Entire Course	

Section	Overall	800m	600m	400m	200m				
Section Times	0:59.14 [2] (0:14.25)	0:44.89 [11] (0:11.12)	0:33.77 [11] (0:11.36)	0:22.41 [10] (0:10.86)	0:11.55 [6] (0:11.55)				
Average Speed [km/h]	50.6	65.1	64.1	66.4	62.3				
Top Speed [km/h]	64.7	67.8	65.7	67.2	66.5				
Avg. Dist. to Rail [m]	9.5	2.3	1.8	7.2	7.8				
Avg. Stride Freq. [Hz]	2.4	2.6	2.5	2.6	2.6				
Avg. Stride Length [m]	5.9	7.1	7.1	7.0	6.8				





Report Created: Fri 6 January 2023 18:12 GMT+10

[] Ranking at each section and finish

-:--.- No data available at this section

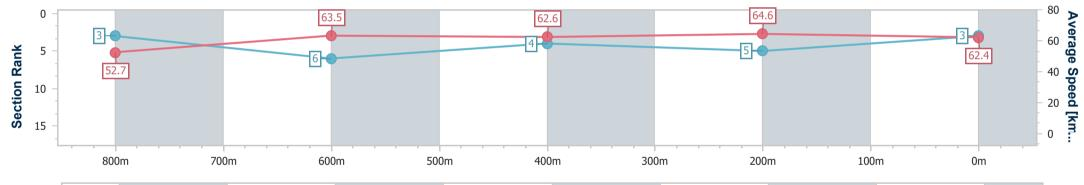
NA No data available

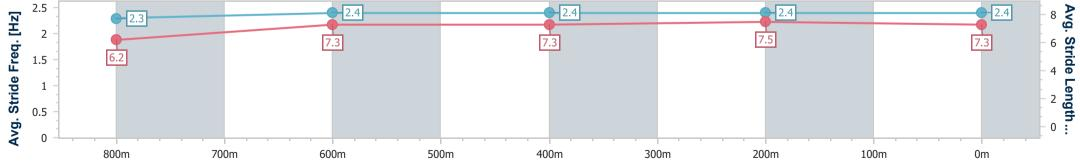


Page 4/13

H	lorse/Jockey Name	Goodscent			
Fi	inal Rank	3	Sunshine C	Coast QLD Professional	
Fa	astest Section Time (Section)	0:11.13 (400m)		Maiden Handicap - 1000m	SCTC SUNSHINE COAST TURF CLUB
Т	op Speed [km/h] (Section)	65.8 (400m)	RACING GUEENSLAND 06 Ja	anuary 2023 - 17:38	
R	Race State	Finished	Track Rating: Good 4, We	leather: Fine, Rail Position: +5m Entire Course	

Section	Overall	800m	600m	400m	200m				
Section Times	0:59.17 [3] (0:13.64)	0:45.53 [3] (0:11.37)	0:34.16 [6] (0:11.48)	0:22.68 [4] (0:11.13)	0:11.55 [5] (0:11.55)				
Average Speed [km/h]	52.7	63.5	62.6	64.6	62.4				
Top Speed [km/h]	64.8	65.1	64.5	65.8	64.7				
Avg. Dist. to Rail [m]	1.7	0.8	0.3	1.2	2.5				
Avg. Stride Freq. [Hz]	2.3	2.4	2.4	2.4	2.4				
Avg. Stride Length [m]	6.2	7.3	7.3	7.5	7.3				





Page 5/13

TRIPLESDATA

data processed by

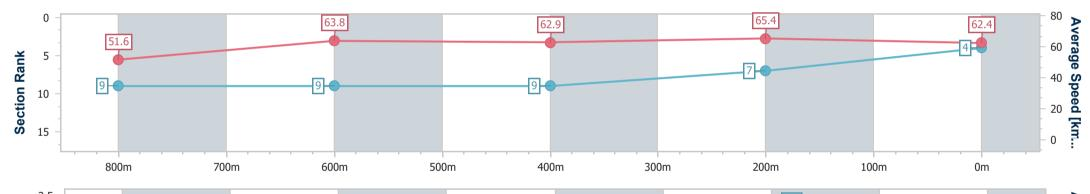
Report Created: Fri 6 January 2023 18:12 GMT+10

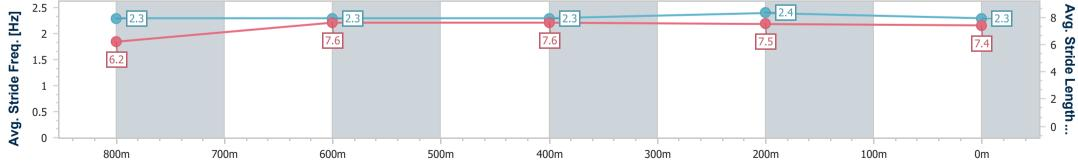
[] Ranking at each section and finish

-:--.- No data available at this section

Horse/Jockey Name	Rock Lobster						
Final Rank	4		Sunshine Coast QLD Professional				
Fastest Section Time (Section)	0:11.00 (400m)	U	Race 1: TAB Maiden Handicap - 1000m	SCTO SUNSHINE COAST TURF CLUB			
Top Speed [km/h] (Section)	66.7 (400m)	RACING QUEENSLAND	06 January 2023 - 17:38				
Race State	Finished		Track Rating: Good 4, Weather: Fine, Rail Position: +5m Entire				
	T III SHOU		Course				

Section	Overall	800m	600m	400m	200m				
Section Times	0:59.18 [4] (0:13.94)	0:45.24 [9] (0:11.32)	0:33.92 [9] (0:11.40)	0:22.52 [9] (0:11.00)	0:11.52 [7] (0:11.52)				
Average Speed [km/h]	51.6	63.8	62.9	65.4	62.4				
Top Speed [km/h]	66.3	65.8	63.8	66.7	65.3				
Avg. Dist. to Rail [m]	3.4	0.9	0.8	0.5	0.2				
Avg. Stride Freq. [Hz]	2.3	2.3	2.3	2.4	2.3				
Avg. Stride Length [m]	6.2	7.6	7.6	7.5	7.4				





Report Created: Fri 6 January 2023 18:12 GMT+10

[] Ranking at each section and finish

-:--.-- No data available at this section

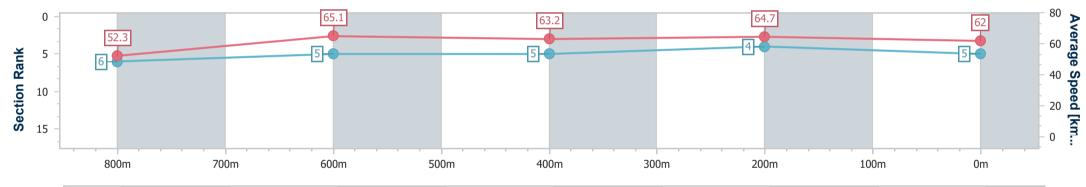
NA No data available

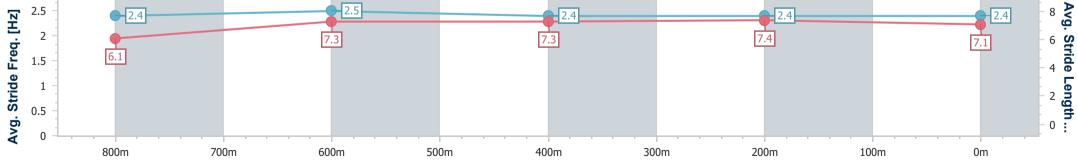


Page 6/13

Final Rank 5 Sunshine Coast QLD Professional	
Fastest Section Time (Section) 0:11.13 (400m) Race 1: TAB Maiden Handicap - 1000m	SCTO SUNSHINE COAST TURF CLUB
Top Speed [km/h] (Section) 66.1 (800m) RACING OVERNELAND 06 January 2023 - 17:38	
Race State Finished Track Rating: Good 4, Weather: Fine, Rail Position: +5m Entire Course	

Section	Overall	800m	600m	400m	200m				
Section Times	0:59.24 [5] (0:13.79)	0:45.45 [6] (0:11.21)	0:34.24 [5] (0:11.50)	0:22.74 [5] (0:11.13)	0:11.61 [4] (0:11.61)				
Average Speed [km/h]	52.3	65.1	63.2	64.7	62.0				
Top Speed [km/h]	65.7	66.1	64.4	65.6	65.0				
Avg. Dist. to Rail [m]	7.9	3.8	1.8	3.9	4.8				
Avg. Stride Freq. [Hz]	2.4	2.5	2.4	2.4	2.4				
Avg. Stride Length [m]	6.1	7.3	7.3	7.4	7.1				





Report Created: Fri 6 January 2023 18:12 GMT+10

[] Ranking at each section and finish

-:--.- No data available at this section

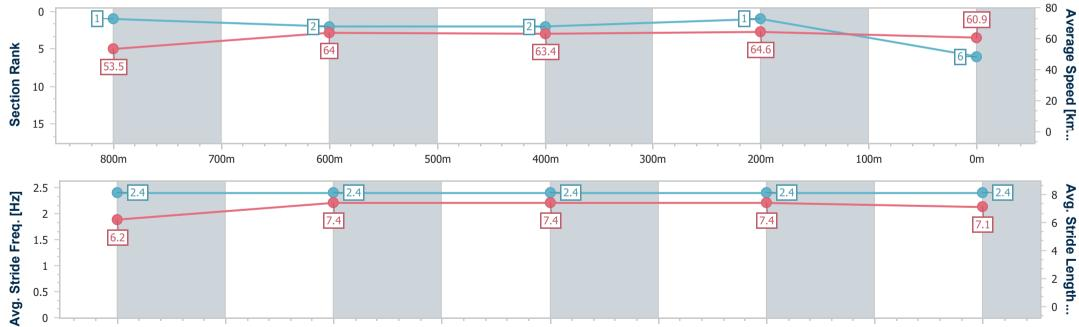
NA No data available

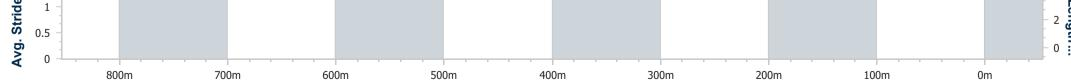


Page 7/13

Horse/Jockey Name	Miss Tefe			
Final Rank	6	0	Sunshine Coast QLD Professional	
Fastest Section Time (Section)	0:11.15 (400m)		Race 1: TAB Maiden Handicap - 1000m	SCTO SUNSHINE COAST TURF CLUB
Top Speed [km/h] (Section)	66.4 (800m)		06 January 2023 - 17:38	
Race State	Finished		Track Rating: Good 4, Weather: Fine, Rail Position: +5m Entire Course	

Section	Overall	800m	600m	400m	200m				
Section Times	0:59.26 [6] (0:13.47)	0:45.79 [1] (0:11.33)	0:34.46 [2] (0:11.49)	0:22.97 [2] (0:11.15)	0:11.82 [1] (0:11.82)				
Average Speed [km/h]	53.5	64.0	63.4	64.6	60.9				
Top Speed [km/h]	66.3	66.4	64.0	65.1	63.1				
Avg. Dist. to Rail [m]	4.3	2.6	1.9	3.3	3.6				
Avg. Stride Freq. [Hz]	2.4	2.4	2.4	2.4	2.4				
Avg. Stride Length [m]	6.2	7.4	7.4	7.4	7.1				





Report Created: Fri 6 January 2023 18:12 GMT+10

Ranking at each section and finish 11

No data available at this section ------

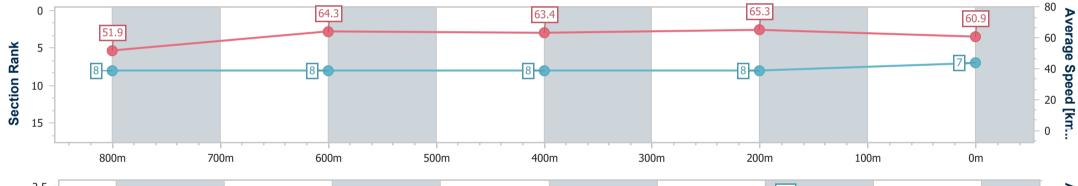
NA No data available

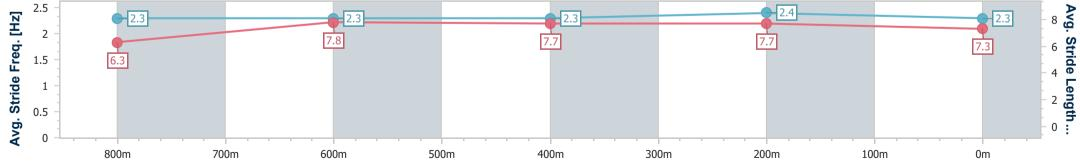


Page 8/13

Horse/Jockey Name	Counter Command			
Final Rank	7	0	Sunshine Coast QLD Professional	
Fastest Section Time (Section)	0:11.04 (400m)		Race 1: TAB Maiden Handicap - 1000m	SCTC SUNSHINE COAST TURF CLUB
Top Speed [km/h] (Section)	66.1 (400m)		06 January 2023 - 17:38	
Race State	Finished		Track Rating: Good 4, Weather: Fine, Rail Position: +5m Entire	
			Course	

Section	Overall	800m	600m	400m	200m				
Section Times	0:59.57 [7] (0:13.89)	0:45.68 [8] (0:11.33)	0:34.35 [8] (0:11.46)	0:22.89 [8] (0:11.04)	0:11.85 [8] (0:11.85)				
Average Speed [km/h]	51.9	64.3	63.4	65.3	60.9				
Top Speed [km/h]	66.0	65.7	65.2	66.1	65.6				
Avg. Dist. to Rail [m]	6.6	3.4	1.7	2.6	3.6				
Avg. Stride Freq. [Hz]	2.3	2.3	2.3	2.4	2.3				
Avg. Stride Length [m]	6.3	7.8	7.7	7.7	7.3				





Page 9/13

data processed by

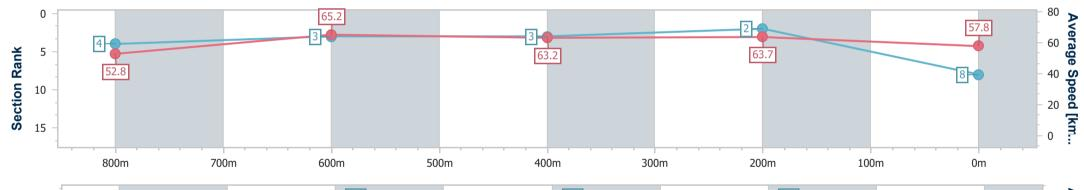
Report Created: Fri 6 January 2023 18:12 GMT+10

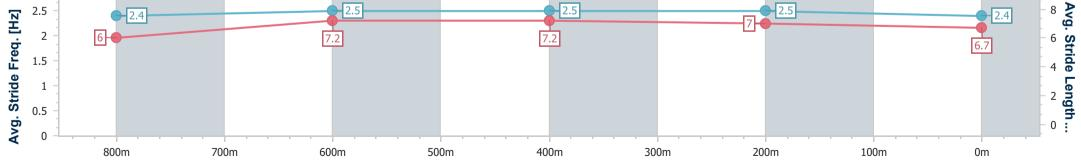
[] Ranking at each section and finish

-:--.-- No data available at this section

Horse/Jockey Name	Bamboleo			
Final Rank	8	0	Sunshine Coast QLD Professional	
Fastest Section Time (Section)	0:11.16 (800m)		Race 1: TAB Maiden Handicap - 1000m	SCTC SUNSHINE COAST TURF CLUB
Top Speed [km/h] (Section)	66.8 (800m)		06 January 2023 - 17:38	
Race State	Finished		Track Rating: Good 4, Weather: Fine, Rail Position: +5m Entire Course	

Section	Overall	800m	600m	400m	200m				
Section Times	1:00.07 [8] (0:13.65)	0:46.42 [4] (0:11.16)	0:35.26 [3] (0:11.48)	0:23.78 [3] (0:11.32)	0:12.46 [2] (0:12.46)				
Average Speed [km/h]	52.8	65.2	63.2	63.7	57.8				
Top Speed [km/h]	65.7	66.8	64.3	64.5	61.8				
Avg. Dist. to Rail [m]	8.7	3.3	1.6	3.9	4.7				
Avg. Stride Freq. [Hz]	2.4	2.5	2.5	2.5	2.4				
Avg. Stride Length [m]	6.0	7.2	7.2	7.0	6.7				





Page 10/13

data processed by

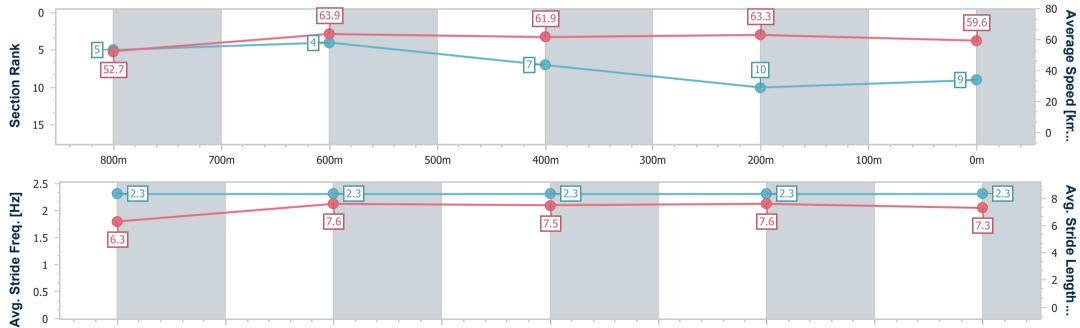
Report Created: Fri 6 January 2023 18:12 GMT+10

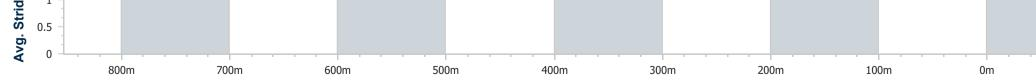
[] Ranking at each section and finish

-:--.-- No data available at this section

Horse/Jockey Name Earlston	
Final Rank 9 Sunshine Coast QLD Professional	
Fastest Section Time (Section) 0:11.35 (800m) Image: Constraint of the section o	SCTC SUNSHINE COAST TURE CLUB
Top Speed [km/h] (Section) 65.7 (800m) RACING OVERNELAND 06 January 2023 - 17:38	
Race State Finished Track Rating: Good 4, Weather: Fine, Rail Position: +5m Entire Course	

Section	Overall	800m	600m	400m	200m				
Section Times	1:00.13 [9] (0:13.66)	0:46.47 [5] (0:11.35)	0:35.12 [4] (0:11.64)	0:23.48 [7] (0:11.40)	0:12.08 [10] (0:12.08)				
Average Speed [km/h]	52.7	63.9	61.9	63.3	59.6				
Top Speed [km/h]	65.2	65.7	62.8	64.2	62.3				
Avg. Dist. to Rail [m]	5.7	2.4	0.3	1.7	2.2				
Avg. Stride Freq. [Hz]	2.3	2.3	2.3	2.3	2.3				
Avg. Stride Length [m]	6.3	7.6	7.5	7.6	7.3				





Page 11/13

data processed by

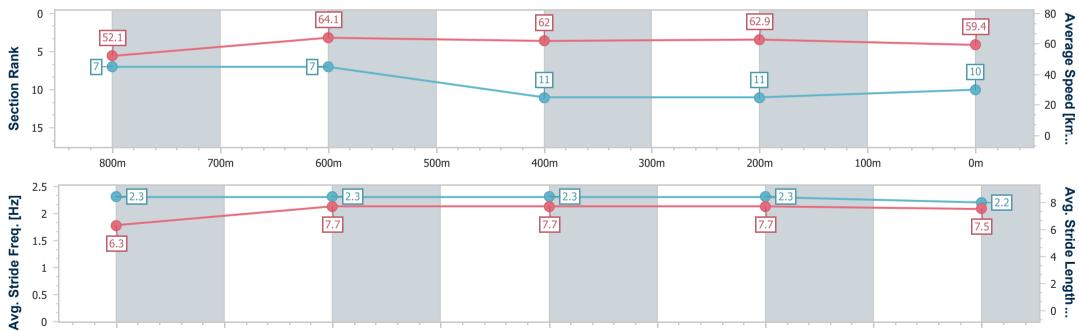
Report Created: Fri 6 January 2023 18:12 GMT+10

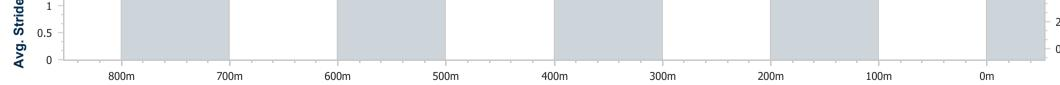
Ranking at each section and finish 11

No data available at this section ------

Horse/Jockey Name	Daulat Tamakahgao			
Final Rank	10	0	Sunshine Coast QLD Professional	
Fastest Section Time (Section)	0:11.32 (800m)	DACING	Race 1: TAB Maiden Handicap - 1000m	SCTO SUNSHINE COAST TURE CLUB
Top Speed [km/h] (Section)	67.5 (Overall)		06 January 2023 - 17:38	
Race State	Finished		Track Rating: Good 4, Weather: Fine, Rail Position: +5m Entire	
			Course	

Section	Overall	800m	600m	400m	200m				
Section Times	1:00.39 [10] (0:13.83)	0:46.56 [7] (0:11.32)	0:35.24 [7] (0:11.67)	0:23.57 [11] (0:11.44)	0:12.13 [11] (0:12.13)				
Average Speed [km/h]	52.1	64.1	62.0	62.9	59.4				
Top Speed [km/h]	67.5	65.3	62.9	63.5	62.5				
Avg. Dist. to Rail [m]	5.5	2.2	0.9	0.7	0.8				
Avg. Stride Freq. [Hz]	2.3	2.3	2.3	2.3	2.2				
Avg. Stride Length [m]	6.3	7.7	7.7	7.7	7.5				





Page 12/13

data processed by

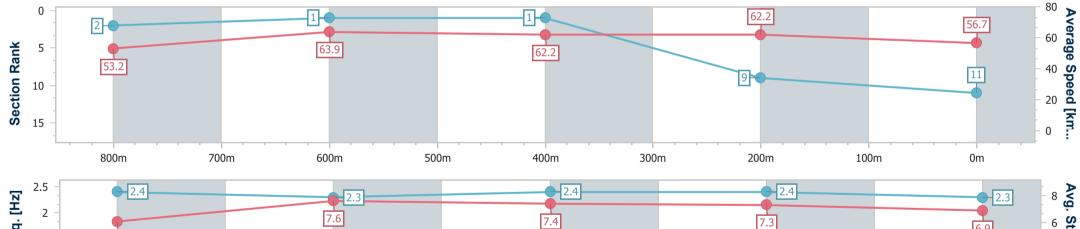
Report Created: Fri 6 January 2023 18:12 GMT+10

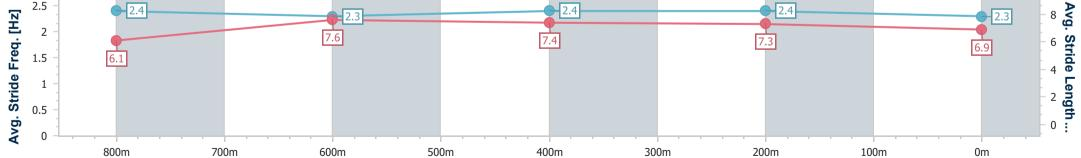
Ranking at each section and finish 11

No data available at this section ------

Horse	e/Jockey Name	Lovezeladys			
Final F	Rank	11	0	Sunshine Coast QLD Professional	
Faster	est Section Time (Section)	0:11.25 (800m)		Race 1: TAB Maiden Handicap - 1000m	SCTO SUNSHINE COAST TURF CLUB
Top S	Speed [km/h] (Section)	66.1 (Overall)		06 January 2023 - 17:38	
Race	State	Finished		Track Rating: Good 4, Weather: Fine, Rail Position: +5m Entire Course	

Section	Overall	800m	600m	400m	200m				
Section Times	1:00.50 [11] (0:13.52)	0:46.98 [2] (0:11.25)	0:35.73 [1] (0:11.45)	0:24.28 [1] (0:11.59)	0:12.69 [9] (0:12.69)				
Average Speed [km/h]	53.2	63.9	62.2	62.2	56.7				
Top Speed [km/h]	66.1	66.1	63.1	64.2	59.5				
Avg. Dist. to Rail [m]	2.3	1.1	1.5	1.1	0.5				
Avg. Stride Freq. [Hz]	2.4	2.3	2.4	2.4	2.3				
Avg. Stride Length [m]	6.1	7.6	7.4	7.3	6.9				





Page 13/13

data processed by

Report Created: Fri 6 January 2023 18:12 GMT+10

[] Ranking at each section and finish

-:--.- No data available at this section