

Sunshine Coast QLD Professional

Race 3: TAB BENCHMARK 65 Handicap - 1400m

08 January 2023 - 14:10



Track Rating: Good 4, Weather: Fine, Rail Position: +5m Entire Course

Section Field		;				Overall 1:23.55 (0:13.59)	1200m 1:09.96 (0:11.17)	1000m 0:58.79 (0:11.79)	800m 0:47.00 (0:11.81)	600m 0:35.19 (0:11.65)	400m 0:23.54 (0:11.50)	Last 600m 0:35.19	
Rank	TAB	B Horse/Jockey	Barrier	Top Speed [km/h]	Fastest Section								Distance Travelled [m]
1	7	ELECTED	4	65.9	0:11.11	1:23.55 [1]	1:09.45 [7]	0:58.02 [7]	0:46.25 [7]	0:34.48 [7]	0:23.06 [6]	0:34.48	
		Michael Cahill		400m	400m	(0:14.10)	(0:11.43)	(0:11.77)	(0:11.77)	(0:11.42)	(0:11.11)		
2	3	DIXON BAY	6	65.8	0:11.27	1:23.62 [2]	1:09.94 [2]	0:58.67 [3]	0:46.89 [3]	0:35.04 [3]	0:23.45 [2]	0:35.04	-2
		Yvette Lewis		1200m	1200m	(0:13.68)	(0:11.27)	(0:11.78)	(0:11.85)	(0:11.59)	(0:11.35)		
3	8	HOKAHEY	10	66.7	0:11.13	1:23.74 [3]	1:09.34 [8]	0:58.00 [8]	0:46.29 [8]	0:34.58 [8]	0:23.19 [7]	0:34.58	+4
		Ben Thompson		400m	400m	(0:14.40)	(0:11.34)	(0:11.71)	(0:11.71)	(0:11.39)	(0:11.13)		
4	6	LIABILITY	3	66.1	0:11.21	1:23.97 [4]	1:09.99 [5]	0:58.78 [5]	0:46.98 [5]	0:35.10 [6]	0:23.61 [5]	0:35.10	+0
		Kyle Wilson-Taylor		1200m	1200m	(0:13.98)	(0:11.21)	(0:11.80)	(0:11.88)	(0:11.49)	(0:11.41)		
5	9	READY FOR BETTER	8	65.5	0:11.29	1:24.13 [5]	1:10.26 [3]	0:58.97 [4]	0:47.26 [4]	0:35.41 [4]	0:23.91 [3]	0:35.41	+1
		Stephanie Thornton		400m	1200m	(0:13.87)	(0:11.29)	(0:11.71)	(0:11.85)	(0:11.50)	(0:11.29)		
6	2	CHOIR BOY	11	66.8	0:11.17	1:24.24 [6]	1:10.65 [1]	0:59.48 [1]	0:47.69 [1]	0:35.88 [1]	0:24.23 [1]	0:35.88	+2
		Justin Huxtable		1200m	1200m	(0:13.59)	(0:11.17)	(0:11.79)	(0:11.81)	(0:11.65)	(0:11.62)		
7	10	WICKED'N' LOVIN'IT	9	69.0	0:10.84	1:24.42 [7]	1:10.45 [4]	0:59.61 [2]	0:47.82 [2]	0:35.98 [2]	0:24.16 [4]	0:35.98	+7
		Samantha Collett		1200m	1200m	(0:13.97)	(0:10.84)	(0:11.79)	(0:11.84)	(0:11.82)	(0:11.68)		
8	4	SARODEC	5	65.3	0:11.33	1:26.84 [8]	1:12.79 [6]	1:01.46 [6]	0:49.74 [6]	0:37.99 [5]	0:26.16 [8]	0:37.99	+4
		Nikita Beriman		1200m	1200m	(0:14.05)	(0:11.33)	(0:11.72)	(0:11.75)	(0:11.83)	(0:12.19)		

Scratched: Suilven (#1), Sempreinte (#5), Parisian Lady (#11)

Report Created: Sun 8 January 2023 14:26 GMT+1 (Note: Timing is based on position data)

[] Ranking at each section and finish .:-..- No data available at this section

NA

No data available at this se

SCN Saddle cloth number
DNF Did not finish
DNT Did not track





Sunshine Coast QLD Professional

Race 3: TAB BENCHMARK 65 Handicap - 1400m



08 January 2023 - 14:10

Track Rating: Good 4, Weather: Fine, Rail Position: +5m Entire Course

Section Field		S				200m 0:12.04 (0:12.04)			Last 600m 0:35.19	
Rank	TAE	3 Horse/Jockey	Barrier	Top Speed [km/h]	Fastest Section		Margin			Distance Travelled [m]
1	7	ELECTED	4	65.9	0:11.11	0:11.95 [3]	1:23.55		0:34.48	
		Michael Cahill		400m	400m	(0:11.95)				
2	3	DIXON BAY	6	65.8	0:11.27	0:12.10 [2]	0.3L		0:35.04	-2
		Yvette Lewis		1200m	1200m	(0:12.10)				
3	8	HOKAHEY	10	66.7	0:11.13	0:12.06 [5]	0.8L		0:34.58	+4
		Ben Thompson		400m	400m	(0:12.06)				
4	6	LIABILITY	3	66.1	0:11.21	0:12.20 [6]	2.1L		0:35.10	+0
		Kyle Wilson-Taylor		1200m	1200m	(0:12.20)				
5	9	READY FOR BETTER	8	65.5	0:11.29	0:12.62 [1]	2.9L		0:35.41	+1
		Stephanie Thornton		400m	1200m	(0:12.62)				
6	2	CHOIR BOY	11	66.8	0:11.17	0:12.61 [4]	3.4L		0:35.88	+2
		Justin Huxtable		1200m	1200m	(0:12.61)				
7	10	WICKED'N' LOVIN'IT	9	69.0	0:10.84	0:12.48 [7]	4.4L		0:35.98	+7
		Samantha Collett		1200m	1200m	(0:12.48)				
8	4	SARODEC	5	65.3	0:11.33	0:13.97 [8]	18.4L		0:37.99	+4
		Nikita Beriman		1200m	1200m	(0:13.97)				

Scratched: Suilven (#1), Sempreinte (#5), Parisian Lady (#11)

Report Created: Sun 8 January 2023 14:26 GMT+1 (Note: Timing is based on position data)

[] Ranking at each section and finish
---- No data available at this section

NA

No data available at this section No data available SCN Saddle cloth number
DNF Did not finish
DNT Did not track





Horse/Jockey Name Elected Final Rank 1 Fastest Section Time (Section) 0:11.11 (400m) Top Speed [km/h] (Section) 65.9 (400m) Race State Finished



Sunshine Coast QLD Professional

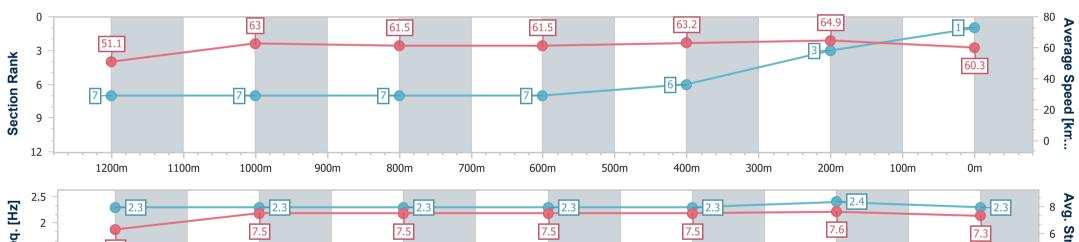
Race 3: TAB BENCHMARK 65 Handicap - 1400m

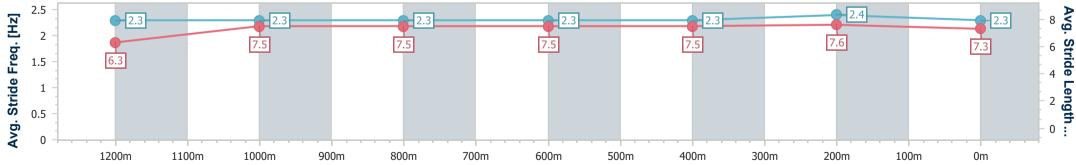


08 January 2023 - 14:10

Track Rating: Good 4, Weather: Fine, Rail Position: +5m Entire

Section	Overall	1200m	1000m	800m	600m	400m	200m
Section Times	1:23.55 [1] (0:14.10)	1:09.45 [7] (0:11.43)	0:58.02 [7] (0:11.77)	0:46.25 [7] (0:11.77)	0:34.48 [7] (0:11.42)	0:23.06 [6] (0:11.11)	0:11.95 [3] (0:11.95)
Average Speed [km/h]	51.1	63.0	61.5	61.5	63.2	64.9	60.3
Top Speed [km/h]	64.2	64.2	62.8	62.3	65.4	65.9	63.1
Avg. Dist. to Rail [m]	3.7	2.6	1.9	1.1	0.7	4.1	5.9
Avg. Stride Freq. [Hz]	2.3	2.3	2.3	2.3	2.3	2.4	2.3
Avg. Stride Length [m]	6.3	7.5	7.5	7.5	7.5	7.6	7.3





Report Created: Sun 8 January 2023 14:26 GMT+10

[] Ranking at each section and finish

-:--- No data available at this section

NA No data available



Page 3/10



Horse/Jockey Name Dixon Bay Final Rank 2 Fastest Section Time (Section) 0:11.27 (1200m) Top Speed [km/h] (Section) 65.8 (1200m) Race State Finished



Sunshine Coast QLD Professional

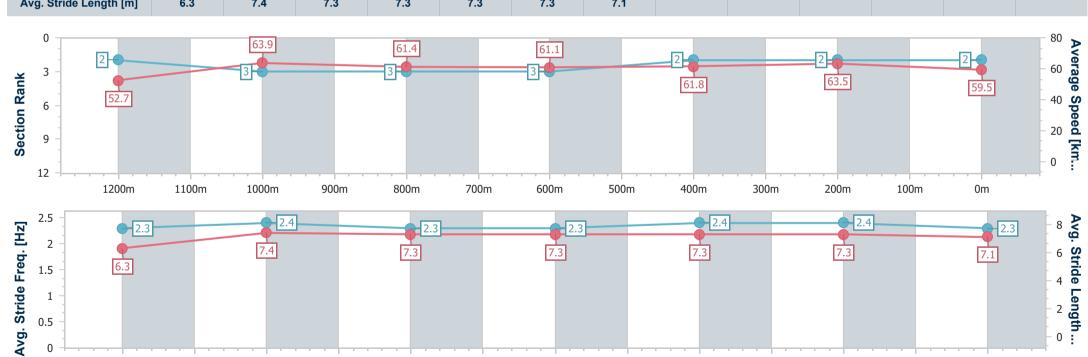
Race 3: TAB BENCHMARK 65 Handicap - 1400m



08 January 2023 - 14:10

Track Rating: Good 4, Weather: Fine, Rail Position: +5m Entire

Section	Overall	1200m	1000m	800m	600m	400m	200m
Section Times	1:23.62 [2] (0:13.68)	1:09.94 [2] (0:11.27)	0:58.67 [3] (0:11.78)	0:46.89 [3] (0:11.85)	0:35.04 [3] (0:11.59)	0:23.45 [2] (0:11.35)	0:12.10 [2] (0:12.10)
Average Speed [km/h]	52.7	63.9	61.4	61.1	61.8	63.5	59.5
Top Speed [km/h]	65.7	65.8	63.4	62.4	62.9	64.7	62.2
Avg. Dist. to Rail [m]	3.5	1.2	1.4	0.9	0.7	1.4	3.4
Avg. Stride Freq. [Hz]	2.3	2.4	2.3	2.3	2.4	2.4	2.3
Avg. Stride Length [m]	6.3	7.4	7.3	7.3	7.3	7.3	7.1



600m

500m

400m

300m

200m

Report Created: Sun 8 January 2023 14:26 GMT+10

1100m

1000m

900m

800m

700m

[] Ranking at each section and finish

-:--- No data available at this section

1200m

NA No data available



0m

100m

Page 4/10



Horse/Jockey Name Hokahey **Final Rank** 3 **Fastest Section Time (Section)** 0:11.13 (400m) Top Speed [km/h] (Section) 66.7 (400m) Race State Finished



Sunshine Coast QLD Professional

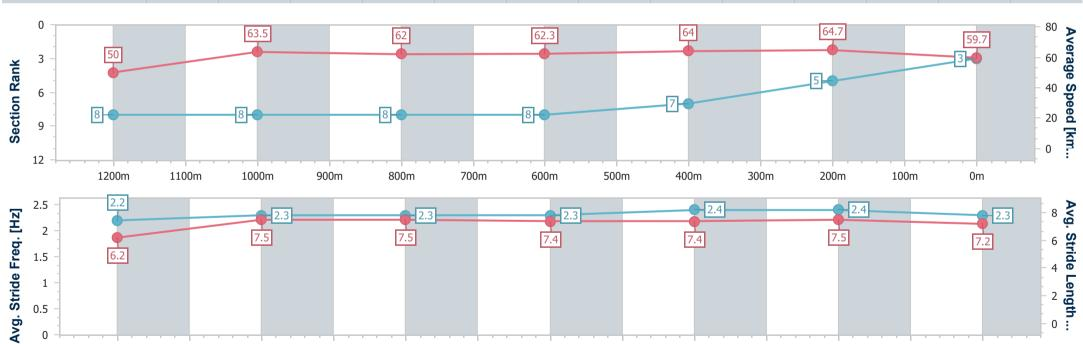
Race 3: TAB BENCHMARK 65 Handicap - 1400m



08 January 2023 - 14:10

Track Rating: Good 4, Weather: Fine, Rail Position: +5m Entire

Section	Overall	1200m	1000m	800m	600m	400m	200m
Section Times	1:23.74 [3] (0:14.40)	1:09.34 [8] (0:11.34)	0:58.00 [8] (0:11.71)	0:46.29 [8] (0:11.71)	0:34.58 [8] (0:11.39)	0:23.19 [7] (0:11.13)	0:12.06 [5] (0:12.06)
Average Speed [km/h]	50.0	63.5	62.0	62.3	64.0	64.7	59.7
Top Speed [km/h]	63.2	64.3	63.6	63.9	65.1	66.7	62.0
Avg. Dist. to Rail [m]	7.2	3.5	3.0	2.2	2.3	5.2	7.4
Avg. Stride Freq. [Hz]	2.2	2.3	2.3	2.3	2.4	2.4	2.3
Avg. Stride Length [m]	6.2	7.5	7.5	7.4	7.4	7.5	7.2



600m

500m

400m

300m

200m

Report Created: Sun 8 January 2023 14:26 GMT+10

1100m

1000m

900m

800m

700m

[] Ranking at each section and finish

No data available at this section -0----

1200m

NA No data available

0



0m

100m

Page 5/10





Sunshine Coast QLD Professional

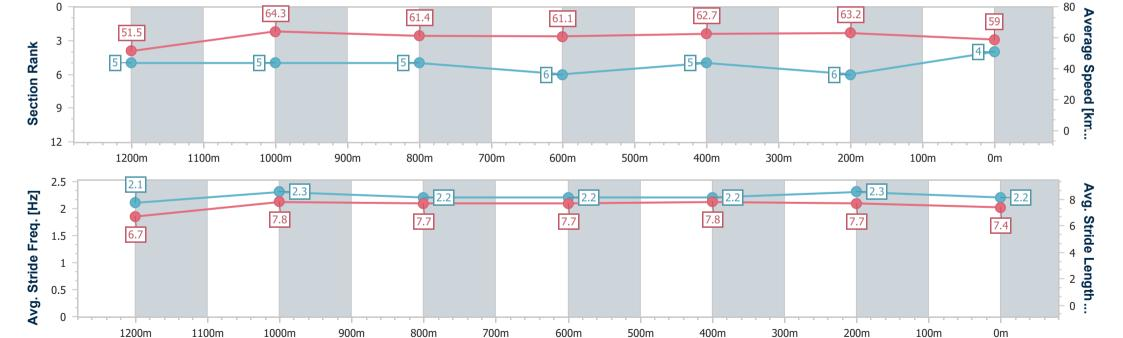
Race 3: TAB BENCHMARK 65 Handicap - 1400m



08 January 2023 - 14:10

Track Rating: Good 4, Weather: Fine, Rail Position: +5m Entire

Section	Overall	1200m	1000m	800m	600m	400m	200m
Section Times	1:23.97 [4] (0:13.98)	1:09.99 [5] (0:11.21)	0:58.78 [5] (0:11.80)	0:46.98 [5] (0:11.88)	0:35.10 [6] (0:11.49)	0:23.61 [5] (0:11.41)	0:12.20 [6] (0:12.20)
Average Speed [km/h]	51.5	64.3	61.4	61.1	62.7	63.2	59.0
Top Speed [km/h]	64.9	66.1	63.5	62.3	63.1	64.1	61.5
Avg. Dist. to Rail [m]	2.9	2.1	2.1	1.3	0.3	0.9	1.5
Avg. Stride Freq. [Hz]	2.1	2.3	2.2	2.2	2.2	2.3	2.2
Avg. Stride Length [m]	6.7	7.8	7.7	7.7	7.8	7.7	7.4



Report Created: Sun 8 January 2023 14:26 GMT+10

[] Ranking at each section and finish

-:--- No data available at this section

NA No data available



Page 6/10



Horse/Jockey Name Ready For Better Final Rank 5 Fastest Section Time (Section) 0:11.29 (1200m) Top Speed [km/h] (Section) 65.5 (400m) Race State Finished



Sunshine Coast QLD Professional

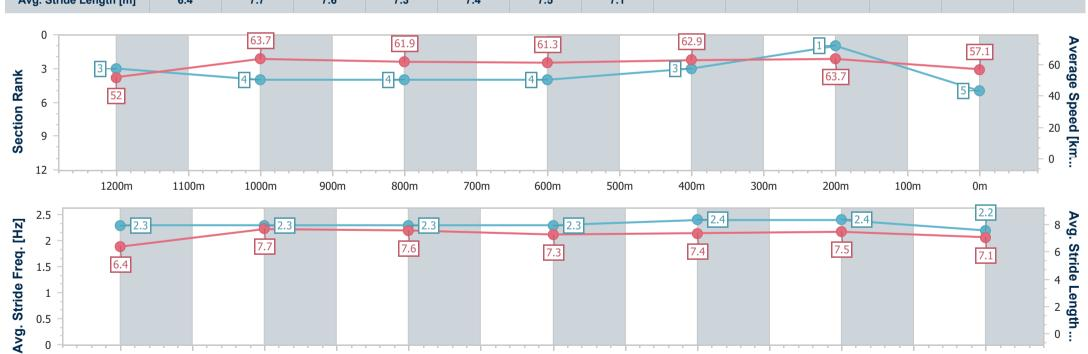
Race 3: TAB BENCHMARK 65 Handicap - 1400m



08 January 2023 - 14:10

Track Rating: Good 4, Weather: Fine, Rail Position: +5m Entire

Section	Overall	1200m	1000m	800m	600m	400m	200m
Section Times	1:24.13 [5] (0:13.87)	1:10.26 [3] (0:11.29)	0:58.97 [4] (0:11.71)	0:47.26 [4] (0:11.85)	0:35.41 [4] (0:11.50)	0:23.91 [3] (0:11.29)	0:12.62 [1] (0:12.62)
Average Speed [km/h]	52.0	63.7	61.9	61.3	62.9	63.7	57.1
Top Speed [km/h]	64.1	64.9	63.5	64.0	65.0	65.5	61.4
Avg. Dist. to Rail [m]	5.4	2.8	2.4	1.4	1.0	2.9	4.5
Avg. Stride Freq. [Hz]	2.3	2.3	2.3	2.3	2.4	2.4	2.2
Avg. Stride Length [m]	6.4	7.7	7.6	7.3	7.4	7.5	7.1



600m

500m

400m

300m

200m

Report Created: Sun 8 January 2023 14:26 GMT+10

1100m

1000m

900m

800m

700m

[] Ranking at each section and finish

-:--- No data available at this section

1200m

NA No data available



0m

Page 7/10

100m



Horse/Jockey Name **Choir Boy Final Rank** 6 **Fastest Section Time (Section)** 0:11.17 (1200m) Top Speed [km/h] (Section) 66.8 (1200m) Race State Finished



Sunshine Coast QLD Professional

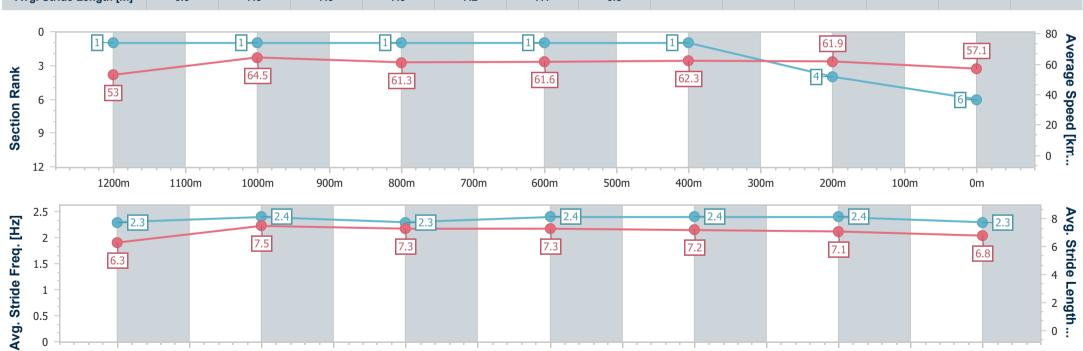
Race 3: TAB BENCHMARK 65 Handicap - 1400m



08 January 2023 - 14:10

Track Rating: Good 4, Weather: Fine, Rail Position: +5m Entire

Section	Overall	1200m	1000m	800m	600m	400m	200m
Section Times	1:24.24 [6] (0:13.59)	1:10.65 [1] (0:11.17)	0:59.48 [1] (0:11.79)	0:47.69 [1] (0:11.81)	0:35.88 [1] (0:11.65)	0:24.23 [1] (0:11.62)	0:12.61 [4] (0:12.61)
Average Speed [km/h]	53.0	64.5	61.3	61.6	62.3	61.9	57.1
Top Speed [km/h]	66.0	66.8	62.7	63.9	63.9	63.5	60.0
Avg. Dist. to Rail [m]	8.2	2.7	1.6	1.9	1.4	1.8	0.7
Avg. Stride Freq. [Hz]	2.3	2.4	2.3	2.4	2.4	2.4	2.3
Avg. Stride Length [m]	6.3	7.5	7.3	7.3	7.2	7.1	6.8



600m

500m

400m

300m

200m

Report Created: Sun 8 January 2023 14:26 GMT+10

1100m

1000m

900m

800m

700m

[] Ranking at each section and finish

No data available at this section -0----

1200m

NA No data available

0



0m

100m



Horse/Jockey Name Wicked'n' Lovin'it Final Rank 7 Fastest Section Time (Section) 0:10.84 (1200m) Top Speed [km/h] (Section) 69.0 (1200m) Race State Finished



Sunshine Coast QLD Professional

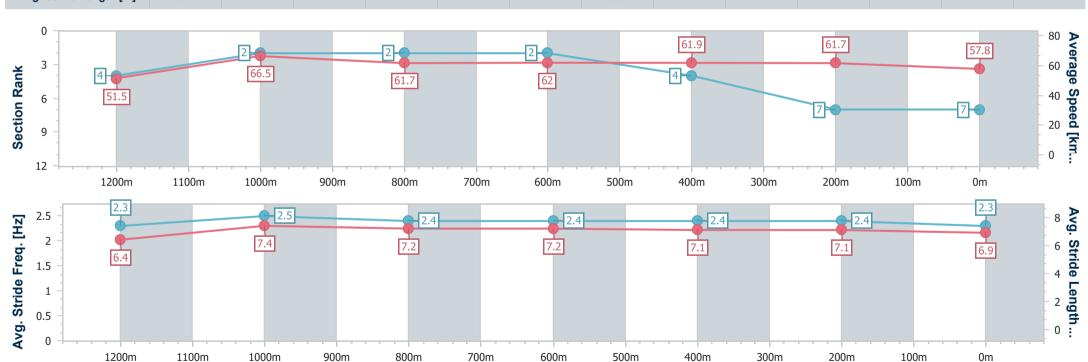
Race 3: TAB BENCHMARK 65 Handicap - 1400m



08 January 2023 - 14:10

Track Rating: Good 4, Weather: Fine, Rail Position: +5m Entire

Section	Overall	1200m	1000m	800m	600m	400m	200m
Section Times	1:24.42 [7] (0:13.97)	1:10.45 [4] (0:10.84)	0:59.61 [2] (0:11.79)	0:47.82 [2] (0:11.84)	0:35.98 [2] (0:11.82)	0:24.16 [4] (0:11.68)	0:12.48 [7] (0:12.48)
Average Speed [km/h]	51.5	66.5	61.7	62.0	61.9	61.7	57.8
Top Speed [km/h]	68.2	69.0	62.8	63.4	63.3	62.2	60.8
Avg. Dist. to Rail [m]	6.7	5.5	3.7	3.4	2.9	3.8	5.2
Avg. Stride Freq. [Hz]	2.3	2.5	2.4	2.4	2.4	2.4	2.3
Avg. Stride Length [m]	6.4	7.4	7.2	7.2	7.1	7.1	6.9



Report Created: Sun 8 January 2023 14:26 GMT+10

[] Ranking at each section and finish

-:--- No data available at this section

NA No data available





Horse/Jockey Name Sarodec **Final Rank** 8 **Fastest Section Time (Section)** 0:11.33 (1200m) Top Speed [km/h] (Section) 65.3 (1200m) Race State Finished



Sunshine Coast QLD Professional

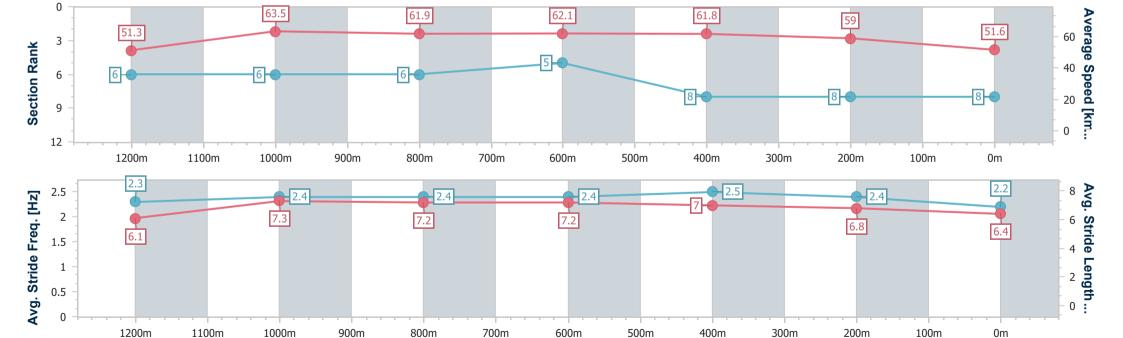
Race 3: TAB BENCHMARK 65 Handicap - 1400m



08 January 2023 - 14:10

Track Rating: Good 4, Weather: Fine, Rail Position: +5m Entire

Section	Overall	1200m	1000m	800m	600m	400m	200m
Section Times	1:26.84 [8] (0:14.05)	1:12.79 [6] (0:11.33)	1:01.46 [6] (0:11.72)	0:49.74 [6] (0:11.75)	0:37.99 [5] (0:11.83)	0:26.16 [8] (0:12.19)	0:13.97 [8] (0:13.97)
Average Speed [km/h]	51.3	63.5	61.9	62.1	61.8	59.0	51.6
Top Speed [km/h]	65.2	65.3	63.9	63.4	63.2	61.7	56.5
Avg. Dist. to Rail [m]	4.6	3.4	2.8	2.4	2.3	4.3	4.0
Avg. Stride Freq. [Hz]	2.3	2.4	2.4	2.4	2.5	2.4	2.2
Avg. Stride Length [m]	6.1	7.3	7.2	7.2	7.0	6.8	6.4



600m

500m

Report Created: Sun 8 January 2023 14:26 GMT+10

1100m

1000m

900m

800m

700m

[] Ranking at each section and finish

No data available at this section -0----

NA No data available



0m

Page 10/10

100m

200m