

Ipswich QLD Professional Race 4: IEEC OPEN EVENING 2 FEBRUARY RATINGS BAND 0 - 58 Handicap - 1200m 14 January 2023 - 14:19



Track Rating: Good 4, Weather: Overcast, Rail Position: +5m Entire Course

Sectio Field 1		5				Overall 1:09.65 (0:13.55)	1000m 0:56.10 (0:10.79)	800m 0:45.31 (0:11.05)	600m 0:34.26 (0:11.11)	400m 0:23.15 (0:11.45)	200m 0:11.70 (0:11.70)		Last 600m 0:34.26	
Rank	TAE	B Horse/Jockey	Barrier	Top Speed [km/h]	Fastest Section							Margin		Distance Travelled [m]
1	13	ALFA LILY	3	67.1	0:11.06	1:09.65 [1]	0:55.97 [3]	0:44.91 [4]	0:33.81 [4]	0:22.66 [3]	0:11.48 [3]	1:09.65	0:33.81	
		Kyle Wilson-Taylor		Overall	1000m	(0:13.68)	(0:11.06)	(0:11.10)	(0:11.15)	(0:11.18)	(0:11.48)			
2	14	MILAGRO	10	67.5	0:10.90	1:10.07 [2]	0:55.39 [8]	0:44.49 [9]	0:33.59 [8]	0:22.53 [8]	0:11.39 [7]	2.3L	0:33.59	+5
		Sean Cormack		800m	1000m	(0:14.68)	(0:10.90)	(0:10.90)	(0:11.06)	(0:11.14)	(0:11.39)			
3	9	ALBERT'S IN CHARGE	12	67.7	0:10.82	1:10.10 [3]	0:56.51 [2]	0:45.69 [2]	0:34.65 [1]	0:23.60 [1]	0:12.15 [1]	2.5L	0:34.65	-3
		Lani Allen		1000m	1000m	(0:13.59)	(0:10.82)	(0:11.04)	(0:11.05)	(0:11.45)	(0:12.15)			
4	3	LITTLE VISTA	9	69.5	0:10.79	1:10.13 [4]	0:56.58 [1]	0:45.79 [1]	0:34.74 [2]	0:23.60 [2]	0:12.12 [2]	2.7L	0:34.74	+2
		Morgan Butler		1000m	1000m	(0:13.55)	(0:10.79)	(0:11.05)	(0:11.14)	(0:11.48)	(0:12.12)			
5	1	ART HEIST	4	67.3	0:10.88	1:10.21 [5]	0:56.18 [6]	0:45.30 [5]	0:34.19 [6]	0:22.92 [6]	0:11.63 [5]	3.1L	0:34.19	+2
		Craig Robertson		1000m	1000m	(0:14.03)	(0:10.88)	(0:11.11)	(0:11.27)	(0:11.29)	(0:11.63)			
6	5	START STRUTTING	5	68.3	0:10.93	1:10.28 [6]	0:56.27 [5]	0:45.34 [6]	0:34.30 [5]	0:23.19 [5]	0:12.07 [4]	3.4L	0:34.30	+2
		Madeleine Wishart		1000m	1000m	(0:14.01)	(0:10.93)	(0:11.04)	(0:11.11)	(0:11.12)	(0:12.07)			
7	10	SPILL THE DIAMONDS	13	67.1	0:11.04	1:10.37 [7]	0:56.26 [7]	0:45.22 [7]	0:34.13 [7]	0:22.98 [7]	0:11.66 [6]	3.9L	0:34.13	+2
		Elione Chaves		1000m	1000m	(0:14.11)	(0:11.04)	(0:11.09)	(0:11.15)	(0:11.32)	(0:11.66)			
8	11	HERECUM DA DRUMS	2	67.2	0:10.75	1:10.70 [8]	0:56.00 [9]	0:45.25 [8]	0:34.27 [9]	0:23.23 [9]	0:11.77 [9]	5.7L	0:34.27	+0
		Corey Bayliss		1000m	1000m	(0:14.70)	(0:10.75)	(0:10.98)	(0:11.04)	(0:11.46)	(0:11.77)			
9	2	GREY NOISE	1	67.5	0:10.91	1:12.49 [9]	0:58.80 [4]	0:47.89 [3]	0:36.83 [3]	0:25.52 [4]	0:13.73 [8]	16.2L	0:36.83	-1
		Yvette Lewis		1000m	1000m	(0:13.69)	(0:10.91)	(0:11.06)	(0:11.31)	(0:11.79)	(0:13.73)			

Scratched: Our Magnus (#4), Boom Ranga (#6), Fire Kirin (#7), Zanazou (#8), That's A Miracle (#12)

Report Created: Sat 14 January 2023 15:09 GMT+1 (Note: Timing is based on position data)

[] Ranking at each section and finish

No data available at this section -0-----

No data available NA

SCN Saddle cloth number DNF Did not finish

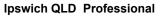
DNT

Did not track



Page 1/10

Horse/Jockey Name	Alfa Lily
Final Rank	1
Fastest Section Time (Section)	0:11.06 (1000m)
Top Speed [km/h] (Section)	67.1 (Overall)
Race State	Finished



Race 4: IEEC OPEN EVENING 2 FEBRUARY RATINGS BAND 0 -

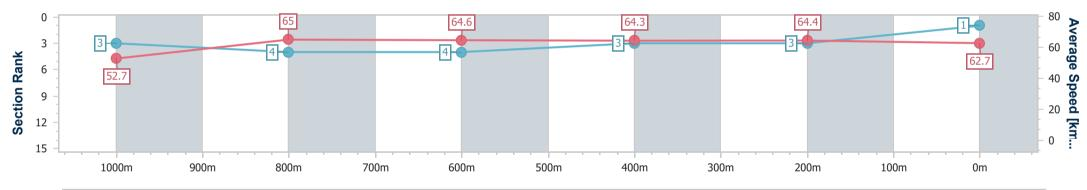
58 Handicap - 1200m

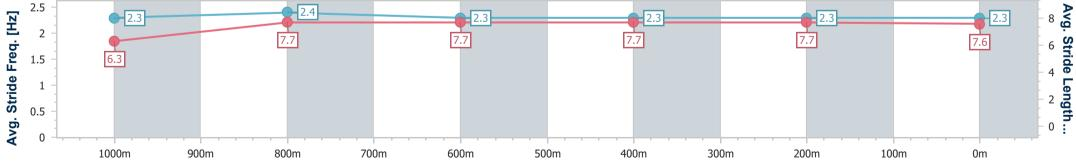


14 January 2023 - 14:19 Track Rating: Good 4, Weather: Overcast, Rail Position: +5m Entire Course

	Section	Overall	1000m	800m	600m	400m	200m
	Section Times	1:09.65 [1] (0:13.68)	0:55.97 [3] (0:11.06)	0:44.91 [4] (0:11.10)	0:33.81 [4] (0:11.15)	0:22.66 [3] (0:11.18)	0:11.48 [3] (0:11.48)
Av	erage Speed [km/h]	52.7	65.0	64.6	64.3	64.4	62.7
٦	Гор Speed [km/h]	67.1	67.0	65.2	66.2	65.4	65.3
A	/g. Dist. to Rail [m]	2.2	0.4	0.8	1.1	1.5	5.1
Av	g. Stride Freq. [Hz]	2.3	2.4	2.3	2.3	2.3	2.3
Ave	g. Stride Length [m]	6.3	7.7	7.7	7.7	7.7	7.6

RACING





Report Created: Sat 14 January 2023 15:09 GMT+10

- [] Ranking at each section and finish
- -:--- No data available at this section
- **NA** No data available



Page 2/10

Horse/Jockey Name	Milagro
Final Rank	2
Fastest Section Time (Section)	0:10.90 (1000m)
Top Speed [km/h] (Section)	67.5 (800m)
Race State	Finished

Race 4: IEEC OPEN EVENING 2 FEBRUARY RATINGS BAND 0 -

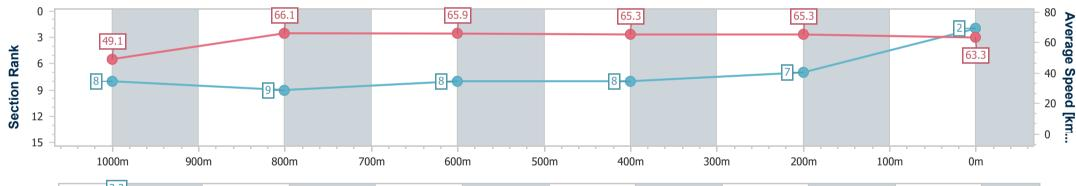
58 Handicap - 1200m

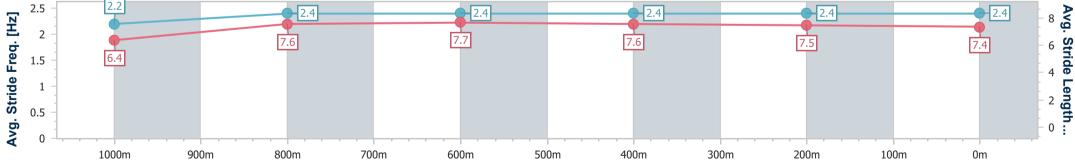


14 January 2023 - 14:19 Track Rating: Good 4, Weather: Overcast, Rail Position: +5m Entire Course

Section	Overall	1000m	800m	600m	400m	200m				
Section Times	1:10.07 [2] (0:14.68)	0:55.39 [8] (0:10.90)	0:44.49 [9] (0:10.90)	0:33.59 [8] (0:11.06)	0:22.53 [8] (0:11.14)	0:11.39 [7] (0:11.39)				
Average Speed [km/h]	49.1	66.1	65.9	65.3	65.3	63.3				
Top Speed [km/h]	64.5	67.3	67.5	66.4	66.7	66.2				
Avg. Dist. to Rail [m]	4.7	0.3	0.6	0.5	4.4	9.1				
Avg. Stride Freq. [Hz]	2.2	2.4	2.4	2.4	2.4	2.4				
Avg. Stride Length [m]	6.4	7.6	7.7	7.6	7.5	7.4				

RACING





Report Created: Sat 14 January 2023 15:09 GMT+10

[] Ranking at each section and finish

-:--- No data available at this section

NA No data available



Page 3/10

pert's In Charge
0.82 (1000m)
7 (1000m)
nished

Race 4: IEEC OPEN EVENING 2 FEBRUARY RATINGS BAND 0 -

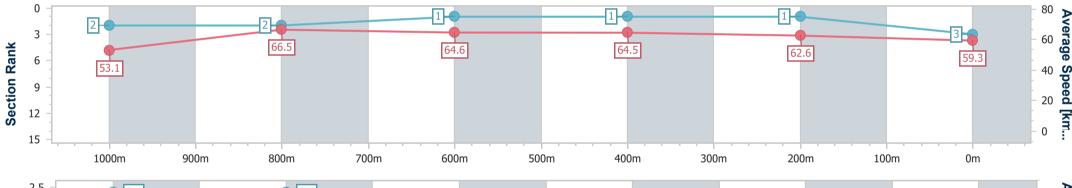
58 Handicap - 1200m 14 January 2023 - 14:19

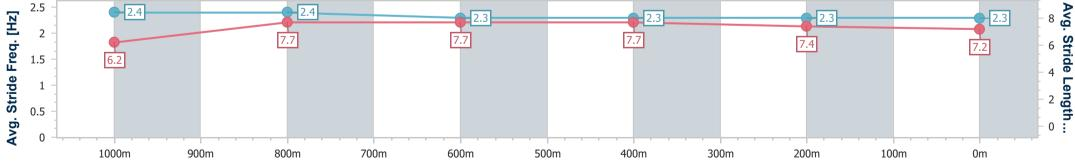


Track Rating: Good 4, Weather: Overcast, Rail Position: +5m Entire Course

Section	Overall	1000m	800m	600m	400m	200m				
Section Times	1:10.10 [3] (0:13.59)	0:56.51 [2] (0:10.82)	0:45.69 [2] (0:11.04)	0:34.65 [1] (0:11.05)	0:23.60 [1] (0:11.45)	0:12.15 [1] (0:12.15)				
Average Speed [km/h]	53.1	66.5	64.6	64.5	62.6	59.3				
Top Speed [km/h]	67.6	67.7	65.5	65.4	63.6	63.5				
Avg. Dist. to Rail [m]	4.9	0.8	2.1	2.7	1.0	2.1				
Avg. Stride Freq. [Hz]	2.4	2.4	2.3	2.3	2.3	2.3				
Avg. Stride Length [m]	6.2	7.7	7.7	7.7	7.4	7.2				

RACING





Report Created: Sat 14 January 2023 15:09 GMT+10

[] Ranking at each section and finish

-:--- No data available at this section

NA No data available



Page 4/10

Horse/Jockey Name	Little Vista
Final Rank	4
Fastest Section Time (Section)	0:10.79 (1000m)
Top Speed [km/h] (Section)	69.5 (1000m)
Race State	Finished

Race 4: IEEC OPEN EVENING 2 FEBRUARY RATINGS BAND 0 -

58 Handicap - 1200m 14 January 2023 - 14:19



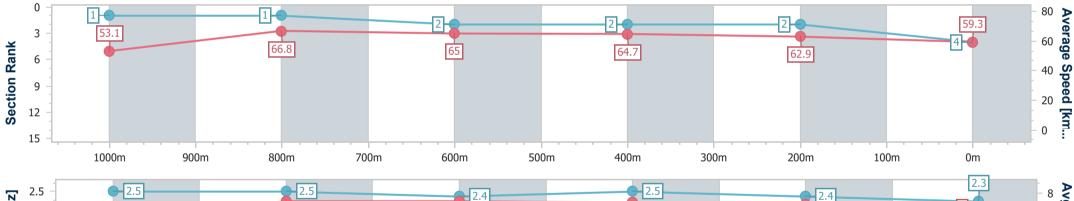
Page 5/10

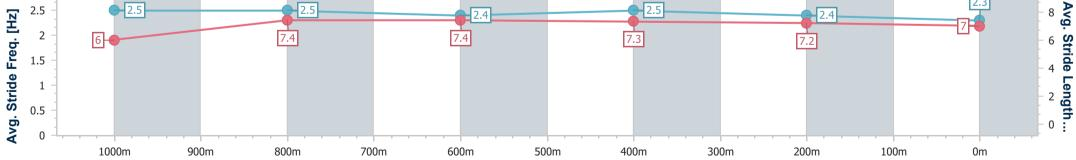
Track Rating: Good 4, Weather: Overcast, Rail Position: +5m Entire Course

data processed by

Section	Overall	1000m	800m	600m	400m	200m				
Section Times	1:10.13 [4] (0:13.55)	0:56.58 [1] (0:10.79)	0:45.79 [1] (0:11.05)	0:34.74 [2] (0:11.14)	0:23.60 [2] (0:11.48)	0:12.12 [2] (0:12.12)				
Average Speed [km/h]	53.1	66.8	65.0	64.7	62.9	59.3				
Top Speed [km/h]	69.3	69.5	66.1	65.9	64.6	62.3				
Avg. Dist. to Rail [m]	4.3	1.0	0.5	0.2	1.0	4.3				
Avg. Stride Freq. [Hz]	2.5	2.5	2.4	2.5	2.4	2.3				
Avg. Stride Length [m]	6.0	7.4	7.4	7.3	7.2	7.0				

RACING





Report Created: Sat 14 January 2023 15:09 GMT+10

[] Ranking at each section and finish

-:--- No data available at this section

NA No data available

Horse/Jockey Name	Art Heist
Final Rank	5
Fastest Section Time (Section)	0:10.88 (1000m)
Top Speed [km/h] (Section)	67.3 (1000m)
Race State	Finished

Race 4: IEEC OPEN EVENING 2 FEBRUARY RATINGS BAND 0 -

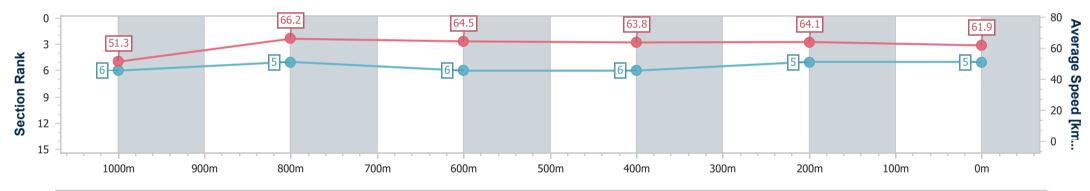
58 Handicap - 1200m 14 January 2023 - 14:19

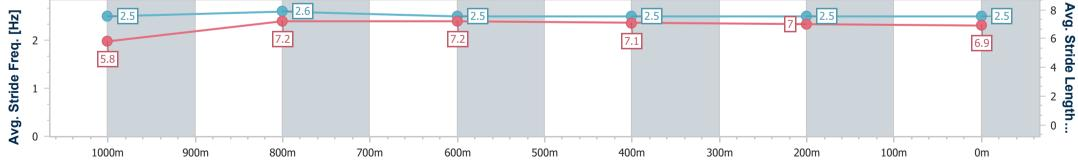


Track Rating: Good 4, Weather: Overcast, Rail Position: +5m Entire Course

Section	Overall	1000m	800m	600m	400m	200m				
Section Times	1:10.21 [5] (0:14.03)	0:56.18 [6] (0:10.88)	0:45.30 [5] (0:11.11)	0:34.19 [6] (0:11.27)	0:22.92 [6] (0:11.29)	0:11.63 [5] (0:11.63)				
Average Speed [km/h]	51.3	66.2	64.5	63.8	64.1	61.9				
Top Speed [km/h]	65.7	67.3	66.2	65.1	65.8	64.7				
Avg. Dist. to Rail [m]	3.0	0.7	0.9	0.4	2.2	5.4				
Avg. Stride Freq. [Hz]	2.5	2.6	2.5	2.5	2.5	2.5				
Avg. Stride Length [m]	5.8	7.2	7.2	7.1	7.0	6.9				

RACING





Report Created: Sat 14 January 2023 15:09 GMT+10

[] Ranking at each section and finish

-:--- No data available at this section

NA No data available



Page 6/10

Horse/Jockey Name	Start Strutting
Final Rank	6
Fastest Section Time (Section)	0:10.93 (1000m)
Top Speed [km/h] (Section)	68.3 (1000m)
Race State	Finished

Ipswich QLD Professional

Race 4: IEEC OPEN EVENING 2 FEBRUARY RATINGS BAND 0 -

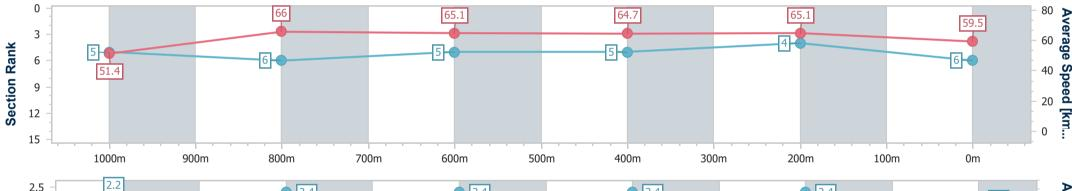
58 Handicap - 1200m 14 January 2023 - 14:19

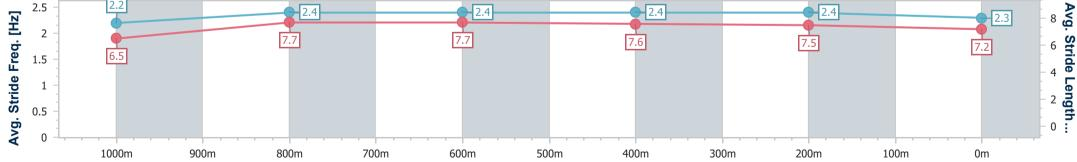


Track Rating: Good 4, Weather: Overcast, Rail Position: +5m Entire Course

Section	Overall	1000m	800m	600m	400m	200m				
Section Times	1:10.28 [6] (0:14.01)	0:56.27 [5] (0:10.93)	0:45.34 [6] (0:11.04)	0:34.30 [5] (0:11.11)	0:23.19 [5] (0:11.12)	0:12.07 [4] (0:12.07)				
Average Speed [km/h]	51.4	66.0	65.1	64.7	65.1	59.5				
Top Speed [km/h]	67.8	68.3	66.1	65.6	66.3	64.7				
Avg. Dist. to Rail [m]	3.8	0.7	0.5	0.5	2.3	6.6				
Avg. Stride Freq. [Hz]	2.2	2.4	2.4	2.4	2.4	2.3				
Avg. Stride Length [m]	6.5	7.7	7.7	7.6	7.5	7.2				

RACING





Report Created: Sat 14 January 2023 15:09 GMT+10

Ranking at each section and finish []

No data available at this section (-1) =

No data available NA



Page 7/10

Spill The Diamonds
7
0:11.04 (1000m)
67.1 (1000m)
Finished

Race 4: IEEC OPEN EVENING 2 FEBRUARY RATINGS BAND 0 -

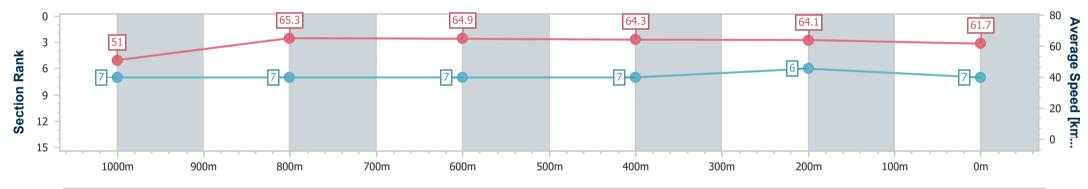
58 Handicap - 1200m 14 January 2023 - 14:19

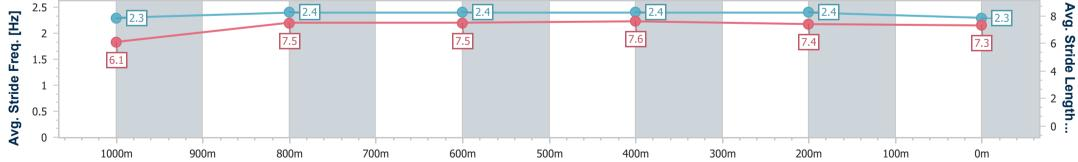


Track Rating: Good 4, Weather: Overcast, Rail Position: +5m Entire Course

Section	Overall	1000m	800m	600m	400m	200m				
Section Times	1:10.37 [7] (0:14.11)	0:56.26 [7] (0:11.04)	0:45.22 [7] (0:11.09)	0:34.13 [7] (0:11.15)	0:22.98 [7] (0:11.32)	0:11.66 [6] (0:11.66)				
Average Speed [km/h]	51.0	65.3	64.9	64.3	64.1	61.7				
Top Speed [km/h]	67.1	67.1	66.7	65.7	65.3	63.9				
Avg. Dist. to Rail [m]	6.5	1.1	0.4	0.5	2.9	7.2				
Avg. Stride Freq. [Hz]	2.3	2.4	2.4	2.4	2.4	2.3				
Avg. Stride Length [m]	6.1	7.5	7.5	7.6	7.4	7.3				

RACING





Report Created: Sat 14 January 2023 15:09 GMT+10

[] Ranking at each section and finish

-:--- No data available at this section

NA No data available



Page 8/10

Horse/Jockey Name	Herecum da Drums
Final Rank	8
Fastest Section Time (Section)	0:10.75 (1000m)
Top Speed [km/h] (Section)	67.2 (1000m)
Race State	Finished

Race 4: IEEC OPEN EVENING 2 FEBRUARY RATINGS BAND 0 -

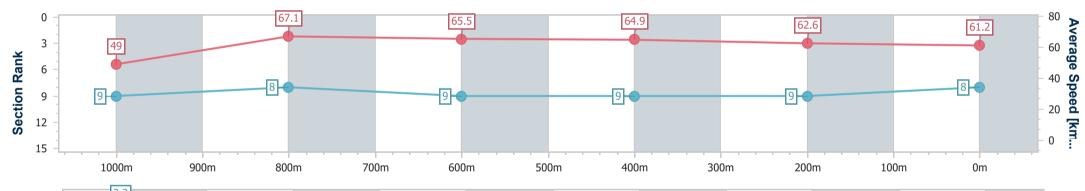
58 Handicap - 1200m 14 January 2023 - 14:19

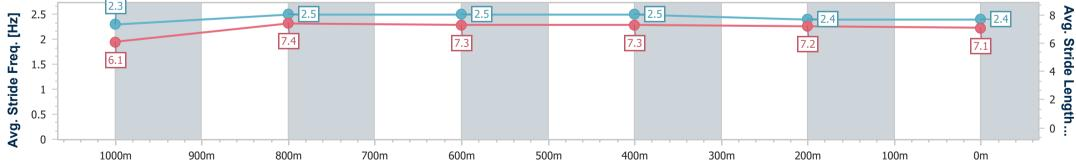


Track Rating: Good 4, Weather: Overcast, Rail Position: +5m Entire Course

Section	Overall	1000m	800m	600m	400m	200m				
Section Times	1:10.70 [8] (0:14.70)	0:56.00 [9] (0:10.75)	0:45.25 [8] (0:10.98)	0:34.27 [9] (0:11.04)	0:23.23 [9] (0:11.46)	0:11.77 [9] (0:11.77)				
Average Speed [km/h]	49.0	67.1	65.5	64.9	62.6	61.2				
Top Speed [km/h]	65.9	67.2	66.4	65.4	63.7	63.6				
Avg. Dist. to Rail [m]	2.0	0.3	0.6	0.9	1.0	3.8				
Avg. Stride Freq. [Hz]	2.3	2.5	2.5	2.5	2.4	2.4				
Avg. Stride Length [m]	6.1	7.4	7.3	7.3	7.2	7.1				

RACING





Report Created: Sat 14 January 2023 15:09 GMT+10

[] Ranking at each section and finish

-:--- No data available at this section

NA No data available



Page 9/10

Horse/Jockey Name	Grey Noise
Final Rank	9
Fastest Section Time (Section)	0:10.91 (1000m)
Top Speed [km/h] (Section)	67.5 (1000m)
Race State	Finished
Race State	Finished

Race 4: IEEC OPEN EVENING 2 FEBRUARY RATINGS BAND 0 -

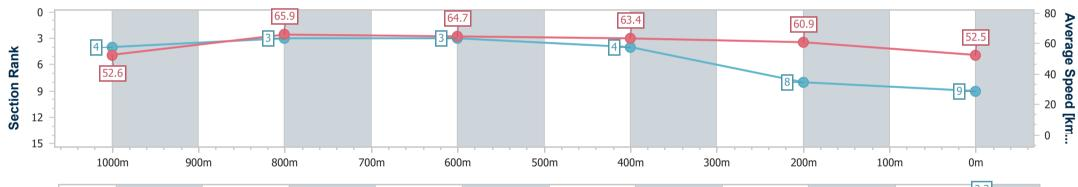
58 Handicap - 1200m 14 January 2023 - 14:19

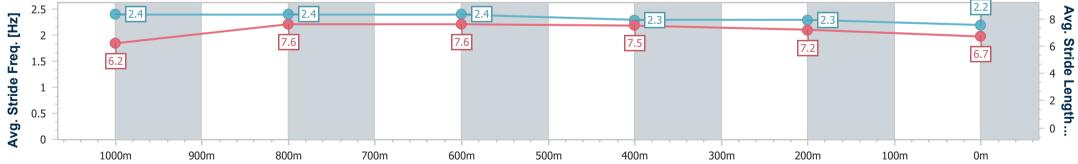


Track Rating: Good 4, Weather: Overcast, Rail Position: +5m Entire Course

Section	Overall	1000m	800m	600m	400m	200m				
Section Times	1:12.49 [9] (0:13.69)	0:58.80 [4] (0:10.91)	0:47.89 [3] (0:11.06)	0:36.83 [3] (0:11.31)	0:25.52 [4] (0:11.79)	0:13.73 [8] (0:13.73)				
Average Speed [km/h]	52.6	65.9	64.7	63.4	60.9	52.5				
Top Speed [km/h]	67.2	67.5	65.3	64.5	62.3	59.0				
Avg. Dist. to Rail [m]	1.3	0.9	1.1	1.3	0.6	1.1				
Avg. Stride Freq. [Hz]	2.4	2.4	2.4	2.3	2.3	2.2				
Avg. Stride Length [m]	6.2	7.6	7.6	7.5	7.2	6.7				

RACING





Report Created: Sat 14 January 2023 15:09 GMT+10

- [] Ranking at each section and finish
- -:--- No data available at this section
- NA No data available



Page 10/10