

Race 1: FOLLOW @IPSWICHTURFCLUB QTIS Two-Year-Old Maiden Plate - 800m

Ipswichturfcl

18 January 2023 - 13:39

Track Rating: Good 4, Weather: Fine, Rail Position: +10m Entire Course

Section Field		s				Overall 0:45.33 (0:13.15)	600m 0:32.18 (0:10.16)	400m 0:22.02 (0:10.82)	200m 0:11.20 (0:11.20)		Last 600m 0:32.18	
Rank	TAI	B Horse/Jockey	Barrier	Top Speed [km/h]	Fastest Section					Margin		Distance Travelled [m]
1	2	SUNDAY MAIL	2	71.6	0:10.16	0:45.33 [1]	0:32.18 [1]	0:22.02 [1]	0:11.20 [1]	0:45.33	0:32.18	
		Boris Thornton		600m	600m	(0:13.15)	(0:10.16)	(0:10.82)	(0:11.20)			
2	6	MISHANI METALLIC	5	70.9	0:10.34	0:45.54 [2]	0:32.01 [3]	0:21.67 [3]	0:10.97 [2]	1L	0:32.01	-1
		Adin Thompson		600m	600m	(0:13.53)	(0:10.34)	(0:10.70)	(0:10.97)			
3	5	MISHANI AMBITIOUS	7	70.8	0:10.35	0:45.81 [3]	0:31.95 [7]	0:21.60 [5]	0:10.99 [4]	2.5L	0:31.95	+0
		Anthony Allen		600m	600m	(0:13.86)	(0:10.35)	(0:10.61)	(0:10.99)			
4	4	GLASS OF ROSE	4	71.0	0:10.29	0:46.05 [4]	0:32.06 [8]	0:21.77 [7]	0:11.21 [6]	3.8L	0:32.06	+1
		Rikki Jamieson		600m	600m	(0:13.99)	(0:10.29)	(0:10.56)	(0:11.21)			
5	1	BIG BOY BEN	3	71.3	0:10.37	0:46.06 [5]	0:32.75 [2]	0:22.38 [2]	0:11.41 [3]	3.9L	0:32.75	+1
		Michael Cahill		600m	600m	(0:13.31)	(0:10.37)	(0:10.97)	(0:11.41)			
6	3	COMBAT MISSION	6	70.8	0:10.35	0:46.15 [6]	0:32.56 [4]	0:22.21 [4]	0:11.38 [5]	4.4L	0:32.56	+1
		Jim Byrne		600m	600m	(0:13.59)	(0:10.35)	(0:10.83)	(0:11.38)			
7	7	MISHANI MYSTIQUE	8	69.5	0:10.56	0:46.28 [7]	0:32.46 [5]	0:21.90 [6]	0:11.13 [7]	4.9L	0:32.46	+3
		James Orman		600m	600m	(0:13.82)	(0:10.56)	(0:10.77)	(0:11.13)			
8	8	ONYABIKE CHARLIE	1	68.5	0:10.68	0:46.72 [8]	0:32.94 [6]	0:22.26 [8]	0:11.26 [8]	7.4L	0:32.94	+1
		Hannah Richardson		600m	600m	(0:13.78)	(0:10.68)	(0:11.00)	(0:11.26)			

Report Created: Wed 18 January 2023 18:11 GMT+ (Note: Timing is based on position data)

[] Ranking at each section and finish No data available at this section

No data available

NA

SCN Saddle cloth number

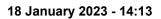
DNF DNT

Did not finish Did not track





Race 2: TAB BENCHMARK 75 Handicap - 800m





Track Rating: Good 4, Weather: Fine, Rail Position: +10m Entire Course

Section Field		5				Overall 0:44.97 (0:13.11)	600m 0:31.86 (0:09.95)	400m 0:21.91 (0:10.70)	200m 0:11.21 (0:11.21)		Last 600m 0:31.86	
Rank	TAB	B Horse/Jockey	Barrier	Top Speed [km/h]	Fastest Section					Margin		Distance Travelled [m]
1	6	SPINNING SPIRIT	1	72.1	0:10.08	0:44.97 [1]	0:31.51 [4]	0:21.43 [4]	0:10.98 [4]	0:44.97	0:31.51	
		Georgina Cartwright		600m	600m	(0:13.46)	(0:10.08)	(0:10.45)	(0:10.98)			
2	1	THE TENOR	6	72.9	0:10.05	0:45.01 [2]	0:31.65 [3]	0:21.60 [3]	0:11.10 [2]	0.2L	0:31.65	+2
		Yvette Lewis		Overall	600m	(0:13.36)	(0:10.05)	(0:10.50)	(0:11.10)			
3	4	BOOGIELU	5	73.6	0:09.94	0:45.18 [3]	0:32.06 [2]	0:22.12 [2]	0:11.42 [3]	1.2L	0:32.06	+2
		Rikki Jamieson		600m	600m	(0:13.12)	(0:09.94)	(0:10.70)	(0:11.42)			
4	3	LIZA WITH A ZEE	7	72.0	0:10.06	0:45.21 [4]	0:31.53 [6]	0:21.47 [6]	0:11.12 [5]	1.4L	0:31.53	+3
		Angela Jones		600m	600m	(0:13.68)	(0:10.06)	(0:10.35)	(0:11.12)			
5	7	SEQUESAY	4	72.2	0:10.01	0:45.28 [5]	0:31.92 [5]	0:21.91 [5]	0:11.31 [6]	1.7L	0:31.92	+2
		Ben Thompson		600m	600m	(0:13.36)	(0:10.01)	(0:10.60)	(0:11.31)			
6	5	PATENTED	3	73.6	0:10.03	0:45.42 [6]	0:32.31 [1]	0:22.28 [1]	0:11.59 [1]	2.5L	0:32.31	+1
		Les Tilley		600m	600m	(0:13.11)	(0:10.03)	(0:10.69)	(0:11.59)			
7	2	RHYTHMIC PULSE	2	72.0	0:10.24	0:45.66 [7]	0:31.86 [7]	0:21.62 [7]	0:11.02 [7]	3.8L	0:31.86	+2
		Josh Adams		600m	600m	(0:13.80)	(0:10.24)	(0:10.60)	(0:11.02)			

Report Created: Wed 18 January 2023 18:11 GMT+ (Note: Timing is based on position data)

[] Ranking at each section and finish .:-..- No data available at this section

.

SCN Saddle cloth number

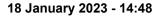
DNF Di

Did not finish Did not track





Race 3: SIRROMET Maiden Plate - 1350m





Track Rating: Good 4, Weather: Fine, Rail Position: +10m Entire Course

Section Field		5				Overall 1:21.08 (0:11.40)	1200m 1:09.68 (0:11.53)	1000m 0:58.15 (0:10.99)	800m 0:47.16 (0:11.78)	600m 0:35.38 (0:11.85)	400m 0:23.53 (0:11.97)	Last 600m 0:35.38	
Rank	TAB	Horse/Jockey	Barrier	Top Speed [km/h]	Fastest Section								Distance Travelled [m]
1	9	GLIDE ON BY	7	65.3	0:11.25	1:21.08 [1]	1:09.36 [2]	0:57.87 [3]	0:46.62 [3]	0:34.54 [3]	0:22.81 [3]	0:34.54	
		Angela Jones		400m	1000m	(0:11.72)	(0:11.49)	(0:11.25)	(0:12.08)	(0:11.73)	(0:11.37)		
2	10	PROPHETS DE'VINE	16	64.8	0:11.35	1:21.27 [2]	1:08.82 [10]	0:57.30 [9]	0:45.82 [9]	0:34.47 [6]	0:22.95 [4]	0:34.47	+3
		Stephanie Thornton		400m	800m	(0:12.45)	(0:11.52)	(0:11.48)	(0:11.35)	(0:11.52)	(0:11.39)		
3	6	NEOCLASSICISM	8	66.4	0:10.99	1:21.42 [3]	1:10.02 [1]	0:58.49 [1]	0:47.50 [1]	0:35.72 [1]	0:23.87 [1]	0:35.72	+1
		Ben Thompson		1000m	1000m	(0:11.40)	(0:11.53)	(0:10.99)	(0:11.78)	(0:11.85)	(0:11.97)		
4	7	BLISS	18	64.9	0:11.28	1:21.52 [4]	1:09.40 [7]	0:57.92 [7]	0:46.37 [7]	0:34.61 [8]	0:22.91 [7]	0:34.61	+3
		Ryan Maloney		400m	400m	(0:12.12)	(0:11.48)	(0:11.55)	(0:11.76)	(0:11.70)	(0:11.28)		
5	3	STAR CHANCE	15	65.5	0:11.25	1:21.54 [5]	1:09.21 [8]	0:57.66 [8]	0:46.09 [8]	0:34.28 [10]	0:22.55 [10]	0:34.28	+0
		Chris Meehan		400m	400m	(0:12.33)	(0:11.55)	(0:11.57)	(0:11.81)	(0:11.73)	(0:11.25)		
6	2	MON CADEAU	9	66.8	0:11.12	1:21.93 [6]	1:10.07 [5]	0:58.75 [2]	0:47.63 [2]	0:35.69 [2]	0:23.94 [2]	0:35.69	+1
		Kyle Wilson-Taylor		1000m	1000m	(0:11.86)	(0:11.32)	(0:11.12)	(0:11.94)	(0:11.75)	(0:11.67)		
7	4	HIDDEN SAINT	14	64.9	0:11.42	1:22.02 [7]	1:09.60 [9]	0:57.94 [10]	0:46.35 [10]	0:34.82 [9]	0:23.40 [8]	0:34.82	+4
		James Orman		400m	600m	(0:12.42)	(0:11.66)	(0:11.59)	(0:11.53)	(0:11.42)	(0:11.45)		
8	12	ROGER EXPRESS	3	64.4	0:11.32	1:22.26 [8]	1:10.48 [3]	0:58.95 [5]	0:47.63 [4]	0:35.57 [4]	0:23.83 [5]	0:35.57	-2
		Tiffani Brooker		1000m	1000m	(0:11.78)	(0:11.53)	(0:11.32)	(0:12.06)	(0:11.74)	(0:11.61)		
9	11	TALANTINO	6	63.4	0:11.48	1:22.29 [9]	1:10.48 [4]	0:59.00 [4]	0:47.48 [5]	0:35.58 [5]	0:23.71 [6]	0:35.58	+2
		Lani Allen		1200m	1200m	(0:11.81)	(0:11.48)	(0:11.52)	(0:11.90)	(0:11.87)	(0:11.77)		
10	1	CHICAGO FIELD	5	63.4	0:11.44	1:22.63 [10]	1:10.55 [6]	0:59.10 [6]	0:47.66 [6]	0:35.80 [7]	0:23.99 [9]	0:35.80	-3
		Justin Huxtable		1200m	1000m	(0:12.08)	(0:11.45)	(0:11.44)	(0:11.86)	(0:11.81)	(0:11.83)		

Scratched: Master Gee (#5), Berakahquinn (#8), Callywag (#13), Wyatt River (#14), I Am Pearl (#15), Double Oh Seven (#16), Where Ya Bean (#17), Not A Fat Boy (#18), Big Rocas (#19)

Report Created: Wed 18 January 2023 18:11 GMT+ (Note: Timing is based on position data)

[] Ranking at each section and finish .:-..- No data available at this section

NA No data available





Race 3: SIRROMET Maiden Plate - 1350m



18 January 2023 - 14:48

Track Rating: Good 4, Weather: Fine, Rail Position: +10m Entire Course

Section Field		ş				200m 0:11.56 (0:11.56)			Last 600r 0:35.38	m
Rank	TAB	Horse/Jockey	Barrier	Top Speed [km/h]	Fastest Section		Margin			Distance Travelled [m]
1	9	GLIDE ON BY	7	65.3	0:11.25	0:11.44 [2]	1:21.08		0:34.54	
		Angela Jones		400m	1000m	(0:11.44)				
2	10	PROPHETS DE'VINE	16	64.8	0:11.35	0:11.56 [4]	1L		0:34.47	+3
		Stephanie Thornton		400m	800m	(0:11.56)				
3	6	NEOCLASSICISM	8	66.4	0:10.99	0:11.90 [1]	1.8L		0:35.72	+1
		Ben Thompson		1000m	1000m	(0:11.90)				
4	7	BLISS	18	64.9	0:11.28	0:11.63 [5]	2.3L		0:34.61	+3
		Ryan Maloney		400m	400m	(0:11.63)				
5	3	STAR CHANCE	15	65.5	0:11.25	0:11.30 [8]	2.4L		0:34.28	+0
		Chris Meehan		400m	400m	(0:11.30)				
6	2	MON CADEAU	9	66.8	0:11.12	0:12.27 [3]	4.7L		0:35.69	+1
		Kyle Wilson-Taylor		1000m	1000m	(0:12.27)				
7	4	HIDDEN SAINT	14	64.9	0:11.42	0:11.95 [7]	5.2L		0:34.82	+4
		James Orman		400m	600m	(0:11.95)				
8	12	ROGER EXPRESS	3	64.4	0:11.32	0:12.22 [6]	6.5L		0:35.57	-2
		Tiffani Brooker		1000m	1000m	(0:12.22)				
9	11	TALANTINO	6	63.4	0:11.48	0:11.94 [9]	6.7L		0:35.58	+2
		Lani Allen		1200m	1200m	(0:11.94)				
10	1	CHICAGO FIELD	5	63.4	0:11.44	0:12.16 [10]	8.5L		0:35.80	-3
		Justin Huxtable		1200m	1000m	(0:12.16)				

Scratched: Master Gee (#5), Berakahquinn (#8), Callywag (#13), Wyatt River (#14), I Am Pearl (#15), Double Oh Seven (#16), Where Ya Bean (#17), Not A Fat Boy (#18), Big Rocas (#19)

Report Created: Wed 18 January 2023 18:11 GMT+ (Note: Timing is based on position data)

Ranking at each section and finish
No data available at this section

NA No data available





Race 4: STROUD HOMES IPSWICH BENCHMARK 65 Handicap - 2210m



18 January 2023 - 15:25

Track Rating: Good 4, Weather: Fine, Rail Position: +10m Entire Course

Section Field		5				Overall 2:16.96 (0:15.64)	2000m 2:01.32 (0:11.24)	1800m 1:50.08 (0:12.07)	1600m 1:38.01 (0:12.07)	1400m 1:25.94 (0:12.51)	1200m 1:13.43 (0:12.52)	1000m 1:00.91 (0:12.46)	Last 600m 0:36.38	
Rank	TAB	B Horse/Jockey	Barrier	Top Speed [km/h]	Fastest Section									Distance Travelled [m]
1	13	CHAYSE 'N' NOAH	5	63.4	0:11.60	2:16.96 [1]	2:00.76 [7]	1:49.16 [7]	1:37.31 [7]	1:25.01 [7]	1:12.88 [6]	1:00.31 [5]	0:35.89	
		Karl Zechner		2000m	2000m	(0:16.20)	(0:11.60)	(0:11.85)	(0:12.30)	(0:12.13)	(0:12.57)	(0:12.41)		
2	3	A DEEL OF HUMOUR	3	64.1	0:11.45	2:17.12 [2]	2:01.38 [3]	1:49.93 [4]	1:37.95 [5]	1:25.71 [5]	1:13.22 [5]	1:00.43 [6]	0:35.98	+10
		Lani Allen		2000m	2000m	(0:15.74)	(0:11.45)	(0:11.98)	(0:12.24)	(0:12.49)	(0:12.79)	(0:12.43)		
3	6	MEMOIRE PARFAIT	14	65.4	0:11.24	2:17.13 [3]	2:01.49 [1]	1:50.25 [1]	1:38.13 [3]	1:26.06 [2]	1:13.60 [1]	1:01.08 [1]	0:36.55	+1
		Brodie Loy		2000m	2000m	(0:15.64)	(0:11.24)	(0:12.12)	(0:12.07)	(0:12.46)	(0:12.52)	(0:12.46)		
4	8	BAY STREET	1	65.4	0:11.32	2:17.40 [4]	2:01.49 [6]	1:50.17 [5]	1:38.26 [4]	1:26.06 [4]	1:13.74 [3]	1:01.04 [3]	0:36.63	+4
		Boris Thornton		2000m	2000m	(0:15.91)	(0:11.32)	(0:11.91)	(0:12.20)	(0:12.32)	(0:12.70)	(0:12.42)		
5	11	SCILAGO	9	62.3	0:11.79	2:17.53 [5]	2:01.23 [9]	1:49.44 [9]	1:37.32 [9]	1:24.91 [9]	1:12.94 [9]	1:00.69 [7]	0:36.78	+10
		Georgina Cartwright		600m	2000m	(0:16.30)	(0:11.79)	(0:12.12)	(0:12.41)	(0:11.97)	(0:12.25)	(0:11.95)		
6	12	SO YOU KNEW	7	63.0	0:11.57	2:17.58 [6]	2:01.67 [5]	1:50.10 [6]	1:38.06 [6]	1:25.79 [6]	1:13.41 [7]	1:00.63 [8]	0:36.23	+10
		Ben Thompson		2000m	2000m	(0:15.91)	(0:11.57)	(0:12.04)	(0:12.27)	(0:12.38)	(0:12.78)	(0:12.40)		
7	10	LIKEABEEL	4	62.8	0:11.84	2:18.05 [7]	2:01.50 [10]	1:49.59 [11]	1:37.54 [10]	1:25.05 [11]	1:13.21 [10]	1:00.82 [11]	0:36.58	+8
		Brendon Newport		2000m	1400m	(0:16.55)	(0:11.91)	(0:12.05)	(0:12.49)	(0:11.84)	(0:12.39)	(0:12.26)		
8	5	THE DRILLER	2	62.5	0:11.70	2:18.06 [8]	2:01.85 [8]	1:50.15 [8]	1:38.17 [8]	1:25.87 [8]	1:13.70 [8]	1:01.04 [9]	0:36.60	+3
		Angela Jones		2000m	2000m	(0:16.21)	(0:11.70)	(0:11.98)	(0:12.30)	(0:12.17)	(0:12.66)	(0:12.42)		
9	7	SOKUDO	12	62.7	0:11.81	2:18.47 [9]	2:01.90 [11]	1:50.09 [10]	1:37.95 [11]	1:25.51 [10]	1:13.63 [11]	1:01.29 [10]	0:37.14	+12
		Nozi Tomizawa		1800m	2000m	(0:16.57)	(0:11.81)	(0:12.14)	(0:12.44)	(0:11.88)	(0:12.34)	(0:12.07)		
10	2	LETS TORQUE A DEEL	10	65.2	0:11.19	2:18.89 [10]	2:03.15 [2]	1:51.96 [2]	1:39.90 [2]	1:27.68 [3]	1:15.09 [4]	1:02.44 [4]	0:37.68	+9
		Yvette Lewis		2000m	2000m	(0:15.74)	(0:11.19)	(0:12.06)	(0:12.22)	(0:12.59)	(0:12.65)	(0:12.50)		

Scratched: Guts 'N' Glory (#1), Thatfridayfeeling (#4), Serenade The Cat (#14)

Report Created: Wed 18 January 2023 18:11 GMT+ (Note: Timing is based on position data)

[] Ranking at each section and finish .:-..- No data available at this section

NA No data available

SCN Saddle cloth number
DNF Did not finish

DNT Did not track





Race 4: STROUD HOMES IPSWICH BENCHMARK 65 Handicap - 2210m



18 January 2023 - 15:25

Track Rating: Good 4, Weather: Fine, Rail Position: +10m Entire Course

Section Field		s				Overall 2:16.96 (0:15.64)	2000m 2:01.32 (0:11.24)	1800m 1:50.08 (0:12.07)	1600m 1:38.01 (0:12.07)	1400m 1:25.94 (0:12.51)	1200m 1:13.43 (0:12.52)	1000m 1:00.91 (0:12.46)	Last 600m 0:36.38	
Rank	TA	B Horse/Jockey	Barrier	Top Speed [km/h]	Fastest Section									Distance Travelled [m]
11	9	TUKI TWELVE	13	66.1	0:11.11	2:19.52 [11]	2:03.69 [4]	1:52.58 [3]	1:40.57 [1]	1:28.50 [1]	1:15.99 [2]	1:03.36 [2]	0:38.62	+11
		James Orman		2000m	2000m	(0:15.83)	(0:11.11)	(0:12.01)	(0:12.07)	(0:12.51)	(0:12.63)	(0:12.53)		

Scratched: Guts 'N' Glory (#1), Thatfridayfeeling (#4), Serenade The Cat (#14)



Page 6/14

No data available



Race 4: STROUD HOMES IPSWICH BENCHMARK 65 Handicap - 2210m



18 January 2023 - 15:25

Track Rating: Good 4, Weather: Fine, Rail Position: +10m Entire Course

Section Field		5				800m 0:48.45 (0:12.07)	600m 0:36.38 (0:11.82)	400m 0:24.56 (0:12.25)	200m 0:12.31 (0:12.31)		Last 600m 0:36.38	
Rank	TAB	B Horse/Jockey	Barrier	Top Speed [km/h]	Fastest Section					Margin		Distance Travelled [m]
1	13	CHAYSE 'N' NOAH	5	63.4	0:11.60	0:47.90 [6]	0:35.89 [5]	0:24.04 [4]	0:12.02 [3]	2:16.96	0:35.89	
		Karl Zechner		2000m	2000m	(0:12.01)	(0:11.85)	(0:12.02)	(0:12.02)			
2	3	A DEEL OF HUMOUR	3	64.1	0:11.45	0:48.00 [7]	0:35.98 [7]	0:23.91 [5]	0:12.01 [5]	0.8L	0:35.98	+10
		Lani Allen		2000m	2000m	(0:12.02)	(0:12.07)	(0:11.90)	(0:12.01)			
3	6	MEMOIRE PARFAIT	14	65.4	0:11.24	0:48.62 [1]	0:36.55 [1]	0:24.73 [1]	0:12.48 [1]	0.9L	0:36.55	+1
		Brodie Loy		2000m	2000m	(0:12.07)	(0:11.82)	(0:12.25)	(0:12.48)			
4	8	BAY STREET	1	65.4	0:11.32	0:48.62 [3]	0:36.63 [3]	0:24.87 [2]	0:12.72 [2]	2.4L	0:36.63	+4
		Boris Thornton		2000m	2000m	(0:11.99)	(0:11.76)	(0:12.15)	(0:12.72)			
5	11	SCILAGO	9	62.3	0:11.79	0:48.74 [4]	0:36.78 [2]	0:24.87 [3]	0:12.51 [4]	3.2L	0:36.78	+10
		Georgina Cartwright		600m	2000m	(0:11.96)	(0:11.91)	(0:12.36)	(0:12.51)			
6	12	SO YOU KNEW	7	63.0	0:11.57	0:48.23 [9]	0:36.23 [9]	0:24.12 [6]	0:12.06 [6]	3.4L	0:36.23	+10
		Ben Thompson		2000m	2000m	(0:12.00)	(0:12.11)	(0:12.06)	(0:12.06)			
7	10	LIKEABEEL	4	62.8	0:11.84	0:48.56 [10]	0:36.58 [10]	0:24.45 [9]	0:12.37 [7]	6.2L	0:36.58	+8
		Brendon Newport		2000m	1400m	(0:11.98)	(0:12.13)	(0:12.08)	(0:12.37)			
8	5	THE DRILLER	2	62.5	0:11.70	0:48.62 [11]	0:36.60 [11]	0:24.48 [10]	0:12.21 [9]	6.3L	0:36.60	+3
		Angela Jones		2000m	2000m	(0:12.02)	(0:12.12)	(0:12.27)	(0:12.21)			
9	7	SOKUDO	12	62.7	0:11.81	0:49.22 [8]	0:37.14 [8]	0:24.90 [7]	0:12.67 [8]	8.6L	0:37.14	+12
		Nozi Tomizawa		1800m	2000m	(0:12.08)	(0:12.24)	(0:12.23)	(0:12.67)			
10	2	LETS TORQUE A DEEL	10	65.2	0:11.19	0:49.94 [5]	0:37.68 [6]	0:25.02 [11]	0:12.57 [10]	10.9L	0:37.68	+9
		Yvette Lewis		2000m	2000m	(0:12.26)	(0:12.66)	(0:12.45)	(0:12.57)			

Scratched: Guts 'N' Glory (#1), Thatfridayfeeling (#4), Serenade The Cat (#14)

Report Created: Wed 18 January 2023 18:11 GMT+ (Note: Timing is based on position data)

[] Ranking at each section and finish .:-..- No data available at this section

NA No data available





Race 4: STROUD HOMES IPSWICH BENCHMARK 65 Handicap - 2210m



18 January 2023 - 15:25

Track Rating: Good 4, Weather: Fine, Rail Position: +10m Entire Course

Section Field		s				800m 0:48.45 (0:12.07)	600m 0:36.38 (0:11.82)	400m 0:24.56 (0:12.25)	200m 0:12.31 (0:12.31)		Last 600m 0:36.38	
Rank	TA	B Horse/Jockey	Barrier	Top Speed [km/h]	Fastest Section					Margin		Distance Travelled [m]
11	9	TUKI TWELVE	13	66.1	0:11.11	0:50.83 [2]	0:38.62 [4]	0:25.93 [8]	0:13.18 [11]	14.4L	0:38.62	+11
		James Orman		2000m	2000m	(0:12.21)	(0:12.69)	(0:12.75)	(0:13.18)			

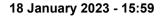
Scratched: Guts 'N' Glory (#1), Thatfridayfeeling (#4), Serenade The Cat (#14)



Page 8/14



Race 5: OPEN EVENING 2 FEBRUARY Class 1 Handicap - 1710m





Track Rating: Good 4, Weather: Fine, Rail Position: +10m Entire Course

Section Field		5				Overall 1:43.97 (0:09.13)	1600m 1:34.84 (0:11.42)	1400m 1:23.42 (0:11.63)	1200m 1:11.79 (0:11.71)	1000m 1:00.08 (0:11.53)	800m 0:48.55 (0:12.13)	600m 0:36.42 (0:12.26)	Last 600m 0:36.42	
Rank	TAB	B Horse/Jockey	Barrier	Top Speed [km/h]	Fastest Section									Distance Travelled [m]
1	8	SIBYLLA	1	63.8	0:09.35	1:43.97 [1]	1:34.62 [4]	1:23.03 [6]	1:11.28 [7]	0:59.43 [7]	0:47.87 [7]	0:35.80 [7]	0:35.80	
		Ryan Maloney		1600m	Overall	(0:09.35)	(0:11.59)	(0:11.75)	(0:11.85)	(0:11.56)	(0:12.07)	(0:12.14)		
2	4	TAPILDOODLEDO	14	65.4	0:09.49	1:44.38 [2]	1:34.89 [6]	1:23.63 [2]	1:12.08 [2]	1:00.31 [4]	0:48.65 [4]	0:36.53 [4]	0:36.53	+4
		Ben Thompson		1600m	Overall	(0:09.49)	(0:11.26)	(0:11.55)	(0:11.77)	(0:11.66)	(0:12.12)	(0:12.15)		
2	1	VYNER	12	63.8	0:09.13	1:44.38 [2]	1:35.25 [1]	1:23.83 [1]	1:12.20 [1]	1:00.45 [3]	0:48.71 [3]	0:36.53 [3]	0:36.53	+1
		Jaden Lloyd		1600m	Overall	(0:09.13)	(0:11.42)	(0:11.63)	(0:11.75)	(0:11.74)	(0:12.18)	(0:12.20)		
4	2	NAUGHTY HARRY	4	63.7	0:09.35	1:44.68 [4]	1:35.33 [2]	1:23.83 [3]	1:12.15 [4]	1:00.28 [5]	0:48.76 [5]	0:36.52 [5]	0:36.52	-3
		Kyle Wilson-Taylor		1600m	Overall	(0:09.35)	(0:11.50)	(0:11.68)	(0:11.87)	(0:11.52)	(0:12.24)	(0:12.07)		
5	12	VANCITY	2	64.6	0:09.84	1:44.86 [5]	1:35.02 [10]	1:23.60 [9]	1:11.83 [10]	1:00.05 [9]	0:48.41 [9]	0:36.25 [9]	0:36.25	-15
		Wanderson D'Avila		1600m	Overall	(0:09.84)	(0:11.42)	(0:11.77)	(0:11.78)	(0:11.64)	(0:12.16)	(0:11.94)		
6	3	MIGHTY WILLIE	3	64.2	0:09.44	1:44.98 [6]	1:35.54 [5]	1:23.97 [5]	1:12.33 [5]	1:00.46 [6]	0:48.75 [6]	0:36.69 [6]	0:36.69	+4
		James Orman		1600m	Overall	(0:09.44)	(0:11.57)	(0:11.64)	(0:11.87)	(0:11.71)	(0:12.06)	(0:12.11)		
7	5	MISHANI MISSILE	6	64.1	0:09.36	1:45.05 [7]	1:35.69 [3]	1:24.16 [4]	1:12.59 [3]	1:01.16 [2]	0:49.55 [2]	0:37.44 [2]	0:37.44	+4
		Samantha Collett		1600m	Overall	(0:09.36)	(0:11.53)	(0:11.57)	(0:11.43)	(0:11.61)	(0:12.11)	(0:12.28)		
8	11	ALPHA JANE	10	64.2	0:09.74	1:45.12 [8]	1:35.38 [8]	1:23.76 [10]	1:12.19 [9]	1:00.26 [10]	0:48.46 [10]	0:36.22 [10]	0:36.22	+6
		Tiffani Brooker		1600m	Overall	(0:09.74)	(0:11.62)	(0:11.57)	(0:11.93)	(0:11.80)	(0:12.24)	(0:11.93)		
9	9	FIGHTING MAD	9	64.3	0:09.77	1:45.45 [9]	1:35.68 [9]	1:24.27 [8]	1:12.61 [8]	1:00.83 [8]	0:49.12 [8]	0:36.95 [8]	0:36.95	+1
		Georgina Cartwright		1600m	Overall	(0:09.77)	(0:11.41)	(0:11.66)	(0:11.78)	(0:11.71)	(0:12.17)	(0:12.13)		
10	6	ZEITAKUNA	5	64.5	0:09.51	1:45.71 [10]	1:36.20 [7]	1:24.56 [7]	1:13.08 [6]	1:01.82 [1]	0:50.29 [1]	0:38.16 [1]	0:38.16	+3
		Angela Jones		1000m	Overall	(0:09.51)	(0:11.64)	(0:11.48)	(0:11.26)	(0:11.53)	(0:12.13)	(0:12.26)		

Scratched: Magic Mikey (#7), Skater (#10), General Wolffe (#13), Slick Heels (#14)

Report Created: Wed 18 January 2023 18:11 GMT+ (Note: Timing is based on position data)

[] Ranking at each section and finish .:-..- No data available at this section

NA No data available

SCN Saddle cloth number
DNF Did not finish

DNF Did not finish Did not track



Page 9/14



Race 5: OPEN EVENING 2 FEBRUARY Class 1 Handicap - 1710m



18 January 2023 - 15:59

Track Rating: Good 4, Weather: Fine, Rail Position: +10m Entire Course

Section Field		5				400m 0:24.16 (0:12.36)	200m 0:11.80 (0:11.80)		Last 600m 0:36.42	
Rank	TAB	B Horse/Jockey	Barrier	Top Speed [km/h]	Fastest Section			Margin		Distance Travelled [m]
1	8	SIBYLLA	1	63.8	0:09.35	0:23.66 [7]	0:11.79 [5]	1:43.97	0:35.80	
		Ryan Maloney		1600m	Overall	(0:11.87)	(0:11.79)			
2	4	TAPILDOODLEDO	14	65.4	0:09.49	0:24.38 [3]	0:12.21 [2]	2.3L	0:36.53	+4
		Ben Thompson		1600m	Overall	(0:12.17)	(0:12.21)			
2	1	VYNER	12	63.8	0:09.13	0:24.33 [4]	0:12.17 [4]	2.3L	0:36.53	+1
		Jaden Lloyd		1600m	Overall	(0:12.16)	(0:12.17)			
4	2	NAUGHTY HARRY	4	63.7	0:09.35	0:24.45 [5]	0:12.28 [6]	4.1L	0:36.52	-3
		Kyle Wilson-Taylor		1600m	Overall	(0:12.17)	(0:12.28)			
5	12	VANCITY	2	64.6	0:09.84	0:24.31 [8]	0:12.38 [8]	5.1L	0:36.25	-15
		Wanderson D'Avila		1600m	Overall	(0:11.93)	(0:12.38)			
6	3	MIGHTY WILLIE	3	64.2	0:09.44	0:24.58 [6]	0:12.72 [1]	5.6L	0:36.69	+4
		James Orman		1600m	Overall	(0:11.86)	(0:12.72)			
7	5	MISHANI MISSILE	6	64.1	0:09.36	0:25.16 [2]	0:12.88 [3]	5.9L	0:37.44	+4
		Samantha Collett		1600m	Overall	(0:12.28)	(0:12.88)			
8	11	ALPHA JANE	10	64.2	0:09.74	0:24.29 [10]	0:12.35 [10]	6.3L	0:36.22	+6
		Tiffani Brooker		1600m	Overall	(0:11.94)	(0:12.35)			
9	9	FIGHTING MAD	9	64.3	0:09.77	0:24.82 [9]	0:12.73 [9]	8.1L	0:36.95	+1
		Georgina Cartwright		1600m	Overall	(0:12.09)	(0:12.73)			
10	6	ZEITAKUNA	5	64.5	0:09.51	0:25.90 [1]	0:13.41 [6]	9.6L	0:38.16	+3
		Angela Jones		1000m	Overall	(0:12.49)	(0:13.41)			

Scratched: Magic Mikey (#7), Skater (#10), General Wolffe (#13), Slick Heels (#14)

Report Created: Wed 18 January 2023 18:11 GMT+ (Note: Timing is based on position data)

[] Ranking at each section and finish

NA No data available at this section
NA No data available

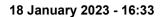
SCN Saddle cloth number
DNF Did not finish
DNT Did not track



Page 10/14



Race 6: WWW.IEEC.COM.AU BENCHMARK 65 Handicap - 1100m





Track Rating: Good 4, Weather: Fine, Rail Position: +10m Entire Course

Section Field		s				Overall 1:03.38 (0:07.99)	1000m 0:55.39 (0:10.35)	800m 0:45.04 (0:10.48)	600m 0:34.56 (0:11.17)	400m 0:23.39 (0:11.61)	200m 0:11.78 (0:11.78)		Last 600m 0:34.56	
Rank	TAB	B Horse/Jockey	Barrier	Top Speed [km/h]	Fastest Section							Margin		Distance Travelled [m]
1	10	CONTROLOCRACY	7	68.7	0:08.15	1:03.38 [1]	0:55.23 [4]	0:44.58 [4]	0:34.00 [4]	0:22.97 [3]	0:11.72 [1]	1:03.38	0:34.00	
		Brodie Loy		800m	Overall	(0:08.15)	(0:10.65)	(0:10.58)	(0:11.03)	(0:11.25)	(0:11.72)			
2	5	INASEC	10	69.0	0:08.57	1:03.61 [2]	0:55.04 [9]	0:44.41 [9]	0:33.87 [8]	0:22.83 [9]	0:11.75 [5]	1.3L	0:33.87	+0
		Angela Jones		1000m	Overall	(0:08.57)	(0:10.63)	(0:10.54)	(0:11.04)	(0:11.08)	(0:11.75)			
3	3	DERRY GROVE	11	72.3	0:08.50	1:03.68 [3]	0:55.18 [6]	0:44.55 [7]	0:34.13 [7]	0:23.33 [5]	0:11.94 [3]	1.7L	0:34.13	+3
		Ben Thompson		800m	Overall	(0:08.50)	(0:10.63)	(0:10.42)	(0:10.80)	(0:11.39)	(0:11.94)			
4	9	MY ODDETTE	1	69.0	0:07.99	1:03.73 [4]	0:55.74 [2]	0:45.23 [3]	0:34.60 [3]	0:23.53 [4]	0:12.00 [6]	1.9L	0:34.60	+1
		Ryan Wiggins		1000m	Overall	(0:07.99)	(0:10.51)	(0:10.63)	(0:11.07)	(0:11.53)	(0:12.00)			
5	11	CAMPAI	5	70.3	0:08.01	1:03.86 [5]	0:55.85 [1]	0:45.45 [2]	0:34.97 [1]	0:23.86 [1]	0:12.26 [2]	2.4L	0:34.97	+0
		Georgina Cartwright		1000m	Overall	(0:08.01)	(0:10.40)	(0:10.48)	(0:11.11)	(0:11.60)	(0:12.26)			
6	2	THE KEWESS	6	69.3	0:08.54	1:03.97 [6]	0:55.43 [8]	0:44.93 [6]	0:34.42 [6]	0:23.44 [6]	0:12.08 [4]	2.9L	0:34.42	+0
		Justin Huxtable		1000m	Overall	(0:08.54)	(0:10.50)	(0:10.51)	(0:10.98)	(0:11.36)	(0:12.08)			
7	8	ROWDASH	9	68.8	0:08.50	1:04.36 [7]	0:55.86 [7]	0:45.22 [8]	0:34.61 [9]	0:23.67 [8]	0:12.21 [9]	5.2L	0:34.61	+2
		Isabella Rabjones		1000m	Overall	(0:08.50)	(0:10.64)	(0:10.61)	(0:10.94)	(0:11.46)	(0:12.21)			
8	4	NERETVA	4	69.8	0:08.37	1:04.57 [8]	0:56.20 [5]	0:45.62 [5]	0:35.12 [5]	0:24.06 [7]	0:12.49 [8]	6.2L	0:35.12	-1
		John Kissick		1000m	Overall	(0:08.37)	(0:10.58)	(0:10.50)	(0:11.06)	(0:11.57)	(0:12.49)			
9	12	TOP BIRD	2	71.9	0:08.08	1:04.66 [9]	0:56.58 [3]	0:46.32 [1]	0:35.84 [1]	0:24.67 [2]	0:12.87 [7]	6.7L	0:35.84	+0
		Lani Allen		1000m	Overall	(0:08.08)	(0:10.26)	(0:10.48)	(0:11.17)	(0:11.80)	(0:12.87)			

Scratched: Brave Enough (#1), Deepour (#6), Don't Diss Around (#7)

Report Created: Wed 18 January 2023 18:11 GMT+ (Note: Timing is based on position data)

[] Ranking at each section and finish .:-..- No data available at this section

No data available

NA





Race 7: THE SHED COMPANY IPSWICH Class 2 Handicap - 1200m



18 January 2023 - 17:11

Track Rating: Good 4, Weather: Fine, Rail Position: +10m Entire Course

Sectio Field 1						Overall 1:09.52 (0:14.04)	1000m 0:55.48 (0:11.15)	800m 0:44.33 (0:11.16)	600m 0:33.17 (0:11.14)	400m 0:22.03 (0:10.85)	200m 0:11.18 (0:11.18)		Last 600m 0:33.17	
Rank	TAB	Horse/Jockey	Barrier	Top Speed [km/h]	Fastest Section							Margin		Distance Travelled [m]
1	3	NED'S GULLY	4	67.5	0:10.85	1:09.52 [1]	0:55.48 [1]	0:44.33 [1]	0:33.17 [1]	0:22.03 [1]	0:11.18 [1]	1:09.52	0:33.17	
		Jaden Lloyd		200m	400m	(0:14.04)	(0:11.15)	(0:11.16)	(0:11.14)	(0:10.85)	(0:11.18)			
2	1	COMRADE ROSA	5	68.0	0:10.88	1:09.94 [2]	0:55.40 [6]	0:44.16 [6]	0:33.02 [6]	0:21.77 [7]	0:10.88 [5]	2.3L	0:33.02	+4
		Ryan Maloney		400m	200m	(0:14.54)	(0:11.24)	(0:11.14)	(0:11.25)	(0:10.89)	(0:10.88)			
3	9	MAXIE TAP	6	65.3	0:11.06	1:10.35 [3]	0:56.15 [2]	0:44.97 [2]	0:33.87 [2]	0:22.72 [2]	0:11.66 [2]	4.6L	0:33.87	+1
		Ben Thompson		800m	400m	(0:14.20)	(0:11.18)	(0:11.10)	(0:11.15)	(0:11.06)	(0:11.66)			
4	7	UNCLE BUD	2	65.4	0:11.02	1:10.51 [4]	0:56.20 [5]	0:45.03 [4]	0:33.87 [4]	0:22.67 [4]	0:11.65 [3]	5.4L	0:33.87	+0
		Boris Thornton		400m	400m	(0:14.31)	(0:11.17)	(0:11.16)	(0:11.20)	(0:11.02)	(0:11.65)			
5	4	DON'T DISS AROUND	7	67.6	0:10.95	1:10.55 [5]	0:56.00 [7]	0:44.63 [8]	0:33.68 [7]	0:22.54 [6]	0:11.52 [6]	5.6L	0:33.68	+6
		Georgina Cartwright		800m	800m	(0:14.55)	(0:11.37)	(0:10.95)	(0:11.14)	(0:11.02)	(0:11.52)			
6	11	ARCARIUS	12	67.1	0:10.94	1:10.60 [6]	0:55.91 [9]	0:44.52 [9]	0:33.40 [9]	0:22.24 [8]	0:11.30 [8]	5.8L	0:33.40	+3
		Brodie Loy		400m	400m	(0:14.69)	(0:11.39)	(0:11.12)	(0:11.16)	(0:10.94)	(0:11.30)			
7	6	RISING FIRE	9	65.9	0:11.08	1:10.67 [7]	0:56.40 [3]	0:45.17 [3]	0:34.09 [3]	0:22.90 [3]	0:11.72 [4]	6.1L	0:34.09	+2
		Justin Huxtable		Overall	800m	(0:14.27)	(0:11.23)	(0:11.08)	(0:11.19)	(0:11.18)	(0:11.72)			
8	2	DUSTY DIAMOND	3	65.5	0:11.12	1:11.14 [8]	0:56.85 [4]	0:45.54 [5]	0:34.42 [5]	0:23.20 [5]	0:11.87 [7]	8.9L	0:34.42	+3
		Angela Jones		800m	800m	(0:14.29)	(0:11.31)	(0:11.12)	(0:11.22)	(0:11.33)	(0:11.87)			
9	5	EMALEAH	1	66.0	0:11.17	1:12.19 [9]	0:57.57 [8]	0:46.25 [7]	0:35.08 [8]	0:23.80 [9]	0:12.39 [9]	14.9L	0:35.08	-1
		Michael Cahill		800m	800m	(0:14.62)	(0:11.32)	(0:11.17)	(0:11.28)	(0:11.41)	(0:12.39)			

Scratched: Boodua Romance (#8), Centre Bounce (#10), Jet Esprit (#12)

Report Created: Wed 18 January 2023 18:11 GMT+ (Note: Timing is based on position data)

[] Ranking at each section and finish No data available at this section

No data available

NA

SCN Saddle cloth number DNF Did not finish Did not track

DNT



Ipswich QLD Professional Race 8: THE BARN FAMILY RESTAURANT BENCHMARK 68 Handicap - 1350m



18 January 2023 - 17:49

Track Rating: Good 4, Weather: Fine, Rail Position: +10m Entire Course

Section Field						Overall 1:19.50 (0:11.22)	1200m 1:08.28 (0:10.88)	1000m 0:57.40 (0:11.41)	800m 0:45.99 (0:11.57)	600m 0:34.42 (0:11.41)	400m 0:23.01 (0:11.31)	Last 600m 0:34.42	
Rank	TAB	Horse/Jockey	Barrier	Top Speed [km/h]	Fastest Section								Distance Travelled [m]
1	12	MISS BALTIMORE	13	68.1	0:10.82	1:19.50 [1]	1:08.22 [2]	0:57.40 [1]	0:45.99 [1]	0:34.42 [1]	0:23.01 [1]	0:34.42	
		Angela Jones		1200m	1200m	(0:11.28)	(0:10.82)	(0:11.41)	(0:11.57)	(0:11.41)	(0:11.31)		
2	7	AIN'T SHE LOVELY	3	66.2	0:11.05	1:20.26 [2]	1:09.04 [1]	0:57.99 [2]	0:46.59 [4]	0:34.99 [5]	0:23.59 [4]	0:34.99	+0
		Lani Allen		1200m	1200m	(0:11.22)	(0:11.05)	(0:11.40)	(0:11.60)	(0:11.40)	(0:11.36)		
3	5	DE MANARA	4	65.7	0:11.14	1:20.28 [3]	1:08.81 [5]	0:57.67 [6]	0:46.32 [6]	0:34.79 [7]	0:23.40 [6]	0:34.79	+0
		Jim Byrne		1200m	1200m	(0:11.47)	(0:11.14)	(0:11.35)	(0:11.53)	(0:11.39)	(0:11.35)		
4	9	ALERT AND READY	15	67.6	0:10.94	1:20.50 [4]	1:08.56 [9]	0:57.62 [8]	0:46.35 [8]	0:34.79 [8]	0:23.41 [8]	0:34.79	+4
		Kyle Wilson-Taylor		1200m	1200m	(0:11.94)	(0:10.94)	(0:11.27)	(0:11.56)	(0:11.38)	(0:11.45)		
5	10	DARING BELLE	6	65.4	0:11.12	1:20.55 [5]	1:09.20 [3]	0:58.08 [5]	0:46.82 [5]	0:35.35 [4]	0:23.95 [3]	0:35.35	+6
		Wendy Peel		1200m	1200m	(0:11.35)	(0:11.12)	(0:11.26)	(0:11.47)	(0:11.40)	(0:11.70)		
6	2	SPOKESMAN	10	66.0	0:10.94	1:20.68 [6]	1:09.16 [6]	0:58.22 [4]	0:47.03 [3]	0:35.55 [2]	0:24.18 [2]	0:35.55	+6
		James Orman		1200m	1200m	(0:11.52)	(0:10.94)	(0:11.19)	(0:11.48)	(0:11.37)	(0:11.75)		
7	4	SEACOLE	5	66.4	0:11.10	1:20.70 [7]	1:09.34 [4]	0:58.24 [3]	0:47.09 [2]	0:35.53 [3]	0:24.00 [5]	0:35.53	+2
		Ryan Maloney		1200m	1200m	(0:11.36)	(0:11.10)	(0:11.15)	(0:11.56)	(0:11.53)	(0:11.66)		
8	6	SAINT MARTIN	14	65.4	0:11.08	1:21.25 [8]	1:09.40 [8]	0:58.22 [9]	0:47.14 [7]	0:35.78 [6]	0:24.23 [7]	0:35.78	+5
		Stephanie Thornton		1000m	1000m	(0:11.85)	(0:11.18)	(0:11.08)	(0:11.36)	(0:11.55)	(0:11.83)		
9	3	AMERICANA MAGIC	1	65.6	0:11.24	1:21.59 [9]	1:10.00 [7]	0:58.76 [7]	0:47.35 [9]	0:35.68 [9]	0:24.08 [9]	0:35.68	+7
		Chris Meehan		1200m	1200m	(0:11.59)	(0:11.24)	(0:11.41)	(0:11.67)	(0:11.60)	(0:11.68)		

Scratched: Stormy Rock (#1), Merseyside (#8), Patton (#11), Sir Piccolo (#13), Okalani (#14), Master Red (#15)

Report Created: Wed 18 January 2023 18:11 GMT+ (Note: Timing is based on position data)

[] Ranking at each section and finish .:-..- No data available at this section

NA No data available





Race 8: THE BARN FAMILY RESTAURANT BENCHMARK 68 Handicap - 1350m



18 January 2023 - 17:49

Track Rating: Good 4, Weather: Fine, Rail Position: +10m Entire Course

Section Field		S				200m 0:11.70 (0:11.70)					
Rank	TAE	3 Horse/Jockey	Barrier	Top Speed [km/h]	Fastest Section		Margin				Distance Travelled [m]
1	12	MISS BALTIMORE	13	68.1	0:10.82	0:11.70 [1]	1:19.50			0:34.42	
		Angela Jones		1200m	1200m	(0:11.70)					
2	7	AIN'T SHE LOVELY	3	66.2	0:11.05	0:12.23 [2]	4.3L			0:34.99	+0
		Lani Allen		1200m	1200m	(0:12.23)					
3	5	DE MANARA	4	65.7	0:11.14	0:12.05 [3]	4.4L			0:34.79	+0
		Jim Byrne		1200m	1200m	(0:12.05)					
4	9	ALERT AND READY	15	67.6	0:10.94	0:11.96 [7]	5.7L			0:34.79	+4
		Kyle Wilson-Taylor		1200m	1200m	(0:11.96)					
5	10	DARING BELLE	6	65.4	0:11.12	0:12.25 [5]	5.9L			0:35.35	+6
		Wendy Peel		1200m	1200m	(0:12.25)					
6	2	SPOKESMAN	10	66.0	0:10.94	0:12.43 [4]	6.7L			0:35.55	+6
		James Orman		1200m	1200m	(0:12.43)					
7	4	SEACOLE	5	66.4	0:11.10	0:12.34 [6]	6.8L			0:35.53	+2
		Ryan Maloney		1200m	1200m	(0:12.34)					
8	6	SAINT MARTIN	14	65.4	0:11.08	0:12.40 [8]	9.8L			0:35.78	+5
		Stephanie Thornton		1000m	1000m	(0:12.40)					
9	3	AMERICANA MAGIC	1	65.6	0:11.24	0:12.40 [9]	11.8L			0:35.68	+7
		Chris Meehan		1200m	1200m	(0:12.40)					

Scratched: Stormy Rock (#1), Merseyside (#8), Patton (#11), Sir Piccolo (#13), Okalani (#14), Master Red (#15)

Report Created: Wed 18 January 2023 18:11 GMT+ (Note: Timing is based on position data)

[] Ranking at each section and finish

NA

No data available at this section
No data available

