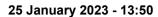


## Race 3: CASCADE QTIS Three-Year-Old Maiden Plate - 1200m





Track Rating: Soft 6, Weather: Fine, Rail Position: +8.5 metres Entire Course.

Section Field		5				Overall 1:10.66 (0:13.31)	1000m 0:57.35 (0:11.09)	800m 0:46.26 (0:11.72)	600m 0:34.54 (0:11.62)	400m 0:22.92 (0:11.29)	200m 0:11.63 (0:11.63)		Last 600m 0:34.54	
Rank	TAB	B Horse/Jockey	Barrier	Top Speed [km/h]	Fastest Section							Margin		Distance Travelled [m]
1	8	APRIL IN AUGUSTA	3	68.0	0:10.99	1:10.66 [1]	0:57.25 [2]	0:46.26 [1]	0:34.52 [1]	0:22.92 [1]	0:11.63 [1]	1:10.66	0:34.52	
		Larry Cassidy		1000m	1000m	(0:13.41)	(0:10.99)	(0:11.74)	(0:11.60)	(0:11.29)	(0:11.63)			
2	2	BETTER BE NORDY	7	68.6	0:11.10	1:10.88 [2]	0:57.19 [6]	0:46.09 [4]	0:34.50 [4]	0:22.94 [4]	0:11.66 [3]	1.33L	0:34.50	-2
		Ben Thompson		1000m	1000m	(0:13.69)	(0:11.10)	(0:11.59)	(0:11.56)	(0:11.28)	(0:11.66)			
3	3	BIG SKY COUNTRY	8	68.0	0:11.09	1:10.92 [3]	0:57.61 [1]	0:46.52 [2]	0:34.80 [2]	0:22.97 [5]	0:11.70 [4]	1.54L	0:34.80	+7
		Ryan Maloney		1000m	1000m	(0:13.31)	(0:11.09)	(0:11.72)	(0:11.83)	(0:11.27)	(0:11.70)			
4	12	YASMEEN	12	68.0	0:11.16	1:10.98 [4]	0:56.88 [9]	0:45.72 [9]	0:34.17 [9]	0:22.64 [9]	0:11.32 [8]	1.96L	0:34.17	+3
		Samantha Collett		1000m	1000m	(0:14.10)	(0:11.16)	(0:11.55)	(0:11.53)	(0:11.32)	(0:11.32)			
5	11	PUREZZA	4	67.0	0:11.19	1:11.03 [5]	0:57.36 [5]	0:46.17 [5]	0:34.62 [5]	0:23.08 [2]	0:11.83 [2]	2.24L	0:34.62	+2
		Georgina Cartwright		1000m	1000m	(0:13.67)	(0:11.19)	(0:11.55)	(0:11.54)	(0:11.25)	(0:11.83)			
6	1	BEAN GROOVY	10	67.9	0:11.11	1:11.31 [6]	0:57.42 [8]	0:46.31 [7]	0:34.70 [8]	0:23.17 [6]	0:11.89 [6]	3.87L	0:34.70	+5
		Kyle Wilson-Taylor		1000m	1000m	(0:13.89)	(0:11.11)	(0:11.61)	(0:11.53)	(0:11.28)	(0:11.89)			
7	6	RUSSIAN SUB	11	67.5	0:11.31	1:11.38 [7]	0:57.69 [7]	0:46.38 [8]	0:34.88 [6]	0:23.19 [8]	0:11.78 [9]	4.26L	0:34.88	+7
		Nathan Evans		1000m	1000m	(0:13.69)	(0:11.31)	(0:11.50)	(0:11.69)	(0:11.41)	(0:11.78)			
8	5	FIT AND PROPER	6	66.6	0:11.22	1:11.49 [8]	0:57.84 [4]	0:46.48 [6]	0:34.84 [7]	0:23.18 [7]	0:11.96 [7]	4.98L	0:34.84	+7
		Boris Thornton		400m	400m	(0:13.65)	(0:11.36)	(0:11.64)	(0:11.66)	(0:11.22)	(0:11.96)			
9	14	PHOSPHER BRONZE	9	66.6	0:11.27	1:11.71 [9]	0:58.21 [3]	0:46.94 [3]	0:35.33 [3]	0:23.76 [3]	0:12.28 [5]	6.29L	0:35.33	+7
		James Orman		400m	1000m	(0:13.50)	(0:11.27)	(0:11.61)	(0:11.57)	(0:11.48)	(0:12.28)			
10	7	WYATT RIVER	1	66.3	0:11.34	1:12.52 [10]	0:58.36 [10]	0:47.02 [10]	0:35.43 [10]	0:23.72 [10]	0:12.21 [10]	11L	0:35.43	+1
		Stephanie Thornton		1000m	1000m	(0:14.16)	(0:11.34)	(0:11.59)	(0:11.71)	(0:11.51)	(0:12.21)			

Scratched: Cranky Harry (#4), Heroic Miss (#9), Lisaili (#10), Belle Of The Bayou (#13)

Report Created: Wed 25 January 2023 14:03 GMT+ (Note: Timing is based on position data)

[] Ranking at each section and finish .:-..- No data available at this section

NA No data available

SCN Saddle cloth number
DNF Did not finish

**DNT** Did not track



Page 1/11



Horse/Jockey Name	April In Augusta
Final Rank	1
Fastest Section Time (Section)	0:10.99 (1000m)
Top Speed [km/h] (Section)	68.0 (1000m)
Race State	Finished





Race 3: CASCADE QTIS Three-Year-Old Maiden Plate - 1200m

25 January 2023 - 13:50

BRISBANE RACING CLUB

Track Rating: Soft 6, Weather: Fine, Rail Position: +8.5 metres

									Entire Course			
Section	Overall	1000m	800m	600m	400m	200m						
Section Times	1:10.66 [1] (0:13.41)	0:57.25 [2] (0:10.99)	0:46.26 [1] (0:11.74)	0:34.52 [1] (0:11.60)	0:22.92 [1] (0:11.29)	0:11.63 [1] (0:11.63)						
Average Speed [km/h]	53.7	65.2	61.9	62.2	63.7	61.9						
Top Speed [km/h]	67.7	68.0	63.4	64.2	65.8	65.2						
Avg. Dist. to Rail [m]	1.5	1.6	1.9	0.7	0.6	1.0						
Avg. Stride Freq. [Hz]	2.4	2.4	2.4	2.4	2.4	2.4						
Avg. Stride Length [m]	6.3	7.5	7.1	7.2	7.2	7.1						
0 3 6 53.7 9 12 15	900m	65.		700m	61.9 600m	500m	62.2 400m	300m	63.7 200m	100m	61.9 Om	80 60 8peed [km
2.5 - 2.4 2.4 2.4 2.4 2.4 2.4 2.4 2.4 2.4 2.4		7	.5		7.1		7.2		7.2		7.1	Avg. Stride Length

Avg. Stride Fr 0 1000m 900m 800m 700m 600m 500m 400m 300m 200m 100m 0m

Report Created: Wed 25 January 2023 14:03 GMT+10

Ranking at each section and finish []

No data available at this section -:----

No data available NA





Horse/Jockey Name	Better Be Nordy					
Final Rank	2					
Fastest Section Time (Section)	0:11.10 (1000m)					
Top Speed [km/h] (Section)	68.6 (1000m)					
Race State	Finished					



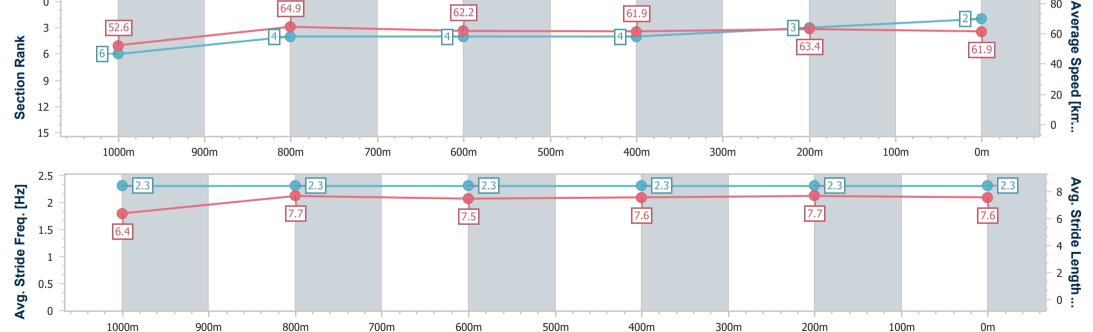


Race 3: CASCADE QTIS Three-Year-Old Maiden Plate - 1200m

25 January 2023 - 13:50

Track Rating: Soft 6, Weather: Fine, Rail Position: +8.5 metres
Entire Course.

Section	Overall	1000m	800m	600m	400m	200m			
Section Times	1:10.88 [2] (0:13.69)	0:57.19 [6] (0:11.10)	0:46.09 [4] (0:11.59)	0:34.50 [4] (0:11.56)	0:22.94 [4] (0:11.28)	0:11.66 [3] (0:11.66)			
verage Speed [km/h]	52.6	64.9	62.2	61.9	63.4	61.9			
Top Speed [km/h]	68.0	68.6	63.1	63.3	65.4	64.7			
Avg. Dist. to Rail [m]	4.0	0.6	0.2	0.9	1.9	0.6			
Avg. Stride Freq. [Hz]	2.3	2.3	2.3	2.3	2.3	2.3			
vg. Stride Length [m]	6.4	7.7	7.5	7.6	7.7	7.6			



Report Created: Wed 25 January 2023 14:03 GMT+10

[] Ranking at each section and finish

-:--- No data available at this section

NA No data available



Page 3/11



Horse/Jockey Name	Big Sky Country				
Final Rank	3				
Fastest Section Time (Section)	0:11.09 (1000m)				
Top Speed [km/h] (Section)	68.0 (1000m)				
Race State	Finished				



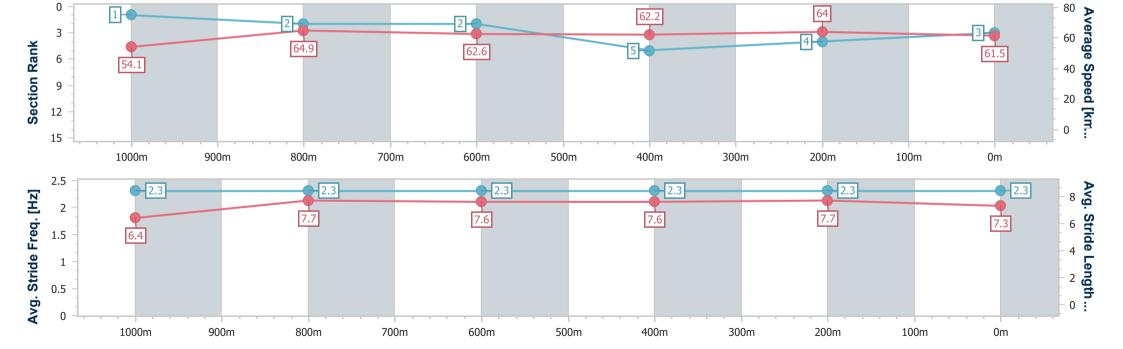
Race 3: CASCADE QTIS Three-Year-Old Maiden Plate - 1200m

25 January 2023 - 13:50

BRISBANE RACING CLUB

Track Rating: Soft 6, Weather: Fine, Rail Position: +8.5 metres
Entire Course.

Section	Overall	1000m	800m	600m	400m	200m
Section Times	1:10.92 [3] (0:13.31)	0:57.61 [1] (0:11.09)	0:46.52 [2] (0:11.72)	0:34.80 [2] (0:11.83)	0:22.97 [5] (0:11.27)	0:11.70 [4] (0:11.70)
Average Speed [km/h]	54.1	64.9	62.6	62.2	64.0	61.5
Top Speed [km/h]	67.7	68.0	63.8	63.1	65.5	64.4
Avg. Dist. to Rail [m]	3.2	0.3	3.9	4.1	0.8	4.4
Avg. Stride Freq. [Hz]	2.3	2.3	2.3	2.3	2.3	2.3
Avg. Stride Length [m]	6.4	7.7	7.6	7.6	7.7	7.3



Report Created: Wed 25 January 2023 14:03 GMT+10

[] Ranking at each section and finish

-:--- No data available at this section

NA No data available



Page 4/11



Horse/Jockey Name	Yasmeen				
Final Rank	4				
Fastest Section Time (Section)	0:11.16 (1000m)				
Top Speed [km/h] (Section)	68.0 (1000m)				
Race State	Finished				



Race 3: CASCADE QTIS Three-Year-Old Maiden Plate - 1200m

25 January 2023 - 13:50

BRISBANE RACING CLUB

Track Rating: Soft 6, Weather: Fine, Rail Position: +8.5 metres
Entire Course.

										Entire Course.			
S	Section	Overall	1000m	800m	600m	400m	200m						
Sect	ion Times	1:10.98 [4] (0:14.10)	0:56.88 [9] (0:11.16)	0:45.72 [9] (0:11.55)	0:34.17 [9] (0:11.53)	0:22.64 [9] (0:11.32)	0:11.32 [8] (0:11.32)						
Average	Speed [km/h]	51.0	64.8	62.9	62.8	63.6	63.5						
Top S	peed [km/h]	67.0	68.0	63.9	63.9	65.2	65.2						
Avg. Di	st. to Rail [m]	5.4	1.5	1.7	1.0	1.6	4.7						
Avg. Str	ide Freq. [Hz]	2.3	2.3	2.3	2.2	2.3	2.4						
Avg. Stri	ide Length [m]	6.2	7.7	7.7	7.8	7.6	7.6						
0 - 3 3 - 4 6 - 4 12 - 4 15 - 4	9		9	.8		9		9		63.6		63.5	- 80 ) - 60 g - 40 C
	1000m	900m	800	)m	700m	600m	500m	400m	300m	200m	100m	0m	
2.5 - 1.5 - 1.5 - 0.5 -	6.2		7	.7 .7		7.7		2.2		7.6		7.6	8 6 6 Length 2 2 2 - 0
0 -													

500m

400m

300m

200m

Report Created: Wed 25 January 2023 14:03 GMT+10

900m

800m

700m

600m

[] Ranking at each section and finish

-:--- No data available at this section

1000m

NA No data available



0m



Horse/Jockey Name	Purezza	
Final Rank	5	
Fastest Section Time (Section)	0:11.19 (1000m)	
Top Speed [km/h] (Section)	67.0 (1000m)	
Paca State	Finished	



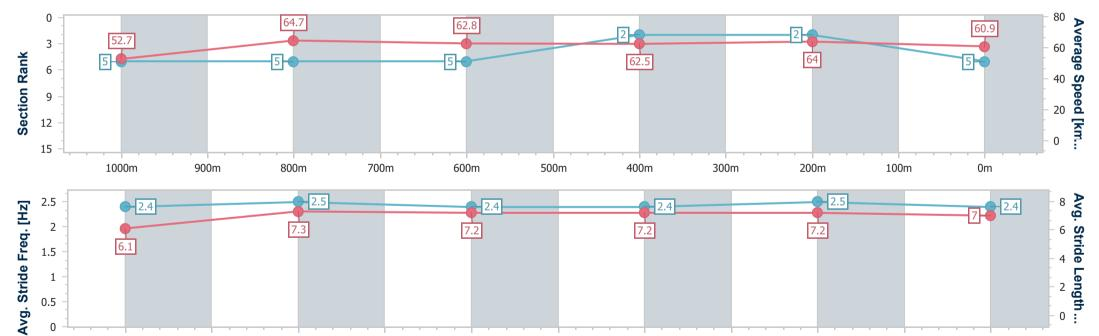
Race 3: CASCADE QTIS Three-Year-Old Maiden Plate - 1200m

25 January 2023 - 13:50

BRISBANE RACING CLUB

Track Rating: Soft 6, Weather: Fine, Rail Position: +8.5 metres Entire Course.

Section	Overall	1000m	800m	600m	400m	200m
Section Times	1:11.03 [5] (0:13.67)	0:57.36 [5] (0:11.19)	0:46.17 [5] (0:11.55)	0:34.62 [5] (0:11.54)	0:23.08 [2] (0:11.25)	0:11.83 [2] (0:11.83)
Average Speed [km/h]	52.7	64.7	62.8	62.5	64.0	60.9
Top Speed [km/h]	66.6	67.0	64.6	64.3	65.7	63.3
Avg. Dist. to Rail [m]	3.3	1.9	1.2	0.5	0.6	0.8
Avg. Stride Freq. [Hz]	2.4	2.5	2.4	2.4	2.5	2.4
Avg. Stride Length [m]	6.1	7.3	7.2	7.2	7.2	7.0



500m

400m

300m

200m

Report Created: Wed 25 January 2023 14:03 GMT+10

900m

800m

700m

600m

Ranking at each section and finish []

No data available at this section -0----

1000m

No data available NA

0



0m

100m

Page 6/11



Horse/Jockey Name	Bean Groovy				
Final Rank	6				
Fastest Section Time (Section)	0:11.11 (1000m)				
Top Speed [km/h] (Section)	67.9 (1000m)				
Pace State	Finished				



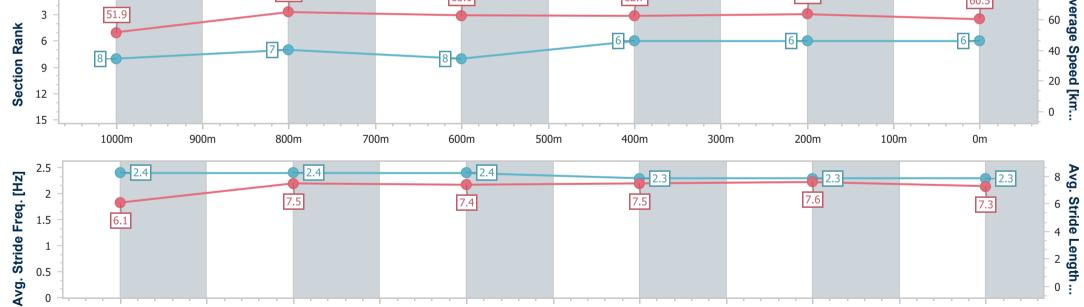
Race 3: CASCADE QTIS Three-Year-Old Maiden Plate - 1200m

25 January 2023 - 13:50

BRISBANE RACING CLUB

Track Rating: Soft 6, Weather: Fine, Rail Position: +8.5 metres Entire Course.

Section         Overall         1000m         800m         600m         400m         200m           Section Times         1:11.31 [6] (0:13.89)         0:57.42 [8] (0:11.61)         0:34.70 [8] (0:11.53)         0:23.17 [6] (0:11.89 [6] (0:11.89)           Average Speed [km/h]         51.9         65.2         63.1         62.7         63.8         60.5           Top Speed [km/h]         65.4         67.9         64.2         64.6         65.3         63.8           Avg. Dist. to Rail [m]         4.2         1.0         3.7         1.1         0.5         0.4           Avg. Stride Freq. [Hz]         2.4         2.4         2.3         2.3         2.3
(0:13.89) (0:11.11) (0:11.61) (0:11.53) (0:11.28) (0:11.89)  Average Speed [km/h] 51.9 65.2 63.1 62.7 63.8 60.5  Top Speed [km/h] 65.4 67.9 64.2 64.6 65.3 63.8  Avg. Dist. to Rail [m] 4.2 1.0 3.7 1.1 0.5 0.4
Top Speed [km/h] 65.4 67.9 64.2 64.6 65.3 63.8  Avg. Dist. to Rail [m] 4.2 1.0 3.7 1.1 0.5 0.4
Avg. Dist. to Rail [m] 4.2 1.0 3.7 1.1 0.5 0.4
Avg. Stride Freq. [Hz] 2.4 2.4 2.4 2.3 2.3 2.3
Avg. Stride Length [m] 6.1 7.5 7.4 7.5 7.6 7.3



500m

400m

300m

200m

Report Created: Wed 25 January 2023 14:03 GMT+10

900m

800m

700m

600m

Ranking at each section and finish []

No data available at this section -0----

1000m

No data available NA

0



0m



Horse/Jockey Name	Russian Sub
Final Rank	7
Fastest Section Time (Section)	0:11.31 (1000m)
Top Speed [km/h] (Section)	67.5 (1000m)
Pace State	Finished



BRC

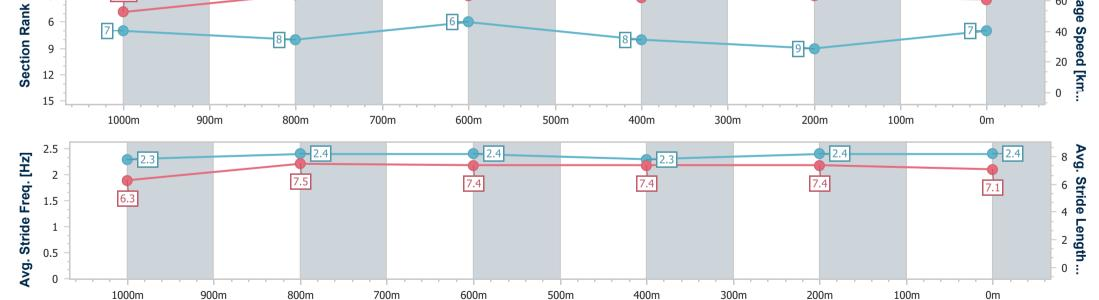
Race 3: CASCADE QTIS Three-Year-Old Maiden Plate - 1200m

25 January 2023 - 13:50

BRISBANE RACING CLUB

Track Rating: Soft 6, Weather: Fine, Rail Position: +8.5 metres
Entire Course.

Section	Overall	1000m	800m	600m	400m	200m				
Section Times	1:11.38 [7] (0:13.69)	0:57.69 [7] (0:11.31)	0:46.38 [8] (0:11.50)	0:34.88 [6] (0:11.69)	0:23.19 [8] (0:11.41)	0:11.78 [9] (0:11.78)				
Average Speed [km/h]	52.7	64.2	63.5	62.4	63.4	61.1				
Top Speed [km/h]	67.0	67.5	64.3	64.1	64.9	63.7				
Avg. Dist. to Rail [m]	6.1	2.7	3.0	2.5	3.1	6.5				
Avg. Stride Freq. [Hz]	2.3	2.4	2.4	2.3	2.4	2.4				
Avg. Stride Length [m]	6.3	7.5	7.4	7.4	7.4	7.1				



Report Created: Wed 25 January 2023 14:03 GMT+10

[] Ranking at each section and finish

-:--- No data available at this section

NA No data available



Page 8/11



Horse/Jockey Name	Fit And Proper
Final Rank	8
Fastest Section Time (Section)	0:11.22 (400m)
Top Speed [km/h] (Section)	66.6 (400m)
Paca State	Finished

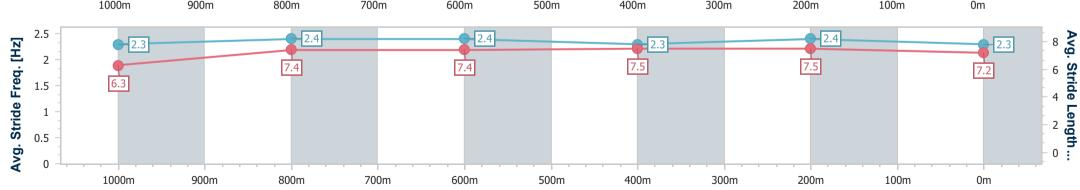


Race 3: CASCADE QTIS Three-Year-Old Maiden Plate - 1200m

25 January 2023 - 13:50

BRISBANE RACING CLUB

Track Rating: Soft 6, Weather: Fine, Rail Position: +8.5 metres



Report Created: Wed 25 January 2023 14:03 GMT+10

[] Ranking at each section and finish

-:--- No data available at this section

NA No data available



Page 9/11



Horse/Jockey Name	Phospher Bronze
Final Rank	9
Fastest Section Time (Section)	0:11.27 (1000m)
Top Speed [km/h] (Section)	66.6 (400m)
Race State	Finished



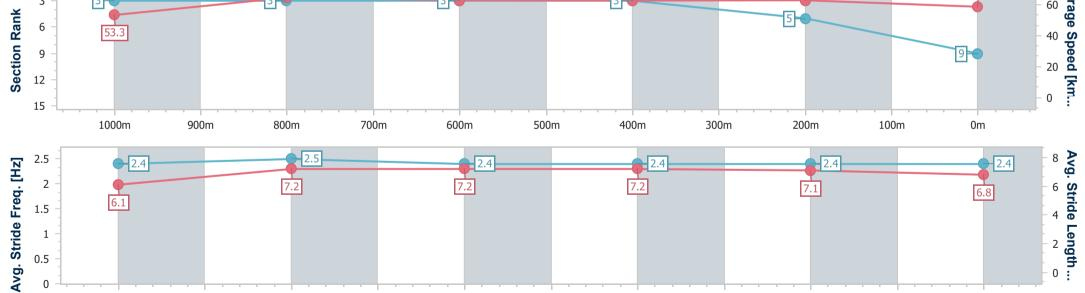
Race 3: CASCADE QTIS Three-Year-Old Maiden Plate - 1200m

25 January 2023 - 13:50

BRISBANE RACING CLUB

Track Rating: Soft 6, Weather: Fine, Rail Position: +8.5 metres Entire Course.

Section         Overall         1000m         800m         600m         400m         200m           Section Times         1:11.71 [9] (0:13.50)         0:58.21 [3] (0:11.61)         0:35.33 [3] (0:11.57)         0:23.76 [3] (0:12.28 [5] (0:12.28)           Average Speed [km/h]         53.3         64.6         62.9         62.7         62.9         58.7           Top Speed [km/h]         66.2         65.7         63.8         64.7         66.6         61.6           Avg. Dist. to Rail [m]         5.6         3.2         2.8         1.8         2.2         3.8           Avg. Stride Freq. [Hz]         2.4         2.5         2.4         2.4         2.4         2.4           Avg. Stride Length [m]         6.1         7.2         7.2         7.2         7.1         6.8												
(0:13.50) (0:11.27) (0:11.61) (0:11.57) (0:11.48) (0:12.28)  Average Speed [km/h] 53.3 64.6 62.9 62.7 62.9 58.7  Top Speed [km/h] 66.2 65.7 63.8 64.7 66.6 61.6  Avg. Dist. to Rail [m] 5.6 3.2 2.8 1.8 2.2 3.8  Avg. Stride Freq. [Hz] 2.4 2.5 2.4 2.4 2.4 2.4 2.4	Section	Overall	1000m	800m	600m	400m	200m					
Top Speed [km/h]       66.2       65.7       63.8       64.7       66.6       61.6         Avg. Dist. to Rail [m]       5.6       3.2       2.8       1.8       2.2       3.8         Avg. Stride Freq. [Hz]       2.4       2.5       2.4       2.4       2.4       2.4	Section Times											
Avg. Dist. to Rail [m]       5.6       3.2       2.8       1.8       2.2       3.8         Avg. Stride Freq. [Hz]       2.4       2.5       2.4       2.4       2.4       2.4	Average Speed [km/h]	53.3	64.6	62.9	62.7	62.9	58.7					
Avg. Stride Freq. [Hz] 2.4 2.5 2.4 2.4 2.4 2.4 2.4	Top Speed [km/h]	66.2	65.7	63.8	64.7	66.6	61.6					
	Avg. Dist. to Rail [m]	5.6	3.2	2.8	1.8	2.2	3.8					
Avg. Stride Length [m] 6.1 7.2 7.2 7.1 6.8	Avg. Stride Freq. [Hz]	2.4	2.5	2.4	2.4	2.4	2.4					
	Avg. Stride Length [m]	6.1	7.2	7.2	7.2	7.1	6.8					
	3 - 3		64.	.6		62.9		62.7		62.9	58.7	



500m

400m

300m

200m

Report Created: Wed 25 January 2023 14:03 GMT+10

900m

800m

700m

600m

Ranking at each section and finish []

No data available at this section -0----

1000m

No data available NA

0



0m

Page 10/11



Horse/Jockey Name	Wyatt River
Final Rank	10
Fastest Section Time (Section)	0:11.34 (1000m)
Top Speed [km/h] (Section)	66.3 (1000m)
Race State	Finished



Race 3: CASCADE QTIS Three-Year-Old Maiden Plate - 1200m

25 January 2023 - 13:50

BRISBANE RACING CLUB

Track Rating: Soft 6, Weather: Fine, Rail Position: +8.5 metres
Entire Course.

Section Section Times	Overall 1:12.52 [10]	1000m 0:58.36 [10]	800m 0:47.02 [10]	600m 0:35.43 [10]	400m 0:23.72 [10]	200m 0:12.21 [10]						
	(0:14.16)	(0:11.34)	(0:11.59)	(0:11.71)	(0:11.51)	(0:12.21)						
Average Speed [km/		63.3	62.4	61.9	62.6	58.9						
Top Speed [km/h]		66.3	63.6	63.7	63.7	62.1						
Avg. Dist. to Rail [n		0.8	1.0	1.1	1.0	0.8						
Avg. Stride Freq. [H	_	2.3	2.3	2.3	2.3	2.2						
Avg. Stride Length [	m] 6.3	7.7	7.7	7.6	7.7	7.4						
Section Rank 3 - 50.9 4 - 12 - 15 - 15 - 15 - 15 - 15 - 15 - 15		10			10		10		62.6		58.9	80 Average Speed [km
1000	)m 900m	800	)m	700m	600m	500m	400m	300m	200m	100m	0m	
2.5 <b>Lide Freq.</b> (Hz) 0.5 0.5 0.5 0.5 0.5 0.5 0.5 0.5 0.5 0.5	2.3	7	2.3		7.7		7.6		7.7		7.4	Avg. Stride Length

500m

600m

400m

300m

200m

Report Created: Wed 25 January 2023 14:03 GMT+10

900m

800m

700m

[] Ranking at each section and finish

-:--- No data available at this section

1000m

NA No data available



0m