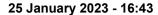


Race 8: SOUTHS SPORTS CLUB Class 5 Handicap - 1350m





Track Rating: Good 4, Weather: Fine, Rail Position: +8.5 metres Entire Course.

Section Field						Overall 1:19.75 (0:11.42)	1200m 1:08.33 (0:10.56)	1000m 0:57.77 (0:11.23)	800m 0:46.54 (0:11.95)	600m 0:34.59 (0:11.69)	400m 0:22.90 (0:11.24)	Last 600m 0:34.59	
Rank	TAB	Horse/Jockey	Barrier	Top Speed [km/h]	Fastest Section								Distance Travelled [m]
1	12	MISS BALTIMORE	9	70.2	0:10.55	1:19.75 [1]	1:08.27 [2]	0:57.72 [2]	0:46.54 [1]	0:34.59 [1]	0:22.90 [1]	0:34.59	
		Angela Jones		1200m	1200m	(0:11.48)	(0:10.55)	(0:11.18)	(0:11.95)	(0:11.69)	(0:11.24)		
2	4	MAGIC CONQUEROR	3	68.5	0:10.74	1:20.00 [2]	1:08.58 [1]	0:57.84 [3]	0:46.53 [3]	0:34.59 [3]	0:22.91 [3]	0:34.59	-1
		Larry Cassidy		1200m	1200m	(0:11.42)	(0:10.74)	(0:11.31)	(0:11.94)	(0:11.68)	(0:11.30)		
3	11	MERIMEE	6	67.5	0:10.85	1:20.00 [3]	1:08.19 [7]	0:57.34 [7]	0:46.02 [7]	0:34.11 [7]	0:22.49 [7]	0:34.11	-2
		Jim Byrne		1200m	1200m	(0:11.81)	(0:10.85)	(0:11.32)	(0:11.91)	(0:11.62)	(0:11.13)		
4	1	VENTURA OCEAN	11	69.6	0:10.45	1:20.14 [4]	1:08.61 [4]	0:58.16 [1]	0:46.79 [2]	0:34.80 [2]	0:23.14 [2]	0:34.80	+2
		Andrew Mallyon		1200m	1200m	(0:11.53)	(0:10.45)	(0:11.37)	(0:11.99)	(0:11.66)	(0:11.30)		
5	8	CAPRI OF TUFFY	5	68.0	0:10.92	1:20.18 [5]	1:08.56 [5]	0:57.64 [6]	0:46.31 [6]	0:34.34 [6]	0:22.81 [6]	0:34.34	+0
		Ben Thompson		1200m	1200m	(0:11.62)	(0:10.92)	(0:11.33)	(0:11.97)	(0:11.53)	(0:11.19)		
6	9	CHOIR BOY	1	68.6	0:10.77	1:20.42 [6]	1:08.72 [6]	0:57.95 [5]	0:46.56 [5]	0:34.69 [5]	0:23.06 [5]	0:34.69	-1
		Samantha Collett		1200m	1200m	(0:11.70)	(0:10.77)	(0:11.39)	(0:11.87)	(0:11.63)	(0:11.26)		
7	3	HOLIDAY DREAMS	8	68.8	0:10.73	1:20.48 [7]	1:08.95 [3]	0:58.22 [4]	0:46.85 [4]	0:34.85 [4]	0:23.19 [4]	0:34.85	+0
		Jaden Lloyd		1200m	1200m	(0:11.53)	(0:10.73)	(0:11.37)	(0:12.00)	(0:11.66)	(0:11.13)		
8	13	SIR PICCOLO	7	68.2	0:10.72	1:20.94 [8]	1:08.78 [8]	0:58.06 [8]	0:46.75 [8]	0:34.91 [8]	0:23.28 [8]	0:34.91	-1
		Stephanie Thornton		1200m	1200m	(0:12.16)	(0:10.72)	(0:11.31)	(0:11.84)	(0:11.63)	(0:11.31)		
9	10	HOPEFUL STAR	10	67.9	0:10.83	1:21.24 [9]	1:09.06 [9]	0:58.23 [9]	0:46.83 [10]	0:34.98 [10]	0:23.18 [10]	0:34.98	+5
		Andrew Spinks		1200m	1200m	(0:12.18)	(0:10.83)	(0:11.40)	(0:11.85)	(0:11.80)	(0:11.13)		
10	5	CONTRITION	13	68.2	0:10.75	1:21.41 [10]	1:09.08 [10]	0:58.33 [10]	0:47.14 [9]	0:35.21 [9]	0:23.48 [9]	0:35.21	+1
		Tiffani Brooker		1200m	1200m	(0:12.33)	(0:10.75)	(0:11.19)	(0:11.93)	(0:11.73)	(0:11.38)		

Scratched: Bundyandcoke (#2), Fighting Magnus (#6), Ready For Anything (#7), Hokahey (#14)

Report Created: Wed 25 January 2023 17:38 GMT+ (Note: Timing is based on position data)

[] Ranking at each section and finish .:-..- No data available at this section

NA No data available

SCN Saddle cloth number
DNF Did not finish
DNT Did not track





Race 8: SOUTHS SPORTS CLUB Class 5 Handicap - 1350m





Track Rating: Good 4, Weather: Fine, Rail Position: +8.5 metres Entire Course.

 Section
 200m
 Last 600m

 Field Times
 0:11.66 (0:11.66)
 0:34.59

						(0111100)			
Rank	TAB	B Horse/Jockey	Barrier	Top Speed [km/h]	Fastest Section		Margin		Distance Travelled [m]
1	12	MISS BALTIMORE	9	70.2	0:10.55	0:11.66 [1]	1:19.75	0:34.59	
		Angela Jones		1200m	1200m	(0:11.66)			
2	4	MAGIC CONQUEROR	3	68.5	0:10.74	0:11.61 [3]	1.43L	0:34.59	-1
		Larry Cassidy		1200m	1200m	(0:11.61)			
3	11	MERIMEE	6	67.5	0:10.85	0:11.36 [7]	1.47L	0:34.11	-2
		Jim Byrne		1200m	1200m	(0:11.36)			
4	1	VENTURA OCEAN	11	69.6	0:10.45	0:11.84 [2]	2.25L	0:34.80	+2
		Andrew Mallyon		1200m	1200m	(0:11.84)			
5	8	CAPRI OF TUFFY	5	68.0	0:10.92	0:11.62 [5]	2.49L	0:34.34	+0
		Ben Thompson		1200m	1200m	(0:11.62)			
6	9	CHOIR BOY	1	68.6	0:10.77	0:11.80 [6]	3.93L	0:34.69	-1
		Samantha Collett		1200m	1200m	(0:11.80)			
7	3	HOLIDAY DREAMS	8	68.8	0:10.73	0:12.06 [4]	4.24L	0:34.85	+0
		Jaden Lloyd		1200m	1200m	(0:12.06)			
8	13	SIR PICCOLO	7	68.2	0:10.72	0:11.97 [8]	6.99L	0:34.91	-1
		Stephanie Thornton		1200m	1200m	(0:11.97)			
9	10	HOPEFUL STAR	10	67.9	0:10.83	0:12.05 [9]	8.74L	0:34.98	+5
		Andrew Spinks		1200m	1200m	(0:12.05)			
10	5	CONTRITION	13	68.2	0:10.75	0:12.10 [10]	9.75L	0:35.21	+1
		Tiffani Brooker		1200m	1200m	(0:12.10)			

Scratched: Bundyandcoke (#2), Fighting Magnus (#6), Ready For Anything (#7), Hokahey (#14)

Report Created: Wed 25 January 2023 17:38 GMT+ (Note: Timing is based on position data)

[] Ranking at each section and finish .:-..- No data available at this section

NA No data available

SCN Saddle cloth number
DNF Did not finish
DNT Did not track





Horse/Jockey Name	Miss Baltimore
Final Rank	1
Fastest Section Time (Section)	0:10.55 (1200m)
Top Speed [km/h] (Section)	70.2 (1200m)
Paca State	Finished



Race 8: SOUTHS SPORTS CLUB Class 5 Handicap - 1350m

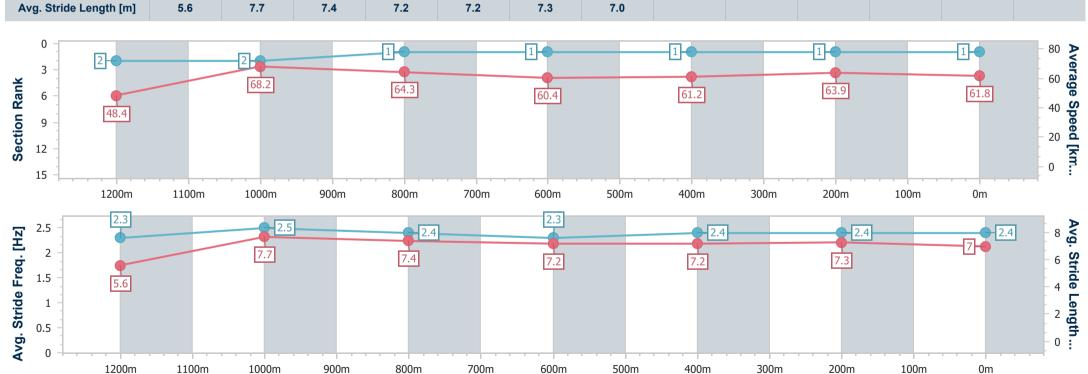


25 January 2023 - 16:43

Track Rating: Good 4, Weather: Fine, Rail Position: +8.5 metres Entire Course.

BRISBANE RACING CLUB

	Section	Overall	1200m	1000m	800m	600m	400m	200m
Se	ction Times	1:19.75 [1] (0:11.48)	1:08.27 [2] (0:10.55)	0:57.72 [2] (0:11.18)	0:46.54 [1] (0:11.95)	0:34.59 [1] (0:11.69)	0:22.90 [1] (0:11.24)	0:11.66 [1] (0:11.66)
Averag	ge Speed [km/h]	48.4	68.2	64.3	60.4	61.2	63.9	61.8
Тор	Speed [km/h]	68.8	70.2	68.2	62.6	63.1	66.6	64.1
Avg. [Dist. to Rail [m]	6.9	1.6	0.4	0.3	1.0	1.9	2.2
Avg. S	Stride Freq. [Hz]	2.3	2.5	2.4	2.3	2.4	2.4	2.4
Avg. St	tride Length [m]	5.6	7.7	7.4	7.2	7.2	7.3	7.0



Report Created: Wed 25 January 2023 17:38 GMT+10

[] Ranking at each section and finish

-:--- No data available at this section

NA No data available





Horse/Jockey Name	Magic Conqueror
Final Rank	2
Fastest Section Time (Section)	0:10.74 (1200m)
Top Speed [km/h] (Section)	68.5 (1200m)
Raco Stato	Finished



om Sign

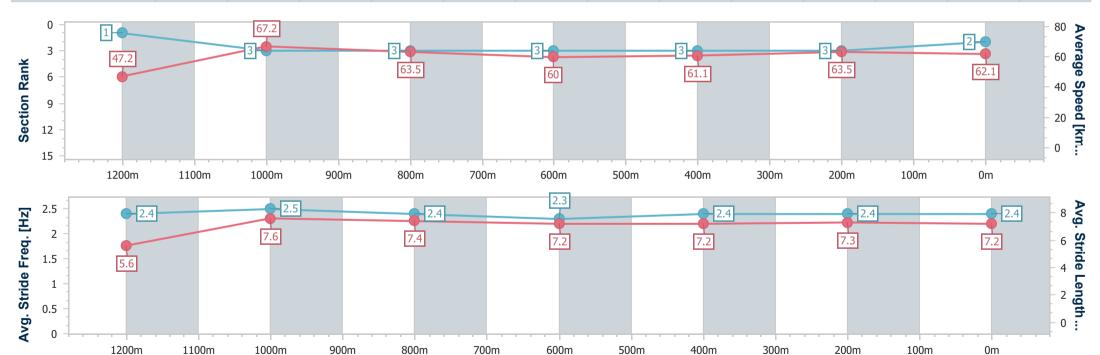
Race 8: SOUTHS SPORTS CLUB Class 5 Handicap - 1350m

25 January 2023 - 16:43

BRISBANE RACING CLUB

Track Rating: Good 4, Weather: Fine, Rail Position: +8.5 metres Entire Course.

Section	Overall	1200m	1000m	800m	600m	400m	200m
Section Times	1:20.00 [2] (0:11.42)	1:08.58 [1] (0:10.74)	0:57.84 [3] (0:11.31)	0:46.53 [3] (0:11.94)	0:34.59 [3] (0:11.68)	0:22.91 [3] (0:11.30)	0:11.61 [3] (0:11.61)
Average Speed [km/h]	47.2	67.2	63.5	60.0	61.1	63.5	62.1
Top Speed [km/h]	67.5	68.5	67.0	61.4	63.0	64.8	64.3
Avg. Dist. to Rail [m]	3.0	0.6	0.6	0.8	1.3	1.4	2.1
Avg. Stride Freq. [Hz]	2.4	2.5	2.4	2.3	2.4	2.4	2.4
Avg. Stride Length [m]	5.6	7.6	7.4	7.2	7.2	7.3	7.2



Report Created: Wed 25 January 2023 17:38 GMT+10

[] Ranking at each section and finish

-:--- No data available at this section

NA No data available



Page 4/12



Horse/Jockey Name	Merimee
Final Rank	3
Fastest Section Time (Section)	0:10.85 (1200m)
Top Speed [km/h] (Section)	67.5 (1200m)
Race State	Finished



om Sign

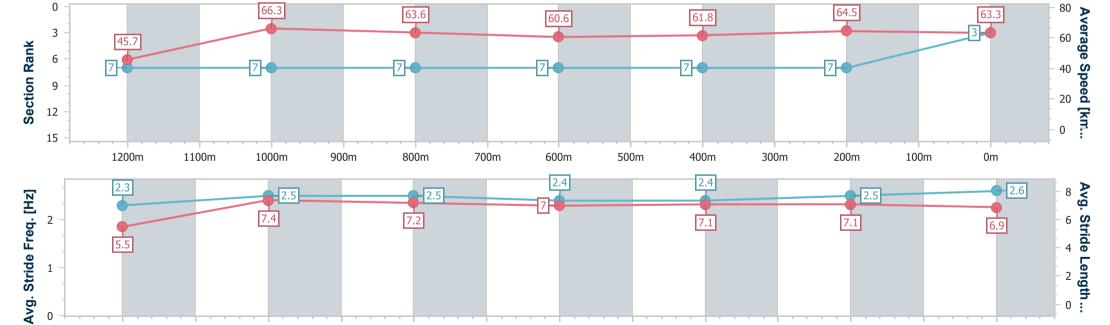
Race 8: SOUTHS SPORTS CLUB Class 5 Handicap - 1350m

25 January 2023 - 16:43

BRISBANE RACING CLUB

Track Rating: Good 4, Weather: Fine, Rail Position: +8.5 metres
Entire Course.

Section	Overall	1200m	1000m	800m	600m	400m	200m	
Section Times	1:20.00 [3] (0:11.81)	1:08.19 [7] (0:10.85)	0:57.34 [7] (0:11.32)	0:46.02 [7] (0:11.91)	0:34.11 [7] (0:11.62)	0:22.49 [7] (0:11.13)	0:11.36 [7] (0:11.36)	
Average Speed [km/h]	45.7	66.3	63.6	60.6	61.8	64.5	63.3	
Top Speed [km/h]	64.8	67.5	66.6	61.8	64.0	67.3	66.2	
Avg. Dist. to Rail [m]	4.0	0.7	0.2	0.3	0.5	2.3	3.5	
Avg. Stride Freq. [Hz]	2.3	2.5	2.5	2.4	2.4	2.5	2.6	
Avg. Stride Length [m]	5.5	7.4	7.2	7.0	7.1	7.1	6.9	



600m

500m

300m

400m

200m

700m

Report Created: Wed 25 January 2023 17:38 GMT+10

1100m

1000m

900m

800m

[] Ranking at each section and finish

-:--- No data available at this section

1200m

NA No data available



0m

Page 5/12

100m



Horse/Jockey Name	Ventura Ocean
Final Rank	4
Fastest Section Time (Section)	0:10.45 (1200m)
Top Speed [km/h] (Section)	69.6 (1200m)
Pace State	Finished



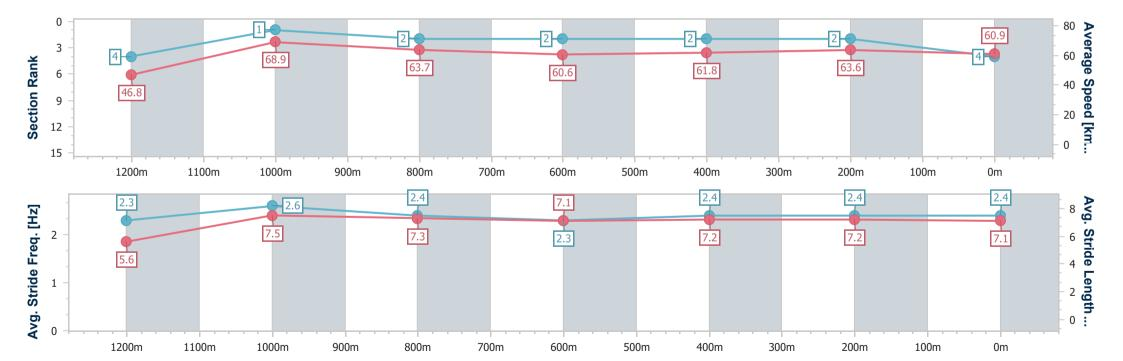
Race 8: SOUTHS SPORTS CLUB Class 5 Handicap - 1350m

25 January 2023 - 16:43

BRISBANE RACING CLUB

Track Rating: Good 4, Weather: Fine, Rail Position: +8.5 metres Entire Course.

Section	Overall	1200m	1000m	800m	600m	400m	200m
Section Times	1:20.14 [4] (0:11.53)	1:08.61 [4] (0:10.45)	0:58.16 [1] (0:11.37)	0:46.79 [2] (0:11.99)	0:34.80 [2] (0:11.66)	0:23.14 [2] (0:11.30)	0:11.84 [2] (0:11.84)
Average Speed [km/h]	46.8	68.9	63.7	60.6	61.8	63.6	60.9
Top Speed [km/h]	66.9	69.6	68.1	62.2	63.1	65.7	63.4
Avg. Dist. to Rail [m]	7.9	2.3	2.0	1.7	0.4	0.6	0.7
Avg. Stride Freq. [Hz]	2.3	2.6	2.4	2.3	2.4	2.4	2.4
Avg. Stride Length [m]	5.6	7.5	7.3	7.1	7.2	7.2	7.1



Report Created: Wed 25 January 2023 17:38 GMT+10

[] Ranking at each section and finish

-:--- No data available at this section

NA No data available



Page 6/12



Horse/Jockey Name	Capri Of Tuffy
Final Rank	5
Fastest Section Time (Section)	0:10.92 (1200m)
Top Speed [km/h] (Section)	68.0 (1200m)
Race State	Finished



Race 8: SOUTHS SPORTS CLUB Class 5 Handicap - 1350m

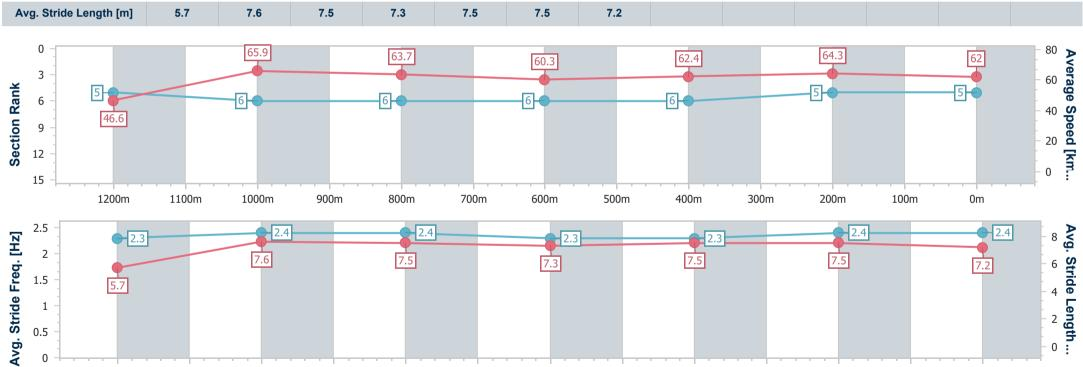


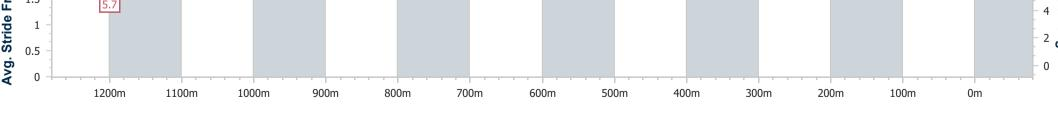
25 January 2023 - 16:43

Track Rating: Good 4, Weather: Fine, Rail Position: +8.5 metres **Entire Course.**

BRISBANE RACING CLUB

Section	Overall	1200m	1000m	800m	600m	400m	200m				
Section Times	1:20.18 [5] (0:11.62)	1:08.56 [5] (0:10.92)	0:57.64 [6] (0:11.33)	0:46.31 [6] (0:11.97)	0:34.34 [6] (0:11.53)	0:22.81 [6] (0:11.19)	0:11.62 [5] (0:11.62)				
Average Speed [km/h]	46.6	65.9	63.7	60.3	62.4	64.3	62.0				
Top Speed [km/h]	67.7	68.0	66.5	61.5	63.9	66.9	64.1				
Avg. Dist. to Rail [m]	4.3	0.8	0.6	0.5	0.3	1.6	3.8				
Avg. Stride Freq. [Hz]	2.3	2.4	2.4	2.3	2.3	2.4	2.4				
Avg. Stride Length [m]	5.7	7.6	7.5	7.3	7.5	7.5	7.2				
0											90
0 -		65.9		63.7		60.3		62.4	64.3	62	- 80





Report Created: Wed 25 January 2023 17:38 GMT+10

[] Ranking at each section and finish

No data available at this section -0----

No data available NA



Page 7/12



Horse/Jockey Name **Choir Boy Final Rank** 6 **Fastest Section Time (Section)** 0:10.77 (1200m) Top Speed [km/h] (Section) 68.6 (1200m) Race State Finished



Doomben QLD Professional

Race 8: SOUTHS SPORTS CLUB Class 5 Handicap - 1350m

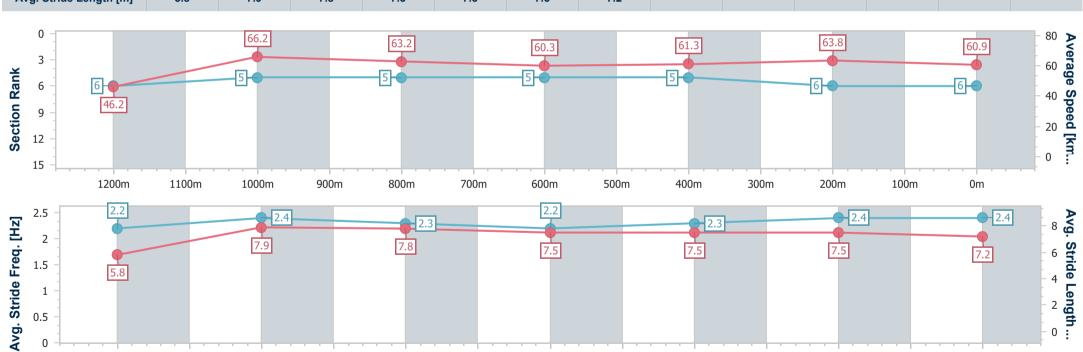


25 January 2023 - 16:43

Track Rating: Good 4, Weather: Fine, Rail Position: +8.5 metres **Entire Course.**

BRISBANE RACING CLUB

Section	Overall	1200m	1000m	800m	600m	400m	200m
Section Times	1:20.42 [6] (0:11.70)	1:08.72 [6] (0:10.77)	0:57.95 [5] (0:11.39)	0:46.56 [5] (0:11.87)	0:34.69 [5] (0:11.63)	0:23.06 [5] (0:11.26)	0:11.80 [6] (0:11.80)
Average Speed [km/h]	46.2	66.2	63.2	60.3	61.3	63.8	60.9
Top Speed [km/h]	68.3	68.6	65.6	61.6	62.5	64.5	64.0
Avg. Dist. to Rail [m]	3.1	0.7	0.4	1.2	1.6	0.8	0.2
Avg. Stride Freq. [Hz]	2.2	2.4	2.3	2.2	2.3	2.4	2.4
Avg. Stride Length [m]	5.8	7.9	7.8	7.5	7.5	7.5	7.2



600m

500m

400m

300m

200m

Report Created: Wed 25 January 2023 17:38 GMT+10

1100m

1000m

900m

800m

700m

[] Ranking at each section and finish

No data available at this section -0----

1200m

NA No data available

0



0m

Page 8/12

100m



Horse/Jockey Name	Holiday Dreams
Final Rank	7
Fastest Section Time (Section)	0:10.73 (1200m)
Top Speed [km/h] (Section)	68.8 (1200m)
Race State	Finished



Race 8: SOUTHS SPORTS CLUB Class 5 Handicap - 1350m

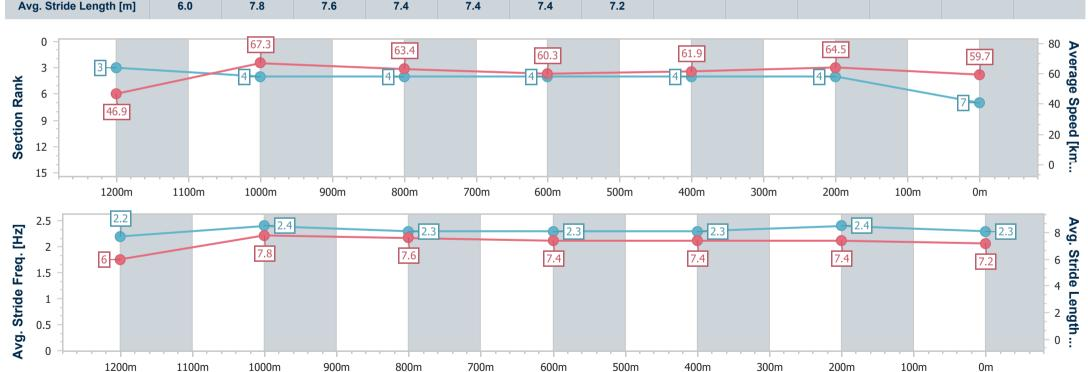


25 January 2023 - 16:43

Track Rating: Good 4, Weather: Fine, Rail Position: +8.5 metres Entire Course.

BRISBANE RACING CLUB

Section	Overall	1200m	1000m	800m	600m	400m	200m
Section Times	1:20.48 [7] (0:11.53)	1:08.95 [3] (0:10.73)	0:58.22 [4] (0:11.37)	0:46.85 [4] (0:12.00)	0:34.85 [4] (0:11.66)	0:23.19 [4] (0:11.13)	0:12.06 [4] (0:12.06)
Average Speed [km/h]	46.9	67.3	63.4	60.3	61.9	64.5	59.7
Top Speed [km/h]	67.5	68.8	66.4	61.7	64.3	66.3	62.8
Avg. Dist. to Rail [m]	5.1	0.3	0.4	1.1	0.5	0.5	0.6
Avg. Stride Freq. [Hz]	2.2	2.4	2.3	2.3	2.3	2.4	2.3
Avg. Stride Length [m]	6.0	7.8	7.6	7.4	7.4	7.4	7.2



Report Created: Wed 25 January 2023 17:38 GMT+10

[] Ranking at each section and finish

-:--- No data available at this section

NA No data available





Horse/Jockey Name Sir Piccolo **Final Rank** 8 **Fastest Section Time (Section)** 0:10.72 (1200m) 68.2 (1200m) Top Speed [km/h] (Section) Race State Finished



Doomben QLD Professional

Race 8: SOUTHS SPORTS CLUB Class 5 Handicap - 1350m

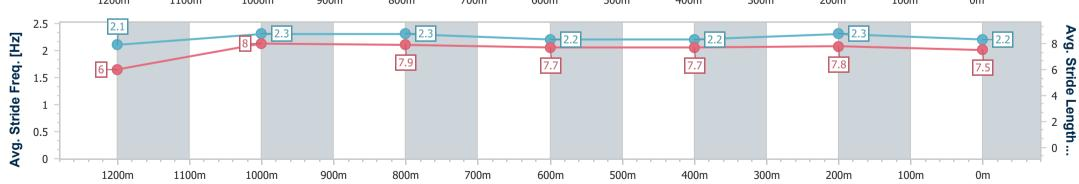


25 January 2023 - 16:43

Track Rating: Good 4, Weather: Fine, Rail Position: +8.5 metres

BRISBANE RACING CLUB

, tuos	Otato		rimonou						g . 0000 .,	Entire Course.			
Section	Overall	1200m	1000m	800m	600m	400m	200m						
Section Times	1:20.94 [8] (0:12.16)	1:08.78 [8] (0:10.72)	0:58.06 [8] (0:11.31)	0:46.75 [8] (0:11.84)	0:34.91 [8] (0:11.63)	0:23.28 [8] (0:11.31)	0:11.97 [8] (0:11.97)						
Average Speed [km/h]	45.4	67.1	63.8	60.8	61.8	63.7	60.2						
Top Speed [km/h]	65.8	68.2	66.0	61.5	63.0	64.8	63.5						
Avg. Dist. to Rail [m]	5.2	0.8	0.8	0.2	0.4	2.2	4.1						
Avg. Stride Freq. [Hz]	2.1	2.3	2.3	2.2	2.2	2.3	2.2						
Avg. Stride Length [m]	6.0	8.0	7.9	7.7	7.7	7.8	7.5						
0 - 3 - 45.4 6 - 9 - 12 - 15 - 15 - 15 - 15 - 15 - 15 - 15		67.1		63.8		60.8		61.8		63.7		60.2	Average Speed [km
1200m	1100m	1000m	900m	800m	700m	600m	500m	400m	300m	200m	100m	0m	



Report Created: Wed 25 January 2023 17:38 GMT+10

[] Ranking at each section and finish

No data available at this section -0----

No data available NA



Page 10/12



Horse/Jockey Name	Hopeful Star
Final Rank	9
Fastest Section Time (Section)	0:10.83 (1200m)
Top Speed [km/h] (Section)	67.9 (1200m)
Paca Stata	Finished



Race 8: SOUTHS SPORTS CLUB Class 5 Handicap - 1350m



25 January 2023 - 16:43

Track Rating: Good 4, Weather: Fine, Rail Position: +8.5 metres RACING CLUB Entire Course.

BRISBANE

Section	Overall	1200m	1000m	800m	600m	400m	200m						
Section Times	1:21.24 [9] (0:12.18)	1:09.06 [9] (0:10.83)	0:58.23 [9] (0:11.40)	0:46.83 [10] (0:11.85)	0:34.98 [10] (0:11.80)	0:23.18 [10] (0:11.13)	0:12.05 [9] (0:12.05)						
Average Speed [km/h]	44.4	66.5	63.6	61.3	62.1	64.9	59.7						
Top Speed [km/h]	65.3	67.9	66.4	61.9	64.7	66.3	63.7						
Avg. Dist. to Rail [m]	6.9	2.1	1.9	2.3	2.9	3.8	6.5						
Avg. Stride Freq. [Hz]	2.3	2.4	2.4	2.3	2.4	2.5	2.4						
Avg. Stride Length [m]	5.5	7.6	7.4	7.3	7.2	7.3	7.1						
0 3 - 44.4 9 - 12 - 15 -		9		10		10		10		9		59.7	- 80 - 60 - 40 - 20
1200m	1100m	1000m	900m	800m	700m	600m	500m	400m	300m	200m	100m	0m	
2.5 2 1.5 5.5 1 0.5 0		7.6		7.4		7.3		7.2		7.3		7.1	- 8 - 6 - 4 - 2
0 1200m	1100m	1000m	900m	800m	700m	600m	500m	400m	300m	200m	100m	0m	-

Report Created: Wed 25 January 2023 17:38 GMT+10

[] Ranking at each section and finish

-:--- No data available at this section

NA No data available



Page 11/12



Horse/Jockey Name	Contrition
Final Rank	10
Fastest Section Time (Section)	0:10.75 (1200m)
Top Speed [km/h] (Section)	68.2 (1200m)
Race State	Finished



Race 8: SOUTHS SPORTS CLUB Class 5 Handicap - 1350m

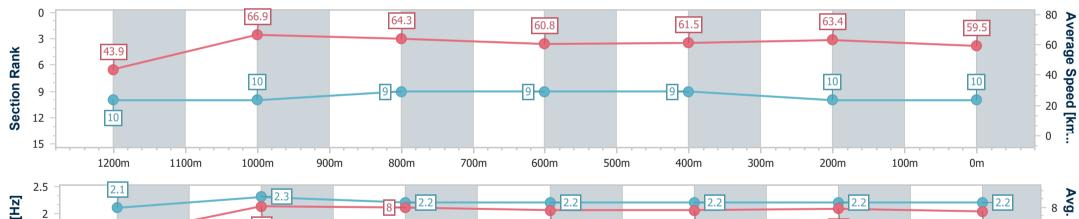


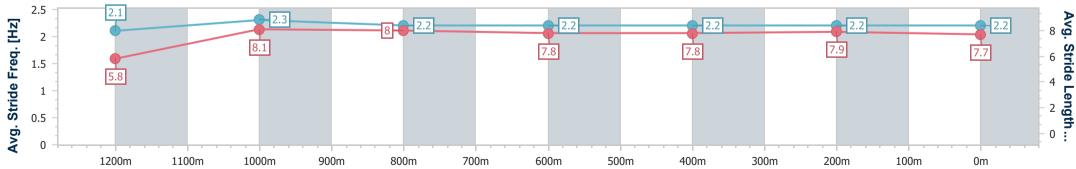
RACING CLUB

25 January 2023 - 16:43

Track Rating: Good 4, Weather: Fine, Rail Position: +8.5 metres Entire Course.

Section	Overall	1200m	1000m	800m	600m	400m	200m
Section Times	1:21.41 [10] (0:12.33)	1:09.08 [10] (0:10.75)	0:58.33 [10] (0:11.19)	0:47.14 [9] (0:11.93)	0:35.21 [9] (0:11.73)	0:23.48 [9] (0:11.38)	0:12.10 [10] (0:12.10)
Average Speed [km/h]	43.9	66.9	64.3	60.8	61.5	63.4	59.5
Top Speed [km/h]	65.0	68.2	67.3	61.3	62.5	64.4	62.7
Avg. Dist. to Rail [m]	8.3	1.1	0.5	1.2	0.6	1.8	1.1
Avg. Stride Freq. [Hz]	2.1	2.3	2.2	2.2	2.2	2.2	2.2
Avg. Stride Length [m]	5.8	8.1	8.0	7.8	7.8	7.9	7.7





Report Created: Wed 25 January 2023 17:38 GMT+10

[] Ranking at each section and finish

-:--- No data available at this section

NA No data available



Page 12/12