

# Race 3: COASTLINE BMW X5 No Metro Wins Handicap - 1600m



28 January 2023 - 13:13

Track Rating: Good 4, Weather: Fine, Rail Position: True

Section Field		s				Overall 1:39.80 (0:14.00)	1400m 1:25.80 (0:12.15)	1200m 1:13.65 (0:13.03)	1000m 1:00.62 (0:13.13)	800m 0:47.49 (0:12.92)	600m 0:34.57 (0:11.76)	400m 0:22.81 (0:11.16)	Last 600m 0:34.57	
Rank	TAE	B Horse/Jockey	Barrier	Top Speed [km/h]	Fastest Section									Distance Travelled [m]
1	6	ROSE OF DUPORTH	4	66.4	0:11.00	1:39.80 [1]	1:25.75 [2]	1:13.42 [3]	1:00.30 [3]	0:47.25 [3]	0:34.30 [4]	0:22.62 [3]	0:34.30	
		Ben Thompson		400m	400m	(0:14.05)	(0:12.33)	(0:13.12)	(0:13.05)	(0:12.95)	(0:11.68)	(0:11.00)		
2	9	VERY INTOXICATING	5	67.7	0:10.96	1:39.86 [2]	1:25.76 [4]	1:13.45 [4]	1:00.31 [4]	0:47.21 [4]	0:34.25 [5]	0:22.42 [5]	0:34.25	+6
		Stephanie Thornton		400m	400m	(0:14.10)	(0:12.31)	(0:13.14)	(0:13.10)	(0:12.96)	(0:11.83)	(0:10.96)		
3	2	SAILOR	8	66.1	0:11.07	1:39.88 [3]	1:25.88 [1]	1:13.73 [1]	1:00.62 [2]	0:47.53 [1]	0:34.55 [1]	0:22.80 [1]	0:34.55	+1
		Andrew Mallyon		400m	400m	(0:14.00)	(0:12.15)	(0:13.11)	(0:13.09)	(0:12.98)	(0:11.75)	(0:11.07)		
4	1	BRILLIANT CONCEPT	10	65.4	0:11.17	1:39.93 [4]	1:25.88 [3]	1:13.71 [2]	1:00.75 [1]	0:47.62 [2]	0:34.70 [2]	0:22.94 [2]	0:34.70	+4
		Jaden Lloyd		400m	400m	(0:14.05)	(0:12.17)	(0:12.96)	(0:13.13)	(0:12.92)	(0:11.76)	(0:11.17)		
5	5	DANEZEL	2	66.7	0:11.02	1:40.12 [5]	1:25.73 [7]	1:13.43 [7]	1:00.23 [6]	0:47.12 [7]	0:34.28 [7]	0:22.52 [7]	0:34.28	+4
		Angela Jones		400m	400m	(0:14.39)	(0:12.30)	(0:13.20)	(0:13.11)	(0:12.84)	(0:11.76)	(0:11.02)		
6	8	FINSCEAL	7	67.8	0:10.86	1:40.16 [6]	1:25.56 [9]	1:13.18 [9]	0:59.84 [9]	0:46.70 [9]	0:34.05 [8]	0:22.20 [8]	0:34.05	-1
		Kyle Wilson-Taylor		400m	400m	(0:14.60)	(0:12.38)	(0:13.34)	(0:13.14)	(0:12.65)	(0:11.85)	(0:10.86)		
7	3	LUCKY EXCHANGE	1	66.8	0:11.03	1:40.31 [7]	1:26.02 [6]	1:13.56 [6]	1:00.25 [7]	0:47.15 [6]	0:34.32 [6]	0:22.53 [6]	0:34.32	-3
		James Orman		400m	400m	(0:14.29)	(0:12.46)	(0:13.31)	(0:13.10)	(0:12.83)	(0:11.79)	(0:11.03)		
8	4	RUBY'S LAD	9	65.5	0:11.21	1:40.51 [8]	1:26.33 [5]	1:13.97 [5]	1:00.94 [5]	0:47.86 [5]	0:35.02 [3]	0:23.16 [4]	0:35.02	+7
		Adin Thompson		400m	400m	(0:14.18)	(0:12.36)	(0:13.03)	(0:13.08)	(0:12.84)	(0:11.86)	(0:11.21)		
9	7	SHADIE MILLY	6	63.5	0:11.54	1:41.56 [9]	1:27.07 [8]	1:14.73 [8]	1:01.41 [8]	0:48.28 [8]	0:35.55 [9]	0:23.69 [9]	0:35.55	+3
		Karl Zechner		600m	400m	(0:14.49)	(0:12.34)	(0:13.32)	(0:13.13)	(0:12.73)	(0:11.86)	(0:11.54)		

Scratched: Vivenzo (#10)

Report Created: Sat 28 January 2023 13:33 GMT+1 (Note: Timing is based on position data)

[] Ranking at each section and finish .:-..- No data available at this section

NA No data available

SCN Saddle cloth number
DNF Did not finish
DNT Did not track





# Race 3: COASTLINE BMW X5 No Metro Wins Handicap - 1600m



28 January 2023 - 13:13

Track Rating: Good 4, Weather: Fine, Rail Position: True

Section Field		3				200m 0:11.65 (0:11.65)			Last 600m 0:34.57	
Rank	TAE	B Horse/Jockey	Barrier	Top Speed [km/h]	Fastest Section		Margin			Distance Travelled [m]
1	6	ROSE OF DUPORTH	4	66.4	0:11.00	0:11.62 [3]	1:39.80		0:34.30	
		Ben Thompson		400m	400m	(0:11.62)				
2	9	VERY INTOXICATING	5	67.7	0:10.96	0:11.46 [4]	0.2L		0:34.25	+6
		Stephanie Thornton		400m	400m	(0:11.46)				
3	2	SAILOR	8	66.1	0:11.07	0:11.73 [1]	0.3L		0:34.55	+1
		Andrew Mallyon		400m	400m	(0:11.73)				
4	1	BRILLIANT CONCEPT	10	65.4	0:11.17	0:11.77 [2]	0.5L		0:34.70	+4
		Jaden Lloyd		400m	400m	(0:11.77)				
5	5	DANEZEL	2	66.7	0:11.02	0:11.50 [8]	1.5L		0:34.28	+4
		Angela Jones		400m	400m	(0:11.50)				
6	8	FINSCEAL	7	67.8	0:10.86	0:11.34 [7]	1.7L		0:34.05	-1
		Kyle Wilson-Taylor		400m	400m	(0:11.34)				
7	3	LUCKY EXCHANGE	1	66.8	0:11.03	0:11.50 [5]	2.5L		0:34.32	-3
		James Orman		400m	400m	(0:11.50)				
8	4	RUBY'S LAD	9	65.5	0:11.21	0:11.95 [6]	3.5L		0:35.02	+7
		Adin Thompson		400m	400m	(0:11.95)				
9	7	SHADIE MILLY	6	63.5	0:11.54	0:12.15 [9]	9.5L		0:35.55	+3
		Karl Zechner		600m	400m	(0:12.15)				

Scratched: Vivenzo (#10)

NA

Report Created: Sat 28 January 2023 13:33 GMT+1 (Note: Timing is based on position data)

[] Ranking at each section and finish

No data available at this section No data available SCN Saddle cloth number
DNF Did not finish
DNT Did not track





Horse/Jockey Name	Rose Of Duporth
Final Rank	1
Fastest Section Time (Section)	0:11.00 (400m)
Top Speed [km/h] (Section)	66.4 (400m)
Race State	Finished



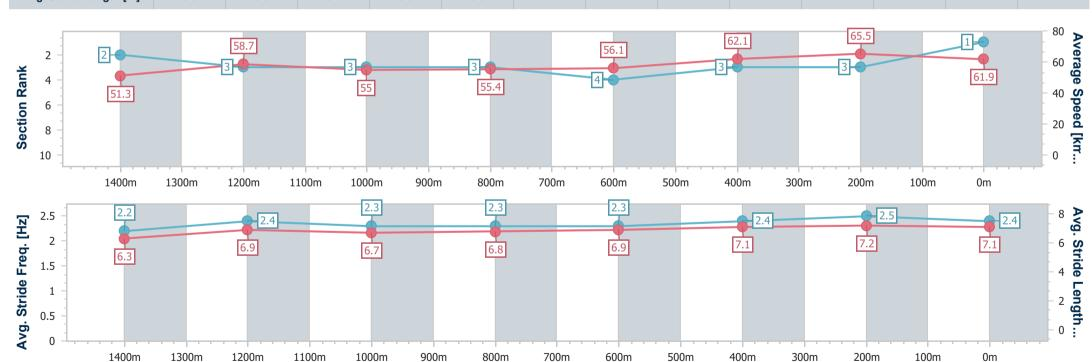
Race 3: COASTLINE BMW X5 No Metro Wins Handicap - 1600m



28 January 2023 - 13:13

Track Rating: Good 4, Weather: Fine, Rail Position: True

Section	Overall	1400m	1200m	1000m	800m	600m	400m	200m			
Section	Overall	1400111	1200111	1000111	000111	600111	400111	200111			
Section Times	1:39.80 [1] (0:14.05)	1:25.75 [2] (0:12.33)	1:13.42 [3] (0:13.12)	1:00.30 [3] (0:13.05)	0:47.25 [3] (0:12.95)	0:34.30 [4] (0:11.68)	0:22.62 [3] (0:11.00)	0:11.62 [3] (0:11.62)			
Average Speed [km/h]	51.3	58.7	55.0	55.4	56.1	62.1	65.5	61.9			
Top Speed [km/h]	62.5	62.0	56.7	56.2	58.3	65.8	66.4	65.7			
Avg. Dist. to Rail [m]	6.9	2.5	2.5	2.5	1.8	1.0	1.9	3.2			
Avg. Stride Freq. [Hz]	2.2	2.4	2.3	2.3	2.3	2.4	2.5	2.4			
Avg. Stride Length [m]	6.3	6.9	6.7	6.8	6.9	7.1	7.2	7.1			



Report Created: Sat 28 January 2023 13:33 GMT+10

[] Ranking at each section and finish

-:--- No data available at this section

NA No data available



Page 3/11



Horse/Jockey Name	Very Intoxicating
Final Rank	2
Fastest Section Time (Section)	0:10.96 (400m)
Top Speed [km/h] (Section)	67.7 (400m)
Race State	Finished



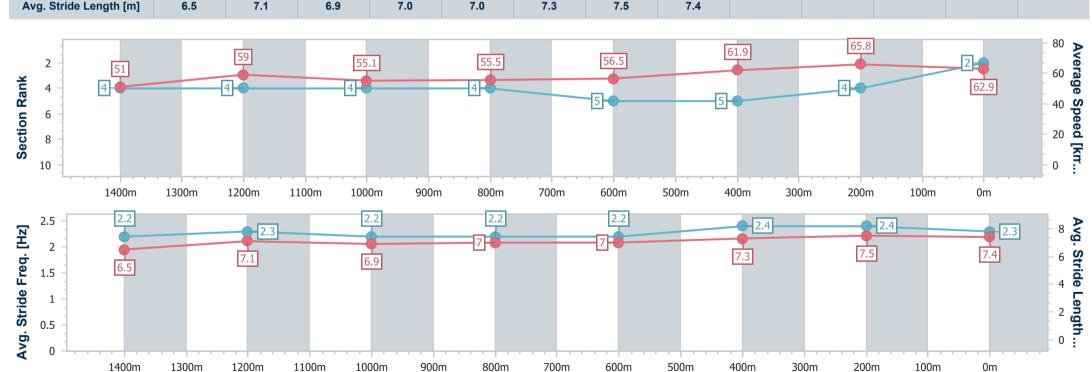
Race 3: COASTLINE BMW X5 No Metro Wins Handicap - 1600m



28 January 2023 - 13:13

Track Rating: Good 4, Weather: Fine, Rail Position: True

Section	Overall	1400m	1200m	1000m	800m	600m	400m	200m			
Section Times	1:39.86 [2] (0:14.10)	1:25.76 [4] (0:12.31)	1:13.45 [4] (0:13.14)	1:00.31 [4] (0:13.10)	0:47.21 [4] (0:12.96)	0:34.25 [5] (0:11.83)	0:22.42 [5] (0:10.96)	0:11.46 [4] (0:11.46)			
Average Speed [km/h]	51.0	59.0	55.1	55.5	56.5	61.9	65.8	62.9			
Top Speed [km/h]	62.3	62.2	57.8	56.9	59.1	64.9	67.7	65.6			
Avg. Dist. to Rail [m]	7.8	4.1	4.3	3.8	3.2	3.0	7.6	8.6			
Avg. Stride Freq. [Hz]	2.2	2.3	2.2	2.2	2.2	2.4	2.4	2.3			
Avg. Stride Length [m]	6.5	7.1	6.9	7.0	7.0	7.3	7.5	7.4			



Report Created: Sat 28 January 2023 13:33 GMT+10

[] Ranking at each section and finish

-:--- No data available at this section

NA No data available



Page 4/11



Horse/Jockey Name	Sailor
Final Rank	3
Fastest Section Time (Section)	0:11.07 (400m)
Top Speed [km/h] (Section)	66.1 (400m)
Race State	Finished



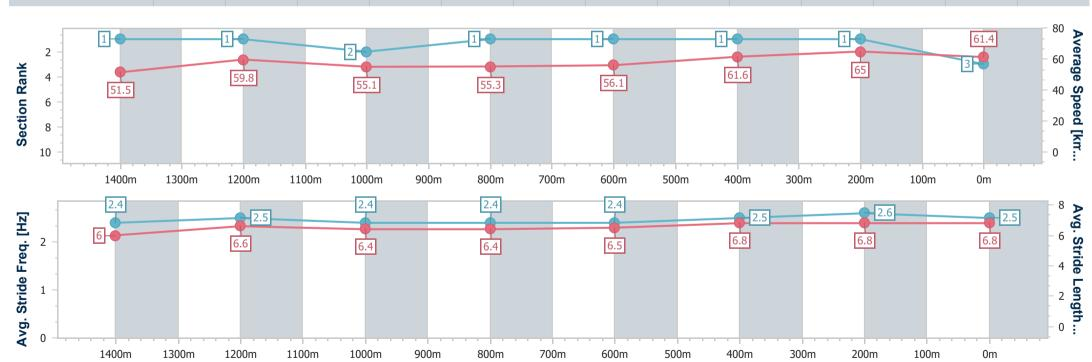
Race 3: COASTLINE BMW X5 No Metro Wins Handicap - 1600m



28 January 2023 - 13:13

Track Rating: Good 4, Weather: Fine, Rail Position: True

Section	Overall	1400m	1200m	1000m	800m	600m	400m	200m			
Section Times	1:39.88 [3] (0:14.00)	1:25.88 [1] (0:12.15)	1:13.73 [1] (0:13.11)	1:00.62 [2] (0:13.09)	0:47.53 [1] (0:12.98)	0:34.55 [1] (0:11.75)	0:22.80 [1] (0:11.07)	0:11.73 [1] (0:11.73)			
Average Speed [km/h]	51.5	59.8	55.1	55.3	56.1	61.6	65.0	61.4			
Top Speed [km/h]	61.6	61.7	56.7	55.6	58.8	63.8	66.1	64.5			
Avg. Dist. to Rail [m]	10.3	4.3	2.6	2.4	1.7	0.9	2.8	4.5			
Avg. Stride Freq. [Hz]	2.4	2.5	2.4	2.4	2.4	2.5	2.6	2.5			
Avg. Stride Length [m]	6.0	6.6	6.4	6.4	6.5	6.8	6.8	6.8			



Report Created: Sat 28 January 2023 13:33 GMT+10

[] Ranking at each section and finish

-:--- No data available at this section

NA No data available



Page 5/11



# Horse/Jockey Name Final Rank Fastest Section Time (Section) Top Speed [km/h] (Section) Race State Brilliant Concept 4 0:11.17 (400m) Finished



### Sunshine Coast QLD Professional

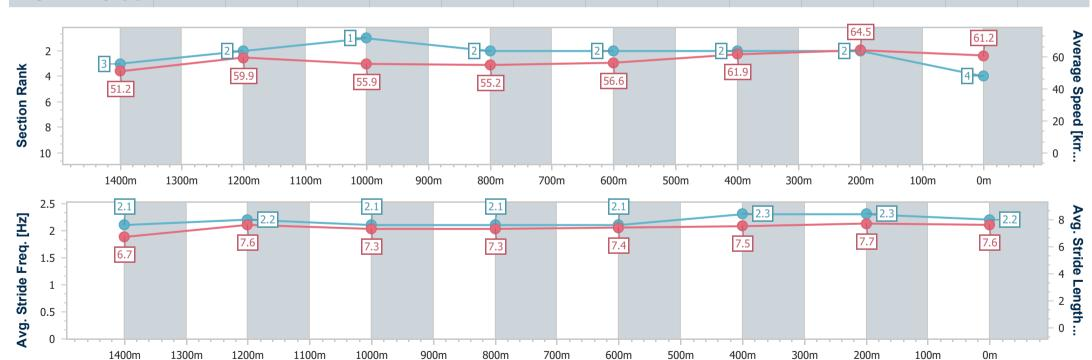
Race 3: COASTLINE BMW X5 No Metro Wins Handicap - 1600m



28 January 2023 - 13:13

Track Rating: Good 4, Weather: Fine, Rail Position: True

Section	Overall	1400m	1200m	1000m	800m	600m	400m	200m			
Section Times	1:39.93 [4] (0:14.05)	1:25.88 [3] (0:12.17)	1:13.71 [2] (0:12.96)	1:00.75 [1] (0:13.13)	0:47.62 [2] (0:12.92)	0:34.70 [2] (0:11.76)	0:22.94 [2] (0:11.17)	0:11.77 [2] (0:11.77)			
Average Speed [km/h]	51.2	59.9	55.9	55.2	56.6	61.9	64.5	61.2			
Top Speed [km/h]	62.2	62.0	57.6	56.0	59.1	65.2	65.4	64.0			
Avg. Dist. to Rail [m]	12.8	5.6	4.2	3.3	2.6	1.9	3.8	4.9			
Avg. Stride Freq. [Hz]	2.1	2.2	2.1	2.1	2.1	2.3	2.3	2.2			
Avg. Stride Length [m]	6.7	7.6	7.3	7.3	7.4	7.5	7.7	7.6			



Report Created: Sat 28 January 2023 13:33 GMT+10

[] Ranking at each section and finish

-:--.- No data available at this section

NA No data available



Page 6/11



Horse/Jockey Name	Danezel
Final Rank	5
Fastest Section Time (Section)	0:11.02 (400m)
Top Speed [km/h] (Section)	66.7 (400m)
Race State	Finished



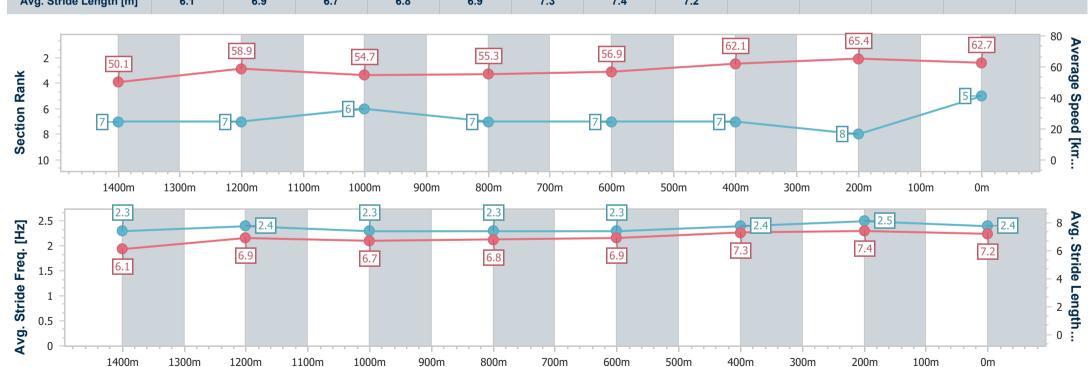
Race 3: COASTLINE BMW X5 No Metro Wins Handicap - 1600m



28 January 2023 - 13:13

Track Rating: Good 4, Weather: Fine, Rail Position: True

Section	Overall	1400m	1200m	1000m	800m	600m	400m	200m			
Section Times	1:40.12 [5] (0:14.39)	1:25.73 [7] (0:12.30)	1:13.43 [7] (0:13.20)	1:00.23 [6] (0:13.11)	0:47.12 [7] (0:12.84)	0:34.28 [7] (0:11.76)	0:22.52 [7] (0:11.02)	0:11.50 [8] (0:11.50)			
Average Speed [km/h]	50.1	58.9	54.7	55.3	56.9	62.1	65.4	62.7			
Top Speed [km/h]	61.6	61.6	56.5	56.6	58.9	66.0	66.7	66.0			
Avg. Dist. to Rail [m]	5.7	2.9	3.3	3.4	2.4	2.5	7.9	10.3			
Avg. Stride Freq. [Hz]	2.3	2.4	2.3	2.3	2.3	2.4	2.5	2.4			
Avg. Stride Length [m]	6.1	6.9	6.7	6.8	6.9	7.3	7.4	7.2			



Report Created: Sat 28 January 2023 13:33 GMT+10

[] Ranking at each section and finish

-:--- No data available at this section

NA No data available



Page 7/11



Horse/Jockey Name	Finsceal
Final Rank	6
Fastest Section Time (Section)	0:10.86 (400m)
Top Speed [km/h] (Section)	67.8 (400m)
Race State	Finished



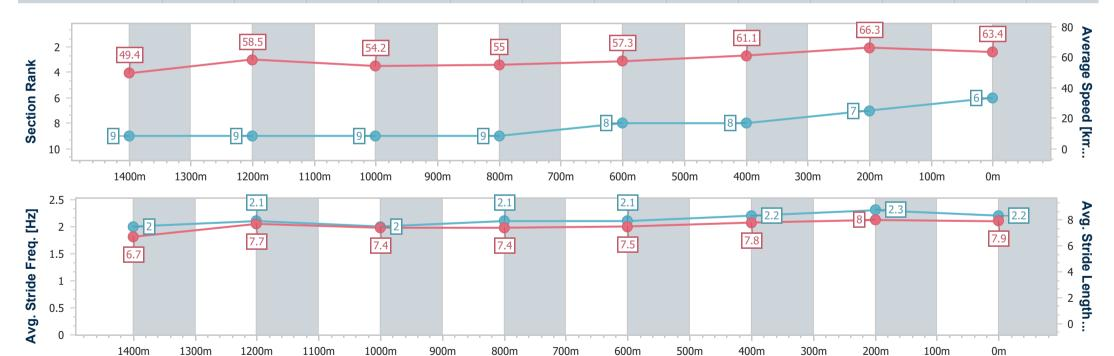
Race 3: COASTLINE BMW X5 No Metro Wins Handicap - 1600m



28 January 2023 - 13:13

Track Rating: Good 4, Weather: Fine, Rail Position: True

Section	Overall	1400m	1200m	1000m	800m	600m	400m	200m			
Section Times	1:40.16 [6] (0:14.60)	1:25.56 [9] (0:12.38)	1:13.18 [9] (0:13.34)	0:59.84 [9] (0:13.14)	0:46.70 [9] (0:12.65)	0:34.05 [8] (0:11.85)	0:22.20 [8] (0:10.86)	0:11.34 [7] (0:11.34)			
Average Speed [km/h]	49.4	58.5	54.2	55.0	57.3	61.1	66.3	63.4			
Top Speed [km/h]	63.3	62.7	55.6	57.1	59.2	65.0	67.8	65.9			
Avg. Dist. to Rail [m]	7.8	3.0	2.7	2.4	1.3	0.7	4.4	5.3			
Avg. Stride Freq. [Hz]	2.0	2.1	2.0	2.1	2.1	2.2	2.3	2.2			
Avg. Stride Length [m]	6.7	7.7	7.4	7.4	7.5	7.8	8.0	7.9			



Report Created: Sat 28 January 2023 13:33 GMT+10

[] Ranking at each section and finish

-:--- No data available at this section

NA No data available



Page 8/11



Horse/Jockey Name	Lucky Exchange
Final Rank	7
Fastest Section Time (Section)	0:11.03 (400m)
Top Speed [km/h] (Section)	66.8 (400m)
Race State	Finished



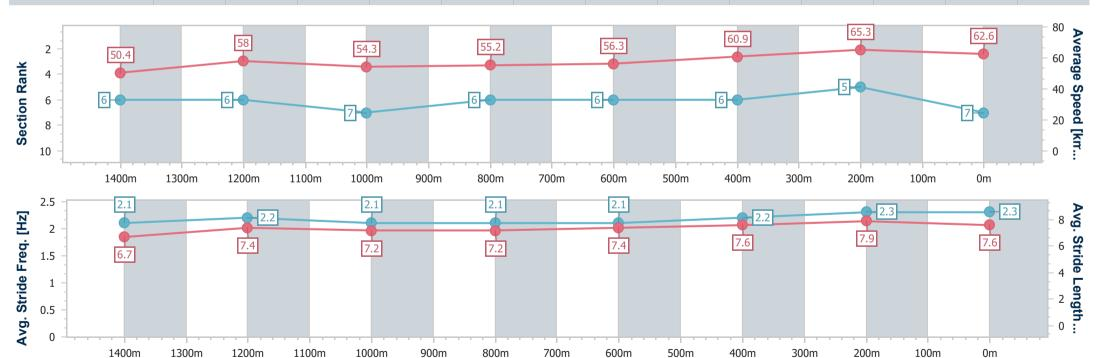
Race 3: COASTLINE BMW X5 No Metro Wins Handicap - 1600m



28 January 2023 - 13:13

Track Rating: Good 4, Weather: Fine, Rail Position: True

Section	Overall	1400m	1200m	1000m	800m	600m	400m	200m		
Section Times	1:40.31 [7] (0:14.29)	1:26.02 [6] (0:12.46)	1:13.56 [6] (0:13.31)	1:00.25 [7] (0:13.10)	0:47.15 [6] (0:12.83)	0:34.32 [6] (0:11.79)	0:22.53 [6] (0:11.03)	0:11.50 [5] (0:11.50)		
Average Speed [km/h]	50.4	58.0	54.3	55.2	56.3	60.9	65.3	62.6		
Top Speed [km/h]	62.3	61.4	56.3	56.4	57.8	63.3	66.8	66.0		
Avg. Dist. to Rail [m]	4.8	2.4	2.9	2.3	0.5	0.5	3.8	4.1		
Avg. Stride Freq. [Hz]	2.1	2.2	2.1	2.1	2.1	2.2	2.3	2.3		
Avg. Stride Length [m]	6.7	7.4	7.2	7.2	7.4	7.6	7.9	7.6		



Report Created: Sat 28 January 2023 13:33 GMT+10

[] Ranking at each section and finish

-:--- No data available at this section

NA No data available

Page 9/11



# Horse/Jockey Name Ruby's Lad Final Rank 8 Fastest Section Time (Section) 0:11.21 (400m) Top Speed [km/h] (Section) 65.5 (400m) Race State Finished



### **Sunshine Coast QLD Professional**

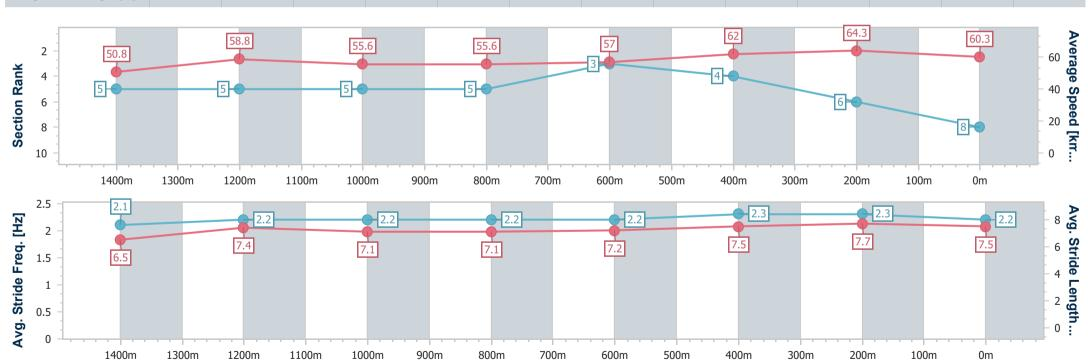
Race 3: COASTLINE BMW X5 No Metro Wins Handicap - 1600m



28 January 2023 - 13:13

Track Rating: Good 4, Weather: Fine, Rail Position: True

Section	Overall	1400m	1200m	1000m	800m	600m	400m	200m			
Section Times	1:40.51 [8] (0:14.18)	1:26.33 [5] (0:12.36)	1:13.97 [5] (0:13.03)	1:00.94 [5] (0:13.08)	0:47.86 [5] (0:12.84)	0:35.02 [3] (0:11.86)	0:23.16 [4] (0:11.21)	0:11.95 [6] (0:11.95)			
Average Speed [km/h]	50.8	58.8	55.6	55.6	57.0	62.0	64.3	60.3			
Top Speed [km/h]	61.5	60.8	56.7	56.3	58.8	64.0	65.5	62.1			
Avg. Dist. to Rail [m]	11.2	5.1	5.5	5.2	2.9	3.3	5.9	4.7			
Avg. Stride Freq. [Hz]	2.1	2.2	2.2	2.2	2.2	2.3	2.3	2.2			
Avg. Stride Length [m]	6.5	7.4	7.1	7.1	7.2	7.5	7.7	7.5			



Report Created: Sat 28 January 2023 13:33 GMT+10

[] Ranking at each section and finish

-:--.- No data available at this section

NA No data available

Page 10/11



Horse/Jockey Name	Shadie Milly
Final Rank	9
Fastest Section Time (Section)	0:11.54 (400m)
Top Speed [km/h] (Section)	63.5 (600m)
Race State	Finished



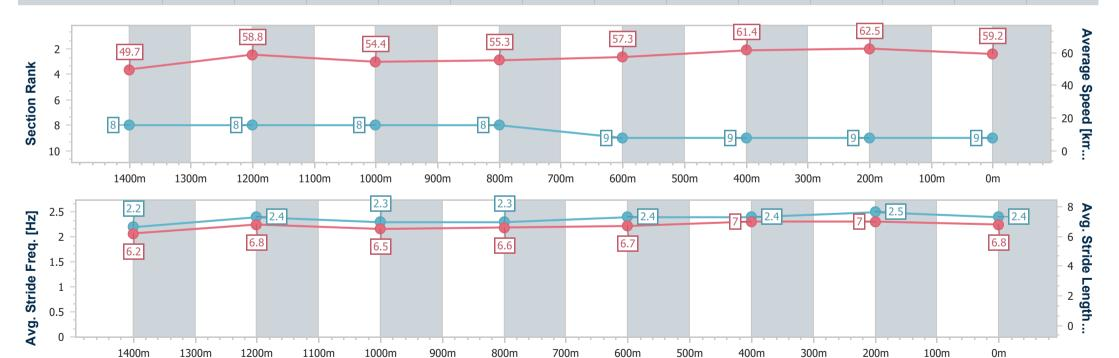
Race 3: COASTLINE BMW X5 No Metro Wins Handicap - 1600m



28 January 2023 - 13:13

Track Rating: Good 4, Weather: Fine, Rail Position: True

Section	Overall	1400m	1200m	1000m	800m	600m	400m	200m			
Section Times	1:41.56 [9] (0:14.49)	1:27.07 [8] (0:12.34)	1:14.73 [8] (0:13.32)	1:01.41 [8] (0:13.13)	0:48.28 [8] (0:12.73)	0:35.55 [9] (0:11.86)	0:23.69 [9] (0:11.54)	0:12.15 [9] (0:12.15)			
Average Speed [km/h]	49.7	58.8	54.4	55.3	57.3	61.4	62.5	59.2			
Top Speed [km/h]	60.4	60.1	55.8	56.4	60.6	63.5	63.2	62.3			
Avg. Dist. to Rail [m]	8.6	4.0	4.1	3.6	2.4	1.8	6.0	5.2			
Avg. Stride Freq. [Hz]	2.2	2.4	2.3	2.3	2.4	2.4	2.5	2.4			
Avg. Stride Length [m]	6.2	6.8	6.5	6.6	6.7	7.0	7.0	6.8			



Report Created: Sat 28 January 2023 13:33 GMT+10

[] Ranking at each section and finish

-:--- No data available at this section

NA No data available



Page 11/11