

Ipswich QLD Professional

Race 4: THE BARN FAMILY RESTAURANT Class 4 Handicap - 1080m

02 February 2023 - 15:18



Track Rating: Soft 5, Weather: Fine, Rail Position: True Entire Course

Secti Field		S				Overall 1:00.93 (0:05.93)	1000m 0:55.00 (0:11.14)	800m 0:43.86 (0:10.79)	600m 0:33.07 (0:10.89)	400m 0:22.18 (0:10.96)	200m 0:11.22 (0:11.22)		Last 600m 0:33.07	
Rank	TAI	B Horse/Jockey	Barrier	Top Speed [km/h]	Fastest Section							Margin		Distance Travelled [m]
1	3	NED'S GULLY	1	67.4	0:06.14	1:00.93 [1]	0:54.79 [4]	0:43.72 [2]	0:33.03 [1]	0:22.07 [2]	0:11.22 [1]	1:00.94	0:33.03	
		Jaden Lloyd		800m	Overall	(0:06.14)	(0:11.07)	(0:10.69)	(0:10.96)	(0:10.85)	(0:11.22)			
2	2	OCEAN EMPEROR	8	69.2	0:06.11	1:01.08 [2]	0:54.97 [3]	0:43.59 [5]	0:32.96 [5]	0:22.01 [5]	0:11.13 [3]	0.8L	0:32.96	+4
		Corey Bayliss		800m	Overall	(0:06.11)	(0:11.38)	(0:10.63)	(0:10.95)	(0:10.88)	(0:11.13)			
3	1	STORMY ROCK	4	68.2	0:06.14	1:01.14 [3]	0:55.00 [4]	0:43.70 [4]	0:33.05 [4]	0:22.11 [4]	0:11.14 [4]	1.1L	0:33.05	+0
		James Orman		800m	Overall	(0:06.14)	(0:11.30)	(0:10.65)	(0:10.94)	(0:10.97)	(0:11.14)			
4	5	TURBOART	6	66.8	0:05.93	1:01.65 [4]	0:55.72 [1]	0:44.58 [1]	0:33.78 [2]	0:22.90 [1]	0:11.82 [2]	3.9L	0:33.78	-1
		Cody Collis		600m	Overall	(0:05.93)	(0:11.14)	(0:10.80)	(0:10.88)	(0:11.08)	(0:11.82)			
5	8	DREAM SONG	5	68.0	0:06.02	1:01.74 [5]	0:55.72 [2]	0:44.57 [3]	0:33.88 [3]	0:22.89 [3]	0:11.61 [5]	4.4L	0:33.88	+3
		Wendy Peel		800m	Overall	(0:06.02)	(0:11.15)	(0:10.69)	(0:10.99)	(0:11.28)	(0:11.61)			
6	4	SAM'S A NATURAL	7	68.3	0:06.36	1:02.43 [6]	0:56.07 [6]	0:44.66 [6]	0:34.02 [6]	0:23.16 [6]	0:12.06 [6]	8.4L	0:34.02	+0
		Micheal Hellyer		800m	Overall	(0:06.36)	(0:11.41)	(0:10.64)	(0:10.86)	(0:11.10)	(0:12.06)			

Scratched: Roadhouse (#6), Groomed (#7)

Report Created: Thu 2 February 2023 15:45 GMT+ (Note: Timing is based on position data)

[] Ranking at each section and finish

-:--- No data available at this section

NA No data available

SCN Saddle cloth number DNF Did not finish

DNT Did not track

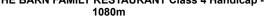


Page 1/7

Horse/Jockey Name	Ned's Gully
Final Rank	1
Fastest Section Time (Section)	0:06.14 (Overall)
Top Speed [km/h] (Section)	67.4 (800m)
Race State	Finished



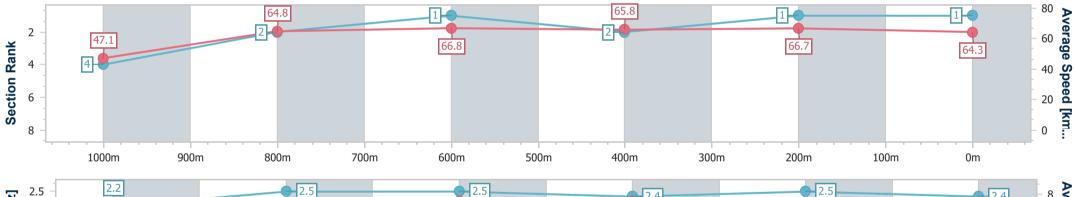
Race 4: THE BARN FAMILY RESTAURANT Class 4 Handicap -

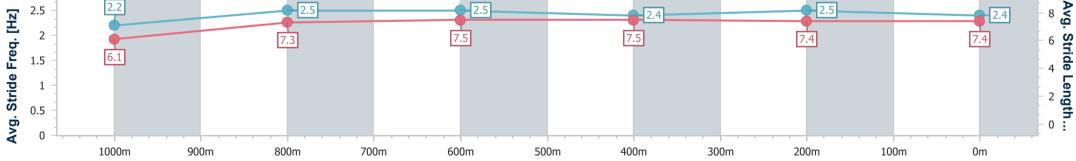




02 February 2023 - 15:18 Track Rating: Soft 5, Weather: Fine, Rail Position: True Entire Course

Section	Overall	1000m	800m	600m	400m	200m				
Section Times	1:00.93 [1] (0:06.14)	0:54.79 [4] (0:11.07)	0:43.72 [2] (0:10.69)	0:33.03 [1] (0:10.96)	0:22.07 [2] (0:10.85)	0:11.22 [1] (0:11.22)				
Average Speed [km/h]	47.1	64.8	66.8	65.8	66.7	64.3				
Top Speed [km/h]	59.0	66.3	67.4	66.8	67.3	66.6				
Avg. Dist. to Rail [m]	10.4	2.4	2.1	0.5	2.1	4.3				
Avg. Stride Freq. [Hz]	2.2	2.5	2.5	2.4	2.5	2.4				
Avg. Stride Length [m]	6.1	7.3	7.5	7.5	7.4	7.4				





Report Created: Thu 2 February 2023 15:45 GMT+10

[] Ranking at each section and finish

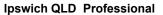
-:--- No data available at this section

NA No data available

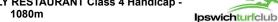


Page 2/7

Horse/Jockey Name	Ocean Emperor
Final Rank	2
Fastest Section Time (Section)	0:06.11 (Overall)
Top Speed [km/h] (Section)	69.2 (800m)
Race State	Finished



Race 4: THE BARN FAMILY RESTAURANT Class 4 Handicap -

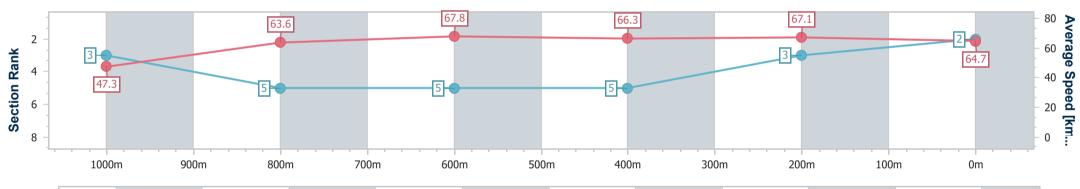


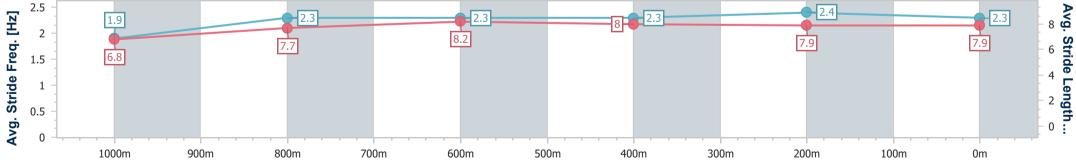
Page 3/7

data processed by

02 February 2023 - 15:18 Track Rating: Soft 5, Weather: Fine, Rail Position: True Entire Course

Section	Overall	1000m	800m	600m	400m	200m				
Section Times	1:01.08 [2] (0:06.11)	0:54.97 [3] (0:11.38)	0:43.59 [5] (0:10.63)	0:32.96 [5] (0:10.95)	0:22.01 [5] (0:10.88)	0:11.13 [3] (0:11.13)				
Average Speed [km/h]	47.3	63.6	67.8	66.3	67.1	64.7				
Top Speed [km/h]	56.1	67.1	69.2	67.1	67.7	66.9				
Avg. Dist. to Rail [m]	15.8	3.6	0.3	2.0	4.2	6.3				
Avg. Stride Freq. [Hz]	1.9	2.3	2.3	2.3	2.4	2.3				
Avg. Stride Length [m]	6.8	7.7	8.2	8.0	7.9	7.9				





Report Created: Thu 2 February 2023 15:45 GMT+10

Ranking at each section and finish []

No data available at this section $\{a_i^*\}_{i=1,\dots,n-1}$

No data available NA

Horse/Jockey Name	Stormy Rock
Final Rank	3
Fastest Section Time (Section)	0:06.14 (Overall)
Top Speed [km/h] (Section)	68.2 (800m)
Race State	Finished



Race 4: THE BARN FAMILY RESTAURANT Class 4 Handicap -1080m

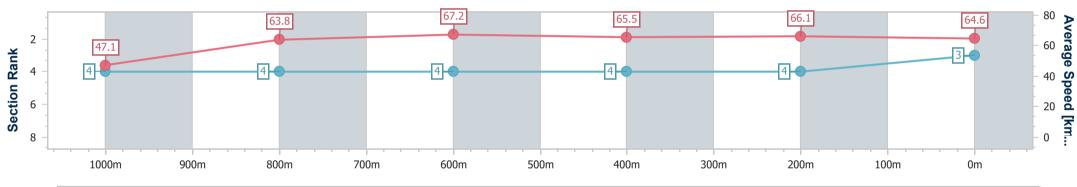


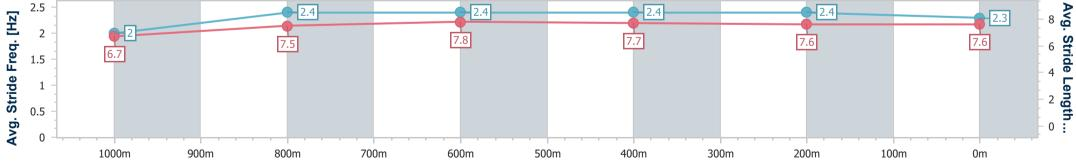
Page 4/7

data processed by

02 February 2023 - 15:18 Track Rating: Soft 5, Weather: Fine, Rail Position: True Entire Course

Section	Overall	1000m	800m	600m	400m	200m				
Section Times	1:01.14 [3] (0:06.14)	0:55.00 [4] (0:11.30)	0:43.70 [4] (0:10.65)	0:33.05 [4] (0:10.94)	0:22.11 [4] (0:10.97)	0:11.14 [4] (0:11.14)				
Average Speed [km/h]	47.1	63.8	67.2	65.5	66.1	64.6				
Top Speed [km/h]	58.2	65.7	68.2	66.7	66.8	66.5				
Avg. Dist. to Rail [m]	12.1	2.9	1.3	0.9	2.1	3.0				
Avg. Stride Freq. [Hz]	2.0	2.4	2.4	2.4	2.4	2.3				
Avg. Stride Length [m]	6.7	7.5	7.8	7.7	7.6	7.6				





Report Created: Thu 2 February 2023 15:45 GMT+10

Ranking at each section and finish []

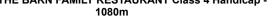
No data available at this section $\{a_i^*\}_{i=1,\dots,n-1}$

No data available NA

Horse/Jockey Name	Turboart
Final Rank	4
Fastest Section Time (Section)	0:05.93 (Overall)
Top Speed [km/h] (Section)	66.8 (600m)
Race State	Finished



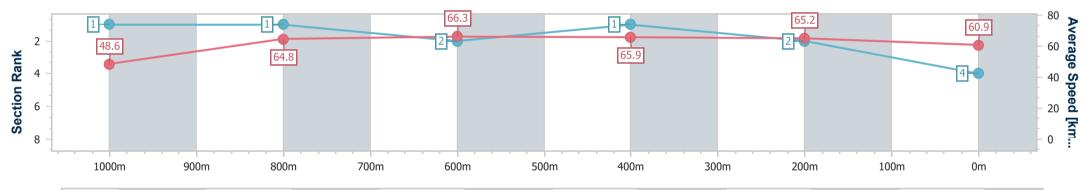
Race 4: THE BARN FAMILY RESTAURANT Class 4 Handicap -

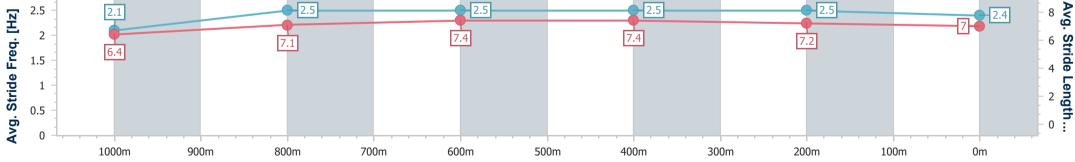




02 February 2023 - 15:18 Track Rating: Soft 5, Weather: Fine, Rail Position: True Entire Course

Section	Overall	1000m	800m	600m	400m	200m		
Section Times	1:01.65 [4] (0:05.93)	0:55.72 [1] (0:11.14)	0:44.58 [1] (0:10.80)	0:33.78 [2] (0:10.88)	0:22.90 [1] (0:11.08)	0:11.82 [2] (0:11.82)		
Average Speed [km/h]	48.6	64.8	66.3	65.9	65.2	60.9		
Top Speed [km/h]	58.9	66.6	66.8	66.8	66.5	63.5		
Avg. Dist. to Rail [m]	13.9	3.6	1.7	1.1	1.0	1.4		
Avg. Stride Freq. [Hz]	2.1	2.5	2.5	2.5	2.5	2.4		
Avg. Stride Length [m]	6.4	7.1	7.4	7.4	7.2	7.0		





Report Created: Thu 2 February 2023 15:45 GMT+10

Ranking at each section and finish []

No data available at this section $\{a_i^*\}_{i=1,\dots,n-1}$

No data available NA



Page 5/7

Horse/Jockey Name	Dream Song
Final Rank	5
Fastest Section Time (Section)	0:06.02 (Overall)
Top Speed [km/h] (Section)	68.0 (800m)
Race State	Finished

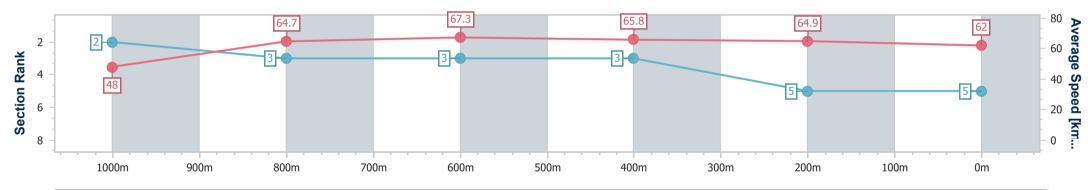


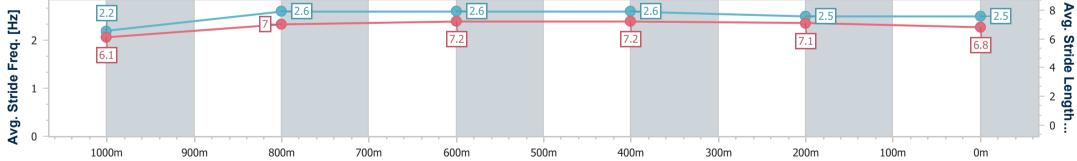
Race 4: THE BARN FAMILY RESTAURANT Class 4 Handicap - 1080m



02 February 2023 - 15:18 Track Rating: Soft 5, Weather: Fine, Rail Position: True Entire Course

Section	Overall	1000m	800m	600m	400m	200m				
Section Times	1:01.74 [5] (0:06.02)	0:55.72 [2] (0:11.15)	0:44.57 [3] (0:10.69)	0:33.88 [3] (0:10.99)	0:22.89 [3] (0:11.28)	0:11.61 [5] (0:11.61)				
Average Speed [km/h]	48.0	64.7	67.3	65.8	64.9	62.0				
Top Speed [km/h]	58.7	67.1	68.0	67.1	65.3	65.0				
Avg. Dist. to Rail [m]	11.6	2.7	0.5	1.2	4.3	5.1				
Avg. Stride Freq. [Hz]	2.2	2.6	2.6	2.6	2.5	2.5				
Avg. Stride Length [m]	6.1	7.0	7.2	7.2	7.1	6.8				





Report Created: Thu 2 February 2023 15:45 GMT+10

[] Ranking at each section and finish

-:--- No data available at this section

NA No data available

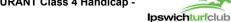


Page 6/7

Horse/Jockey Name	Sam's A Natural
Final Rank	6
Fastest Section Time (Section)	0:06.36 (Overall)
Top Speed [km/h] (Section)	68.3 (800m)
Race State	Finished

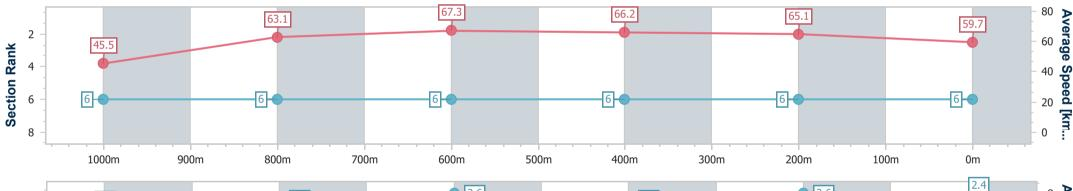


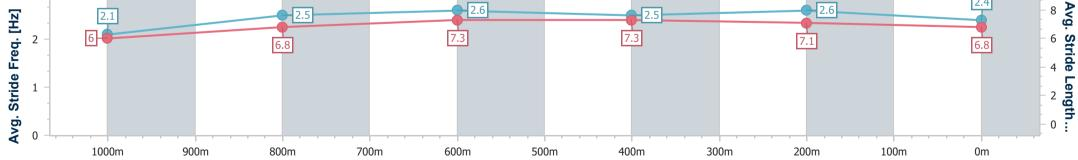
Race 4: THE BARN FAMILY RESTAURANT Class 4 Handicap -1080m



02 February 2023 - 15:18 Track Rating: Soft 5, Weather: Fine, Rail Position: True Entire Course

Section	Overall	1000m	800m	600m	400m	200m				
Section Times	1:02.43 [6] (0:06.36)	0:56.07 [6] (0:11.41)	0:44.66 [6] (0:10.64)	0:34.02 [6] (0:10.86)	0:23.16 [6] (0:11.10)	0:12.06 [6] (0:12.06)				
Average Speed [km/h]	45.5	63.1	67.3	66.2	65.1	59.7				
Top Speed [km/h]	56.8	65.4	68.3	67.5	66.0	63.8				
Avg. Dist. to Rail [m]	14.7	2.5	1.4	0.5	1.2	0.6				
Avg. Stride Freq. [Hz]	2.1	2.5	2.6	2.5	2.6	2.4				
Avg. Stride Length [m]	6.0	6.8	7.3	7.3	7.1	6.8				





Report Created: Thu 2 February 2023 15:45 GMT+10

Ranking at each section and finish []

No data available at this section $\{a_i^*\}_{i=1,\dots,n-1}$

No data available NA



Page 7/7