

Race 4: MCGARRY EQUINE VETERINARY SERVICES BENCHMARK 58 Handicap - 1200m

03 February 2023 - 19:39



Track Rating: Good 4, Weather: Fine, Rail Position: +2m

Secti Field	on Times	;				Overall 1:12.12 (0:13.61)	1000m 0:58.51 (0:11.18)	800m 0:47.33 (0:11.68)	600m 0:35.65 (0:11.97)	400m 0:23.68 (0:11.61)	200m 0:12.07 (0:12.07)		Last 600m 0:35.65	
Rank	TAE	Horse/Jockey	Barrier	Top Speed [km/h]	Fastest Section							Margin		Distance Travelled [m]
1	19	VITAL SOURCE	2	65.4	0:11.26	1:12.12 [1]	0:57.97 [6]	0:46.53 [6]	0:34.82 [6]	0:23.19 [4]	0:11.93 [1]	1:12.12	0:34.82	
		Justin Huxtable		400m	400m	(0:14.15)	(0:11.44)	(0:11.71)	(0:11.63)	(0:11.26)	(0:11.93)			
2	1	NAY TO REMEMBER	6	64.8	0:11.37	1:12.33 [2]	0:58.37 [5]	0:46.96 [5]	0:35.34 [5]	0:23.57 [6]	0:12.20 [5]	1L	0:35.34	+2
		Bailey Wheeler		400m	400m	(0:13.96)	(0:11.41)	(0:11.62)	(0:11.77)	(0:11.37)	(0:12.20)			
3	5	CHIEF ARTIE	11	66.7	0:11.05	1:12.34 [3]	0:58.60 [3]	0:47.55 [1]	0:35.83 [2]	0:23.81 [2]	0:12.28 [3]	1.1L	0:35.83	+2
		James Orman		Overall	1000m	(0:13.74)	(0:11.05)	(0:11.72)	(0:12.02)	(0:11.53)	(0:12.28)			
4	21	STREET FIGHTER	7	64.5	0:11.38	1:12.48 [4]	0:58.31 [7]	0:46.78 [7]	0:35.02 [8]	0:23.43 [8]	0:12.05 [8]	1.9L	0:35.02	-1
		Ryan Wiggins		400m	400m	(0:14.17)	(0:11.53)	(0:11.76)	(0:11.59)	(0:11.38)	(0:12.05)			
5	12	KAZZA'S JET	1	64.7	0:11.33	1:12.49 [5]	0:58.64 [4]	0:47.29 [4]	0:35.56 [4]	0:23.77 [5]	0:12.44 [4]	2L	0:35.56	-2
		Matthew Powell		400m	400m	(0:13.85)	(0:11.35)	(0:11.73)	(0:11.79)	(0:11.33)	(0:12.44)			
6	24	ABOVE THE SKY	3	63.7	0:11.39	1:12.50 [6]	0:58.15 [8]	0:46.64 [8]	0:34.91 [7]	0:23.52 [7]	0:12.11 [6]	2.1L	0:34.91	-3
		Taylor Marshall		600m	600m	(0:14.35)	(0:11.51)	(0:11.73)	(0:11.39)	(0:11.41)	(0:12.11)			
7	2	TUSCANY BOUND	8	65.0	0:11.23	1:12.56 [7]	0:58.18 [10]	0:46.51 [10]	0:34.74 [11]	0:23.25 [12]	0:12.02 [10]	2.3L	0:34.74	-5
		Nikita Beriman		600m	400m	(0:14.38)	(0:11.67)	(0:11.77)	(0:11.49)	(0:11.23)	(0:12.02)			
8	8	BOOMBRASSTIC	4	65.1	0:11.27	1:12.72 [8]	0:59.09 [1]	0:47.82 [2]	0:36.25 [1]	0:24.28 [1]	0:12.62 [2]	3.1L	0:36.25	+0
		Micheal Hellyer		1000m	1000m	(0:13.63)	(0:11.27)	(0:11.57)	(0:11.97)	(0:11.66)	(0:12.62)			
9	20	VAIN FOX	9	64.8	0:11.36	1:12.76 [9]	0:58.45 [8]	0:46.82 [9]	0:35.24 [9]	0:23.67 [9]	0:12.31 [9]	3.3L	0:35.24	+0
		Tiffani Brooker		400m	400m	(0:14.31)	(0:11.63)	(0:11.58)	(0:11.57)	(0:11.36)	(0:12.31)			
10	10	KERNEL BOOM	14	66.2	0:11.20	1:12.81 [10]	0:58.23 [13]	0:46.59 [13]	0:35.04 [13]	0:23.60 [13]	0:12.40 [11]	3.5L	0:35.04	+1
		Cody Collis		400m	400m	(0:14.58)	(0:11.64)	(0:11.55)	(0:11.44)	(0:11.20)	(0:12.40)			

Scratched: Moveitmoveit (#3), Badgers Nuts (#4), Belistic Man (#6), Better Explain (#9), Barbary Royale (#11), Sooblond (#13), Smashingplates (#14), Sizzling Gal (#16), Bulsara (#17), Gallery Master (#22)

Report Created: Fri 3 February 2023 20:31 GMT+1 (Note: Timing is based on position data)

Ranking at each section and finish
No data available at this section

NA No data available

SCN Saddle cloth number
DNF Did not finish

DNT Did not linish



Page 1/16



Race 4: MCGARRY EQUINE VETERINARY SERVICES BENCHMARK 58 Handicap - 1200m



03 February 2023 - 19:39

Track Rating: Good 4, Weather: Fine, Rail Position: +2m

Section Field						Overall 1:12.12 (0:13.61)	1000m 0:58.51 (0:11.18)	800m 0:47.33 (0:11.68)	600m 0:35.65 (0:11.97)	400m 0:23.68 (0:11.61)	200m 0:12.07 (0:12.07)		Last 600m 0:35.65	
Rank	TAB	Horse/Jockey	Barrier	Top Speed [km/h]	Fastest Section							Margin		Distance Travelled [m]
11	18	SCREAM QUEEN	5	65.6	0:11.25	1:12.91 [11]	0:59.30 [2]	0:48.05 [3]	0:36.31 [3]	0:24.46 [3]	0:12.75 [6]	4L	0:36.31	-2
		Dale Smith		1000m	1000m	(0:13.61)	(0:11.25)	(0:11.74)	(0:11.85)	(0:11.71)	(0:12.75)			
12	7	BLAZE SEVEN	13	64.8	0:11.40	1:13.08 [12]	0:58.49 [12]	0:46.99 [11]	0:35.21 [12]	0:23.81 [11]	0:12.31 [12]	5L	0:35.21	+1
		Lani Allen		600m	600m	(0:14.59)	(0:11.50)	(0:11.78)	(0:11.40)	(0:11.50)	(0:12.31)			
13	23	AMBER ONE	18	63.8	0:11.45	1:13.45 [13]	0:58.59 [14]	0:47.01 [14]	0:35.35 [14]	0:23.89 [14]	0:12.44 [14]	7L	0:35.35	-2
		Nathan Thomas		400m	400m	(0:14.86)	(0:11.58)	(0:11.66)	(0:11.46)	(0:11.45)	(0:12.44)			
14	15	PARISIAN LADY	15	64.9	0:11.45	1:13.92 [14]	0:59.44 [11]	0:47.77 [12]	0:36.24 [10]	0:24.79 [10]	0:13.18 [13]	9.5L	0:36.24	+3
		Samantha Collett		600m	600m	(0:14.48)	(0:11.67)	(0:11.53)	(0:11.45)	(0:11.61)	(0:13.18)			

Scratched: Moveitmoveit (#3), Badgers Nuts (#4), Belistic Man (#6), Better Explain (#9), Barbary Royale (#11), Sooblond (#13), Smashingplates (#14), Sizzling Gal (#16), Bulsara (#17), Gallery Master (#22)

Report Created: Fri 3 February 2023 20:31 GMT+1 (Note: Timing is based on position data)

[] Ranking at each section and finish .:-..- No data available at this section

No data available

NA

SCN Saddle cloth number
DNF Did not finish
DNT Did not track





Horse/Jockey Name	Vital Source
Final Rank	1
Fastest Section Time (Section)	0:11.26 (400m)
Top Speed [km/h] (Section)	65.4 (400m)
Race State	Finished



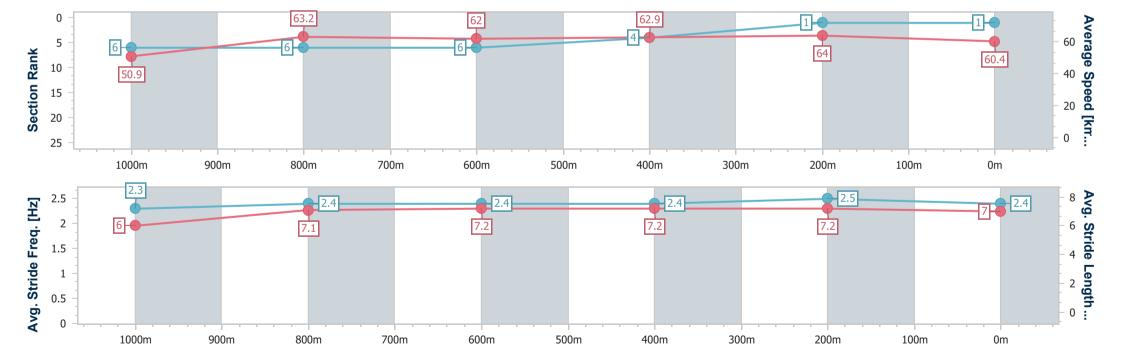
Race 4: MCGARRY EQUINE VETERINARY SERVICES BENCHMARK 58 Handicap - 1200m



03 February 2023 - 19:39

Track Rating: Good 4, Weather: Fine, Rail Position: +2m

Section	Overall	1000m	900m	600m	400m	200m
Section	Overall	1000m	800m	600m	400m	200m
Section Times	1:12.12 [1] (0:14.15)	0:57.97 [6] (0:11.44)	0:46.53 [6] (0:11.71)	0:34.82 [6] (0:11.63)	0:23.19 [4] (0:11.26)	0:11.93 [1] (0:11.93)
Average Speed [km/h]	50.9	63.2	62.0	62.9	64.0	60.4
Top Speed [km/h]	63.1	63.9	63.5	64.9	65.4	64.9
Avg. Dist. to Rail [m]	3.4	2.3	1.7	2.6	4.9	3.9
Avg. Stride Freq. [Hz]	2.3	2.4	2.4	2.4	2.5	2.4
Avg. Stride Length [m]	6.0	7.1	7.2	7.2	7.2	7.0



Report Created: Fri 3 February 2023 20:31 GMT+10

[] Ranking at each section and finish

-:--- No data available at this section





Horse/Jockey Name	Nay To Remember
Final Rank	2
Fastest Section Time (Section)	0:11.37 (400m)
Top Speed [km/h] (Section)	64.8 (400m)
Race State	Finished



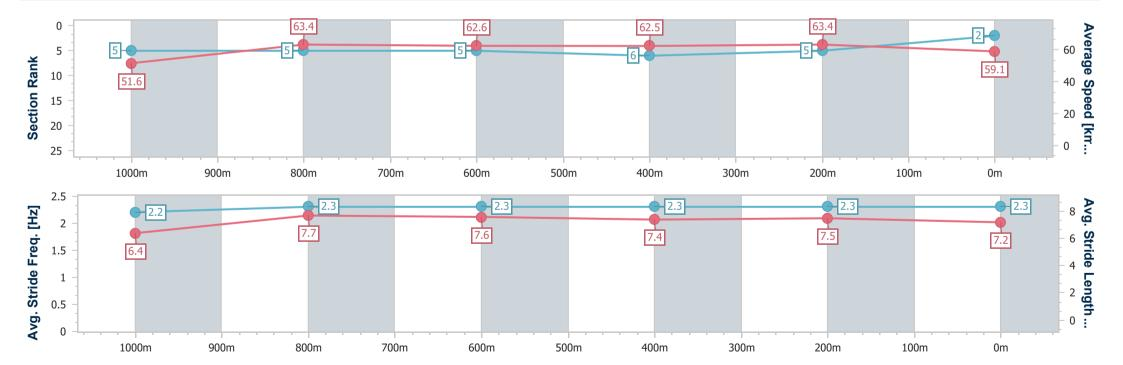
Race 4: MCGARRY EQUINE VETERINARY SERVICES BENCHMARK 58 Handicap - 1200m



03 February 2023 - 19:39

Track Rating: Good 4, Weather: Fine, Rail Position: +2m

Section	Overall	1000m	800m	600m	400m	200m
Section Times	1:12.33 [2] (0:13.96)	0:58.37 [5] (0:11.41)	0:46.96 [5] (0:11.62)	0:35.34 [5] (0:11.77)	0:23.57 [6] (0:11.37)	0:12.20 [5] (0:12.20)
verage Speed [km/h]	51.6	63.4	62.6	62.5	63.4	59.1
Top Speed [km/h]	64.4	64.7	63.4	63.8	64.8	62.0
Avg. Dist. to Rail [m]	6.0	2.8	1.5	3.7	6.3	7.9
Avg. Stride Freq. [Hz]	2.2	2.3	2.3	2.3	2.3	2.3
Avg. Stride Length [m]	6.4	7.7	7.6	7.4	7.5	7.2



Report Created: Fri 3 February 2023 20:31 GMT+10

No data available at this section

[] Ranking at each section and finish

NA No data available

-0----





Horse/Jockey Name	Chief Artie
Final Rank	3
Fastest Section Time (Section)	0:11.05 (1000m)
Top Speed [km/h] (Section)	66.7 (Overall)
Race State	Finished



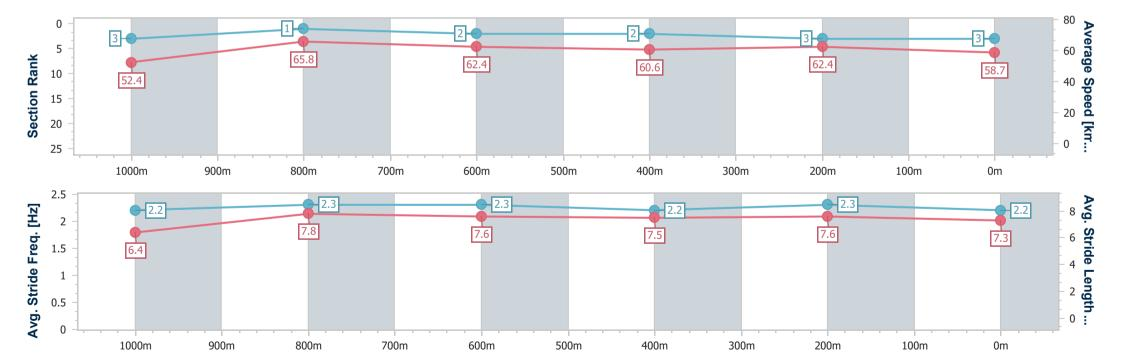
Race 4: MCGARRY EQUINE VETERINARY SERVICES BENCHMARK 58 Handicap - 1200m



03 February 2023 - 19:39

Track Rating: Good 4, Weather: Fine, Rail Position: +2m

Section	Overall	1000m	800m	600m	400m	200m
Section Times	1:12.34 [3] (0:13.74)	0:58.60 [3] (0:11.05)	0:47.55 [1] (0:11.72)	0:35.83 [2] (0:12.02)	0:23.81 [2] (0:11.53)	0:12.28 [3] (0:12.28)
Average Speed [km/h]	52.4	65.8	62.4	60.6	62.4	58.7
Top Speed [km/h]	66.7	66.6	63.1	61.4	63.3	62.4
Avg. Dist. to Rail [m]	10.2	4.8	2.5	2.2	3.2	3.7
Avg. Stride Freq. [Hz]	2.2	2.3	2.3	2.2	2.3	2.2
Avg. Stride Length [m]	6.4	7.8	7.6	7.5	7.6	7.3



Report Created: Fri 3 February 2023 20:31 GMT+10

Ranking at each section and finish []

No data available at this section No data available NA

-0----





Horse/Jockey Name	Street Fighter
Final Rank	4
Fastest Section Time (Section)	0:11.38 (400m)
Top Speed [km/h] (Section)	64.5 (400m)
Race State	Finished



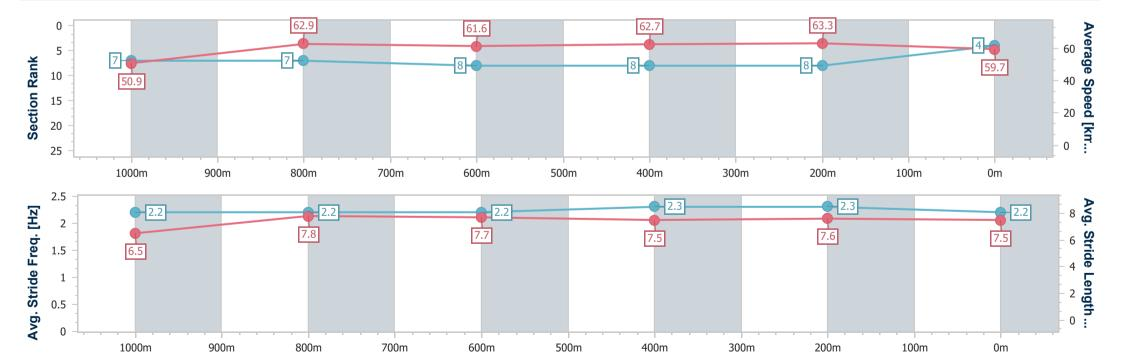
Race 4: MCGARRY EQUINE VETERINARY SERVICES BENCHMARK 58 Handicap - 1200m



03 February 2023 - 19:39

Track Rating: Good 4, Weather: Fine, Rail Position: +2m

Section	Overall	1000m	800m	600m	400m	200m
Section Times	1:12.48 [4] (0:14.17)	0:58.31 [7] (0:11.53)	0:46.78 [7] (0:11.76)	0:35.02 [8] (0:11.59)	0:23.43 [8] (0:11.38)	0:12.05 [8] (0:12.05)
Average Speed [km/h]	50.9	62.9	61.6	62.7	63.3	59.7
Top Speed [km/h]	63.3	63.9	62.6	63.4	64.5	62.6
Avg. Dist. to Rail [m]	7.3	3.4	0.9	1.7	3.8	5.8
Avg. Stride Freq. [Hz]	2.2	2.2	2.2	2.3	2.3	2.2
Avg. Stride Length [m]	6.5	7.8	7.7	7.5	7.6	7.5



Report Created: Fri 3 February 2023 20:31 GMT+10

[] Ranking at each section and finish

-:--- No data available at this section

NA No data available



Page 6/16



Horse/Jockey Name	Kazza's Jet
Final Rank	5
Fastest Section Time (Section)	0:11.33 (400m)
Top Speed [km/h] (Section)	64.7 (400m)
Race State	Finished



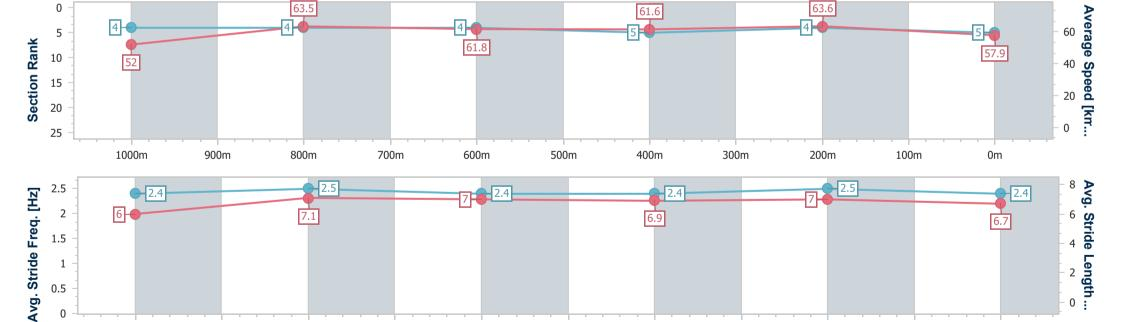
Race 4: MCGARRY EQUINE VETERINARY SERVICES BENCHMARK 58 Handicap - 1200m



03 February 2023 - 19:39

Track Rating: Good 4, Weather: Fine, Rail Position: +2m

Section	Overall	1000m	800m	600m	400m	200m
Section Times	1:12.49 [5] (0:13.85)	0:58.64 [4] (0:11.35)	0:47.29 [4] (0:11.73)	0:35.56 [4] (0:11.79)	0:23.77 [5] (0:11.33)	0:12.44 [4] (0:12.44)
Average Speed [km/h]	52.0	63.5	61.8	61.6	63.6	57.9
Top Speed [km/h]	64.2	64.3	62.9	62.8	64.7	61.7
Avg. Dist. to Rail [m]	2.9	1.9	1.1	1.5	1.4	1.3
Avg. Stride Freq. [Hz]	2.4	2.5	2.4	2.4	2.5	2.4
Avg. Stride Length [m]	6.0	7.1	7.0	6.9	7.0	6.7



500m

400m

300m

200m

Report Created: Fri 3 February 2023 20:31 GMT+10

900m

800m

700m

600m

Ranking at each section and finish []

No data available at this section -0----No data available NA

1000m

0

0m

Page 7/16



Horse/Jockey Name Above The Sky Final Rank 6 Fastest Section Time (Section) Top Speed [km/h] (Section) Race State Above The Sky 6 0:11.39 (600m) Finished



Sunshine Coast QLD Professional

Race 4: MCGARRY EQUINE VETERINARY SERVICES BENCHMARK 58 Handicap - 1200m



03 February 2023 - 19:39

Track Rating: Good 4, Weather: Fine, Rail Position: +2m

Section	Overall	1000m	800m	600m	400m	200m						
Section Times	1:12.50 [6] (0:14.35)	0:58.15 [8] (0:11.51)	0:46.64 [8] (0:11.73)	0:34.91 [7] (0:11.39)	0:23.52 [7] (0:11.41)	0:12.11 [6] (0:12.11)						
Average Speed [km/h] 50.2	62.9	61.9	63.3	63.2	59.4						
Top Speed [km/h]	62.1	63.2	63.0	63.7	63.7	61.9						
Avg. Dist. to Rail [m]	4.2	2.3	1.5	0.4	1.5	3.4						
Avg. Stride Freq. [Hz	2.2	2.3	2.3	2.4	2.4	2.3						
Avg. Stride Length [m	6.2	7.1	7.1	7.0	7.0	6.8						
0 - 5 - 50.2 8 - 10 - 15 - 20 - 25 - 25 - 25		8			7		7		63.2		6	Average Speed [km
1000n	n 900m	800)m	700m	600m	500m	400m	300m	200m	100m	0m	
2.5 - 2.2 Page 1.5 - 6.2 Page 1.5 Page 1.5 - 6.2 Page 1.5 Page			2.3		7.1		7 2.4		7 2.4		2.3	Avg. Stride

500m

400m

300m

200m

Report Created: Fri 3 February 2023 20:31 GMT+10

900m

800m

700m

600m

[] Ranking at each section and finish

-:--- No data available at this section

1000m

NA No data available



0m



Horse/Jockey Name	Tuscany Bound
Final Rank	7
Fastest Section Time (Section)	0:11.23 (400m)
Top Speed [km/h] (Section)	65.0 (600m)
Race State	Finished



Race 4: MCGARRY EQUINE VETERINARY SERVICES BENCHMARK 58 Handicap - 1200m



03 February 2023 - 19:39

Track Rating: Good 4, Weather: Fine, Rail Position: +2m

								g	.,	,		
Section	Overall	1000m	800m	600m	400m	200m						
Section Times	1:12.56 [7] (0:14.38)	0:58.18 [10] (0:11.67)	0:46.51 [10] (0:11.77)	0:34.74 [11] (0:11.49)	0:23.25 [12] (0:11.23)	0:12.02 [10] (0:12.02)						
Average Speed [km/h]	50.1	62.1	62.1	64.2	64.2	59.9						
Top Speed [km/h]	61.7	62.5	62.8	65.0	65.0	63.0						
Avg. Dist. to Rail [m]	7.8	3.2	2.4	4.2	5.7	8.0						
Avg. Stride Freq. [Hz]	2.2	2.2	2.2	2.3	2.2	2.2						
vg. Stride Length [m]	6.4	7.7	7.8	7.7	7.9	7.5						
0 - 5 - 50.1 10 10 20 - 25 - 1000m	000	10		700	62.1	FOOre	12	200-20	10	10000	7	- 60 - 40 - 20 - 0
1000m 2.5 2 1.5 0.5 0	900m	800	2.2	700m	600m	500m	400m	300m	200m	100m	0m 2.2 7.5	- 8 - 6 - 4 - 2
0 1												0

Report Created: Fri 3 February 2023 20:31 GMT+10

[] Ranking at each section and finish

-:--.- No data available at this section





Horse/Jockey Name Final Rank Fastest Section Time (Section) Top Speed [km/h] (Section) Race State Boombrasstic 8 0:11.27 (1000m) Finished



Sunshine Coast QLD Professional

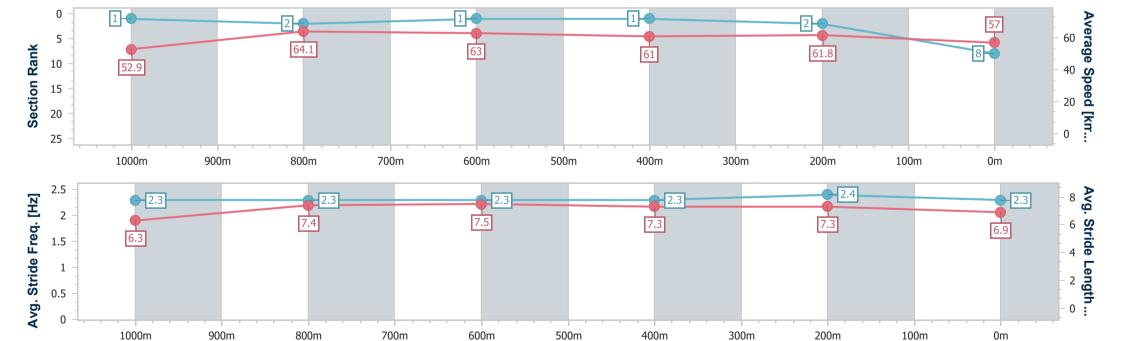
Race 4: MCGARRY EQUINE VETERINARY SERVICES BENCHMARK 58 Handicap - 1200m



03 February 2023 - 19:39

Track Rating: Good 4, Weather: Fine, Rail Position: +2m

Section	Overall	1000m	800m	600m	400m	200m
Section Times	1:12.72 [8] (0:13.63)	0:59.09 [1] (0:11.27)	0:47.82 [2] (0:11.57)	0:36.25 [1] (0:11.97)	0:24.28 [1] (0:11.66)	0:12.62 [2] (0:12.62)
Average Speed [km/h]	52.9	64.1	63.0	61.0	61.8	57.0
Top Speed [km/h]	64.8	65.1	63.6	61.4	63.1	60.5
Avg. Dist. to Rail [m]	4.6	2.3	2.0	2.3	2.1	1.5
Avg. Stride Freq. [Hz]	2.3	2.3	2.3	2.3	2.4	2.3
Avg. Stride Length [m]	6.3	7.4	7.5	7.3	7.3	6.9



Report Created: Fri 3 February 2023 20:31 GMT+10

[] Ranking at each section and finish

-:--- No data available at this section





Horse/Jockey Name	Vain Fox
Final Rank	9
Fastest Section Time (Section)	0:11.36 (400m)
Top Speed [km/h] (Section)	64.8 (400m)
Race State	Finished



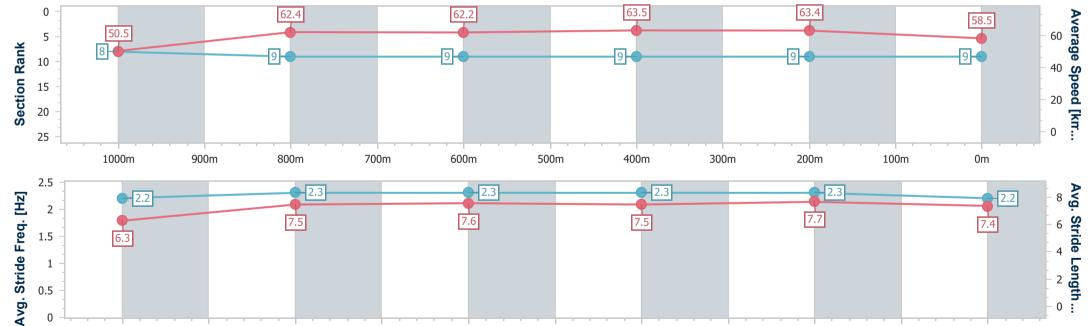
Race 4: MCGARRY EQUINE VETERINARY SERVICES BENCHMARK 58 Handicap - 1200m



03 February 2023 - 19:39

Track Rating: Good 4, Weather: Fine, Rail Position: +2m

Section	Overall	1000m	800m	600m	400m	200m
Section Times	1:12.76 [9] (0:14.31)	0:58.45 [8] (0:11.63)	0:46.82 [9] (0:11.58)	0:35.24 [9] (0:11.57)	0:23.67 [9] (0:11.36)	0:12.31 [9] (0:12.31)
Average Speed [km/h]	50.5	62.4	62.2	63.5	63.4	58.5
Top Speed [km/h]	61.1	63.2	64.7	64.6	64.8	61.9
Avg. Dist. to Rail [m]	9.0	3.7	0.5	3.3	5.7	8.5
Avg. Stride Freq. [Hz]	2.2	2.3	2.3	2.3	2.3	2.2
Avg. Stride Length [m]	6.3	7.5	7.6	7.5	7.7	7.4



500m

400m

300m

200m

Report Created: Fri 3 February 2023 20:31 GMT+10

900m

800m

700m

600m

[] Ranking at each section and finish

-:--- No data available at this section

1000m

NA No data available



0m



Horse/Jockey Name Final Rank 10 Fastest Section Time (Section) Top Speed [km/h] (Section) Race State Kernel Boom 0:11.20 (400m) 66.2 (400m) Finished



Sunshine Coast QLD Professional

Race 4: MCGARRY EQUINE VETERINARY SERVICES BENCHMARK 58 Handicap - 1200m



03 February 2023 - 19:39

Track Rating: Good 4, Weather: Fine, Rail Position: +2m

Section	Overall	1000m	800m	600m	400m	200m						
Section Times	1:12.81 [10] (0:14.58)	0:58.23 [13] (0:11.64)	0:46.59 [13] (0:11.55)	0:35.04 [13] (0:11.44)	0:23.60 [13] (0:11.20)	0:12.40 [11] (0:12.40)						
verage Speed [km/h]	49.5	62.2	62.9	64.0	64.3	58.1						
Top Speed [km/h]	62.4	62.9	63.3	66.1	66.2	61.3						
Avg. Dist. to Rail [m]	10.1	2.8	1.2	2.9	6.5	9.7						
vg. Stride Freq. [Hz]	2.3	2.5	2.5	2.5	2.6	2.5						
vg. Stride Length [m]	5.8	6.8	7.0	7.0	7.0	6.5						
5 - 49.5 10 - 15 - 13 20 - 25 - 1000m	900m	62. 13	3	700m	62.9 13	500m	13 400m	300m	11 200m	100m	58.1 10	- 60 - 40 - 20
2.3		6.8	2.5		2.5		7 2.5		7 2.6		6.5	- 8 - 6 - 4 - 2

500m

400m

300m

200m

Report Created: Fri 3 February 2023 20:31 GMT+10

900m

800m

700m

600m

[] Ranking at each section and finish

-:--- No data available at this section

1000m

NA No data available



0m



Horse/Jockey Name	Scream Queen
Final Rank	11
Fastest Section Time (Section)	0:11.25 (1000m)
Top Speed [km/h] (Section)	65.6 (1000m)
Race State	Finished



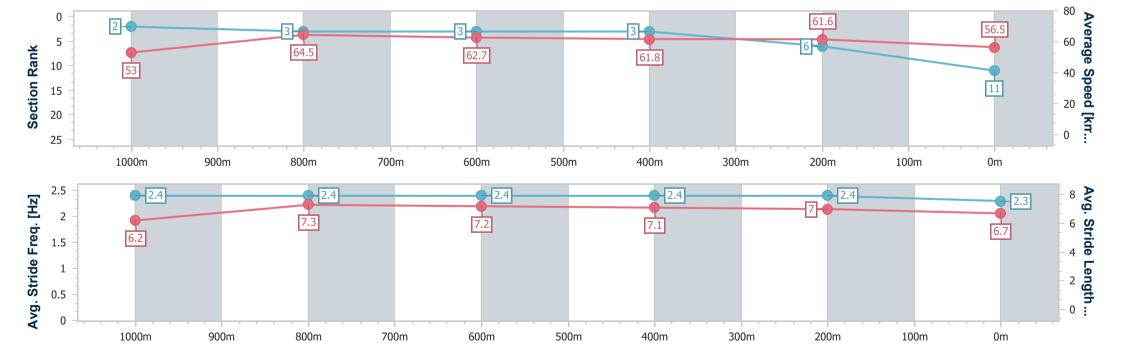
Race 4: MCGARRY EQUINE VETERINARY SERVICES BENCHMARK 58 Handicap - 1200m



03 February 2023 - 19:39

Track Rating: Good 4, Weather: Fine, Rail Position: +2m

Section	Overall	1000m	800m	600m	400m	200m			
Section Times	1:12.91 [11] (0:13.61)	0:59.30 [2] (0:11.25)	0:48.05 [3] (0:11.74)	0:36.31 [3] (0:11.85)	0:24.46 [3] (0:11.71)	0:12.75 [6] (0:12.75)			
Average Speed [km/h]	53.0	64.5	62.7	61.8	61.6	56.5			
Top Speed [km/h]	65.4	65.6	64.0	62.9	62.6	59.5			
Avg. Dist. to Rail [m]	5.6	3.8	4.0	3.0	4.6	7.2			
Avg. Stride Freq. [Hz]	2.4	2.4	2.4	2.4	2.4	2.3			
Avg. Stride Length [m]	6.2	7.3	7.2	7.1	7.0	6.7			



Report Created: Fri 3 February 2023 20:31 GMT+10

[] Ranking at each section and finish

-:--- No data available at this section





Horse/Jockey Name Final Rank 12 Fastest Section Time (Section) Top Speed [km/h] (Section) Race State Blaze Seven 0:11.40 (600m) 64.8 (600m) Finished



Sunshine Coast QLD Professional

Race 4: MCGARRY EQUINE VETERINARY SERVICES BENCHMARK 58 Handicap - 1200m



03 February 2023 - 19:39

Track Rating: Good 4, Weather: Fine, Rail Position: +2m

								Track Rating. Got	ou 4, weather. I like	s, Rail Fosition.	• 2111	
Section O	Overall	1000m	800m	600m	400m	200m						
Section Times 1:13	3.08 [12] (0:14.59)	0:58.49 [12] (0:11.50)	0:46.99 [11] (0:11.78)	0:35.21 [12] (0:11.40)	0:23.81 [11] (0:11.50)	0:12.31 [12] (0:12.31)						
verage Speed [km/h]	49.5	62.9	61.9	64.0	62.6	58.5						
Top Speed [km/h]	62.2	63.8	63.3	64.8	64.0	61.0						
Avg. Dist. to Rail [m]	9.2	2.5	2.1	2.2	3.1	4.3						
vg. Stride Freq. [Hz]	2.3	2.4	2.4	2.4	2.4	2.3						
vg. Stride Length [m]	5.8	7.2	7.2	7.3	7.3	7.0						
0 -	900m	62.1 11 800r]	700m	61.9 12	500m	11 400m	300m	62.6 12 200m	100m	58.5 12	- 60 - 40 - 20 - 0
2.5 - 2.3 - 2.3 - 1.5 - 5.8 - 1 - 0.5 - 0		7.	2.4		7.2		7.3		7.3		7 2.3	- 8 - 6 - 4 - 2 - 0

Report Created: Fri 3 February 2023 20:31 GMT+10

[] Ranking at each section and finish

-:--- No data available at this section





Horse/Jockey Name	Amber One
Final Rank	13
Fastest Section Time (Section)	0:11.45 (400m)
Top Speed [km/h] (Section)	63.8 (400m)
Race State	Finished



Race 4: MCGARRY EQUINE VETERINARY SERVICES BENCHMARK 58 Handicap - 1200m



03 February 2023 - 19:39

Track Rating: Good 4, Weather: Fine, Rail Position: +2m



Report Created: Fri 3 February 2023 20:31 GMT+10

[] Ranking at each section and finish

-:--.- No data available at this section





Horse/Jockey Name	Parisian Lady
Final Rank	14
Fastest Section Time (Section)	0:11.45 (600m)
Top Speed [km/h] (Section)	64.9 (600m)
Race State	Finished



Race 4: MCGARRY EQUINE VETERINARY SERVICES BENCHMARK 58 Handicap - 1200m



03 February 2023 - 19:39

Track Rating: Good 4, Weather: Fine, Rail Position: +2m

							Hack Rating. 3000 4, Weather. I me, Rail Fosition. 12m					
Section	Overall	1000m	800m	600m	400m	200m						
Section Times	1:13.92 [14] (0:14.48)	0:59.44 [11] (0:11.67)	0:47.77 [12] (0:11.53)	0:36.24 [10] (0:11.45)	0:24.79 [10] (0:11.61)	0:13.18 [13] (0:13.18)		'	<u> </u>			
verage Speed [km/h]	49.8	62.0	63.4	64.4	62.0	54.6						
Top Speed [km/h]	60.4	64.0	63.9	64.9	64.0	59.3						
Avg. Dist. to Rail [m]	11.5	3.6	2.3	4.0	5.7	6.9						
vg. Stride Freq. [Hz]	2.2	2.3	2.4	2.4	2.4	2.3						
vg. Stride Length [m]	6.3	7.5	7.2	7.3	7.2	6.7						
0 5 49.8 10 15 20 25	900m	112	2	700m	63.4 10	500m	400m	300m	13 200m	100m	54.6 14	- 6 - 4 - 2
2.5 - 2.2 2 - 1.5 - 6.3 1 - 0.5 -		7	.5		7.2		7.3		7.2		6.7	
2 - 1.5 - 6.3 1 - 0.5 - 0 1000m	900m	80	0m	700m	600m	500m	400m	300m	200m	100m	0m	

Report Created: Fri 3 February 2023 20:31 GMT+10

[] Ranking at each section and finish

-:--- No data available at this section

