

Race 1: IPSWICH EVENTS & ENTERTAINMENT CENTRE QTIS Two-Year-Old Maiden Handicap - 1200m

16 February 2023 - 12:54



Track Rating: Good 3, Weather: , Rail Position: +4m Entire

Sectio Field 1		3				Overall 1:11.01 (0:13.44)	1000m 0:57.57 (0:10.93)	800m 0:46.64 (0:11.45)	600m 0:35.19 (0:11.63)	400m 0:23.56 (0:11.67)	200m 0:11.89 (0:11.89)		Last 600m 0:35.19	
Rank	TAB	Horse/Jockey	Barrier	Top Speed [km/h]	Fastest Section							Margin		Distance Travelled [m]
1	1	ADELAD	5	65.4	0:11.08	1:11.01 [1]	0:57.05 [6]	0:45.97 [6]	0:34.56 [6]	0:23.31 [2]	0:11.74 [2]	1:11.01	0:34.56	
		Ben Thompson		1000m	1000m	(0:13.96)	(0:11.08)	(0:11.41)	(0:11.25)	(0:11.57)	(0:11.74)			
2	8	GOLD 'N' GLAMOROUS	6	69.2	0:10.93	1:11.10 [2]	0:57.66 [1]	0:46.73 [1]	0:35.28 [1]	0:23.65 [1]	0:11.98 [1]	0.5L	0:35.28	-3
		Jim Byrne		Overall	1000m	(0:13.44)	(0:10.93)	(0:11.45)	(0:11.63)	(0:11.67)	(0:11.98)			
3	2	DELARENTA	1	68.0	0:10.99	1:11.25 [3]	0:57.66 [3]	0:46.67 [3]	0:35.13 [4]	0:23.39 [5]	0:11.76 [4]	1.3L	0:35.13	-6
		Justin Huxtable		Overall	1000m	(0:13.59)	(0:10.99)	(0:11.54)	(0:11.74)	(0:11.63)	(0:11.76)			
4	5	STORM FORCE TEN	2	67.9	0:10.97	1:11.28 [4]	0:57.74 [2]	0:46.77 [2]	0:35.27 [2]	0:23.56 [3]	0:11.88 [3]	1.5L	0:35.27	+0
		James Orman		1000m	1000m	(0:13.54)	(0:10.97)	(0:11.50)	(0:11.71)	(0:11.68)	(0:11.88)			
5	9	STILETTOS	3	67.0	0:10.91	1:11.78 [5]	0:57.99 [4]	0:47.08 [4]	0:35.67 [3]	0:23.92 [4]	0:12.10 [5]	4.3L	0:35.67	+1
		Samantha Collett		1000m	1000m	(0:13.79)	(0:10.91)	(0:11.41)	(0:11.75)	(0:11.82)	(0:12.10)			
6	3	SPEEDY MACHO	4	68.8	0:10.97	1:11.86 [6]	0:57.95 [5]	0:46.98 [5]	0:35.43 [5]	0:23.81 [7]	0:12.11 [6]	4.7L	0:35.43	-3
		Ryan Wiggins		Overall	1000m	(0:13.91)	(0:10.97)	(0:11.55)	(0:11.62)	(0:11.70)	(0:12.11)			
7	4	BRAVE COWBOY BILL	7	66.1	0:11.04	1:14.32 [7]	1:00.06 [7]	0:49.02 [7]	0:37.64 [7]	0:26.31 [6]	0:14.02 [7]	19L	0:37.64	+0
		Justin Stanley		1000m	1000m	(0:14.26)	(0:11.04)	(0:11.38)	(0:11.33)	(0:12.29)	(0:14.02)			

Scratched: Cryptic Sound (#6), Flying Maple (#7)

Report Created: Thu 16 February 2023 17:51 GMT (Note: Timing is based on position data)

[] Ranking at each section and finish .:-..- No data available at this section

NA

No data available at this section.

No data available





Race 2: FOLLOW @IPSWICHTURFCLUB QTIS Three-Year-Old BENCHMARK 65 Handicap - 1350m

16 February 2023 - 13:28



Track Rating: Good 3, Weather: , Rail Position: +4m Entire

Sectio Field 1		5				Overall 1:20.46 (0:11.87)	1200m 1:08.59 (0:11.37)	1000m 0:57.22 (0:11.69)	800m 0:45.53 (0:11.76)	600m 0:33.77 (0:11.43)	400m 0:22.34 (0:11.16)	Last 600m 0:33.77	
Rank	TAB	3 Horse/Jockey	Barrier	Top Speed [km/h]	Fastest Section								Distance Travelled [m]
1	3	DIANA'S AFFAIR	3	68.3	0:10.77	1:20.46 [1]	1:07.84 [6]	0:56.32 [6]	0:44.99 [3]	0:33.20 [3]	0:21.80 [3]	0:33.20	
		James Orman		200m	200m	(0:12.62)	(0:11.52)	(0:11.33)	(0:11.79)	(0:11.40)	(0:11.03)		
2	6	THE MISSIONARY	4	65.8	0:11.16	1:20.51 [2]	1:08.64 [1]	0:57.27 [1]	0:45.58 [1]	0:33.82 [1]	0:22.39 [1]	0:33.82	+2
		Tiffani Brooker		400m	400m	(0:11.87)	(0:11.37)	(0:11.69)	(0:11.76)	(0:11.43)	(0:11.16)		
3	1	REBEL NEWS	2	65.4	0:11.12	1:20.68 [3]	1:08.63 [3]	0:57.10 [3]	0:45.39 [4]	0:33.67 [4]	0:22.41 [2]	0:33.67	+6
		Boris Thornton		400m	400m	(0:12.05)	(0:11.53)	(0:11.71)	(0:11.72)	(0:11.26)	(0:11.12)		
4	2	YES TO EXCESS	6	66.5	0:11.08	1:20.68 [4]	1:08.53 [4]	0:56.86 [4]	0:45.11 [6]	0:33.39 [6]	0:22.17 [5]	0:33.39	+5
		Bailey Wheeler		200m	200m	(0:12.15)	(0:11.67)	(0:11.75)	(0:11.72)	(0:11.22)	(0:11.09)		
5	7	TOKYO BLOSSOM	8	66.0	0:11.08	1:20.77 [5]	1:08.42 [5]	0:56.83 [5]	0:45.31 [5]	0:33.72 [5]	0:22.33 [6]	0:33.72	+3
		Ben Thompson		200m	200m	(0:12.35)	(0:11.59)	(0:11.52)	(0:11.59)	(0:11.39)	(0:11.25)		
6	5	CLUSTER'S REIN	7	65.4	0:11.22	1:20.96 [6]	1:09.09 [2]	0:57.60 [2]	0:45.92 [2]	0:34.20 [2]	0:22.67 [4]	0:34.20	+5
		Anthony Allen		400m	400m	(0:11.87)	(0:11.49)	(0:11.68)	(0:11.72)	(0:11.53)	(0:11.22)		
7	4	WHISTLING SPIRIT	1	63.1	0:11.53	1:25.12 [7]	1:12.09 [7]	1:00.38 [7]	0:48.85 [7]	0:37.22 [7]	0:25.45 [7]	0:37.22	+9
		Justin Huxtable		800m	1000m	(0:13.03)	(0:11.71)	(0:11.53)	(0:11.63)	(0:11.77)	(0:11.97)		

Scratched: Hearsay (#8)

NA

Report Created: Thu 16 February 2023 17:51 GMT (Note: Timing is based on position data)

[] Ranking at each section and finish .:-..- No data available at this section

No data available





Race 2: FOLLOW @IPSWICHTURFCLUB QTIS Three-Year-Old BENCHMARK 65 Handicap - 1350m

16 February 2023 - 13:28



Track Rating: Good 3, Weather: , Rail Position: +4m Entire

Section	200m	Last 600m
Field Times	0:11.18	0:33.77
	(0:11.18)	

Rank	TAB	Horse/Jockey	Barrier	Top Speed [km/h]	Fastest Section		Margin		Distance Travelled [m]
1	3	DIANA'S AFFAIR	3	68.3	0:10.77	0:10.77 [2]	1:20.46	0:33.20	
		James Orman		200m	200m	(0:10.77)			
2	6	THE MISSIONARY	4	65.8	0:11.16	0:11.23 [1]	0.2L	0:33.82	+2
		Tiffani Brooker		400m	400m	(0:11.23)			
3	1	REBEL NEWS	2	65.4	0:11.12	0:11.29 [3]	1.2L	0:33.67	+6
		Boris Thornton		400m	400m	(0:11.29)			
4	2	YES TO EXCESS	6	66.5	0:11.08	0:11.08 [4]	1.3L	0:33.39	+5
		Bailey Wheeler		200m	200m	(0:11.08)			
5	7	TOKYO BLOSSOM	8	66.0	0:11.08	0:11.08 [6]	1.8L	0:33.72	+3
		Ben Thompson		200m	200m	(0:11.08)			
6	5	CLUSTER'S REIN	7	65.4	0:11.22	0:11.45 [5]	2.8L	0:34.20	+5
		Anthony Allen		400m	400m	(0:11.45)			
7	4	WHISTLING SPIRIT	1	63.1	0:11.53	0:13.48 [7]	27.1L	0:37.22	+9
		Justin Huxtable		800m	1000m	(0:13.48)			

Scratched: Hearsay (#8)

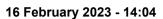
Report Created: Thu 16 February 2023 17:51 GMT (Note: Timing is based on position data)

[] Ranking at each section and finish:---- No data available at this sectionNo data available





Race 3: TAB QTIS Three-Year-Old Maiden Plate - 1680m





Track Rating: Good 3, Weather: , Rail Position: +4m Entire

Section Field		s				Overall 1:41.75 (0:18.33)	1400m 1:23.42 (0:11.03)	1200m 1:12.39 (0:11.12)	1000m 1:01.27 (0:11.54)	800m 0:49.73 (0:12.07)	600m 0:37.66 (0:12.43)	400m 0:25.23 (0:12.61)	Last 600m 0:37.66	
Rank	TAB	B Horse/Jockey	Barrier	Top Speed [km/h]	Fastest Section									Distance Travelled [m]
1	2	GOT THE VIBE	4	67.5	0:10.82	1:41.75 [1]	1:23.11 [5]	1:12.29 [3]	1:01.05 [3]	0:49.44 [3]	0:37.48 [3]	0:25.03 [3]	0:37.48	
		Georgina Cartwright		Overall	1400m	(0:18.64)	(0:10.82)	(0:11.24)	(0:11.61)	(0:11.96)	(0:12.45)	(0:12.51)		
2	11	MISHANI SUPREME	2	66.2	0:11.03	1:41.98 [2]	1:22.97 [8]	1:11.94 [7]	1:00.67 [7]	0:49.19 [6]	0:37.33 [6]	0:24.98 [6]	0:37.33	+3
		Larry Cassidy		Overall	1400m	(0:19.01)	(0:11.03)	(0:11.27)	(0:11.48)	(0:11.86)	(0:12.35)	(0:12.44)		
3	1	BETTER CLASS	1	67.2	0:11.08	1:42.41 [3]	1:24.08 [1]	1:12.98 [2]	1:01.90 [2]	0:50.39 [1]	0:38.32 [1]	0:25.89 [1]	0:38.32	-5
		Yvette Lewis		Overall	1200m	(0:18.33)	(0:11.10)	(0:11.08)	(0:11.51)	(0:12.07)	(0:12.43)	(0:12.61)		
4	12	MOTIVATED MISS	3	67.4	0:11.01	1:42.45 [4]	1:24.10 [2]	1:13.09 [1]	1:01.97 [1]	0:50.32 [2]	0:38.34 [2]	0:25.87 [2]	0:38.34	+3
		Ben Thompson		Overall	1400m	(0:18.35)	(0:11.01)	(0:11.12)	(0:11.65)	(0:11.98)	(0:12.47)	(0:12.73)		
5	10	MISHANI CHOICE	5	66.3	0:11.18	1:42.45 [5]	1:23.58 [7]	1:12.40 [8]	1:01.03 [8]	0:49.51 [8]	0:37.68 [7]	0:25.24 [7]	0:37.68	+8
		Kenji Yoshida		Overall	1400m	(0:18.87)	(0:11.18)	(0:11.37)	(0:11.52)	(0:11.83)	(0:12.44)	(0:12.63)		
6	3	LORD GOLD	7	65.6	0:11.12	1:42.55 [6]	1:23.99 [3]	1:12.87 [5]	1:01.46 [6]	0:49.70 [7]	0:37.71 [8]	0:25.26 [8]	0:37.71	+6
		Samantha Collett		1400m	1400m	(0:18.56)	(0:11.12)	(0:11.41)	(0:11.76)	(0:11.99)	(0:12.45)	(0:12.51)		
7	8	CHICKA	6	65.8	0:11.01	1:42.69 [7]	1:23.13 [9]	1:12.12 [9]	1:01.02 [9]	0:49.50 [9]	0:37.69 [9]	0:25.14 [9]	0:37.69	-4
		Cody Collis		1400m	1400m	(0:19.56)	(0:11.01)	(0:11.10)	(0:11.52)	(0:11.81)	(0:12.55)	(0:12.42)		
8	5	WONFORWAZZA	9	67.3	0:11.05	1:42.75 [8]	1:24.14 [4]	1:13.09 [4]	1:01.90 [4]	0:50.32 [4]	0:38.30 [5]	0:25.86 [5]	0:38.30	+3
		Anthony Allen		Overall	1400m	(0:18.61)	(0:11.05)	(0:11.19)	(0:11.58)	(0:12.02)	(0:12.44)	(0:12.58)		
9	6	BERAKAHQUINN	10	66.4	0:11.05	1:43.26 [9]	1:24.54 [6]	1:13.49 [6]	1:02.24 [5]	0:50.66 [5]	0:38.83 [4]	0:26.45 [4]	0:38.83	+10
		Tiffani Brooker		1400m	1400m	(0:18.72)	(0:11.05)	(0:11.25)	(0:11.58)	(0:11.83)	(0:12.38)	(0:13.01)		

Scratched: Not A Fat Boy (#4), Chayse'n' The King (#7), Lady Chartwell (#9)

Report Created: Thu 16 February 2023 17:51 GMT (Note: Timing is based on position data)

[] Ranking at each section and finish .:-..- No data available at this section

No data available

NA





Race 3: TAB QTIS Three-Year-Old Maiden Plate - 1680m



16 February 2023 - 14:04

Track Rating: Good 3, Weather: , Rail Position: +4m Entire

Section			200m	Last 600m
Field Times			0:12.62 (0:12.62)	0:37.66
Rank TAB Horse/Jockey	Barrier Top Speed	Fastest	Margin	

Rank	TAB	B Horse/Jockey	Barrier	Top Speed [km/h]	Fastest Section		Margin		Distance Travelled [m]
1	2	GOT THE VIBE	4	67.5	0:10.82	0:12.52 [2]	1:41.75	0:37.48	
		Georgina Cartwright		Overall	1400m	(0:12.52)			
2	11	MISHANI SUPREME	2	66.2	0:11.03	0:12.54 [4]	1.3L	0:37.33	+3
		Larry Cassidy		Overall	1400m	(0:12.54)			
3	1	BETTER CLASS	1	67.2	0:11.08	0:13.28 [1]	3.8L	0:38.32	-5
		Yvette Lewis		Overall	1200m	(0:13.28)			
4	12	MOTIVATED MISS	3	67.4	0:11.01	0:13.14 [3]	4L	0:38.34	+3
		Ben Thompson		Overall	1400m	(0:13.14)			
5	10	MISHANI CHOICE	5	66.3	0:11.18	0:12.61 [8]	4.1L	0:37.68	+8
		Kenji Yoshida		Overall	1400m	(0:12.61)			
6	3	LORD GOLD	7	65.6	0:11.12	0:12.75 [6]	4.6L	0:37.71	+6
		Samantha Collett		1400m	1400m	(0:12.75)			
7	8	CHICKA	6	65.8	0:11.01	0:12.72 [9]	5.4L	0:37.69	-4
		Cody Collis		1400m	1400m	(0:12.72)			
8	5	WONFORWAZZA	9	67.3	0:11.05	0:13.28 [5]	5.6L	0:38.30	+3
		Anthony Allen		Overall	1400m	(0:13.28)			
9	6	BERAKAHQUINN	10	66.4	0:11.05	0:13.44 [7]	8.4L	0:38.83	+10
		Tiffani Brooker		1400m	1400m	(0:13.44)			

Scratched: Not A Fat Boy (#4), Chayse'n' The King (#7), Lady Chartwell (#9)

Report Created: Thu 16 February 2023 17:51 GMT (Note: Timing is based on position data)

[] Ranking at each section and finish No data available at this section

No data available

NA

SCN DNF Did not finish DNT Did not track

Saddle cloth number



Page 5/16



Race 4: ST PATRICK'S RACES 17 MARCH Class 4 Handicap - 1100m

Ipswichturfclub

16 February 2023 - 14:38

Track Rating: Good 3, Weather: , Rail Position: +4m Entire

Sectio Field 1		3				Overall 1:02.89 (0:08.17)	1000m 0:54.72 (0:10.77)	800m 0:43.95 (0:10.63)	600m 0:33.32 (0:10.71)	400m 0:22.61 (0:11.11)	200m 0:11.50 (0:11.50)		Last 600m 0:33.32	
Rank	TAB	Horse/Jockey	Barrier	Top Speed [km/h]	Fastest Section							Margin		Distance Travelled [m]
1	7	CELESTIAL SOL	2	67.8	0:08.27	1:02.89 [1]	0:54.62 [2]	0:43.95 [1]	0:33.32 [1]	0:22.61 [1]	0:11.50 [1]	1:02.89	0:33.32	
		Rikki Jamieson		1000m	Overall	(0:08.27)	(0:10.67)	(0:10.63)	(0:10.71)	(0:11.11)	(0:11.50)			
2	1	SNAZZ 'N' CHARM	7	69.1	0:08.76	1:02.90 [2]	0:54.14 [5]	0:43.32 [5]	0:32.78 [5]	0:22.18 [4]	0:11.42 [2]	0.1L	0:32.78	+4
		Brodie Loy		800m	Overall	(0:08.76)	(0:10.82)	(0:10.54)	(0:10.60)	(0:10.76)	(0:11.42)			
3	4	MAGNITUDO	4	68.5	0:08.56	1:03.19 [3]	0:54.63 [4]	0:43.97 [3]	0:33.29 [3]	0:22.42 [3]	0:11.37 [4]	1.6L	0:33.29	+2
		Michael Murphy		1000m	Overall	(0:08.56)	(0:10.66)	(0:10.68)	(0:10.87)	(0:11.05)	(0:11.37)			
4	3	OCEAN EMPEROR	8	68.6	0:08.86	1:03.25 [4]	0:54.39 [7]	0:43.58 [6]	0:32.95 [6]	0:22.20 [6]	0:11.22 [6]	1.8L	0:32.95	+9
		Corey Bayliss		1000m	Overall	(0:08.86)	(0:10.81)	(0:10.63)	(0:10.75)	(0:10.98)	(0:11.22)			
5	6	TELEPHONE BOOTH	5	67.5	0:08.52	1:03.30 [5]	0:54.78 [3]	0:43.91 [4]	0:33.19 [4]	0:22.37 [5]	0:11.39 [5]	2L	0:33.19	+7
		James Orman		800m	Overall	(0:08.52)	(0:10.87)	(0:10.72)	(0:10.82)	(0:10.98)	(0:11.39)			
6	5	QUIET RIOT	3	68.0	0:08.17	1:03.45 [6]	0:55.28 [1]	0:44.48 [2]	0:33.86 [2]	0:23.04 [2]	0:11.92 [3]	2.8L	0:33.86	+4
		Ben Thompson		600m	Overall	(0:08.17)	(0:10.80)	(0:10.62)	(0:10.82)	(0:11.12)	(0:11.92)			
7	8	ISAREADY	6	67.4	0:08.86	1:03.90 [7]	0:55.04 [6]	0:44.11 [7]	0:33.35 [7]	0:22.45 [7]	0:11.40 [7]	5.3L	0:33.35	+3
		Anthony Allen		1000m	Overall	(0:08.86)	(0:10.93)	(0:10.76)	(0:10.90)	(0:11.05)	(0:11.40)			

Scratched: Reality (#2)

NA

Report Created: Thu 16 February 2023 17:51 GMT (Note: Timing is based on position data)

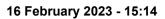
[] Ranking at each section and finish .:-.-- No data available at this section

No data available at this section. No data available





Race 5: EVENTS @ IEEC.COM.AU Class 2 Handicap - 800m





Track Rating: Good 3, Weather: , Rail Position: +4m Entire

Section Field		S				Overall 0:45.26 (0:13.27)	600m 0:31.99 (0:10.22)	400m 0:21.77 (0:10.58)	200m 0:11.19 (0:11.19)		Last 600m 0:31.99	
Rank	TAE	3 Horse/Jockey	Barrier	Top Speed [km/h]	Fastest Section					Margin		Distance Travelled [m]
1	8	CABRINELLA	3	71.5	0:10.16	0:45.26 [1]	0:31.86 [4]	0:21.70 [2]	0:11.19 [1]	0:45.26	0:31.86	
		Bailey Wheeler		600m	600m	(0:13.40)	(0:10.16)	(0:10.51)	(0:11.19)			
2	4	BECAUSE THE NIGHT	7	70.9	0:10.30	0:45.37 [2]	0:32.09 [2]	0:21.79 [3]	0:11.20 [3]	0.5L	0:32.09	+2
		Georgina Cartwright		600m	600m	(0:13.28)	(0:10.30)	(0:10.59)	(0:11.20)			
3	2	TROPICS	8	71.0	0:10.18	0:45.39 [3]	0:31.94 [7]	0:21.76 [5]	0:11.21 [4]	0.6L	0:31.94	+3
		James Orman		400m	600m	(0:13.45)	(0:10.18)	(0:10.55)	(0:11.21)			
4	6	PETA CALADA	1	70.9	0:10.22	0:45.62 [4]	0:32.35 [1]	0:22.13 [1]	0:11.50 [2]	1.9L	0:32.35	-2
		Melea Castle		600m	600m	(0:13.27)	(0:10.22)	(0:10.63)	(0:11.50)			
5	1	TECOMA STREET	4	70.5	0:10.30	0:45.66 [5]	0:32.36 [3]	0:22.06 [4]	0:11.38 [5]	2.1L	0:32.36	+2
		Adam Spinks		600m	600m	(0:13.30)	(0:10.30)	(0:10.68)	(0:11.38)			
6	9	ARRIVERDERCI ROMA	6	69.2	0:10.39	0:45.80 [6]	0:32.41 [5]	0:22.02 [7]	0:11.38 [7]	2.9L	0:32.41	+0
		Samantha Collett		600m	600m	(0:13.39)	(0:10.39)	(0:10.64)	(0:11.38)			
7	10	SPIRIT OF LUCK	5	69.8	0:10.24	0:45.81 [7]	0:32.03 [9]	0:21.79 [9]	0:11.20 [9]	3L	0:32.03	-5
		Adin Thompson		600m	600m	(0:13.78)	(0:10.24)	(0:10.59)	(0:11.20)			
8	7	THE WAITING MAN	9	70.5	0:10.37	0:45.84 [8]	0:32.42 [6]	0:22.05 [8]	0:11.27 [8]	3.2L	0:32.42	+6
		Shane McGovern		600m	600m	(0:13.42)	(0:10.37)	(0:10.78)	(0:11.27)			
9	5	MR MOJO RISIN'	2	71.5	0:10.15	0:46.00 [9]	0:32.40 [8]	0:22.25 [6]	0:11.52 [6]	4L	0:32.40	-3
		Nozi Tomizawa		600m	600m	(0:13.60)	(0:10.15)	(0:10.73)	(0:11.52)			
10	11	RUN RAMPANT	10	68.5	0:10.56	0:46.46 [10]	0:32.45 [10]	0:21.89 [10]	0:11.13 [10]	6.5L	0:32.45	+1
		Wanderson D'Avila		600m	600m	(0:14.01)	(0:10.56)	(0:10.76)	(0:11.13)			

Scratched: Regal Conqueror (#3)

NA

Report Created: Thu 16 February 2023 17:51 GMT (Note: Timing is based on position data)

[] Ranking at each section and finish No data available at this section

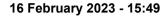
No data available

SCN Saddle cloth number DNF Did not finish Did not track

DNT



Race 6: GREAT NORTHERN Class 1 Plate - 1200m





Track Rating: Good 3, Weather: , Rail Position: +4m Entire

	mes					Overall 1:09.67 (0:13.36)	1000m 0:56.31 (0:10.09)	800m 0:46.22 (0:10.90)	600m 0:35.32 (0:11.63)	400m 0:23.69 (0:11.76)	200m 0:11.93 (0:11.93)		Last 600m 0:35.32	
Rank T	ГАВ	Horse/Jockey	Barrier	Top Speed [km/h]	Fastest Section							Margin		Distance Travelled [m]
1	4	BULSARA	10	71.8	0:10.22	1:09.67 [1]	0:56.06 [4]	0:45.84 [3]	0:35.01 [2]	0:23.65 [2]	0:11.93 [1]	1:09.67	0:35.01	
		Larry Cassidy		1000m	1000m	(0:13.61)	(0:10.22)	(0:10.83)	(0:11.36)	(0:11.72)	(0:11.93)			
2	11	SUPER SPROCKET	4	70.1	0:10.41	1:09.79 [2]	0:56.21 [3]	0:45.80 [4]	0:35.03 [4]	0:23.55 [3]	0:11.83 [2]	0.5L	0:35.03	+1
		Kyle Wilson-Taylor		1000m	1000m	(0:13.58)	(0:10.41)	(0:10.77)	(0:11.48)	(0:11.72)	(0:11.83)			
3	6	ABU SIMBEL	7	70.6	0:10.34	1:09.81 [3]	0:56.32 [2]	0:45.98 [2]	0:35.08 [3]	0:23.55 [4]	0:11.76 [3]	0.6L	0:35.08	-2
		James Orman		Overall	1000m	(0:13.49)	(0:10.34)	(0:10.90)	(0:11.53)	(0:11.79)	(0:11.76)			
4	3	PUNT YOUR WAY OUT	5	68.7	0:10.60	1:09.88 [4]	0:55.89 [8]	0:45.29 [9]	0:34.57 [9]	0:23.26 [9]	0:11.64 [6]	0.9L	0:34.57	+1
		Ryan Maloney		1000m	1000m	(0:13.99)	(0:10.60)	(0:10.72)	(0:11.31)	(0:11.62)	(0:11.64)			
5	1	BULLET FORCE	1	69.5	0:10.52	1:09.94 [5]	0:56.27 [5]	0:45.75 [5]	0:34.90 [5]	0:23.52 [5]	0:11.72 [5]	1.2L	0:34.90	-3
		Samantha Collett		1000m	1000m	(0:13.67)	(0:10.52)	(0:10.85)	(0:11.38)	(0:11.80)	(0:11.72)			
6	10	RADIANT QUEEN	3	70.5	0:10.35	1:10.13 [6]	0:56.05 [9]	0:45.70 [7]	0:34.93 [7]	0:23.54 [8]	0:11.71 [8]	2.2L	0:34.93	-4
		Micheal Hellyer		1000m	1000m	(0:14.08)	(0:10.35)	(0:10.77)	(0:11.39)	(0:11.83)	(0:11.71)			
7	8	SIMPLY VENUS	2	69.1	0:10.53	1:10.18 [7]	0:56.38 [6]	0:45.85 [6]	0:35.15 [6]	0:23.77 [6]	0:12.01 [7]	2.4L	0:35.15	+0
		Georgina Cartwright		1000m	1000m	(0:13.80)	(0:10.53)	(0:10.70)	(0:11.38)	(0:11.76)	(0:12.01)			
8	2	BULLION BOY	6	69.0	0:10.55	1:10.55 [8]	0:56.65 [7]	0:46.10 [8]	0:35.32 [8]	0:23.99 [7]	0:12.10 [9]	4.4L	0:35.32	+5
		Wendy Peel		1000m	1000m	(0:13.90)	(0:10.55)	(0:10.78)	(0:11.33)	(0:11.89)	(0:12.10)			
9	5	PLAINTIFF'S FRIEND	9	73.1	0:10.09	1:10.77 [9]	0:57.41 [1]	0:47.32 [1]	0:36.42 [1]	0:24.79 [1]	0:12.63 [4]	5.7L	0:36.42	-2
		Yvette Lewis		1000m	1000m	(0:13.36)	(0:10.09)	(0:10.90)	(0:11.63)	(0:12.16)	(0:12.63)			

Scratched: Minks Star (#9), Duchess Rothesay (#7)

Report Created: Thu 16 February 2023 17:51 GMT (Note: Timing is based on position data)

[] Ranking at each section and finish .:-..- No data available at this section

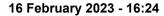
No data available

NA





Race 7: SIRROMET Maiden Plate - 1350m





Track Rating: Good 3, Weather: , Rail Position: +4m Entire

Section Field						Overall 1:20.32 (0:11.49)	1200m 1:08.83 (0:11.05)	1000m 0:57.78 (0:11.47)	800m 0:46.31 (0:11.55)	600m 0:34.76 (0:11.44)	400m 0:23.32 (0:11.65)	Last 600m 0:34.76	
Rank	TAB	Horse/Jockey	Barrier	Top Speed [km/h]	Fastest Section								Distance Travelled [m]
1	14	HEARSAY	5	67.8	0:10.79	1:20.32 [1]	1:08.57 [2]	0:57.78 [1]	0:46.27 [2]	0:34.63 [2]	0:23.20 [3]	0:34.63	
		Kyle Wilson-Taylor		1200m	1200m	(0:11.75)	(0:10.79)	(0:11.51)	(0:11.64)	(0:11.43)	(0:11.53)		
2	7	LOOSE UNIT	2	66.7	0:10.94	1:20.56 [2]	1:08.62 [7]	0:57.68 [6]	0:46.17 [6]	0:34.51 [6]	0:22.98 [7]	0:34.51	+2
		Justin Huxtable		1200m	1200m	(0:11.94)	(0:10.94)	(0:11.51)	(0:11.66)	(0:11.53)	(0:11.53)		
3	8	WISE LEGEND	12	66.9	0:11.06	1:20.68 [3]	1:08.29 [9]	0:57.23 [9]	0:46.01 [9]	0:34.49 [8]	0:23.25 [6]	0:34.49	+6
		Boris Thornton		1200m	1200m	(0:12.39)	(0:11.06)	(0:11.22)	(0:11.52)	(0:11.24)	(0:11.47)		
4	13	ALABAMA GOLD	13	67.0	0:10.87	1:20.78 [4]	1:08.99 [5]	0:58.12 [3]	0:46.68 [3]	0:35.08 [3]	0:23.78 [1]	0:35.08	+7
		Andrew Spinks		1200m	1200m	(0:11.79)	(0:10.87)	(0:11.44)	(0:11.60)	(0:11.30)	(0:11.75)		
5	5	CAMPIONE	8	66.4	0:11.19	1:20.81 [5]	1:08.30 [13]	0:57.11 [12]	0:45.72 [12]	0:34.12 [12]	0:22.90 [11]	0:34.12	+7
		James Orman		600m	1200m	(0:12.51)	(0:11.19)	(0:11.39)	(0:11.60)	(0:11.22)	(0:11.41)		
6	4	AMERICAN JAZZ	11	66.8	0:10.95	1:20.82 [6]	1:08.65 [8]	0:57.70 [8]	0:46.20 [8]	0:34.44 [9]	0:23.06 [9]	0:34.44	-2
		Brodie Loy		1200m	1200m	(0:12.17)	(0:10.95)	(0:11.50)	(0:11.76)	(0:11.38)	(0:11.48)		
7	11	RED HOT LOVE	9	65.1	0:11.17	1:20.87 [7]	1:09.38 [1]	0:58.21 [4]	0:46.62 [4]	0:35.01 [4]	0:23.60 [4]	0:35.01	-1
		Cody Collis		1200m	1200m	(0:11.49)	(0:11.17)	(0:11.59)	(0:11.61)	(0:11.41)	(0:11.56)		
8	1	FRANKEL MOON	6	65.6	0:11.13	1:21.11 [8]	1:08.70 [11]	0:57.57 [11]	0:46.23 [11]	0:34.52 [11]	0:23.22 [10]	0:34.52	-1
		Micheal Hellyer		1200m	1200m	(0:12.41)	(0:11.13)	(0:11.34)	(0:11.71)	(0:11.30)	(0:11.49)		
9	15	VADAMOON	1	66.6	0:10.98	1:21.13 [9]	1:09.34 [4]	0:58.36 [5]	0:46.75 [5]	0:35.03 [7]	0:23.73 [5]	0:35.03	+0
		Tiffani Brooker		1200m	1200m	(0:11.79)	(0:10.98)	(0:11.61)	(0:11.72)	(0:11.30)	(0:11.74)		
10	2	THE BRONX BULL	4	67.2	0:10.79	1:21.47 [10]	1:09.70 [3]	0:58.91 [2]	0:47.46 [1]	0:35.91 [1]	0:24.39 [2]	0:35.91	+1
		Jim Byrne		1200m	1200m	(0:11.77)	(0:10.79)	(0:11.45)	(0:11.55)	(0:11.52)	(0:11.93)		

Scratched: Imposing Tiger (#6)

NA

Report Created: Thu 16 February 2023 17:51 GMT (Note: Timing is based on position data)

[] Ranking at each section and finish No data available at this section

No data available

SCN Saddle cloth number DNF Did not finish

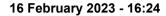
DNT Did not track



Page 9/16



Race 7: SIRROMET Maiden Plate - 1350m





Track Rating: Good 3, Weather: , Rail Position: +4m Entire

Section Field						Overall 1:20.32 (0:11.49)	1200m 1:08.83 (0:11.05)	1000m 0:57.78 (0:11.47)	800m 0:46.31 (0:11.55)	600m 0:34.76 (0:11.44)	400m 0:23.32 (0:11.65)	Last 600m 0:34.76	
Rank	TAB	Horse/Jockey	Barrier	Top Speed [km/h]	Fastest Section								Distance Travelled [m]
11	9	ACADIAN FOREST	3	65.2	0:11.10	1:21.60 [11]	1:09.71 [6]	0:58.61 [7]	0:47.19 [7]	0:35.58 [5]	0:23.96 [8]	0:35.58	+1
		Georgina Cartwright		1200m	1200m	(0:11.89)	(0:11.10)	(0:11.42)	(0:11.61)	(0:11.62)	(0:11.81)		
12	3	WANDILLA	7	65.4	0:11.22	1:22.14 [12]	1:09.45 [14]	0:58.23 [14]	0:46.94 [13]	0:35.25 [13]	0:23.91 [13]	0:35.25	+2
		Samantha Collett		1200m	1200m	(0:12.69)	(0:11.22)	(0:11.29)	(0:11.69)	(0:11.34)	(0:11.65)		
13	10	ANGEL'S CHORUS	10	65.1	0:11.14	1:22.23 [13]	1:09.84 [9]	0:58.70 [10]	0:47.48 [10]	0:35.75 [10]	0:24.28 [12]	0:35.75	+3
		Nozi Tomizawa		1200m	1200m	(0:12.39)	(0:11.14)	(0:11.22)	(0:11.73)	(0:11.47)	(0:11.95)		
14	12	TAUCITY	14	63.9	0:11.36	1:22.28 [14]	1:09.85 [12]	0:58.49 [13]	0:46.96 [14]	0:35.35 [14]	0:23.73 [14]	0:35.35	+4
		Anna Bakos		1200m	1200m	(0:12.43)	(0:11.36)	(0:11.53)	(0:11.61)	(0:11.62)	(0:11.67)		

Scratched: Imposing Tiger (#6)

Report Created: Thu 16 February 2023 17:51 GMT (Note: Timing is based on position data)

[] Ranking at each section and finish:---- No data available at this sectionNA No data available

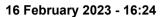
SCN Saddle cloth number
DNF Did not finish
DNT Did not track



Page 10/16



Race 7: SIRROMET Maiden Plate - 1350m





Track Rating: Good 3, Weather: , Rail Position: +4m Entire

Section	200m	Last 600m
Field Times	0:11.67	0:34.76
	(0:11.67)	

Rank	TAB	Horse/Jockey	Barrier	Top Speed [km/h]	Fastest Section		Margin		Distance Travelled [m]
1	14	HEARSAY	5	67.8	0:10.79	0:11.67 [1]	1:20.32	0:34.63	
		Kyle Wilson-Taylor		1200m	1200m	(0:11.67)			
2	7	LOOSE UNIT	2	66.7	0:10.94	0:11.45 [6]	1.3L	0:34.51	+2
		Justin Huxtable		1200m	1200m	(0:11.45)			
3	8	WISE LEGEND	12	66.9	0:11.06	0:11.78 [4]	1.8L	0:34.49	+6
		Boris Thornton		1200m	1200m	(0:11.78)			
4	13	ALABAMA GOLD	13	67.0	0:10.87	0:12.03 [2]	2.3L	0:35.08	+7
		Andrew Spinks		1200m	1200m	(0:12.03)			
5	5	CAMPIONE	8	66.4	0:11.19	0:11.49 [9]	2.5L	0:34.12	+7
		James Orman		600m	1200m	(0:11.49)			
6	4	AMERICAN JAZZ	11	66.8	0:10.95	0:11.58 [8]	2.6L	0:34.44	-2
		Brodie Loy		1200m	1200m	(0:11.58)			
7	11	RED HOT LOVE	9	65.1	0:11.17	0:12.04 [3]	2.8L	0:35.01	-1
		Cody Collis		1200m	1200m	(0:12.04)			
8	1	FRANKEL MOON	6	65.6	0:11.13	0:11.73 [10]	4.1L	0:34.52	-1
		Micheal Hellyer		1200m	1200m	(0:11.73)			
9	15	VADAMOON	1	66.6	0:10.98	0:11.99 [7]	4.2L	0:35.03	+0
		Tiffani Brooker		1200m	1200m	(0:11.99)			
10	2	THE BRONX BULL	4	67.2	0:10.79	0:12.46 [5]	6.2L	0:35.91	+1
		Jim Byrne		1200m	1200m	(0:12.46)			

Scratched: Imposing Tiger (#6)

NA

Report Created: Thu 16 February 2023 17:51 GMT (Note: Timing is based on position data)

[] Ranking at each section and finish
-:---- No data available at this section

No data available

SCN Saddle cloth number
DNF Did not finish
DNT Did not track



Page 11/16



Race 7: SIRROMET Maiden Plate - 1350m



16 February 2023 - 16:24

Track Rating: Good 3, Weather: , Rail Position: +4m Entire

 Section
 200m
 Last 600m

 Field Times
 0:11.67 (0:11.67)
 0:34.76

Rank	TAB	Horse/Jockey	Barrier	Top Speed [km/h]	Fastest Section		Margin		Distance Travelled [m]
11	9	ACADIAN FOREST	3	65.2	0:11.10	0:12.15 [11]	6.7L	0:35.58	+1
		Georgina Cartwright		1200m	1200m	(0:12.15)			
12	3	WANDILLA	7	65.4	0:11.22	0:12.26 [12]	9.7L	0:35.25	+2
		Samantha Collett		1200m	1200m	(0:12.26)			
13	10	ANGEL'S CHORUS	10	65.1	0:11.14	0:12.33 [13]	10.2L	0:35.75	+3
		Nozi Tomizawa		1200m	1200m	(0:12.33)			
14	12	TAUCITY	14	63.9	0:11.36	0:12.06 [14]	10.4L	0:35.35	+4
		Anna Bakos		1200m	1200m	(0:12.06)			

Scratched: Imposing Tiger (#6)

Report Created: Thu 16 February 2023 17:51 GMT (Note: Timing is based on position data)

[] Ranking at each section and finish:---- No data available at this sectionNA No data available

SCN Saddle cloth number
DNF Did not finish
DNT Did not track



Page 12/16



Race 8: THE BARN FAMILY RESTAURANT OPEN Handicap - 1350m



16 February 2023 - 17:01

Track Rating: Good 3, Weather: , Rail Position: +4m Entire

Section Field		s				Overall 1:18.71 (0:11.51)	1200m 1:07.20 (0:10.77)	1000m 0:56.43 (0:10.74)	800m 0:45.69 (0:11.34)	600m 0:34.35 (0:11.41)	400m 0:22.94 (0:11.39)	Last 600m 0:34.35	
Rank	TAB	B Horse/Jockey	Barrier	Top Speed [km/h]	Fastest Section								Distance Travelled [m]
1	8	MAGIC CHARLEE	7	68.2	0:10.74	1:18.71 [1]	1:07.20 [1]	0:56.43 [1]	0:45.69 [1]	0:34.34 [1]	0:22.94 [1]	0:34.34	
		Bailey Wheeler		1200m	1000m	(0:11.51)	(0:10.77)	(0:10.74)	(0:11.35)	(0:11.40)	(0:11.39)		
2	3	AT WITZ END	9	68.2	0:10.73	1:18.83 [2]	1:07.15 [4]	0:56.42 [2]	0:45.52 [3]	0:34.47 [2]	0:23.00 [2]	0:34.47	+2
		Ryan Maloney		1200m	1200m	(0:11.68)	(0:10.73)	(0:10.90)	(0:11.05)	(0:11.47)	(0:11.38)		
3	6	ACROBATIC	1	67.6	0:10.67	1:18.97 [3]	1:07.18 [6]	0:56.51 [3]	0:45.66 [2]	0:34.38 [3]	0:22.91 [3]	0:34.38	-7
		Justin Huxtable		1200m	1200m	(0:11.79)	(0:10.67)	(0:10.85)	(0:11.28)	(0:11.47)	(0:11.21)		
4	1	FAST TALKING	8	65.9	0:10.97	1:19.00 [4]	1:07.24 [7]	0:56.15 [7]	0:45.18 [7]	0:34.14 [7]	0:22.68 [7]	0:34.14	+0
		Jim Byrne		1000m	1000m	(0:11.76)	(0:11.09)	(0:10.97)	(0:11.04)	(0:11.46)	(0:11.30)		
5	4	THAT'S JUSTIFIED	6	66.5	0:10.92	1:19.12 [5]	1:07.55 [2]	0:56.63 [4]	0:45.71 [4]	0:34.58 [4]	0:23.09 [5]	0:34.58	+2
		Boris Thornton		1200m	1200m	(0:11.57)	(0:10.92)	(0:10.92)	(0:11.13)	(0:11.49)	(0:11.53)		
6	7	AMMOUDI BAY	2	67.0	0:10.88	1:19.26 [6]	1:07.48 [5]	0:56.60 [6]	0:45.70 [5]	0:34.53 [5]	0:23.09 [4]	0:34.53	-2
		Justin Stanley		1000m	1200m	(0:11.78)	(0:10.88)	(0:10.90)	(0:11.17)	(0:11.44)	(0:11.32)		
7	9	RED BLOOM	5	66.8	0:10.86	1:19.46 [7]	1:07.82 [3]	0:56.96 [5]	0:45.85 [6]	0:34.80 [6]	0:23.21 [6]	0:34.80	+1
		Kyle Wilson-Taylor		1200m	1200m	(0:11.64)	(0:10.86)	(0:11.11)	(0:11.05)	(0:11.59)	(0:11.54)		
8	10	SEMAPHORE GIRL	4	66.7	0:10.96	1:19.65 [8]	1:07.46 [9]	0:56.49 [9]	0:45.53 [8]	0:34.53 [8]	0:23.08 [8]	0:34.53	+3
		Anthony Allen		1000m	1000m	(0:12.19)	(0:10.97)	(0:10.96)	(0:11.00)	(0:11.45)	(0:11.52)		
9	5	HONORABLE SPIRIT	3	66.3	0:11.13	1:21.53 [9]	1:09.42 [8]	0:58.29 [8]	0:47.11 [9]	0:35.93 [9]	0:24.34 [9]	0:35.93	-3
		Yvette Lewis		1200m	1200m	(0:12.11)	(0:11.13)	(0:11.18)	(0:11.18)	(0:11.59)	(0:11.96)		

Scratched: Matowatakpe (#2)

NA

Report Created: Thu 16 February 2023 17:51 GMT (Note: Timing is based on position data)

[] Ranking at each section and finish .:-..- No data available at this section

No data available at this se No data available





Race 8: THE BARN FAMILY RESTAURANT OPEN Handicap - 1350m



16 February 2023 - 17:01

Track Rating: Good 3, Weather: , Rail Position: +4m Entire

Section		20	0m	Last 600m
Field Times		0:1	1.55	0:34.35
		(0:1	1.55)	
Pank TAP Haras/Jackay	Parriar Tan Speed	Eastast	Morgin	

Rank	TAE	B Horse/Jockey	Barrier	Top Speed [km/h]	Fastest Section		Margin		Distance Travelled [m]
1	8	MAGIC CHARLEE	7	68.2	0:10.74	0:11.55 [1]	1:18.71	0:34.34	
		Bailey Wheeler		1200m	1000m	(0:11.55)			
2	3	AT WITZ END	9	68.2	0:10.73	0:11.62 [3]	0.5L	0:34.47	+2
		Ryan Maloney		1200m	1200m	(0:11.62)			
3	6	ACROBATIC	1	67.6	0:10.67	0:11.70 [2]	1.3L	0:34.38	-7
		Justin Huxtable		1200m	1200m	(0:11.70)			
4	1	FAST TALKING	8	65.9	0:10.97	0:11.38 [6]	1.5L	0:34.14	+0
		Jim Byrne		1000m	1000m	(0:11.38)			
5	4	THAT'S JUSTIFIED	6	66.5	0:10.92	0:11.56 [5]	2L	0:34.58	+2
		Boris Thornton		1200m	1200m	(0:11.56)			
6	7	AMMOUDI BAY	2	67.0	0:10.88	0:11.77 [4]	2.8L	0:34.53	-2
		Justin Stanley		1000m	1200m	(0:11.77)			
7	9	RED BLOOM	5	66.8	0:10.86	0:11.67 [7]	3.8L	0:34.80	+1
		Kyle Wilson-Taylor		1200m	1200m	(0:11.67)			
8	10	SEMAPHORE GIRL	4	66.7	0:10.96	0:11.56 [8]	4.8L	0:34.53	+3
		Anthony Allen		1000m	1000m	(0:11.56)			
9	5	HONORABLE SPIRIT	3	66.3	0:11.13	0:12.38 [9]	15.8L	0:35.93	-3
		Yvette Lewis		1200m	1200m	(0:12.38)			

Scratched: Matowatakpe (#2)

NA

Report Created: Thu 16 February 2023 17:51 GMT (Note: Timing is based on position data)

Ranking at each section and finishNo data available at this section

No data available

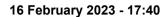
SCN Saddle cloth number
DNF Did not finish
DNT Did not track



Page 14/16



Race 9: SCHWEPPES RATINGS BAND 0 - 58 Handicap - 1350m





Track Rating: Good 3, Weather: fine, Rail Position: +4m Entire

Section Field		5				Overall 1:19.66 (0:10.92)	1200m 1:08.74 (0:10.45)	1000m 0:58.29 (0:10.74)	800m 0:47.55 (0:11.35)	600m 0:36.20 (0:11.94)	400m 0:24.26 (0:12.34)	Last 600m 0:36.20	
Rank	TAE	B Horse/Jockey	Barrier	Top Speed [km/h]	Fastest Section								Distance Travelled [m]
1	7	DEVILLAIN	9	68.2	0:10.89	1:19.66 [1]	1:08.03 [8]	0:57.11 [8]	0:46.22 [7]	0:34.93 [7]	0:23.65 [7]	0:34.93	
		Larry Cassidy		1200m	1000m	(0:11.63)	(0:10.92)	(0:10.89)	(0:11.29)	(0:11.28)	(0:11.74)		
2	9	EXPENSIVE TO KEEP	3	67.6	0:11.01	1:20.05 [2]	1:08.59 [7]	0:57.58 [7]	0:46.54 [8]	0:35.19 [8]	0:23.72 [8]	0:35.19	-5
		Anthony Allen		1200m	1200m	(0:11.46)	(0:11.01)	(0:11.04)	(0:11.35)	(0:11.47)	(0:11.82)		
3	6	ZATARA	6	67.3	0:10.87	1:20.05 [3]	1:08.63 [6]	0:57.73 [6]	0:46.86 [6]	0:35.46 [6]	0:24.16 [4]	0:35.46	-1
		Justin Huxtable		1000m	1000m	(0:11.42)	(0:10.90)	(0:10.87)	(0:11.40)	(0:11.30)	(0:11.85)		
4	5	MARCADA	12	67.1	0:10.77	1:20.31 [4]	1:09.08 [5]	0:58.31 [4]	0:47.37 [4]	0:36.02 [4]	0:24.49 [3]	0:36.02	-2
		Justin Stanley		1200m	1200m	(0:11.23)	(0:10.77)	(0:10.94)	(0:11.35)	(0:11.53)	(0:12.01)		
5	1	STORMTROOPER	10	69.8	0:10.43	1:20.37 [5]	1:09.31 [3]	0:58.88 [2]	0:48.10 [2]	0:36.76 [2]	0:24.93 [1]	0:36.76	-4
		Sariah Champkin		1200m	1200m	(0:11.06)	(0:10.43)	(0:10.78)	(0:11.34)	(0:11.83)	(0:12.34)		
6	4	CORONEL	2	66.5	0:10.96	1:20.54 [6]	1:08.59 [9]	0:57.50 [9]	0:46.54 [9]	0:35.25 [9]	0:23.79 [9]	0:35.25	-5
		Yvette Lewis		1000m	1000m	(0:11.95)	(0:11.09)	(0:10.96)	(0:11.29)	(0:11.46)	(0:11.74)		
7	2	GREY NOISE	4	67.0	0:10.89	1:20.70 [7]	1:09.59 [4]	0:58.70 [5]	0:47.70 [5]	0:36.32 [5]	0:24.77 [6]	0:36.32	-4
		Adin Thompson		1200m	1200m	(0:11.11)	(0:10.89)	(0:11.00)	(0:11.38)	(0:11.55)	(0:11.89)		
8	10	ROAD TO EMMAUS	7	68.1	0:10.70	1:21.78 [8]	1:10.80 [2]	1:00.10 [3]	0:49.03 [3]	0:37.65 [3]	0:26.00 [5]	0:37.65	-4
		Cody Collis		1200m	1200m	(0:10.98)	(0:10.70)	(0:11.07)	(0:11.38)	(0:11.65)	(0:12.64)		
9	8	ENTERPRISE MAXIMUS	1	69.6	0:10.45	1:22.48 [9]	1:11.56 [1]	1:01.11 [1]	0:50.37 [1]	0:39.02 [1]	0:27.08 [2]	0:39.02	-6
		Georgina Cartwright		1200m	1200m	(0:10.92)	(0:10.45)	(0:10.74)	(0:11.35)	(0:11.94)	(0:12.76)		

Scratched: Late Night Devil (#13), Bambalam (#3), Abb Roy (#11), El Chaparro (#12), Skilled Artist (#14)

Report Created: Thu 16 February 2023 17:51 GMT (Note: Timing is based on position data)

[] Ranking at each section and finish .:-..- No data available at this section

No data available

NA





Race 9: SCHWEPPES RATINGS BAND 0 - 58 Handicap - 1350m



16 February 2023 - 17:40

Track Rating: Good 3, Weather: fine, Rail Position: +4m Entire

 Section
 200m
 Last 600m

 Field Times
 0:11.92 (0:11.92)
 0:36.20

Rank	TAB	B Horse/Jockey	Barrier	Top Speed [km/h]	Fastest Section		Margin		Distance Travelled [m]
1	7	DEVILLAIN	9	68.2	0:10.89	0:11.91 [3]	1:19.66	0:34.93	
		Larry Cassidy		1200m	1000m	(0:11.91)			
2	9	EXPENSIVE TO KEEP	3	67.6	0:11.01	0:11.90 [6]	2.3L	0:35.19	-5
		Anthony Allen		1200m	1200m	(0:11.90)			
3	6	ZATARA	6	67.3	0:10.87	0:12.31 [1]	2.4L	0:35.46	-1
		Justin Huxtable		1000m	1000m	(0:12.31)			
4	5	MARCADA	12	67.1	0:10.77	0:12.48 [4]	3.9L	0:36.02	-2
		Justin Stanley		1200m	1200m	(0:12.48)			
5	1	STORMTROOPER	10	69.8	0:10.43	0:12.59 [2]	4.1L	0:36.76	-4
		Sariah Champkin		1200m	1200m	(0:12.59)			
6	4	CORONEL	2	66.5	0:10.96	0:12.05 [8]	5.1L	0:35.25	-5
		Yvette Lewis		1000m	1000m	(0:12.05)			
7	2	GREY NOISE	4	67.0	0:10.89	0:12.88 [5]	5.9L	0:36.32	-4
		Adin Thompson		1200m	1200m	(0:12.88)			
8	10	ROAD TO EMMAUS	7	68.1	0:10.70	0:13.36 [9]	12.2L	0:37.65	-4
		Cody Collis		1200m	1200m	(0:13.36)			
9	8	ENTERPRISE MAXIMUS	1	69.6	0:10.45	0:14.32 [7]	16.2L	0:39.02	-6
		Georgina Cartwright		1200m	1200m	(0:14.32)			

Scratched: Late Night Devil (#13), Bambalam (#3), Abb Roy (#11), El Chaparro (#12), Skilled Artist (#14)

Report Created: Thu 16 February 2023 17:51 GMT (Note: Timing is based on position data)

[] Ranking at each section and finish .:-..- No data available at this section

NA

No data available at this se

SCN Saddle cloth number
DNF Did not finish
DNT Did not track



Page 16/16