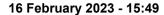


Ipswich QLD Professional

Race 6: GREAT NORTHERN Class 1 Plate - 1200m





Track Rating: Good 3, Weather: fine, Rail Position: +4m Entire

| Section Field | | 5 | | | | Overall 1:09.67 (0:13.36) | 1000m 0:56.31 (0:10.09) | 800m 0:46.22 (0:10.90) | 600m 0:35.32 (0:11.63) | 400m 0:23.69 (0:11.76) | 200m 0:11.93 (0:11.93) | | Last 600m 0:35.32 | |
|---------------|-----|---------------------|---------|---------------------|--------------------|---------------------------------|-------------------------------|------------------------------|------------------------------|------------------------------|------------------------------|---------|----------------------|---------------------------|
| Rank | TAB | B Horse/Jockey | Barrier | Top Speed [km/h] | Fastest Section | | | | | | | Margin | | Distance Travelled [m] |
| 1 | 4 | BULSARA | 10 | 71.8 | 0:10.22 | 1:09.67 [1] | 0:56.06 [4] | 0:45.84 [3] | 0:35.01 [2] | 0:23.65 [2] | 0:11.93 [1] | 1:09.67 | 0:35.01 | |
| | | Larry Cassidy | | 1000m | 1000m | (0:13.61) | (0:10.22) | (0:10.83) | (0:11.36) | (0:11.72) | (0:11.93) | | | |
| 2 | 11 | SUPER SPROCKET | 4 | 70.1 | 0:10.41 | 1:09.79 [2] | 0:56.21 [3] | 0:45.80 [4] | 0:35.03 [4] | 0:23.55 [3] | 0:11.83 [2] | 0.5L | 0:35.03 | +1 |
| | | Kyle Wilson-Taylor | | 1000m | 1000m | (0:13.58) | (0:10.41) | (0:10.77) | (0:11.48) | (0:11.72) | (0:11.83) | | | |
| 3 | 6 | ABU SIMBEL | 7 | 70.6 | 0:10.34 | 1:09.81 [3] | 0:56.32 [2] | 0:45.98 [2] | 0:35.08 [3] | 0:23.55 [4] | 0:11.76 [3] | 0.6L | 0:35.08 | -2 |
| | | James Orman | | Overall | 1000m | (0:13.49) | (0:10.34) | (0:10.90) | (0:11.53) | (0:11.79) | (0:11.76) | | | |
| 4 | 3 | PUNT YOUR WAY OUT | 5 | 68.7 | 0:10.60 | 1:09.88 [4] | 0:55.89 [8] | 0:45.29 [9] | 0:34.57 [9] | 0:23.26 [9] | 0:11.64 [6] | 0.9L | 0:34.57 | +1 |
| | | Ryan Maloney | | 1000m | 1000m | (0:13.99) | (0:10.60) | (0:10.72) | (0:11.31) | (0:11.62) | (0:11.64) | | | |
| 5 | 1 | BULLET FORCE | 1 | 69.5 | 0:10.52 | 1:09.94 [5] | 0:56.27 [5] | 0:45.75 [5] | 0:34.90 [5] | 0:23.52 [5] | 0:11.72 [5] | 1.2L | 0:34.90 | -3 |
| | | Samantha Collett | | 1000m | 1000m | (0:13.67) | (0:10.52) | (0:10.85) | (0:11.38) | (0:11.80) | (0:11.72) | | | |
| 6 | 10 | RADIANT QUEEN | 3 | 70.5 | 0:10.35 | 1:10.13 [6] | 0:56.05 [9] | 0:45.70 [7] | 0:34.93 [7] | 0:23.54 [8] | 0:11.71 [8] | 2.2L | 0:34.93 | -4 |
| | | Micheal Hellyer | | 1000m | 1000m | (0:14.08) | (0:10.35) | (0:10.77) | (0:11.39) | (0:11.83) | (0:11.71) | | | |
| 7 | 8 | SIMPLY VENUS | 2 | 69.1 | 0:10.53 | 1:10.18 [7] | 0:56.38 [6] | 0:45.85 [6] | 0:35.15 [6] | 0:23.77 [6] | 0:12.01 [7] | 2.4L | 0:35.15 | +0 |
| | | Georgina Cartwright | | 1000m | 1000m | (0:13.80) | (0:10.53) | (0:10.70) | (0:11.38) | (0:11.76) | (0:12.01) | | | |
| 8 | 2 | BULLION BOY | 6 | 69.0 | 0:10.55 | 1:10.55 [8] | 0:56.65 [7] | 0:46.10 [8] | 0:35.32 [8] | 0:23.99 [7] | 0:12.10 [9] | 4.4L | 0:35.32 | +5 |
| | | Wendy Peel | | 1000m | 1000m | (0:13.90) | (0:10.55) | (0:10.78) | (0:11.33) | (0:11.89) | (0:12.10) | | | |
| 9 | 5 | PLAINTIFF'S FRIEND | 9 | 73.1 | 0:10.09 | 1:10.77 [9] | 0:57.41 [1] | 0:47.32 [1] | 0:36.42 [1] | 0:24.79 [1] | 0:12.63 [4] | 5.7L | 0:36.42 | -2 |
| | | Yvette Lewis | | 1000m | 1000m | (0:13.36) | (0:10.09) | (0:10.90) | (0:11.63) | (0:12.16) | (0:12.63) | | | |

Scratched: Duchess Rothesay (#7), Minks Star (#9)

Report Created: Thu 16 February 2023 16:05 GMT (Note: Timing is based on position data)

[] Ranking at each section and finish .:-..- No data available at this section

No data available

NA

SCN Saddle cloth number
DNF Did not finish
DNT Did not track





Horse/Jockey Name Final Rank Fastest Section Time (Section) Top Speed [km/h] (Section) Race State Bulsara 1 0:10.22 (1000m) 71.8 (1000m) Finished



Ipswich QLD Professional

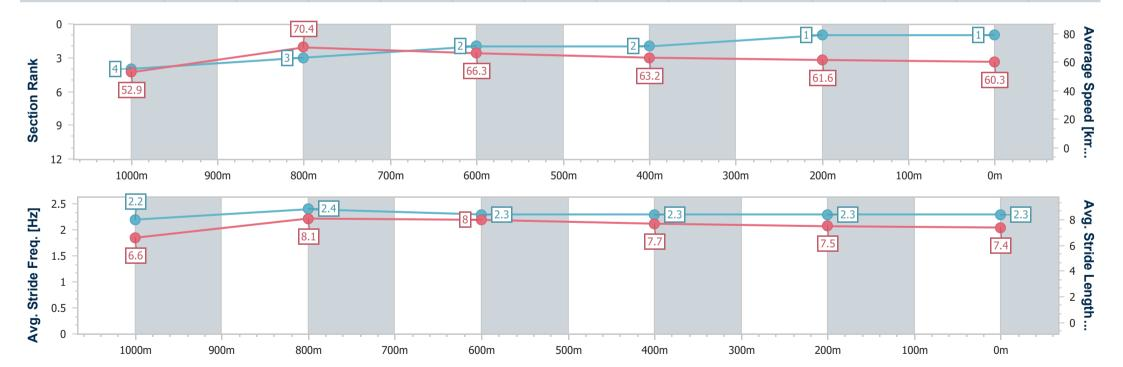
Race 6: GREAT NORTHERN Class 1 Plate - 1200m



16 February 2023 - 15:49

Track Rating: Good 3, Weather: fine, Rail Position: +4m Entire

| Section | Overall | 1000m | 800m | 600m | 400m | 200m |
|------------------------|--------------------------|--------------------------|--------------------------|--------------------------|--------------------------|--------------------------|
| Section Times | 1:09.67 [1] (0:13.61) | 0:56.06 [4] (0:10.22) | 0:45.84 [3] (0:10.83) | 0:35.01 [2] (0:11.36) | 0:23.65 [2] (0:11.72) | 0:11.93 [1] (0:11.93) |
| Average Speed [km/h] | 52.9 | 70.4 | 66.3 | 63.2 | 61.6 | 60.3 |
| Top Speed [km/h] | 71.0 | 71.8 | 67.8 | 65.4 | 62.4 | 61.9 |
| Avg. Dist. to Rail [m] | 9.9 | 1.9 | 1.1 | 0.6 | 1.0 | 1.3 |
| Avg. Stride Freq. [Hz] | 2.2 | 2.4 | 2.3 | 2.3 | 2.3 | 2.3 |
| Avg. Stride Length [m] | 6.6 | 8.1 | 8.0 | 7.7 | 7.5 | 7.4 |



Report Created: Thu 16 February 2023 16:05 GMT+10

[] Ranking at each section and finish

-:--- No data available at this section







Ipswich QLD Professional

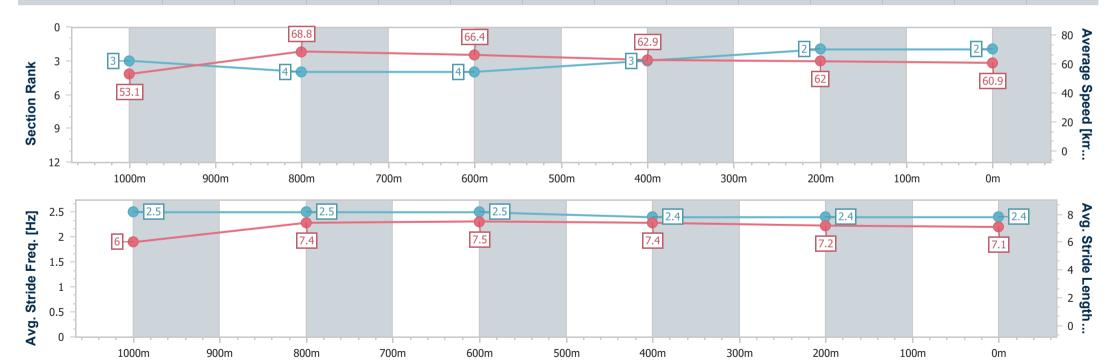
Race 6: GREAT NORTHERN Class 1 Plate - 1200m



16 February 2023 - 15:49

Track Rating: Good 3, Weather: fine, Rail Position: +4m Entire

| Section | Overall | 1000m | 800m | 600m | 400m | 200m | | | | |
|------------------------|--------------------------|--------------------------|--------------------------|--------------------------|--------------------------|--------------------------|--|--|--|---|
| Section Times | 1:09.79 [2] (0:13.58) | 0:56.21 [3] (0:10.41) | 0:45.80 [4] (0:10.77) | 0:35.03 [4] (0:11.48) | 0:23.55 [3] (0:11.72) | 0:11.83 [2] (0:11.83) | | | | |
| Average Speed [km/h] | 53.1 | 68.8 | 66.4 | 62.9 | 62.0 | 60.9 | | | | |
| Top Speed [km/h] | 69.3 | 70.1 | 68.8 | 65.3 | 63.0 | 62.5 | | | | |
| Avg. Dist. to Rail [m] | 3.3 | 1.6 | 1.4 | 0.6 | 3.0 | 4.0 | | | | |
| Avg. Stride Freq. [Hz] | 2.5 | 2.5 | 2.5 | 2.4 | 2.4 | 2.4 | | | | - |
| Avg. Stride Length [m] | 6.0 | 7.4 | 7.5 | 7.4 | 7.2 | 7.1 | | | | |



Report Created: Thu 16 February 2023 16:05 GMT+10

[] Ranking at each section and finish

-:--- No data available at this section







Ipswich QLD Professional

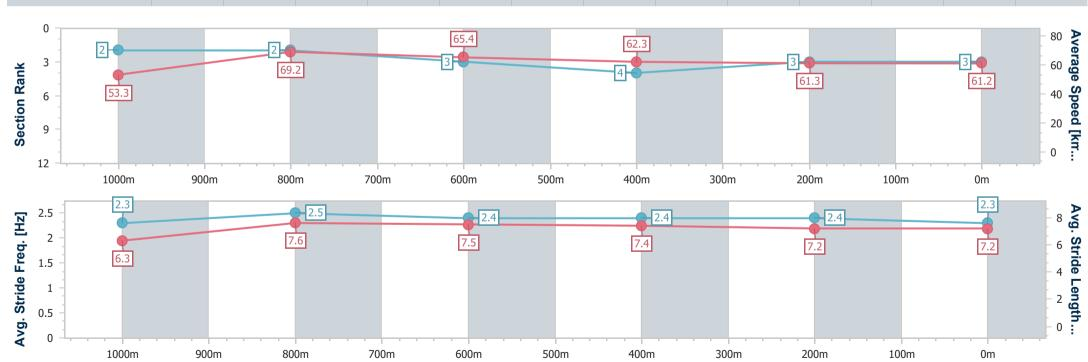
Race 6: GREAT NORTHERN Class 1 Plate - 1200m



16 February 2023 - 15:49

Track Rating: Good 3, Weather: fine, Rail Position: +4m Entire

| Section | Overall | 1000m | 800m | 600m | 400m | 200m |
|------------------------|--------------------------|--------------------------|--------------------------|--------------------------|--------------------------|--------------------------|
| Section Times | 1:09.81 [3] (0:13.49) | 0:56.32 [2] (0:10.34) | 0:45.98 [2] (0:10.90) | 0:35.08 [3] (0:11.53) | 0:23.55 [4] (0:11.79) | 0:11.76 [3] (0:11.76) |
| Average Speed [km/h] | 53.3 | 69.2 | 65.4 | 62.3 | 61.3 | 61.2 |
| Top Speed [km/h] | 70.6 | 70.5 | 66.9 | 64.5 | 62.2 | 63.2 |
| Avg. Dist. to Rail [m] | 5.9 | 2.5 | 2.5 | 0.6 | 0.7 | 0.7 |
| Avg. Stride Freq. [Hz] | 2.3 | 2.5 | 2.4 | 2.4 | 2.4 | 2.3 |
| Avg. Stride Length [m] | 6.3 | 7.6 | 7.5 | 7.4 | 7.2 | 7.2 |



Report Created: Thu 16 February 2023 16:05 GMT+10

[] Ranking at each section and finish

-:--- No data available at this section





Horse/Jockey Name Punt Your Way Out Final Rank 4 Fastest Section Time (Section) 0:10.60 (1000m) Top Speed [km/h] (Section) 68.7 (1000m) Race State Finished



Ipswich QLD Professional

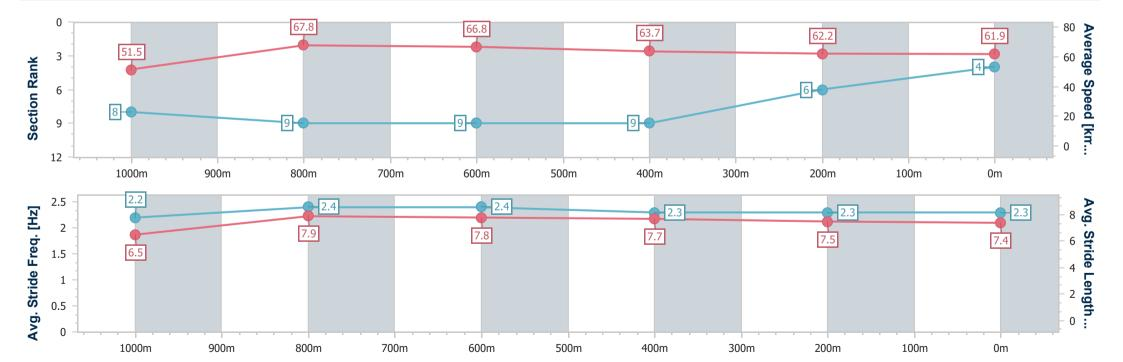
Race 6: GREAT NORTHERN Class 1 Plate - 1200m



16 February 2023 - 15:49

Track Rating: Good 3, Weather: fine, Rail Position: +4m Entire

| Section | Overall | 1000m | 800m | 600m | 400m | 200m |
|------------------------|--------------------------|--------------------------|--------------------------|--------------------------|--------------------------|--------------------------|
| Section Times | 1:09.88 [4] (0:13.99) | 0:55.89 [8] (0:10.60) | 0:45.29 [9] (0:10.72) | 0:34.57 [9] (0:11.31) | 0:23.26 [9] (0:11.62) | 0:11.64 [6] (0:11.64) |
| Average Speed [km/h] | 51.5 | 67.8 | 66.8 | 63.7 | 62.2 | 61.9 |
| Top Speed [km/h] | 68.2 | 68.7 | 68.6 | 65.4 | 62.7 | 62.5 |
| Avg. Dist. to Rail [m] | 4.2 | 0.8 | 1.0 | 0.3 | 1.4 | 3.6 |
| Avg. Stride Freq. [Hz] | 2.2 | 2.4 | 2.4 | 2.3 | 2.3 | 2.3 |
| Avg. Stride Length [m] | 6.5 | 7.9 | 7.8 | 7.7 | 7.5 | 7.4 |



Report Created: Thu 16 February 2023 16:05 GMT+10

[] Ranking at each section and finish

-:--- No data available at this section





Horse/Jockey Name Final Rank Fastest Section Time (Section) Top Speed [km/h] (Section) Race State Bullet Force 0:10.52 (1000m) 69.5 (1000m) Finished



Ipswich QLD Professional

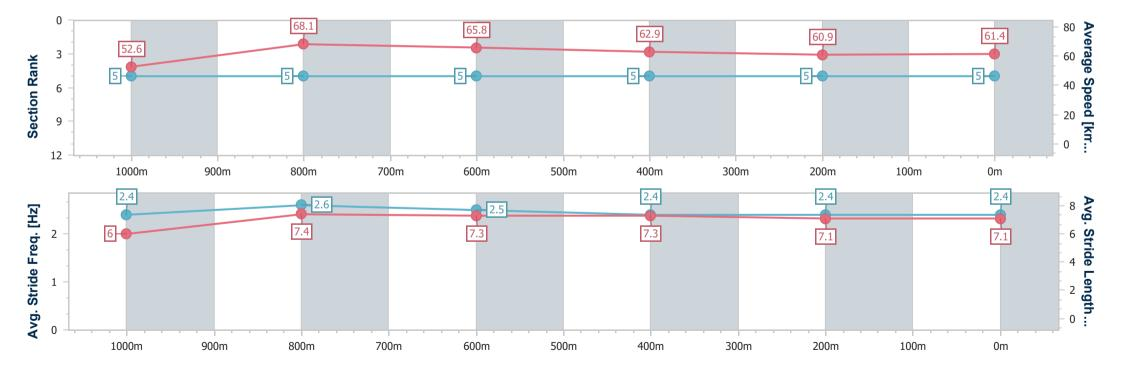
Race 6: GREAT NORTHERN Class 1 Plate - 1200m



16 February 2023 - 15:49

Track Rating: Good 3, Weather: fine, Rail Position: +4m Entire

| Section | Overall | 1000m | 800m | 600m | 400m | 200m | | | |
|------------------------|--------------------------|--------------------------|--------------------------|--------------------------|--------------------------|--------------------------|--|--|--|
| Section Times | 1:09.94 [5] (0:13.67) | 0:56.27 [5] (0:10.52) | 0:45.75 [5] (0:10.85) | 0:34.90 [5] (0:11.38) | 0:23.52 [5] (0:11.80) | 0:11.72 [5] (0:11.72) | | | |
| Average Speed [km/h] | 52.6 | 68.1 | 65.8 | 62.9 | 60.9 | 61.4 | | | |
| Top Speed [km/h] | 68.8 | 69.5 | 67.8 | 64.9 | 61.8 | 62.9 | | | |
| Avg. Dist. to Rail [m] | 1.9 | 1.6 | 2.4 | 1.4 | 0.5 | 1.8 | | | |
| Avg. Stride Freq. [Hz] | 2.4 | 2.6 | 2.5 | 2.4 | 2.4 | 2.4 | | | |
| Avg. Stride Length [m] | 6.0 | 7.4 | 7.3 | 7.3 | 7.1 | 7.1 | | | |



Report Created: Thu 16 February 2023 16:05 GMT+10

[] Ranking at each section and finish

-:--- No data available at this section





Horse/Jockey Name Radiant Queen Final Rank 6 Fastest Section Time (Section) 0:10.35 (1000m) Top Speed [km/h] (Section) 70.5 (1000m) Race State Finished



Ipswich QLD Professional

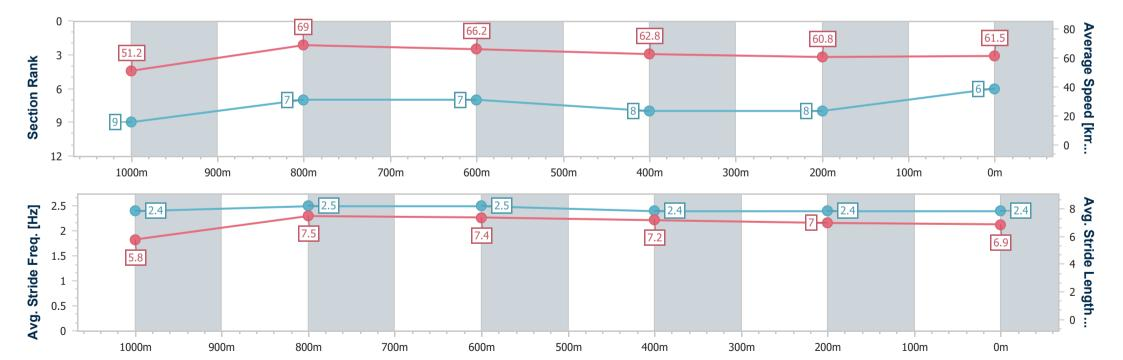
Race 6: GREAT NORTHERN Class 1 Plate - 1200m



16 February 2023 - 15:49

Track Rating: Good 3, Weather: fine, Rail Position: +4m Entire

| Section | Overall | 1000m | 800m | 600m | 400m | 200m | | | |
|------------------------|--------------------------|--------------------------|--------------------------|--------------------------|--------------------------|--------------------------|--|--|--|
| Section Times | 1:10.13 [6] (0:14.08) | 0:56.05 [9] (0:10.35) | 0:45.70 [7] (0:10.77) | 0:34.93 [7] (0:11.39) | 0:23.54 [8] (0:11.83) | 0:11.71 [8] (0:11.71) | | | |
| Average Speed [km/h] | 51.2 | 69.0 | 66.2 | 62.8 | 60.8 | 61.5 | | | |
| Top Speed [km/h] | 70.4 | 70.5 | 67.7 | 64.4 | 61.6 | 61.8 | | | |
| Avg. Dist. to Rail [m] | 3.6 | 2.7 | 3.1 | 1.4 | 0.4 | 2.3 | | | |
| Avg. Stride Freq. [Hz] | 2.4 | 2.5 | 2.5 | 2.4 | 2.4 | 2.4 | | | |
| Avg. Stride Length [m] | 5.8 | 7.5 | 7.4 | 7.2 | 7.0 | 6.9 | | | |



Report Created: Thu 16 February 2023 16:05 GMT+10

[] Ranking at each section and finish

-:--- No data available at this section





Horse/Jockey Name Simply Venus Final Rank 7 Fastest Section Time (Section) Top Speed [km/h] (Section) Race State Simply Venus 6 610.53 (1000m) Finished



Ipswich QLD Professional

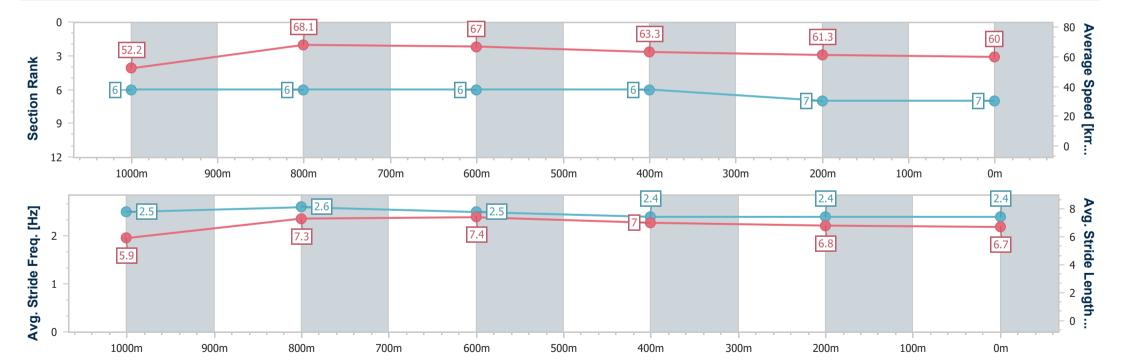
Race 6: GREAT NORTHERN Class 1 Plate - 1200m



16 February 2023 - 15:49

Track Rating: Good 3, Weather: fine, Rail Position: +4m Entire

| Section | Overall | 1000m | 800m | 600m | 400m | 200m | | | |
|------------------------|--------------------------|--------------------------|--------------------------|--------------------------|--------------------------|--------------------------|--|--|--|
| Section Times | 1:10.18 [7] (0:13.80) | 0:56.38 [6] (0:10.53) | 0:45.85 [6] (0:10.70) | 0:35.15 [6] (0:11.38) | 0:23.77 [6] (0:11.76) | 0:12.01 [7] (0:12.01) | | | |
| Average Speed [km/h] | 52.2 | 68.1 | 67.0 | 63.3 | 61.3 | 60.0 | | | |
| Top Speed [km/h] | 68.0 | 69.1 | 68.6 | 65.7 | 62.2 | 61.3 | | | |
| Avg. Dist. to Rail [m] | 2.7 | 1.2 | 1.0 | 0.3 | 0.7 | 2.9 | | | |
| Avg. Stride Freq. [Hz] | 2.5 | 2.6 | 2.5 | 2.4 | 2.4 | 2.4 | | | |
| Avg. Stride Length [m] | 5.9 | 7.3 | 7.4 | 7.0 | 6.8 | 6.7 | | | |



Report Created: Thu 16 February 2023 16:05 GMT+10

[] Ranking at each section and finish

-:--- No data available at this section





Horse/Jockey Name Final Rank Fastest Section Time (Section) Top Speed [km/h] (Section) Race State Bullion Boy 8 69.0 (1000m) Finished



Ipswich QLD Professional

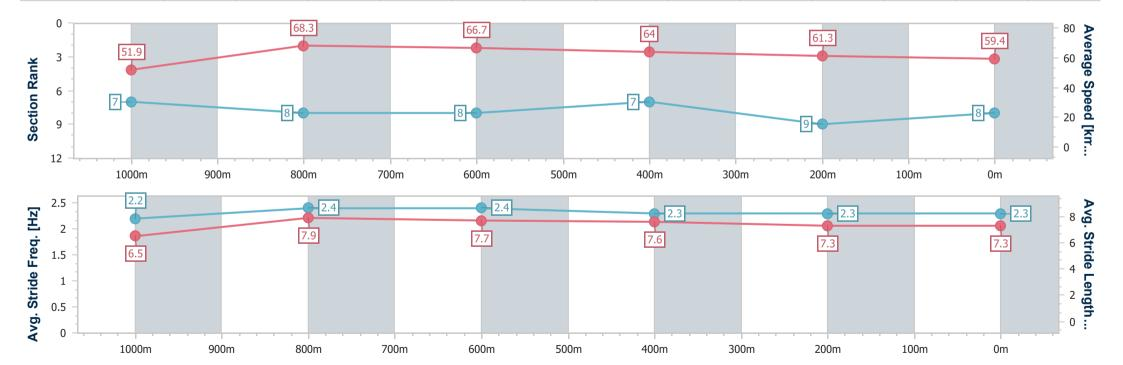
Race 6: GREAT NORTHERN Class 1 Plate - 1200m



16 February 2023 - 15:49

Track Rating: Good 3, Weather: fine, Rail Position: +4m Entire

| Section | Overall | 1000m | 800m | 600m | 400m | 200m |
|------------------------|--------------------------|--------------------------|--------------------------|--------------------------|--------------------------|--------------------------|
| Section Times | 1:10.55 [8] (0:13.90) | 0:56.65 [7] (0:10.55) | 0:46.10 [8] (0:10.78) | 0:35.32 [8] (0:11.33) | 0:23.99 [7] (0:11.89) | 0:12.10 [9] (0:12.10) |
| Average Speed [km/h] | 51.9 | 68.3 | 66.7 | 64.0 | 61.3 | 59.4 |
| Top Speed [km/h] | 68.6 | 69.0 | 67.3 | 65.7 | 62.0 | 60.2 |
| Avg. Dist. to Rail [m] | 5.4 | 0.6 | 0.5 | 1.4 | 3.8 | 5.0 |
| Avg. Stride Freq. [Hz] | 2.2 | 2.4 | 2.4 | 2.3 | 2.3 | 2.3 |
| Avg. Stride Length [m] | 6.5 | 7.9 | 7.7 | 7.6 | 7.3 | 7.3 |



Report Created: Thu 16 February 2023 16:05 GMT+10

[] Ranking at each section and finish

-:--- No data available at this section





Horse/Jockey Name Plaintiff's Friend Final Rank 9 Fastest Section Time (Section) 0:10.09 (1000m) Top Speed [km/h] (Section) 73.1 (1000m) Race State Finished



Ipswich QLD Professional

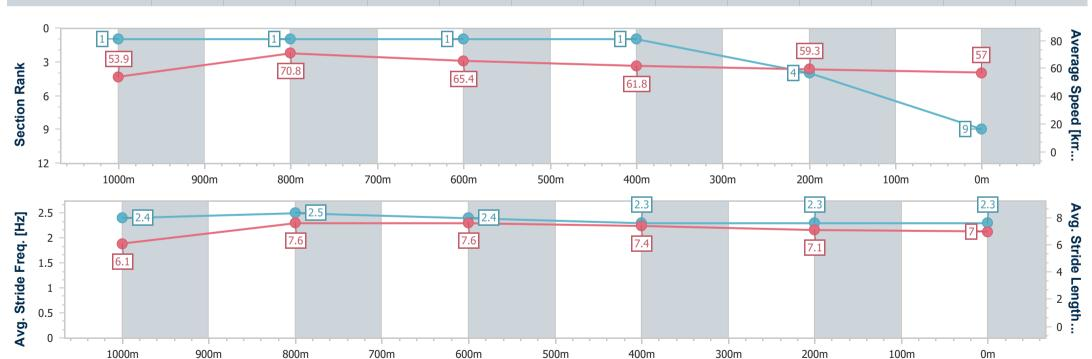
Race 6: GREAT NORTHERN Class 1 Plate - 1200m



16 February 2023 - 15:49

Track Rating: Good 3, Weather: fine, Rail Position: +4m Entire

| Section | Overall | 1000m | 800m | 600m | 400m | 200m |
|------------------------|--------------------------|--------------------------|--------------------------|--------------------------|--------------------------|--------------------------|
| Section Times | 1:10.77 [9] (0:13.36) | 0:57.41 [1] (0:10.09) | 0:47.32 [1] (0:10.90) | 0:36.42 [1] (0:11.63) | 0:24.79 [1] (0:12.16) | 0:12.63 [4] (0:12.63) |
| Average Speed [km/h] | 53.9 | 70.8 | 65.4 | 61.8 | 59.3 | 57.0 |
| Top Speed [km/h] | 71.6 | 73.1 | 67.2 | 64.2 | 60.0 | 59.7 |
| Avg. Dist. to Rail [m] | 7.9 | 3.0 | 2.3 | 0.7 | 0.3 | 0.2 |
| Avg. Stride Freq. [Hz] | 2.4 | 2.5 | 2.4 | 2.3 | 2.3 | 2.3 |
| Avg. Stride Length [m] | 6.1 | 7.6 | 7.6 | 7.4 | 7.1 | 7.0 |



Report Created: Thu 16 February 2023 16:05 GMT+10

[] Ranking at each section and finish

-:--- No data available at this section

