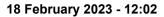


Race 1: BRC MEMBERSHIP QTIS Two-Year-Old Handicap - 1200m





Track Rating: Good 4, Weather: Fine, Rail Position: +2m Entire Course

Section Field		s				Overall 1:12.39 (0:14.12)	1000m 0:58.27 (0:11.94)	800m 0:46.33 (0:11.98)	600m 0:34.35 (0:11.77)	400m 0:22.58 (0:10.84)	200m 0:11.74 (0:11.74)		Last 600m 0:34.35	
Rank	TAI	B Horse/Jockey	Barrier	Top Speed [km/h]	Fastest Section							Margin		Distance Travelled [m]
1	2	TRIFLING	8	67.8	0:10.81	1:12.39 [1]	0:57.73 [6]	0:45.76 [6]	0:33.82 [6]	0:22.35 [4]	0:11.54 [2]	1:12.39	0:33.82	
		Ben Thompson		400m	400m	(0:14.66)	(0:11.97)	(0:11.94)	(0:11.47)	(0:10.81)	(0:11.54)			
2	1	NAZORIAN	1	67.9	0:10.83	1:12.66 [2]	0:58.54 [1]	0:46.60 [1]	0:34.61 [2]	0:22.84 [2]	0:12.01 [1]	1.57L	0:34.61	-4
		Jim Byrne		400m	400m	(0:14.12)	(0:11.94)	(0:11.99)	(0:11.77)	(0:10.83)	(0:12.01)			
3	7	GUCHI DIVA	2	68.0	0:10.97	1:12.76 [3]	0:58.34 [3]	0:46.48 [3]	0:34.55 [3]	0:22.79 [3]	0:11.82 [3]	2.19L	0:34.55	-5
		Georgina Cartwright		400m	400m	(0:14.42)	(0:11.86)	(0:11.93)	(0:11.76)	(0:10.97)	(0:11.82)			
4	4	SMART RECOGNITION	3	67.6	0:10.85	1:13.02 [4]	0:58.49 [4]	0:46.58 [4]	0:34.55 [4]	0:22.84 [5]	0:11.99 [4]	3.67L	0:34.55	-3
		James Orman		400m	400m	(0:14.53)	(0:11.91)	(0:12.03)	(0:11.71)	(0:10.85)	(0:11.99)			
5	6	CRYPTIC SOUND	9	66.4	0:11.06	1:13.32 [5]	0:58.72 [5]	0:46.48 [7]	0:34.57 [7]	0:22.83 [7]	0:11.77 [6]	5.46L	0:34.57	+1
		Taylor Marshall		400m	400m	(0:14.60)	(0:12.24)	(0:11.91)	(0:11.74)	(0:11.06)	(0:11.77)			
6	3	ASHIGARU	4	64.8	0:11.29	1:13.35 [6]	0:59.05 [2]	0:47.21 [2]	0:35.31 [1]	0:23.54 [1]	0:12.25 [5]	5.63L	0:35.31	-4
		Samantha Collett		400m	400m	(0:14.30)	(0:11.84)	(0:11.90)	(0:11.77)	(0:11.29)	(0:12.25)			
7	8	FLYING MAPLE	5	65.9	0:11.15	1:13.61 [7]	0:58.58 [8]	0:46.71 [8]	0:34.86 [7]	0:22.94 [8]	0:11.79 [8]	7.17L	0:34.86	-5
		Tiffani Brooker		400m	400m	(0:15.03)	(0:11.87)	(0:11.85)	(0:11.92)	(0:11.15)	(0:11.79)			
8	5	ALLOUTATIME	7	64.9	0:11.19	1:13.62 [8]	0:58.82 [7]	0:47.01 [5]	0:35.07 [5]	0:23.18 [6]	0:11.99 [7]	7.22L	0:35.07	-4
		Kyle Wilson-Taylor		400m	400m	(0:14.80)	(0:11.81)	(0:11.94)	(0:11.89)	(0:11.19)	(0:11.99)			

Scratched: Mishani Ambitious (#9)

NA

Report Created: Sat 18 February 2023 13:16 GMT+ (Note: Timing is based on position data)

[] Ranking at each section and finish .:-..- No data available at this section

No data available at this section.

No data available

SCN Saddle cloth number
DNF Did not finish
DNT Did not track





Horse/Jockey Name	Trifling
Final Rank	1
Fastest Section Time (Section)	0:10.81 (400m)
Top Speed [km/h] (Section)	67.8 (400m)
Race State	Finished



Race 1: BRC MEMBERSHIP QTIS Two-Year-Old Handicap - 1200m

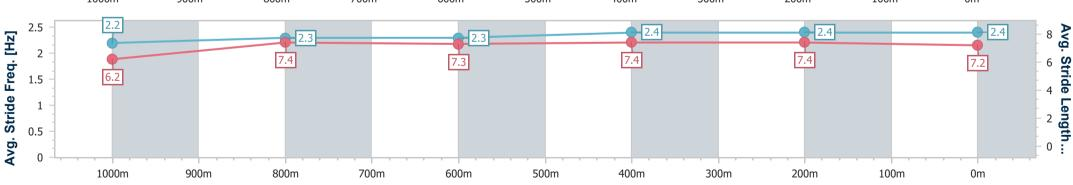


18 February 2023 - 12:02

Track Rating: Good 4, Weather: Fine, Rail Position: +2m Entire
Course

BRISBANE RACING CLUB

1.430	Otato		imonea				'	irack Natilig. Got	Course	s, Itali Fosition. 12	in Linue	
Section	Overall	1000m	800m	600m	400m	200m						
Section Times	1:12.39 [1] (0:14.66)	0:57.73 [6] (0:11.97)	0:45.76 [6] (0:11.94)	0:33.82 [6] (0:11.47)	0:22.35 [4] (0:10.81)	0:11.54 [2] (0:11.54)						
verage Speed [km/h]	49.3	61.2	61.0	63.7	66.7	62.4						
Top Speed [km/h]	61.1	62.0	61.8	66.9	67.8	66.6				·		
Avg. Dist. to Rail [m]	4.4	3.3	2.6	3.0	3.2	0.6						
Avg. Stride Freq. [Hz]	2.2	2.3	2.3	2.4	2.4	2.4				·		
vg. Stride Length [m]	6.2	7.4	7.3	7.4	7.4	7.2						
2 - 49.3 4 - 6 - 6 - 8 -		61.2	2		61		63.7		2		62.4	-
1000m	900m	800r	n 7	700m	600m	500m	400m	300m	200m	100m	0m	
2.5 - 2.2							2.4		24		24	



Report Created: Sat 18 February 2023 13:16 GMT+10

[] Ranking at each section and finish

-:--- No data available at this section

NA No data available



Page 2/9



Horse/Jockey Name	Nazorian
Final Rank	2
Fastest Section Time (Section)	0:10.83 (400m)
Top Speed [km/h] (Section)	67.9 (400m)
Race State	Finished



Race 1: BRC MEMBERSHIP QTIS Two-Year-Old Handicap - 1200m

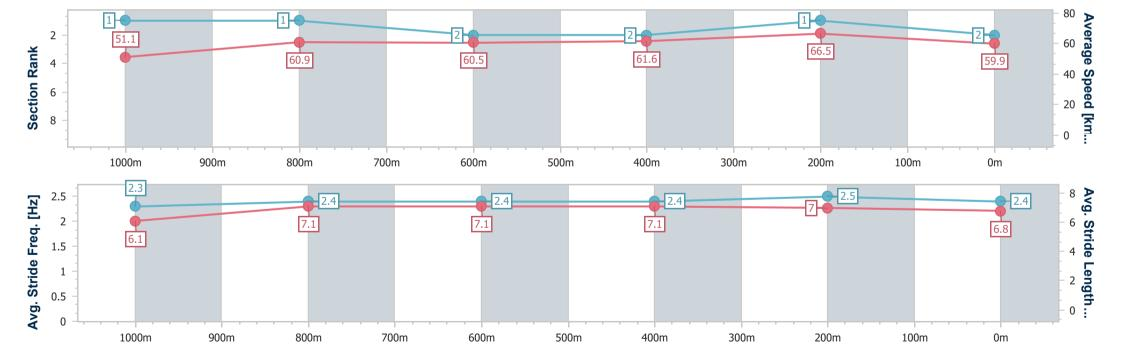


18 February 2023 - 12:02

Track Rating: Good 4, Weather: Fine, Rail Position: +2m Entire Course

RACING CLUB

Section	Overall	1000m	800m	600m	400m	200m
Section Times	1:12.66 [2] (0:14.12)	0:58.54 [1] (0:11.94)	0:46.60 [1] (0:11.99)	0:34.61 [2] (0:11.77)	0:22.84 [2] (0:10.83)	0:12.01 [1] (0:12.01)
Average Speed [km/h]	51.1	60.9	60.5	61.6	66.5	59.9
Top Speed [km/h]	61.7	61.8	61.5	65.9	67.9	64.3
Avg. Dist. to Rail [m]	1.0	2.0	1.3	1.5	1.9	1.0
Avg. Stride Freq. [Hz]	2.3	2.4	2.4	2.4	2.5	2.4
Avg. Stride Length [m]	6.1	7.1	7.1	7.1	7.0	6.8



Report Created: Sat 18 February 2023 13:16 GMT+10

[] Ranking at each section and finish

No data available at this section -0----

No data available NA



Page 3/9



Horse/Jockey Name	Guchi Diva
Final Rank	3
Fastest Section Time (Section)	0:10.97 (400m)
Top Speed [km/h] (Section)	68.0 (400m)
Race State	Finished



Race 1: BRC MEMBERSHIP QTIS Two-Year-Old Handicap - 1200m



18 February 2023 - 12:02

Track Rating: Good 4, Weather: Fine, Rail Position: +2m Entire Course

BRISBANE RACING CLUB

									304.00			
Section	Overall	1000m	800m	600m	400m	200m						
Section Times	1:12.76 [3] (0:14.42)	0:58.34 [3] (0:11.86)	0:46.48 [3] (0:11.93)	0:34.55 [3] (0:11.76)	0:22.79 [3] (0:10.97)	0:11.82 [3] (0:11.82)						
Average Speed [km/h]	49.9	61.3	60.6	61.6	65.6	60.9						
Top Speed [km/h]	61.3	61.8	61.6	64.2	68.0	65.0	·	'				
Avg. Dist. to Rail [m]	0.9	1.8	1.1	1.0	2.9	5.8						
Avg. Stride Freq. [Hz]	2.2	2.3	2.3	2.3	2.4	2.3		·		·		
Avg. Stride Length [m]	6.3	7.5	7.4	7.5	7.5	7.2						
2 - 4 - 49.9		3	3		60.6		61.6		3		60.9	80 Average Speed [km
1000m	900m	800r	n 7	'00m	600m	500m	400m	300m	200m	100m	0m	
2.5 - 2.2 2 - 1.5 - 6.3 1 - 0.5 -		7	.5		7.4		7.5		7.5		7.2	8 6 4 2 0 0

500m

400m

300m

200m

Report Created: Sat 18 February 2023 13:16 GMT+10

900m

800m

700m

600m

[] Ranking at each section and finish

-:--- No data available at this section

1000m

NA No data available



0m

Page 4/9

100m



Horse/Jockey Name	Smart Recognition
Final Rank	4
Fastest Section Time (Section)	0:10.85 (400m)
Top Speed [km/h] (Section)	67.6 (400m)
Paca Stata	Finished



Race 1: BRC MEMBERSHIP QTIS Two-Year-Old Handicap - 1200m



18 February 2023 - 12:02

Track Rating: Good 4, Weather: Fine, Rail Position: +2m Entire Course

BRI	S	В	A	1	V	E
RAC	I N	G	С	L	U	В

									000.00			
Section	Overall	1000m	800m	600m	400m	200m						
Section Times	1:13.02 [4] (0:14.53)	0:58.49 [4] (0:11.91)	0:46.58 [4] (0:12.03)	0:34.55 [4] (0:11.71)	0:22.84 [5] (0:10.85)	0:11.99 [4] (0:11.99)						
Average Speed [km/h]	49.6	60.9	60.4	62.3	66.3	60.0						
Top Speed [km/h]	61.6	62.1	61.4	65.9	67.6	64.0				'		
Avg. Dist. to Rail [m]	0.7	1.6	1.7	2.7	4.7	5.3						
Avg. Stride Freq. [Hz]	2.2	2.3	2.3	2.3	2.4	2.3						
Avg. Stride Length [m]	6.2	7.4	7.5	7.6	7.6	7.2						
2 - 49.6 4 - 4 - 4 - 4 - 4 - 4 - 4 - 4 - 4 - 4 -	900m	60.9 4		700m	60.4 600m	500m	62.3 5 400m	300m	200m	100m	60 4	- 80 - 60 - 40 - 20
2.5 2.2		7	2.3		7.5		7.6		7.6		7.2	- 8 d

500m

400m

300m

200m

Report Created: Sat 18 February 2023 13:16 GMT+10

900m

800m

700m

600m

[] Ranking at each section and finish

-:--- No data available at this section

1000m

NA No data available



0m

100m



Horse/Jockey Name	Cryptic Sound
Final Rank	5
Fastest Section Time (Section)	0:11.06 (400m)
Top Speed [km/h] (Section)	66.4 (400m)
Pace State	Finished



Race 1: BRC MEMBERSHIP QTIS Two-Year-Old Handicap - 1200m

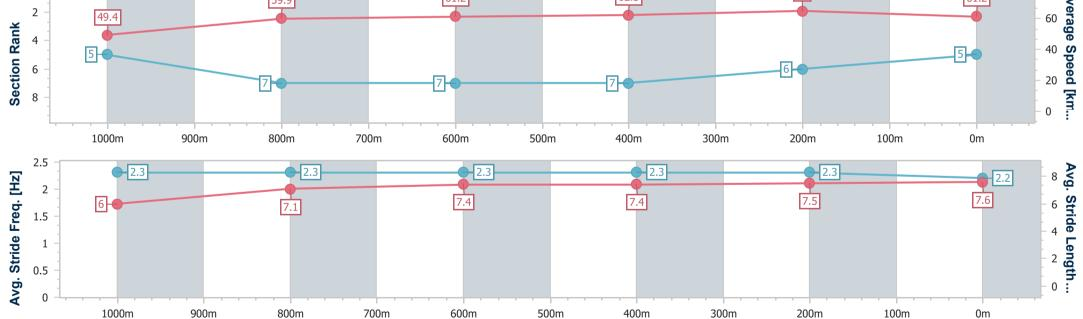


18 February 2023 - 12:02

Track Rating: Good 4, Weather: Fine, Rail Position: +2m Entire Course

	BRISBANE	
re	RACING CLUB	

Section	Overall	1000m	800m	600m	400m	200m				
Section Times	1:13.32 [5] (0:14.60)	0:58.72 [5] (0:12.24)	0:46.48 [7] (0:11.91)	0:34.57 [7] (0:11.74)	0:22.83 [7] (0:11.06)	0:11.77 [6] (0:11.77)				
Average Speed [km/h]	49.4	59.9	61.2	62.3	65.0	61.2				
Top Speed [km/h]	60.2	62.1	62.5	64.8	66.4	63.6				
Avg. Dist. to Rail [m]	5.5	3.6	2.6	3.1	5.6	5.4				
Avg. Stride Freq. [Hz]	2.3	2.3	2.3	2.3	2.3	2.2				
Avg. Stride Length [m]	6.0	7.1	7.4	7.4	7.5	7.6				



Report Created: Sat 18 February 2023 13:16 GMT+10

Ranking at each section and finish []

No data available at this section -:----

No data available NA





Horse/Jockey Name	Ashigaru
Final Rank	6
Fastest Section Time (Section)	0:11.29 (400m)
Top Speed [km/h] (Section)	64.8 (400m)
Race State	Finished



Race 1: BRC MEMBERSHIP QTIS Two-Year-Old Handicap - 1200m

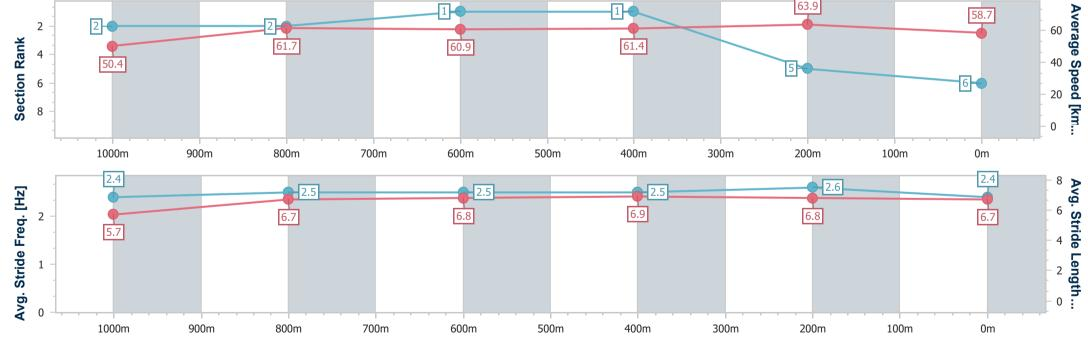


18 February 2023 - 12:02

Track Rating: Good 4, Weather: Fine, Rail Position: +2m Entire Course

RACING CLUB

Section	Overall	1000m	800m	600m	400m	200m			
Section Times	1:13.35 [6] (0:14.30)	0:59.05 [2] (0:11.84)	0:47.21 [2] (0:11.90)	0:35.31 [1] (0:11.77)	0:23.54 [1] (0:11.29)	0:12.25 [5] (0:12.25)			
Average Speed [km/h]	50.4	61.7	60.9	61.4	63.9	58.7			
Top Speed [km/h]	63.5	63.0	61.1	63.4	64.8	61.2			
Avg. Dist. to Rail [m]	2.7	2.8	1.4	1.0	1.6	1.7			
Avg. Stride Freq. [Hz]	2.4	2.5	2.5	2.5	2.6	2.4			
Avg. Stride Length [m]	5.7	6.7	6.8	6.9	6.8	6.7			



Report Created: Sat 18 February 2023 13:16 GMT+10

[] Ranking at each section and finish

No data available at this section -0----

No data available NA



Page 7/9



Horse/Jockey Name	Flying Maple
Final Rank	7
Fastest Section Time (Section)	0:11.15 (400m)
Top Speed [km/h] (Section)	65.9 (400m)
Pace State	Finished



Race 1: BRC MEMBERSHIP QTIS Two-Year-Old Handicap - 1200m

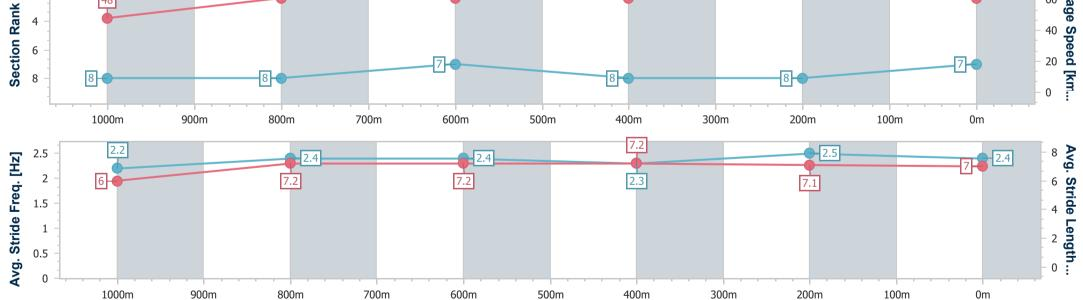


18 February 2023 - 12:02

Track Rating: Good 4, Weather: Fine, Rail Position: +2m Entire Course

BRISBANE RACING CLUB

Section Overa Section Times 1:13.61 (0:15.0	[7] 0:58.58 [8]	800m 0:46.71 [8]	600m 0:34.86 [7]	400m 0:22.94 [8]	200m				
		0:46.71 [8]	0:34.86 [7]	0.22 04 [8]	0.44 70 501				
	3) (0:11.87)	(0:11.85)	(0:11.92)	(0:11.15)	0:11.79 [8] (0:11.79)				
Average Speed [km/h] 48.0	61.0	61.1	60.8	64.6	61.1				
Top Speed [km/h] 60.8	63.1	63.0	63.2	65.9	63.5				
Avg. Dist. to Rail [m] 2.3	1.1	1.0	1.5	3.5	3.1				
Avg. Stride Freq. [Hz] 2.2	2.4	2.4	2.3	2.5	2.4				
Avg. Stride Length [m] 6.0	7.2	7.2	7.2	7.1	7.0				



Report Created: Sat 18 February 2023 13:16 GMT+10

[] Ranking at each section and finish

No data available at this section -:----

No data available NA



Page 8/9



Horse/Jockey Name	Alloutatime
Final Rank	8
Fastest Section Time (Section)	0:11.19 (400m)
Top Speed [km/h] (Section)	64.9 (400m)
Race State	Finished



Race 1: BRC MEMBERSHIP QTIS Two-Year-Old Handicap - 1200m

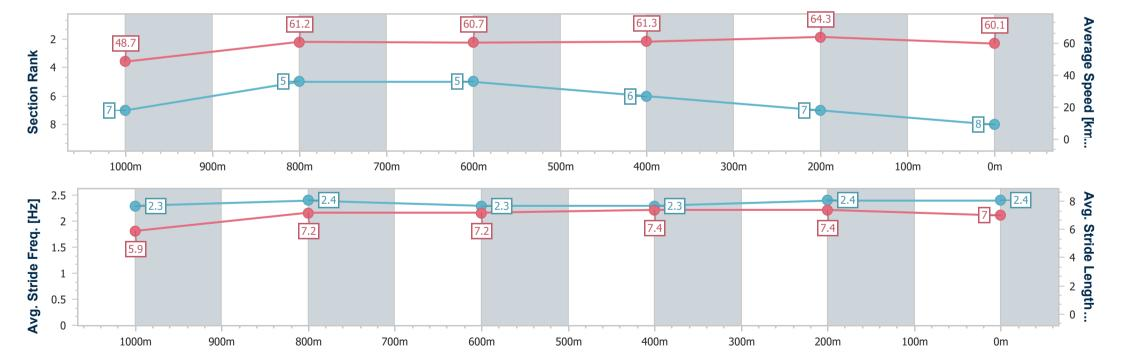


18 February 2023 - 12:02

Track Rating: Good 4, Weather: Fine, Rail Position: +2m Entire Course

RACING CLUB

Section	Overall	1000m	800m	600m	400m	200m
Section Times	1:13.62 [8] (0:14.80)	0:58.82 [7] (0:11.81)	0:47.01 [5] (0:11.94)	0:35.07 [5] (0:11.89)	0:23.18 [6] (0:11.19)	0:11.99 [7] (0:11.99)
Average Speed [km/h]	48.7	61.2	60.7	61.3	64.3	60.1
Top Speed [km/h]	61.2	62.0	61.2	64.2	64.9	63.5
Avg. Dist. to Rail [m]	1.9	0.8	1.4	2.5	3.5	1.4
Avg. Stride Freq. [Hz]	2.3	2.4	2.3	2.3	2.4	2.4
Avg. Stride Length [m]	5.9	7.2	7.2	7.4	7.4	7.0



Report Created: Sat 18 February 2023 13:16 GMT+10

[] Ranking at each section and finish

No data available at this section -0----

No data available NA



Page 9/9