

Eagle Farm QLD Professional Race 8: LADBROKES PUNTER ASSIST BENCHMARK 90 Handicap -1000m 18 February 2023 - 16:28



Track Rating: Good 4, Weather: Fine, Rail Position: +2m Entire Course

| Section Field | | 5 | | | | Overall 0:56.50 (0:13.06) | 800m 0:43.44 (0:10.57) | 600m 0:32.87 (0:10.77) | 400m 0:22.10 (0:10.65) | 200m 0:11.45 (0:11.45) | | Last 600m 0:32.87 | |
|------------------|-----|-----------------|---------|---------------------|--------------------|---------------------------------|------------------------------|------------------------------|------------------------------|------------------------------|---------|----------------------|---------------------------|
| Rank | TAE | B Horse/Jockey | Barrier | Top Speed [km/h] | Fastest Section | | | | | | Margin | | Distance Travelled [m] |
| 1 | 2 | THE BOPPER | 8 | 70.0 | 0:10.37 | 0:56.50 [1] | 0:42.97 [4] | 0:32.27 [4] | 0:21.48 [5] | 0:11.11 [3] | 0:56.50 | 0:32.27 | |
| | | Andrew Mallyon | | 400m | 400m | (0:13.53) | (0:10.70) | (0:10.79) | (0:10.37) | (0:11.11) | | | |
| 2 | 6 | RUBIQUITOUS | 1 | 69.1 | 0:10.58 | 0:56.64 [2] | 0:43.40 [2] | 0:32.82 [2] | 0:22.12 [2] | 0:11.47 [2] | 0.83L | 0:32.82 | -6 |
| | | James Orman | | 800m | 800m | (0:13.24) | (0:10.58) | (0:10.70) | (0:10.65) | (0:11.47) | | | |
| 3 | 4 | OSAMU | 4 | 69.1 | 0:10.57 | 0:56.69 [3] | 0:43.63 [1] | 0:33.06 [1] | 0:22.29 [1] | 0:11.64 [1] | 1.12L | 0:33.06 | -6 |
| | | Ben Thompson | | 800m | 800m | (0:13.06) | (0:10.57) | (0:10.77) | (0:10.65) | (0:11.64) | | | |
| 4 | 3 | BOOMNOVA | 5 | 69.7 | 0:10.52 | 0:56.98 [4] | 0:43.71 [3] | 0:32.90 [3] | 0:22.12 [4] | 0:11.60 [4] | 2.84L | 0:32.90 | -3 |
| | | Justin Huxtable | | 800m | 400m | (0:13.27) | (0:10.81) | (0:10.78) | (0:10.52) | (0:11.60) | | | |
| 5 | 10 | GLORIOUS RUBY | 9 | 69.6 | 0:10.52 | 0:57.22 [5] | 0:43.54 [5] | 0:32.97 [5] | 0:22.45 [3] | 0:11.84 [5] | 4.28L | 0:32.97 | -4 |
| | | Taylor Marshall | | 800m | 600m | (0:13.68) | (0:10.57) | (0:10.52) | (0:10.61) | (0:11.84) | | | |
| 6 | 5 | GOGOL | 10 | 70.0 | 0:10.55 | 0:57.26 [6] | 0:43.38 [6] | 0:32.81 [6] | 0:22.21 [6] | 0:11.66 [6] | 4.49L | 0:32.81 | -5 |
| | | Elione Chaves | | 600m | 400m | (0:13.88) | (0:10.57) | (0:10.60) | (0:10.55) | (0:11.66) | | | |

Scratched: High Cost (#9), Superare (#7), Greyworm (#1), Gemelon Bolt (#8)

Report Created: Sat 18 February 2023 16:41 GMT+ (Note: Timing is based on position data)

[] Ranking at each section and finish

-:--- No data available at this section

NA No data available

SCN Saddle cloth number DNF Did not finish

DNT Did not track



Page 1/7

| Horse/Jockey Name | The Bopper |
|--------------------------------|----------------|
| Final Rank | 1 |
| Fastest Section Time (Section) | 0:10.37 (400m) |
| Top Speed [km/h] (Section) | 70.0 (400m) |
| Race State | Finished |



TAB

Eagle Farm QLD Professional

Race 8: LADBROKES PUNTER ASSIST BENCHMARK 90 Handicap - 1000m 18 February 2023 - 16:28

data processed by

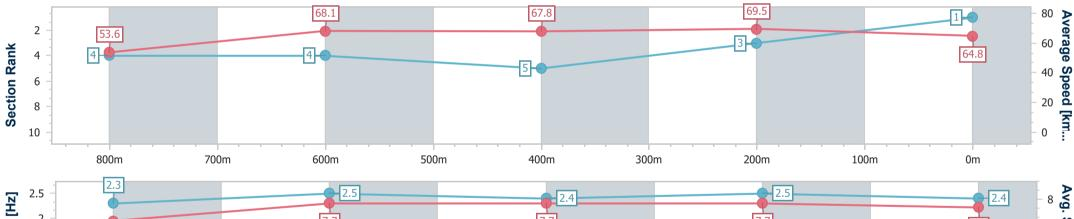


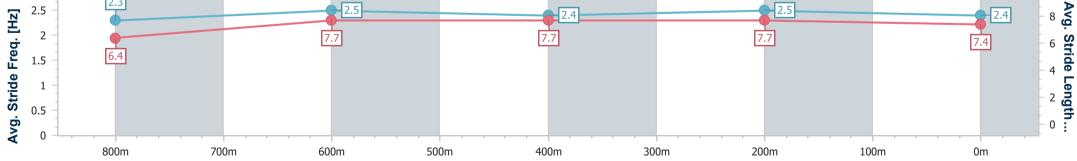
Page 2/7

TRIPLESDATA

Track Rating: Good 4, Weather: Fine, Rail Position: +2m Entire Course

| Section | Overall | 800m | 600m | 400m | 200m | | | | |
|------------------------|--------------------------|--------------------------|--------------------------|--------------------------|--------------------------|--|--|--|--|
| Section Times | 0:56.50 [1] (0:13.53) | 0:42.97 [4] (0:10.70) | 0:32.27 [4] (0:10.79) | 0:21.48 [5] (0:10.37) | 0:11.11 [3] (0:11.11) | | | | |
| Average Speed [km/h] | 53.6 | 68.1 | 67.8 | 69.5 | 64.8 | | | | |
| Top Speed [km/h] | 67.4 | 69.8 | 69.9 | 70.0 | 67.8 | | | | |
| Avg. Dist. to Rail [m] | 4.2 | 2.4 | 3.5 | 5.5 | 5.5 | | | | |
| Avg. Stride Freq. [Hz] | 2.3 | 2.5 | 2.4 | 2.5 | 2.4 | | | | |
| Avg. Stride Length [m] | 6.4 | 7.7 | 7.7 | 7.7 | 7.4 | | | | |





Report Created: Sat 18 February 2023 16:41 GMT+10

[] Ranking at each section and finish

-:--- No data available at this section

NA No data available

| Horse/Jockey Name | Rubiquitous |
|--------------------------------|----------------|
| Final Rank | 2 |
| Fastest Section Time (Section) | 0:10.58 (800m) |
| Top Speed [km/h] (Section) | 69.1 (800m) |
| Race State | Finished |



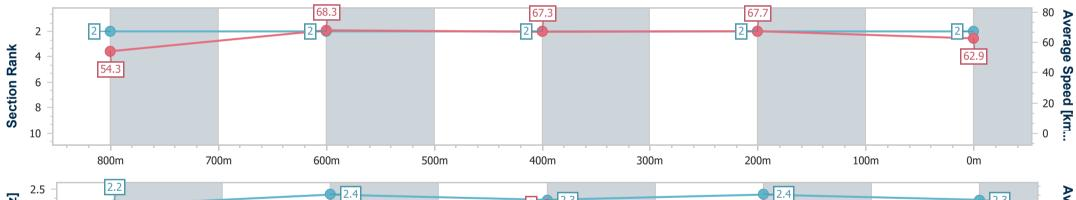
Eagle Farm QLD Professional

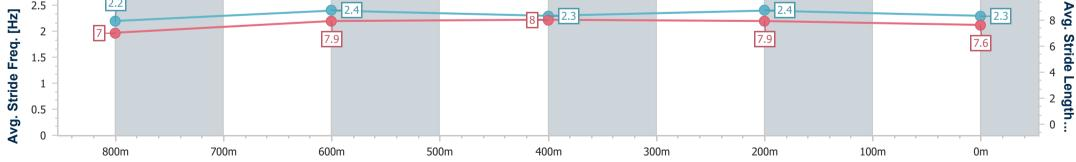
Race 8: LADBROKES PUNTER ASSIST BENCHMARK 90 Handicap - 1000m 18 February 2023 - 16:28



Track Rating: Good 4, Weather: Fine, Rail Position: +2m Entire Course

| Section | Overall | 800m | 600m | 400m | 200m | | | | |
|------------------------|--------------------------|--------------------------|--------------------------|--------------------------|--------------------------|--|--|--|--|
| Section Times | 0:56.64 [2] (0:13.24) | 0:43.40 [2] (0:10.58) | 0:32.82 [2] (0:10.70) | 0:22.12 [2] (0:10.65) | 0:11.47 [2] (0:11.47) | | | | |
| Average Speed [km/h] | 54.3 | 68.3 | 67.3 | 67.7 | 62.9 | | | | |
| Top Speed [km/h] | 69.1 | 69.1 | 67.4 | 68.5 | 66.5 | | | | |
| Avg. Dist. to Rail [m] | 0.7 | 0.5 | 0.5 | 1.6 | 3.0 | | | | |
| Avg. Stride Freq. [Hz] | 2.2 | 2.4 | 2.3 | 2.4 | 2.3 | | | | |
| Avg. Stride Length [m] | 7.0 | 7.9 | 8.0 | 7.9 | 7.6 | | | | |





Report Created: Sat 18 February 2023 16:41 GMT+10

Ranking at each section and finish []

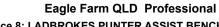
No data available at this section $\{a_i^*\}_{i=1,\dots,n-1}$

No data available NA



Page 3/7

| Osamu |
|----------------|
| 3 |
| 0:10.57 (800m) |
| 69.1 (800m) |
| Finished |
| |



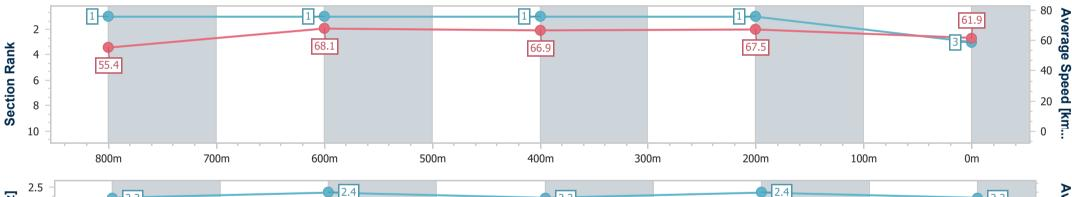
Race 8: LADBROKES PUNTER ASSIST BENCHMARK 90 Handicap - 1000m 18 February 2023 - 16:28

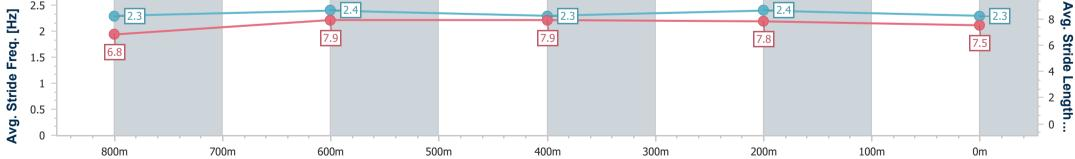


Track Rating: Good 4, Weather: Fine, Rail Position: +2m Entire Course

| Section | Overall | 800m | 600m | 400m | 200m | | | | |
|------------------------|--------------------------|--------------------------|--------------------------|--------------------------|--------------------------|--|--|--|--|
| Section Times | 0:56.69 [3] (0:13.06) | 0:43.63 [1] (0:10.57) | 0:33.06 [1] (0:10.77) | 0:22.29 [1] (0:10.65) | 0:11.64 [1] (0:11.64) | | | | |
| Average Speed [km/h] | 55.4 | 68.1 | 66.9 | 67.5 | 61.9 | | | | |
| Top Speed [km/h] | 68.7 | 69.1 | 67.7 | 68.8 | 65.8 | | | | |
| Avg. Dist. to Rail [m] | 2.8 | 0.3 | 0.2 | 0.2 | 0.3 | | | | |
| Avg. Stride Freq. [Hz] | 2.3 | 2.4 | 2.3 | 2.4 | 2.3 | | | | |
| Avg. Stride Length [m] | 6.8 | 7.9 | 7.9 | 7.8 | 7.5 | | | | |

TAB





Report Created: Sat 18 February 2023 16:41 GMT+10

[] Ranking at each section and finish

-:--- No data available at this section

NA No data available



Page 4/7

| 1 | |
|---|--|
| | |

| Horse/Jockey Name | Boomnova |
|--------------------------------|----------------|
| Final Rank | 4 |
| Fastest Section Time (Section) | 0:10.52 (400m) |
| Top Speed [km/h] (Section) | 69.7 (800m) |
| Race State | Finished |



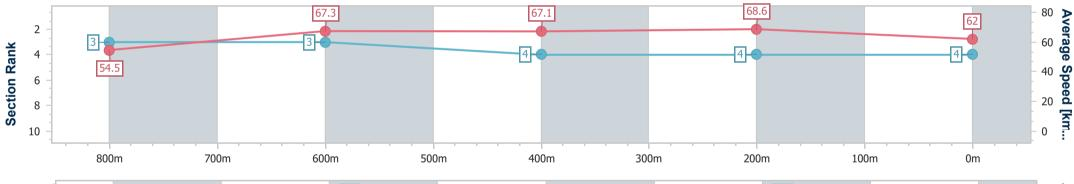
Eagle Farm QLD Professional

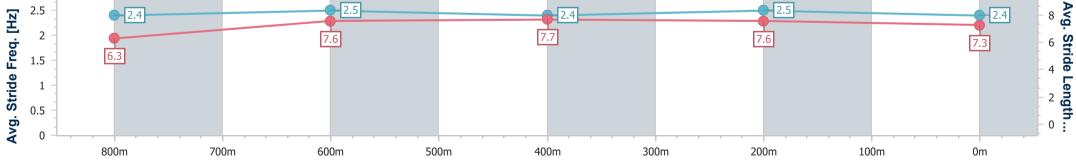
Race 8: LADBROKES PUNTER ASSIST BENCHMARK 90 Handicap - 1000m 18 February 2023 - 16:28



Track Rating: Good 4, Weather: Fine, Rail Position: +2m Entire Course

| Section | Overall | 800m | 600m | 400m | 200m | | | | |
|------------------------|--------------------------|--------------------------|--------------------------|--------------------------|--------------------------|--|--|--|--|
| Section Times | 0:56.98 [4] (0:13.27) | 0:43.71 [3] (0:10.81) | 0:32.90 [3] (0:10.78) | 0:22.12 [4] (0:10.52) | 0:11.60 [4] (0:11.60) | | | | |
| Average Speed [km/h] | 54.5 | 67.3 | 67.1 | 68.6 | 62.0 | | | | |
| Top Speed [km/h] | 69.7 | 69.7 | 68.7 | 69.6 | 67.5 | | | | |
| Avg. Dist. to Rail [m] | 3.3 | 2.0 | 1.4 | 2.8 | 3.5 | | | | |
| Avg. Stride Freq. [Hz] | 2.4 | 2.5 | 2.4 | 2.5 | 2.4 | | | | |
| Avg. Stride Length [m] | 6.3 | 7.6 | 7.7 | 7.6 | 7.3 | | | | |





Report Created: Sat 18 February 2023 16:41 GMT+10

Ranking at each section and finish []

No data available at this section $\{a_i^*\}_{i=1,\dots,n-1}$

No data available NA



Page 5/7

| Horse/Jockey Name | Glorious Ruby |
|--------------------------------|----------------|
| Final Rank | 5 |
| Fastest Section Time (Section) | 0:10.52 (600m) |
| Top Speed [km/h] (Section) | 69.6 (800m) |
| Race State | Finished |



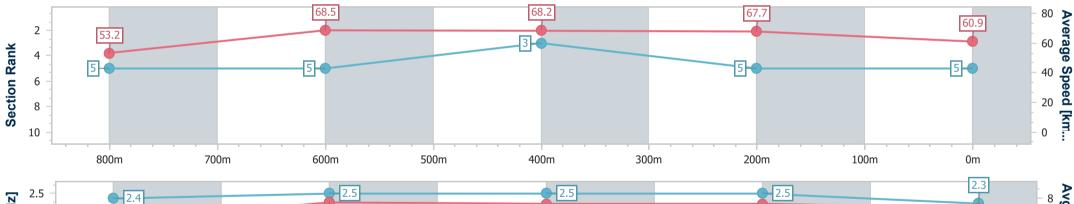
Eagle Farm QLD Professional

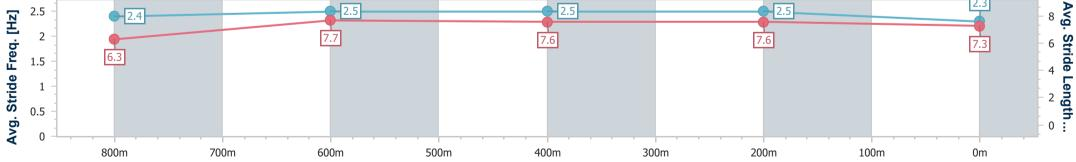
Race 8: LADBROKES PUNTER ASSIST BENCHMARK 90 Handicap - 1000m 18 February 2023 - 16:28



Track Rating: Good 4, Weather: Fine, Rail Position: +2m Entire Course

| Section | Overall | 800m | 600m | 400m | 200m | | | | |
|------------------------|--------------------------|--------------------------|--------------------------|--------------------------|--------------------------|--|--|--|--|
| Section Times | 0:57.22 [5] (0:13.68) | 0:43.54 [5] (0:10.57) | 0:32.97 [5] (0:10.52) | 0:22.45 [3] (0:10.61) | 0:11.84 [5] (0:11.84) | | | | |
| Average Speed [km/h] | 53.2 | 68.5 | 68.2 | 67.7 | 60.9 | | | | |
| Top Speed [km/h] | 67.8 | 69.6 | 68.5 | 68.6 | 65.8 | | | | |
| Avg. Dist. to Rail [m] | 5.9 | 1.4 | 0.9 | 0.4 | 1.4 | | | | |
| Avg. Stride Freq. [Hz] | 2.4 | 2.5 | 2.5 | 2.5 | 2.3 | | | | |
| Avg. Stride Length [m] | 6.3 | 7.7 | 7.6 | 7.6 | 7.3 | | | | |





Report Created: Sat 18 February 2023 16:41 GMT+10

Ranking at each section and finish []

No data available at this section $\{a_i^*\}_{i=1,\dots,n-1}$

No data available NA



Page 6/7

| Horse/Jockey Name | Gogol |
|--------------------------------|----------------|
| Final Rank | 6 |
| Fastest Section Time (Section) | 0:10.55 (400m) |
| Top Speed [km/h] (Section) | 70.0 (600m) |
| Race State | Finished |



TAB

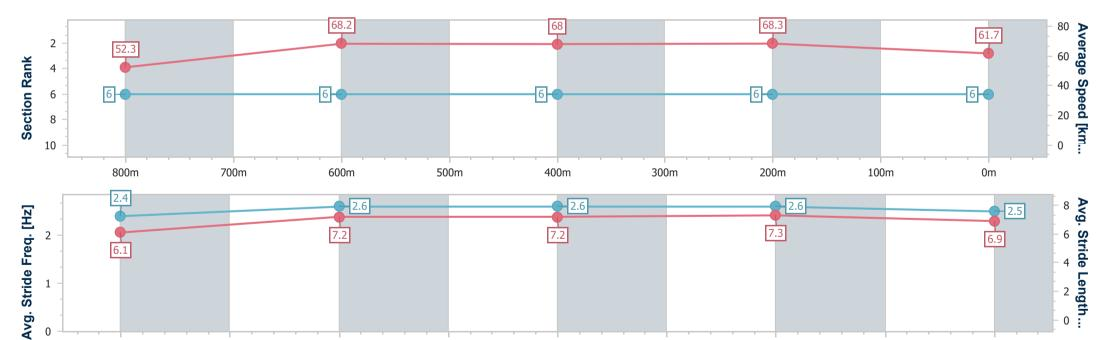
Eagle Farm QLD Professional Race 8: LADBROKES PUNTER ASSIST BENCHMARK 90

Handicap - 1000m 18 February 2023 - 16:28



Track Rating: Good 4, Weather: Fine, Rail Position: +2m Entire Course

| Section | Overall | 800m | 600m | 400m | 200m | | | | |
|------------------------|--------------------------|--------------------------|--------------------------|--------------------------|--------------------------|--|--|--|--|
| Section Times | 0:57.26 [6] (0:13.88) | 0:43.38 [6] (0:10.57) | 0:32.81 [6] (0:10.60) | 0:22.21 [6] (0:10.55) | 0:11.66 [6] (0:11.66) | | | | |
| Average Speed [km/h] | 52.3 | 68.2 | 68.0 | 68.3 | 61.7 | | | | |
| Top Speed [km/h] | 66.2 | 69.8 | 70.0 | 69.9 | 65.7 | | | | |
| Avg. Dist. to Rail [m] | 5.6 | 0.2 | 0.4 | 1.6 | 2.9 | | | | |
| Avg. Stride Freq. [Hz] | 2.4 | 2.6 | 2.6 | 2.6 | 2.5 | | | | |
| Avg. Stride Length [m] | 6.1 | 7.2 | 7.2 | 7.3 | 6.9 | | | | |



400m

300m

200m

Report Created: Sat 18 February 2023 16:41 GMT+10

600m

500m

700m

Ranking at each section and finish []

800m

No data available at this section -0----

No data available NA

1

0



0m

Page 7/7

100m