

## Race 5: POLYTRACK BENCHMARK 58 Handicap - 1300m

19 February 2023 - 15:24



## Track Rating: Good 4, Weather: Fine, Rail Position: +7m Entire

Sectio Field		i				Overall 1:17.39 (0:07.94)	1200m 1:09.45 (0:11.20)	1000m 0:58.25 (0:11.70)	800m 0:46.55 (0:11.86)	600m 0:34.69 (0:11.61)	400m 0:23.08 (0:11.25)	Last 600m 0:34.69	
Rank	TAE	Horse/Jockey	Barrier	Top Speed [km/h]	Fastest Section								Distance Travelled [m]
1	3	MOVEITMOVEIT	9	66.5	0:08.16	1:17.39 [1]	1:09.23 [4]	0:57.79 [4]	0:46.09 [3]	0:34.27 [3]	0:22.82 [3]	0:34.27	
		Ben Thompson		400m	Overall	(0:08.16)	(0:11.44)	(0:11.70)	(0:11.82)	(0:11.45)	(0:10.99)		
2	4	BADGERS NUTS	8	64.7	0:07.95	1:17.56 [2]	1:09.61 [2]	0:58.26 [2]	0:46.56 [2]	0:34.74 [2]	0:23.21 [2]	0:34.74	-3
		Craig Robertson		1200m	Overall	(0:07.95)	(0:11.35)	(0:11.70)	(0:11.82)	(0:11.53)	(0:11.25)		
3	8	CRAZY EYED FRED	5	66.4	0:08.29	1:17.63 [3]	1:09.34 [6]	0:57.80 [6]	0:45.96 [6]	0:34.21 [5]	0:22.85 [5]	0:34.21	-5
		Adin Thompson		400m	Overall	(0:08.29)	(0:11.54)	(0:11.84)	(0:11.75)	(0:11.36)	(0:11.01)		
4	5	CARRIER BUSTER	1	65.1	0:07.97	1:17.74 [4]	1:09.77 [3]	0:58.24 [3]	0:46.44 [4]	0:34.61 [4]	0:23.14 [4]	0:34.61	-6
		Cody Collis		400m	Overall	(0:07.97)	(0:11.53)	(0:11.80)	(0:11.83)	(0:11.47)	(0:11.19)		
5	9	TIMELY SHADOW	6	65.8	0:08.45	1:18.08 [5]	1:09.63 [7]	0:58.15 [7]	0:46.22 [7]	0:34.55 [7]	0:23.17 [6]	0:34.55	-3
		Josh Adams		400m	Overall	(0:08.45)	(0:11.48)	(0:11.93)	(0:11.67)	(0:11.38)	(0:11.19)		
6	7	OREGON	3	65.7	0:07.94	1:18.73 [6]	1:10.79 [1]	0:59.59 [1]	0:47.89 [1]	0:36.03 [1]	0:24.42 [1]	0:36.03	-4
		Ryan Wiggins		1200m	Overall	(0:07.94)	(0:11.20)	(0:11.70)	(0:11.86)	(0:11.61)	(0:11.61)		
7	11	AMBER BLONDE	2	64.8	0:08.54	1:18.74 [7]	1:10.20 [8]	0:58.64 [8]	0:46.86 [8]	0:35.15 [8]	0:23.79 [7]	0:35.15	-6
		Tiffani Brooker		1200m	Overall	(0:08.54)	(0:11.56)	(0:11.78)	(0:11.71)	(0:11.36)	(0:11.45)		
8	6	BAMBALAM	11	63.8	0:08.24	1:19.43 [8]	1:11.19 [5]	0:59.62 [5]	0:47.80 [5]	0:35.98 [6]	0:24.32 [8]	0:35.98	+0
		Wendy Peel		600m	Overall	(0:08.24)	(0:11.57)	(0:11.82)	(0:11.82)	(0:11.66)	(0:11.69)		

Scratched: Hyde (#1), Derbari (#2), Angel's Voice (#10)

Report Created: Sun 19 February 2023 15:49 GMT (Note: Timing is based on position data)

- [] Ranking at each section and finish
- -:--- No data available at this section

NA No data available

SCN Saddle cloth number

**DNF** Did not finish

**DNT** Did not track



Page 1/10



Race 5: POLYTRACK BENCHMARK 58 Handicap - 1300m

19 February 2023 - 15:24



## Track Rating: Good 4, Weather: Fine, Rail Position: +7m Entire

Section Field		;				200m 0:11.83 (0:11.83)			Last 600m 0:34.69	
Rank	TAB	Horse/Jockey	Barrier	Top Speed [km/h]	Fastest Section		Margin			Distance Travelled [m]
1	3	MOVEITMOVEIT	9	66.5	0:08.16	0:11.83 [1]	1:17.39		0:34.27	
		Ben Thompson		400m	Overall	(0:11.83)				
2	4	BADGERS NUTS	8	64.7	0:07.95	0:11.96 [2]	0.8L		0:34.74	-3
		Craig Robertson		1200m	Overall	(0:11.96)				
3	8	CRAZY EYED FRED	5	66.4	0:08.29	0:11.84 [3]	1.1L		0:34.21	-5
		Adin Thompson		400m	Overall	(0:11.84)				
4	5	CARRIER BUSTER	1	65.1	0:07.97	0:11.95 [3]	1.6L		0:34.61	-6
		Cody Collis		400m	Overall	(0:11.95)				
5	9	TIMELY SHADOW	6	65.8	0:08.45	0:11.98 [6]	3.6L		0:34.55	-3
		Josh Adams		400m	Overall	(0:11.98)				
6	7	OREGON	3	65.7	0:07.94	0:12.81 [5]	7.4L		0:36.03	-4
		Ryan Wiggins		1200m	Overall	(0:12.81)				
7	11	AMBER BLONDE	2	64.8	0:08.54	0:12.34 [7]	7.5L		0:35.15	-6
		Tiffani Brooker		1200m	Overall	(0:12.34)				
8	6	BAMBALAM	11	63.8	0:08.24	0:12.63 [8]	11.5L		0:35.98	+0
		Wendy Peel		600m	Overall	(0:12.63)				

Scratched: Hyde (#1), Derbari (#2), Angel's Voice (#10)

Report Created: Sun 19 February 2023 15:49 GMT (Note: Timing is based on position data)

- [] Ranking at each section and finish
- -:--- No data available at this section

NA No data available

SCN Saddle cloth number DNF Did not finish

NT Did not finis

**DNT** Did not track



Page 2/10

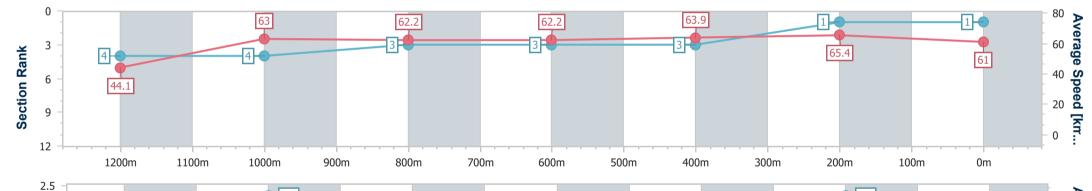
	Horse/Jockey Name	Moveitmoveit
	Final Rank	1
	Fastest Section Time (Section)	0:08.16 (Overall)
- 1	Top Speed [km/h] (Section)	66.5 (400m)
	Race State	Finished

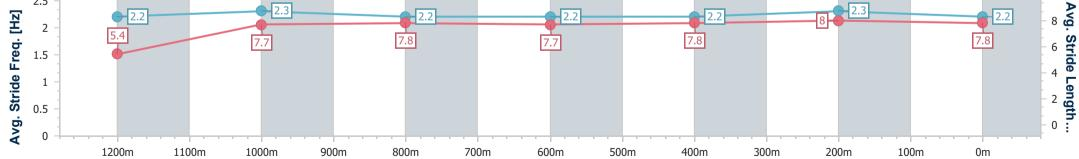
Race 5: POLYTRACK BENCHMARK 58 Handicap - 1300m



19 February 2023 - 15:24 Track Rating: Good 4, Weather: Fine, Rail Position: +7m Entire

Section	Overall	1200m	1000m	800m	600m	400m	200m			
Section Times	1:17.39 [1] (0:08.16)	1:09.23 [4] (0:11.44)	0:57.79 [4] (0:11.70)	0:46.09 [3] (0:11.82)	0:34.27 [3] (0:11.45)	0:22.82 [3] (0:10.99)	0:11.83 [1] (0:11.83)			
Average Speed [km/h]	44.1	63.0	62.2	62.2	63.9	65.4	61.0			
Top Speed [km/h]	59.8	64.2	62.7	63.3	65.9	66.5	63.5			
Avg. Dist. to Rail [m]	8.0	3.9	3.4	3.8	2.8	4.1	5.4			
Avg. Stride Freq. [Hz]	2.2	2.3	2.2	2.2	2.2	2.3	2.2			
Avg. Stride Length [m]	5.4	7.7	7.8	7.7	7.8	8.0	7.8			





Report Created: Sun 19 February 2023 15:49 GMT+10

[] Ranking at each section and finish

-:--- No data available at this section

**NA** No data available



Page 3/10

_	

Horse/Jockey Name	Badgers Nuts
Final Rank	2
Fastest Section Time (Section)	0:07.95 (Overall)
Top Speed [km/h] (Section)	64.7 (1200m)
Race State	Finished

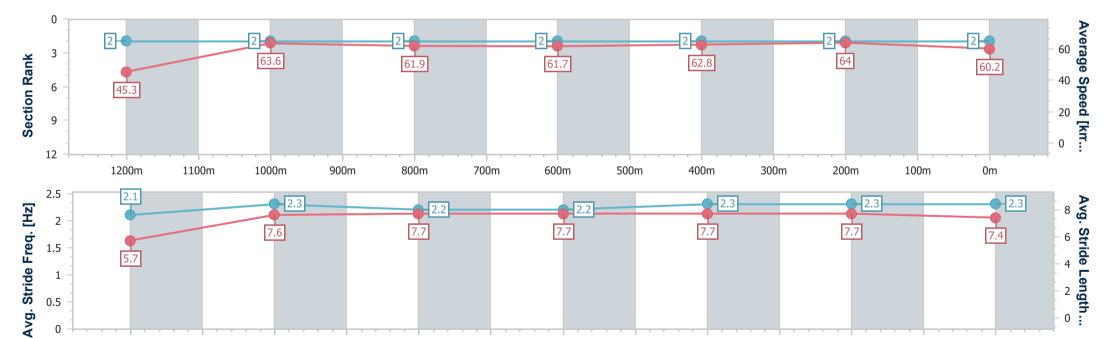
Sunshine Coast QLD Professional

Race 5: POLYTRACK BENCHMARK 58 Handicap - 1300m



19 February 2023 - 15:24 Track Rating: Good 4, Weather: Fine, Rail Position: +7m Entire

Section	Overall	1200m	1000m	800m	600m	400m	200m
Section Times	1:17.56 [2] (0:07.95)	1:09.61 [2] (0:11.35)	0:58.26 [2] (0:11.70)	0:46.56 [2] (0:11.82)	0:34.74 [2] (0:11.53)	0:23.21 [2] (0:11.25)	0:11.96 [2] (0:11.96)
Average Speed [km/h]	45.3	63.6	61.9	61.7	62.8	64.0	60.2
Top Speed [km/h]	62.8	64.7	63.0	62.3	63.8	64.4	63.3
Avg. Dist. to Rail [m]	7.0	3.6	2.7	2.3	1.1	2.7	3.3
Avg. Stride Freq. [Hz]	2.1	2.3	2.2	2.2	2.3	2.3	2.3
Avg. Stride Length [m]	5.7	7.6	7.7	7.7	7.7	7.7	7.4



600m

500m

400m

300m

200m

100m

data processed by

0m

Page 4/10

Report Created: Sun 19 February 2023 15:49 GMT+10

1100m

1000m

900m

800m

700m

Ranking at each section and finish []

1200m

No data available at this section -0----

NA No data available

	Horse/Jockey Name	Crazy Eyed Fred						
	Final Rank	3						
	Fastest Section Time (Section)	0:08.29 (Overall)						
	Top Speed [km/h] (Section)	66.4 (400m)						
	Race State	Finished						

Race 5: POLYTRACK BENCHMARK 58 Handicap - 1300m

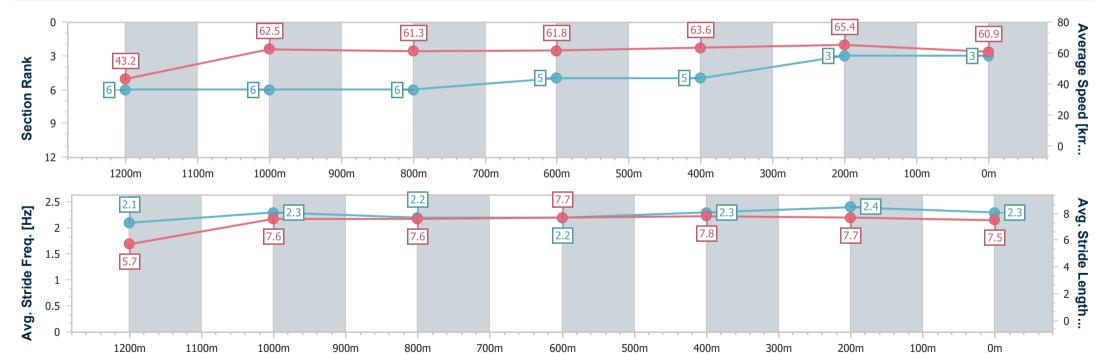


Page 5/10

data processed by

19 February 2023 - 15:24 Track Rating: Good 4, Weather: Fine, Rail Position: +7m Entire

Section	Overall	1200m	1000m	800m	600m	400m	200m
Section Times	1:17.63 [3] (0:08.29)	1:09.34 [6] (0:11.54)	0:57.80 [6] (0:11.84)	0:45.96 [6] (0:11.75)	0:34.21 [5] (0:11.36)	0:22.85 [5] (0:11.01)	0:11.84 [3] (0:11.84)
Average Speed [km/h]	43.2	62.5	61.3	61.8	63.6	65.4	60.9
Top Speed [km/h]	61.0	63.6	62.4	63.6	65.0	66.4	64.0
Avg. Dist. to Rail [m]	5.3	3.1	3.0	1.4	0.8	3.4	5.8
Avg. Stride Freq. [Hz]	2.1	2.3	2.2	2.2	2.3	2.4	2.3
Avg. Stride Length [m]	5.7	7.6	7.6	7.7	7.8	7.7	7.5



Report Created: Sun 19 February 2023 15:49 GMT+10

[] Ranking at each section and finish

-:--- No data available at this section

NA No data available

Horse/Jockey Name	Carrier Buster						
Final Rank	4						
Fastest Section Time (Section)	0:07.97 (Overall)						
Top Speed [km/h] (Section)	65.1 (400m)						
Race State	Finished						

Race 5: POLYTRACK BENCHMARK 58 Handicap - 1300m

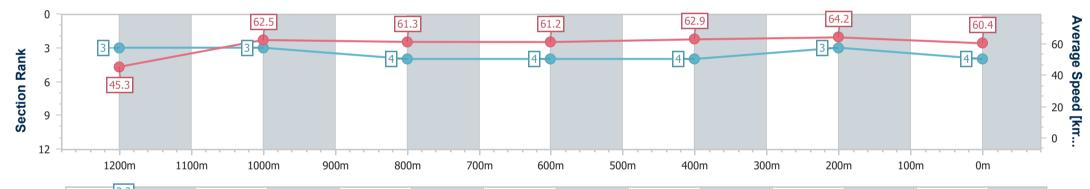


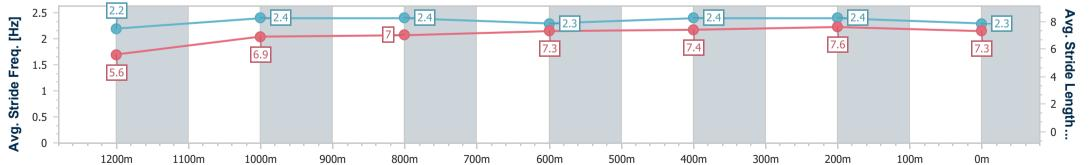
Page 6/10

19 February 2023 - 15:24 Track Rating: Good 4, Weather: Fine, Rail Position: +7m Entire

data processed by

Section	Overall	1200m	1000m	800m	600m	400m	200m		
Section Times	1:17.74 [4] (0:07.97)	1:09.77 [3] (0:11.53)	0:58.24 [3] (0:11.80)	0:46.44 [4] (0:11.83)	0:34.61 [4] (0:11.47)	0:23.14 [4] (0:11.19)	0:11.95 [3] (0:11.95)		
Average Speed [km/h]	45.3	62.5	61.3	61.2	62.9	64.2	60.4		
Top Speed [km/h]	61.3	63.0	62.3	62.5	63.7	65.1	62.9		
Avg. Dist. to Rail [m]	3.4	2.4	1.9	1.1	0.3	1.8	2.3		
Avg. Stride Freq. [Hz]	2.2	2.4	2.4	2.3	2.4	2.4	2.3		
Avg. Stride Length [m]	5.6	6.9	7.0	7.3	7.4	7.6	7.3		





Report Created: Sun 19 February 2023 15:49 GMT+10

[] Ranking at each section and finish

-:--- No data available at this section

NA No data available

Horse/Jockey Name	Timely Shadow
Final Rank	5
Fastest Section Time (Section)	0:08.45 (Overall)
Top Speed [km/h] (Section)	65.8 (400m)
Race State	Finished

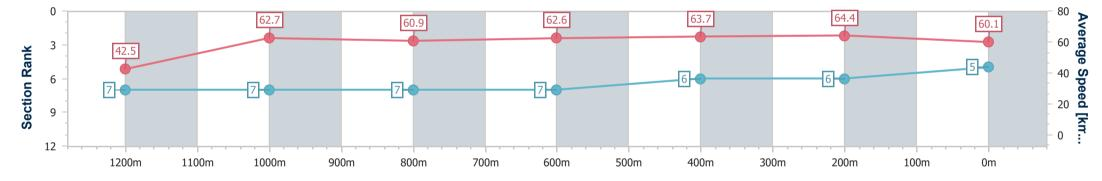
Race 5: POLYTRACK BENCHMARK 58 Handicap - 1300m

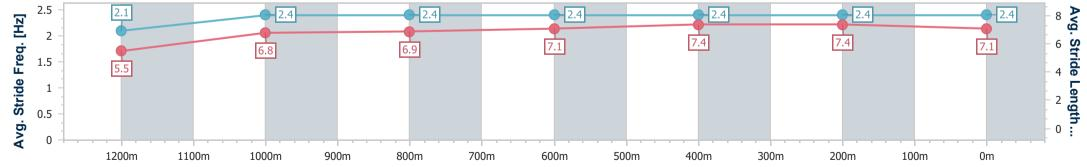


19 February 2023 - 15:24 Track Rating: Good 4, Weather: Fine, Rail Position: +7m Entire

Section	Overall	1200m	1000m	800m	600m	400m	200m
Section Times	1:18.08 [5] (0:08.45)	1:09.63 [7] (0:11.48)	0:58.15 [7] (0:11.93)	0:46.22 [7] (0:11.67)	0:34.55 [7] (0:11.38)	0:23.17 [6] (0:11.19)	0:11.98 [6] (0:11.98)
Average Speed [km/h]	42.5	62.7	60.9	62.6	63.7	64.4	60.1
Top Speed [km/h]	59.9	64.0	61.7	64.8	65.4	65.8	62.8
Avg. Dist. to Rail [m]	5.9	3.5	3.3	2.4	1.2	2.7	4.0
Avg. Stride Freq. [Hz]	2.1	2.4	2.4	2.4	2.4	2.4	2.4
Avg. Stride Length [m]	5.5	6.8	6.9	7.1	7.4	7.4	7.1

**RACING** QUEENSLAND





Report Created: Sun 19 February 2023 15:49 GMT+10

[] Ranking at each section and finish

-:--- No data available at this section

NA No data available



Page 7/10

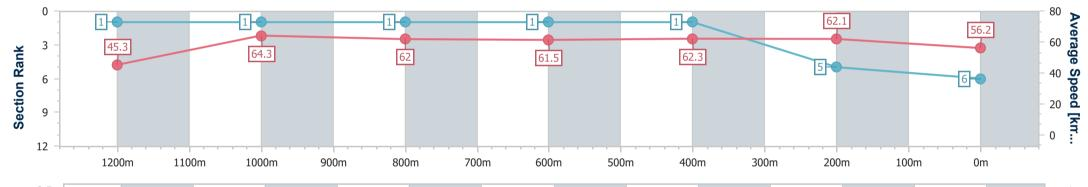
Horse/Jockey Name	Oregon
Final Rank	6
Fastest Section Time (Section)	0:07.94 (Overall)
Top Speed [km/h] (Section)	65.7 (1200m)
Race State	Finished

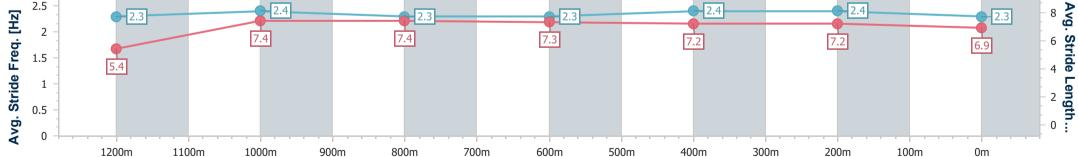
Race 5: POLYTRACK BENCHMARK 58 Handicap - 1300m



19 February 2023 - 15:24 Track Rating: Good 4, Weather: Fine, Rail Position: +7m Entire

Section	Overall	1200m	1000m	800m	600m	400m	200m			
Section Times	1:18.73 [6] (0:07.94)	1:10.79 [1] (0:11.20)	0:59.59 [1] (0:11.70)	0:47.89 [1] (0:11.86)	0:36.03 [1] (0:11.61)	0:24.42 [1] (0:11.61)	0:12.81 [5] (0:12.81)			
Average Speed [km/h]	45.3	64.3	62.0	61.5	62.3	62.1	56.2			
Top Speed [km/h]	63.1	65.7	62.9	63.0	63.2	63.7	60.4			
Avg. Dist. to Rail [m]	4.8	2.4	2.1	2.2	0.9	1.0	1.6			
Avg. Stride Freq. [Hz]	2.3	2.4	2.3	2.3	2.4	2.4	2.3			
Avg. Stride Length [m]	5.4	7.4	7.4	7.3	7.2	7.2	6.9			





Report Created: Sun 19 February 2023 15:49 GMT+10

[] Ranking at each section and finish

-:--- No data available at this section

NA No data available



Page 8/10

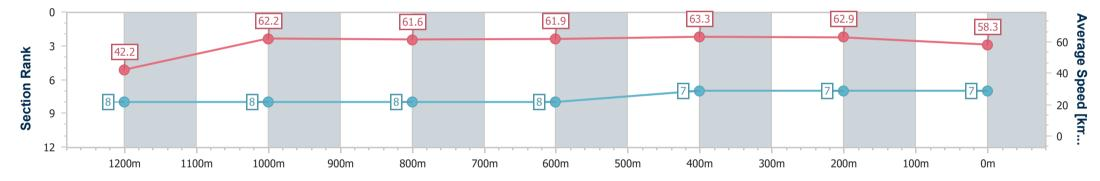
Horse/Jockey Name	Amber Blonde
Final Rank	7
Fastest Section Time (Section)	0:08.54 (Overall)
Top Speed [km/h] (Section)	64.8 (1200m)
Race State	Finished

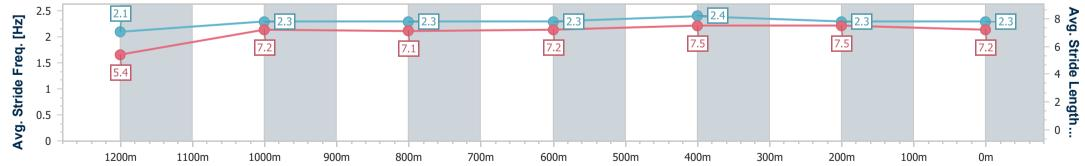
Race 5: POLYTRACK BENCHMARK 58 Handicap - 1300m



19 February 2023 - 15:24 Track Rating: Good 4, Weather: Fine, Rail Position: +7m Entire

Section	Overall	1200m	1000m	800m	600m	400m	200m
Section Times	1:18.74 [7] (0:08.54)	1:10.20 [8] (0:11.56)	0:58.64 [8] (0:11.78)	0:46.86 [8] (0:11.71)	0:35.15 [8] (0:11.36)	0:23.79 [7] (0:11.45)	0:12.34 [7] (0:12.34)
Average Speed [km/h]	42.2	62.2	61.6	61.9	63.3	62.9	58.3
Top Speed [km/h]	59.6	64.8	62.3	63.6	64.3	64.7	61.0
Avg. Dist. to Rail [m]	3.7	2.3	2.1	1.2	0.3	1.0	3.3
Avg. Stride Freq. [Hz]	2.1	2.3	2.3	2.3	2.4	2.3	2.3
Avg. Stride Length [m]	5.4	7.2	7.1	7.2	7.5	7.5	7.2





Report Created: Sun 19 February 2023 15:49 GMT+10

[] Ranking at each section and finish

-:--- No data available at this section

NA No data available



Page 9/10

Horse/Jockey Name	Bambalam
Final Rank	8
Fastest Section Time (Section)	0:08.24 (Overall)
Top Speed [km/h] (Section)	63.8 (600m)
Race State	Finished

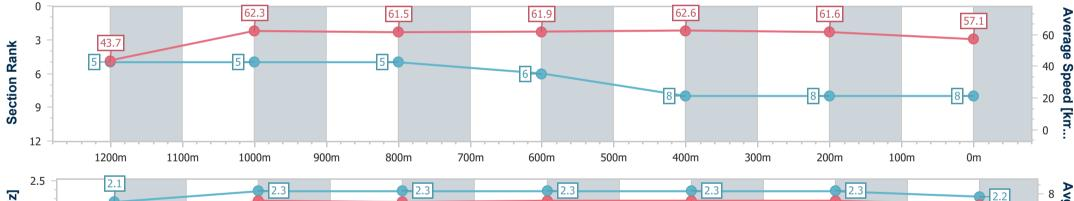
Sunshine Coast QLD Professional

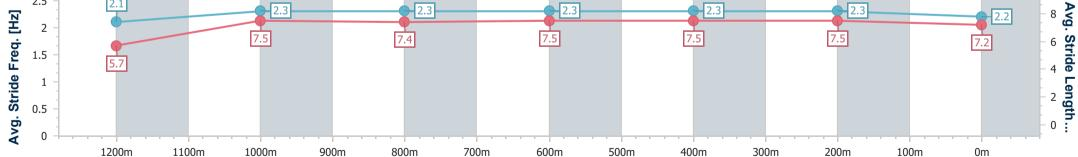
Race 5: POLYTRACK BENCHMARK 58 Handicap - 1300m



19 February 2023 - 15:24 Track Rating: Good 4, Weather: Fine, Rail Position: +7m Entire

Section	Overall	1200m	1000m	800m	600m	400m	200m			
Section Times	1:19.43 [8] (0:08.24)	1:11.19 [5] (0:11.57)	0:59.62 [5] (0:11.82)	0:47.80 [5] (0:11.82)	0:35.98 [6] (0:11.66)	0:24.32 [8] (0:11.69)	0:12.63 [8] (0:12.63)			
Average Speed [km/h]	43.7	62.3	61.5	61.9	62.6	61.6	57.1			
Top Speed [km/h]	60.1	63.0	62.8	63.8	63.8	62.3	60.2			
Avg. Dist. to Rail [m]	9.4	4.9	3.6	3.0	2.4	1.6	2.0			
Avg. Stride Freq. [Hz]	2.1	2.3	2.3	2.3	2.3	2.3	2.2			
Avg. Stride Length [m]	5.7	7.5	7.4	7.5	7.5	7.5	7.2			





Report Created: Sun 19 February 2023 15:49 GMT+10

Ranking at each section and finish []

No data available at this section -0----

NA No data available



Page 10/10