

Toowoomba QLD Professional

Race 1: EUREKA STUD QTIS Two-Year-Old Maiden Plate - 1100m

25 February 2023 - 16:24



Track Rating: Good 4, Weather: Fine, Rail Position: +2m Entire

Section Field		S				Overall 1:07.36 (0:08.13)	1000m 0:59.23 (0:11.55)	800m 0:47.68 (0:11.68)	600m 0:36.00 (0:11.44)	400m 0:24.56 (0:11.92)	200m 0:12.64 (0:12.64)	Last 600m 0:36.00	
Rank	TAE	3 Horse/Jockey	Barrier	Top Speed [km/h]	Fastest Section								Distance Travelled [m]
1	5	RUSSIAN ALLIANCE	2	65.5	0:08.32	1:07.36 [1]	0:59.04 [3]	0:47.57 [2]	0:36.00 [1]	0:24.56 [1]	0:12.64 [1]	0:36.00	
		Kenji Yoshida		600m	Overall	(0:08.32)	(0:11.47)	(0:11.57)	(0:11.44)	(0:11.92)	(0:12.64)		
2	4	MISHANI METALLIC	5	64.8	0:08.13	1:07.69 [2]	0:59.56 [1]	0:48.01 [1]	0:36.30 [2]	0:24.65 [2]	0:12.65 [2]	0:36.30	-2
		Matthew Powell		1000m	Overall	(0:08.13)	(0:11.55)	(0:11.71)	(0:11.65)	(0:12.00)	(0:12.65)		
3	1	OUTTA BEAUTY	4	64.9	0:08.85	1:08.39 [3]	0:59.54 [5]	0:48.38 [4]	0:36.72 [3]	0:24.98 [3]	0:12.77 [3]	0:36.72	-7
		Anthony Allen		1000m	Overall	(0:08.85)	(0:11.16)	(0:11.66)	(0:11.74)	(0:12.21)	(0:12.77)		
4	6	THREDBO	1	64.5	0:08.80	1:08.70 [4]	0:59.90 [4]	0:48.44 [5]	0:36.77 [5]	0:25.04 [5]	0:12.76 [4]	0:36.77	-3
		Jason Taylor		1000m	Overall	(0:08.80)	(0:11.46)	(0:11.67)	(0:11.73)	(0:12.28)	(0:12.76)		
5	3	FLYING MAPLE	3	65.7	0:09.00	1:08.86 [5]	0:59.86 [6]	0:48.51 [6]	0:36.87 [6]	0:25.12 [6]	0:12.74 [6]	0:36.87	+1
		Luke Tarrant		1000m	Overall	(0:09.00)	(0:11.35)	(0:11.64)	(0:11.75)	(0:12.38)	(0:12.74)		
6	2	TEQUILA STEALER	6	63.7	0:08.26	1:09.28 [6]	1:01.02 [2]	0:49.30 [3]	0:37.57 [4]	0:25.75 [4]	0:13.20 [5]	0:37.57	+0
		Jake Molloy		600m	Overall	(0:08.26)	(0:11.72)	(0:11.73)	(0:11.82)	(0:12.55)	(0:13.20)		

Report Created: Sat 25 February 2023 16:55 GMT+ (Note: Timing is based on position data)

- [] Ranking at each section and finish
- -:--- No data available at this section

NA No data available

SCN Saddle cloth number

DNF Did not finish

DNT Did not track



Page 1/7

A	
- 11	

Horse/Jockey Name	Russian Alliance
Final Rank	1
Fastest Section Time (Section)	0:08.32 (Overall)
Top Speed [km/h] (Section)	65.5 (600m)
Race State	Finished





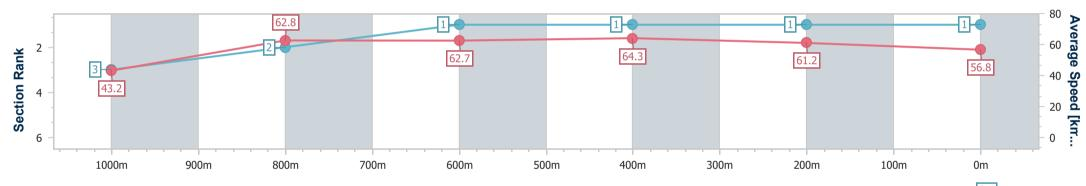
Page 2/7

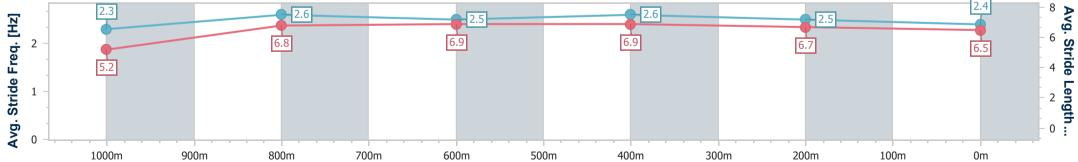
data processed by

Track Rating: Good 4, Weather: Fine, Rail Position: +2m Entire

Section	Overall	1000m	800m	600m	400m	200m			
Section Times	1:07.36 [1] (0:08.32)	0:59.04 [3] (0:11.47)	0:47.57 [2] (0:11.57)	0:36.00 [1] (0:11.44)	0:24.56 [1] (0:11.92)	0:12.64 [1] (0:12.64)			
Average Speed [km/h]	43.2	62.8	62.7	64.3	61.2	56.8			
Top Speed [km/h]	62.2	63.9	64.1	65.5	63.9	59.0			
Avg. Dist. to Rail [m]	1.8	0.4	2.7	3.8	2.6	0.3			
Avg. Stride Freq. [Hz]	2.3	2.6	2.5	2.6	2.5	2.4			
Avg. Stride Length [m]	5.2	6.8	6.9	6.9	6.7	6.5			

RACING





Report Created: Sat 25 February 2023 16:55 GMT+10

[] Ranking at each section and finish

-:--- No data available at this section

NA No data available

Horse/Jockey Name	Mishani Metallic						
Final Rank	2						
Fastest Section Time (Section)	0:08.13 (Overall)						
Top Speed [km/h] (Section)	64.8 (1000m)						
Race State	Finished						



Toowoomba QLD Professional Race 1: EUREKA STUD QTIS Two-Year-Old Maiden Plate -1100m 25 February 2023 - 16:24

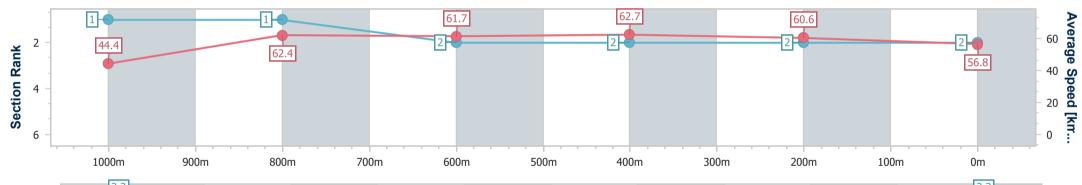


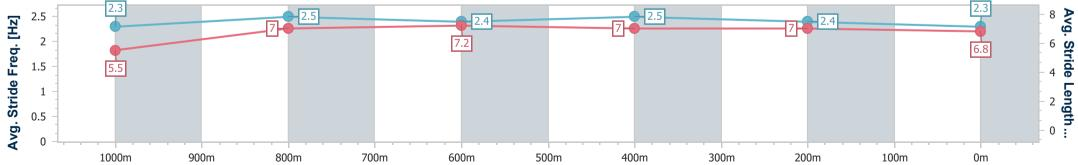
Page 3/7

data processed by

Track Rating: Good 4, Weather: Fine, Rail Position: +2m Entire

Section	Overall	1000m	800m	600m	400m	200m				
Section Times	1:07.69 [2] (0:08.13)	0:59.56 [1] (0:11.55)	0:48.01 [1] (0:11.71)	0:36.30 [2] (0:11.65)	0:24.65 [2] (0:12.00)	0:12.65 [2] (0:12.65)				
Average Speed [km/h]	44.4	62.4	61.7	62.7	60.6	56.8				
Top Speed [km/h]	61.7	64.8	64.0	63.9	62.6	58.3				
Avg. Dist. to Rail [m]	4.3	1.1	1.3	2.9	1.7	1.0				
Avg. Stride Freq. [Hz]	2.3	2.5	2.4	2.5	2.4	2.3				
Avg. Stride Length [m]	5.5	7.0	7.2	7.0	7.0	6.8				





Report Created: Sat 25 February 2023 16:55 GMT+10

Ranking at each section and finish []

No data available at this section -0----

No data available NA

Horse/Jockey Name	Outta Beauty
Final Rank	3
Fastest Section Time (Section)	0:08.85 (Overall)
Top Speed [km/h] (Section)	64.9 (1000m)
Race State	Finished



Toowoomba QLD Professional Race 1: EUREKA STUD QTIS Two-Year-Old Maiden Plate -1100m 25 February 2023 - 16:24

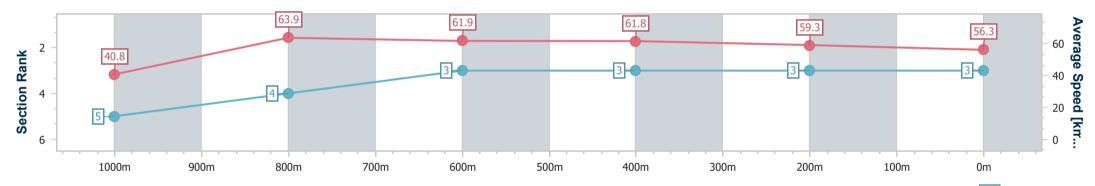


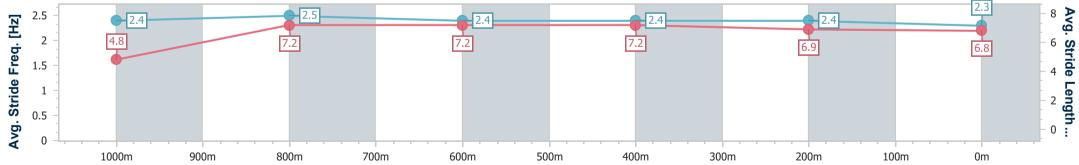
Page 4/7

data processed by

Track Rating: Good 4, Weather: Fine, Rail Position: +2m Entire

Section	Overall	1000m	800m	600m	400m	200m				
Section Times	1:08.39 [3] (0:08.85)	0:59.54 [5] (0:11.16)	0:48.38 [4] (0:11.66)	0:36.72 [3] (0:11.74)	0:24.98 [3] (0:12.21)	0:12.77 [3] (0:12.77)				
Average Speed [km/h]	40.8	63.9	61.9	61.8	59.3	56.3				
Top Speed [km/h]	63.2	64.9	62.6	63.1	61.1	58.4				
Avg. Dist. to Rail [m]	3.2	1.9	1.1	1.4	2.0	2.5				
Avg. Stride Freq. [Hz]	2.4	2.5	2.4	2.4	2.4	2.3				
Avg. Stride Length [m]	4.8	7.2	7.2	7.2	6.9	6.8				





Report Created: Sat 25 February 2023 16:55 GMT+10

Ranking at each section and finish []

No data available at this section -0----

No data available NA

Thredbo
4
0:08.80 (Overall)
64.5 (1000m)
Finished

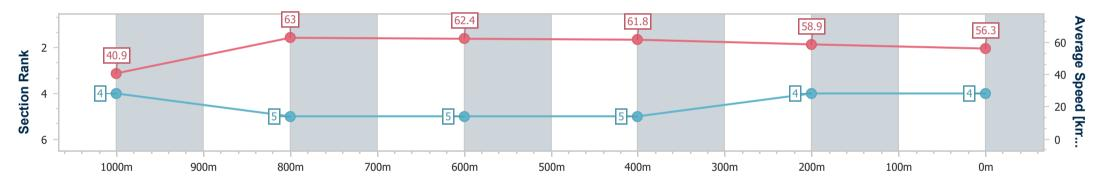


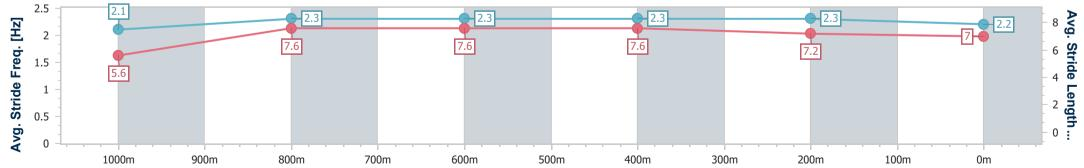


Track Rating: Good 4, Weather: Fine, Rail Position: +2m Entire

Section	Overall	1000m	800m	600m	400m	200m				
Section Times	1:08.70 [4] (0:08.80)	0:59.90 [4] (0:11.46)	0:48.44 [5] (0:11.67)	0:36.77 [5] (0:11.73)	0:25.04 [5] (0:12.28)	0:12.76 [4] (0:12.76)				
Average Speed [km/h]	40.9	63.0	62.4	61.8	58.9	56.3				
Top Speed [km/h]	61.5	64.5	64.0	63.4	60.4	57.5				
Avg. Dist. to Rail [m]	0.9	0.9	2.5	1.6	1.3	1.6				
Avg. Stride Freq. [Hz]	2.1	2.3	2.3	2.3	2.3	2.2				
Avg. Stride Length [m]	5.6	7.6	7.6	7.6	7.2	7.0				

RACING





Report Created: Sat 25 February 2023 16:55 GMT+10

[] Ranking at each section and finish

-:--- No data available at this section

NA No data available



Page 5/7

Horse/Jockey Name	Flying Maple
Final Rank	5
Fastest Section Time (Section)	0:09.00 (Overall)
Top Speed [km/h] (Section)	65.7 (1000m)
Race State	Finished

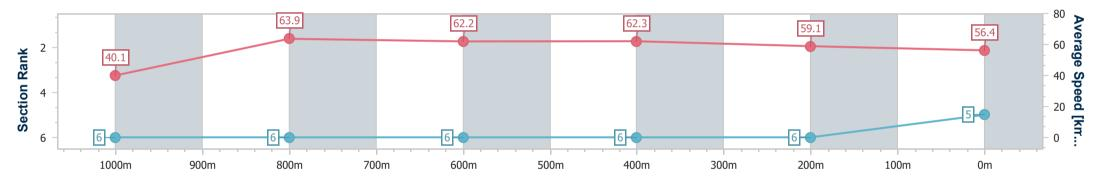


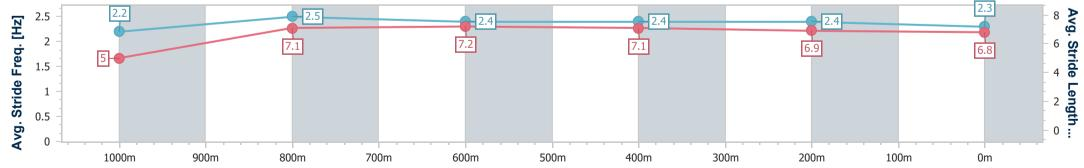


Track Rating: Good 4, Weather: Fine, Rail Position: +2m Entire

Section	Overall	1000m	800m	600m	400m	200m				
Section Times	1:08.86 [5] (0:09.00)	0:59.86 [6] (0:11.35)	0:48.51 [6] (0:11.64)	0:36.87 [6] (0:11.75)	0:25.12 [6] (0:12.38)	0:12.74 [6] (0:12.74)				
Average Speed [km/h]	40.1	63.9	62.2	62.3	59.1	56.4				
Top Speed [km/h]	61.9	65.7	63.5	63.5	60.9	57.9				
Avg. Dist. to Rail [m]	3.4	2.2	1.8	3.1	4.4	5.1				
Avg. Stride Freq. [Hz]	2.2	2.5	2.4	2.4	2.4	2.3				
Avg. Stride Length [m]	5.0	7.1	7.2	7.1	6.9	6.8				

RACING





Report Created: Sat 25 February 2023 16:55 GMT+10

Ranking at each section and finish []

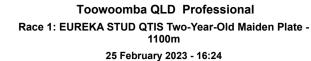
No data available at this section -0----

No data available NA



Page 6/7

Horse/Jockey Name	Tequila Stealer
Final Rank	6
Fastest Section Time (Section)	0:08.26 (Overall)
Top Speed [km/h] (Section)	63.7 (600m)
Race State	Finished





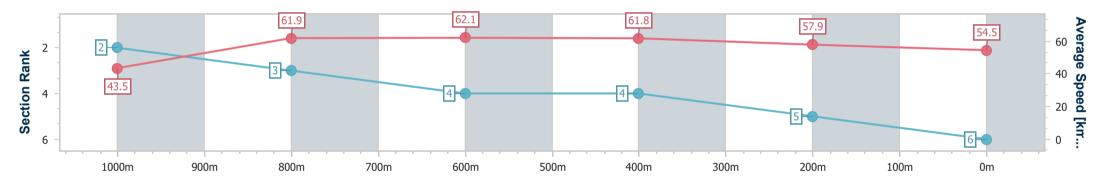
Page 7/7

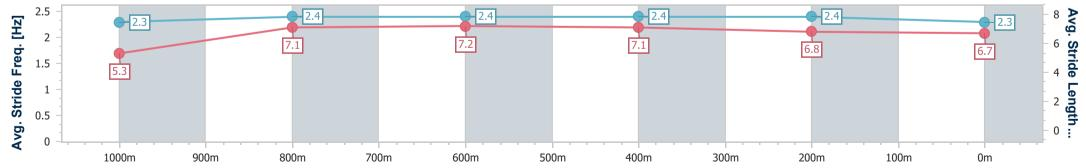
data processed by

Track Rating: Good 4, Weather: Fine, Rail Position: +2m Entire

Section	Overall	1000m	800m	600m	400m	200m				
Section Times	1:09.28 [6] (0:08.26)	1:01.02 [2] (0:11.72)	0:49.30 [3] (0:11.73)	0:37.57 [4] (0:11.82)	0:25.75 [4] (0:12.55)	0:13.20 [5] (0:13.20)				
Average Speed [km/h]	43.5	61.9	62.1	61.8	57.9	54.5				
Top Speed [km/h]	61.8	63.6	63.3	63.7	60.1	56.1				
Avg. Dist. to Rail [m]	5.6	2.2	3.2	2.9	2.7	1.7				
Avg. Stride Freq. [Hz]	2.3	2.4	2.4	2.4	2.4	2.3				
Avg. Stride Length [m]	5.3	7.1	7.2	7.1	6.8	6.7				

RACING





Report Created: Sat 25 February 2023 16:55 GMT+10

[] Ranking at each section and finish

-:--- No data available at this section

NA No data available