

Toowoomba QLD Professional

Race 5: VALE KEITH WILLIAMS BENCHMARK 58 Handicap - 1300m

25 February 2023 - 18:38



Track Rating: Good 3, Weather: Fine, Rail Position: +2m Entire

Section Field						Overall 1:20.66 (0:08.67)	1200m 1:11.99 (0:11.02)	1000m 1:00.97 (0:12.09)	800m 0:48.88 (0:12.29)	600m 0:36.59 (0:12.09)	400m 0:24.50 (0:12.10)	Last 600m 0:36.59	
Rank	TAB	Horse/Jockey	Barrier	Top Speed [km/h]	Fastest Section								Distance Travelled [m]
1	5	THUNDER MOON	2	67.8	0:08.67	1:20.66 [1]	1:11.99 [1]	1:00.97 [1]	0:48.88 [1]	0:36.59 [1]	0:24.50 [2]	0:36.59	
		Wanderson D'Avila		1200m	Overall	(0:08.67)	(0:11.02)	(0:12.09)	(0:12.29)	(0:12.09)	(0:12.10)		
2	1	EELLOH	7	64.6	0:08.70	1:20.69 [2]	1:11.99 [2]	1:00.68 [4]	0:48.46 [4]	0:36.32 [3]	0:24.25 [3]	0:36.32	+11
		Gary Geran		1200m	Overall	(0:08.70)	(0:11.31)	(0:12.22)	(0:12.14)	(0:12.07)	(0:12.02)		
3	7	ENTERPRISE MAXIMUS	5	65.0	0:09.08	1:20.71 [3]	1:11.63 [6]	1:00.31 [6]	0:48.22 [5]	0:36.09 [5]	0:23.95 [5]	0:36.09	+4
		Luke Tarrant		1200m	Overall	(0:09.08)	(0:11.32)	(0:12.09)	(0:12.13)	(0:12.14)	(0:12.02)		
4	6	DRAGON PINS	1	66.1	0:08.87	1:20.72 [4]	1:11.85 [4]	1:00.73 [3]	0:48.62 [3]	0:36.32 [4]	0:24.21 [4]	0:36.32	+0
		Jake Molloy		1200m	Overall	(0:08.87)	(0:11.12)	(0:12.11)	(0:12.30)	(0:12.11)	(0:11.95)		
5	9	IN GREAT NIC	9	65.0	0:08.89	1:21.74 [5]	1:12.85 [5]	1:01.51 [5]	0:49.18 [6]	0:37.02 [6]	0:24.93 [6]	0:37.02	+5
		Noriyuki Masuda		1200m	Overall	(0:08.89)	(0:11.34)	(0:12.33)	(0:12.16)	(0:12.09)	(0:12.31)		
6	8	ZANAZOU	8	68.6	0:08.79	1:21.76 [6]	1:12.97 [3]	1:02.00 [2]	0:49.79 [2]	0:37.52 [2]	0:25.60 [1]	0:37.52	+2
		Adin Thompson		1200m	Overall	(0:08.79)	(0:10.97)	(0:12.21)	(0:12.27)	(0:11.92)	(0:12.33)		

Scratched: Isaready (#2), Just Engaged (#3), Fastling (#4), Clogs (#10)

Report Created: Sat 25 February 2023 19:18 GMT+ (Note: Timing is based on position data)

[] Ranking at each section and finish

-:--- No data available at this section

NA No data available

SCN Saddle cloth number DNF Did not finish

NT Did not finis

DNT Did not track



Page 1/8



Toowoomba QLD Professional

Race 5: VALE KEITH WILLIAMS BENCHMARK 58 Handicap - 1300m

25 February 2023 - 18:38



Track Rating: Good 3, Weather: Fine, Rail Position: +2m Entire

Section Field Times						200m 0:12.40 (0:12.40)	0:12.40				
Rank	TAE	3 Horse/Jockey	Barrier	Top Speed [km/h]	Fastest Section				Dista Travelle		
1	5	THUNDER MOON	2	67.8	0:08.67	0:12.40 [1]		0:36.59			
		Wanderson D'Avila		1200m	Overall	(0:12.40)					
2	1	EELLOH	7	64.6	0:08.70	0:12.23 [2]		0:36.32	+1		
		Gary Geran		1200m	Overall	(0:12.23)					
3	7	ENTERPRISE MAXIMUS	5	65.0	0:09.08	0:11.93 [5]		0:36.09	+		
		Luke Tarrant		1200m	Overall	(0:11.93)					
4	6	DRAGON PINS	1	66.1	0:08.87	0:12.26 [3]		0:36.32	+		
		Jake Molloy		1200m	Overall	(0:12.26)					
5	9	IN GREAT NIC	9	65.0	0:08.89	0:12.62 [6]		0:37.02	+		
		Noriyuki Masuda		1200m	Overall	(0:12.62)					
6	8	ZANAZOU	8	68.6	0:08.79	0:13.27 [4]		0:37.52	+		
		Adin Thompson		1200m	Overall	(0:13.27)					

Scratched: Isaready (#2), Just Engaged (#3), Fastling (#4), Clogs (#10)

Report Created: Sat 25 February 2023 19:18 GMT+ (Note: Timing is based on position data)

- [] Ranking at each section and finish
- No data available at this section -0-----

No data available NA

SCN Saddle cloth number DNF Did not finish

DNT

Did not track



Page 2/8

7

Horse/Jockey Name	Thunder Moon
Final Rank	1
Fastest Section Time (Section)	0:08.67 (Overall)
Top Speed [km/h] (Section)	67.8 (1200m)
Race State	Finished



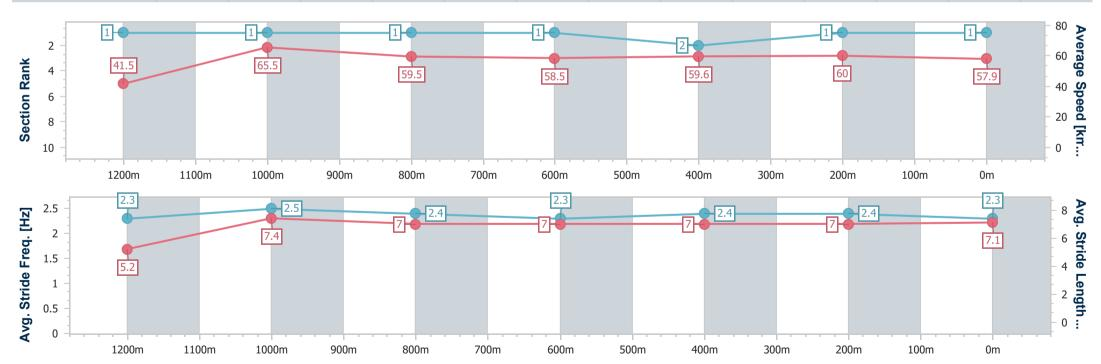


Page 3/8

data processed by

Track Rating: Good 3, Weather: Fine, Rail Position: +2m Entire

Section	Overall	1200m	1000m	800m	600m	400m	200m
Section Times	1:20.66 [1] (0:08.67)	1:11.99 [1] (0:11.02)	1:00.97 [1] (0:12.09)	0:48.88 [1] (0:12.29)	0:36.59 [1] (0:12.09)	0:24.50 [2] (0:12.10)	0:12.40 [1] (0:12.40)
Average Speed [km/h]	41.5	65.5	59.5	58.5	59.6	60.0	57.9
Top Speed [km/h]	62.8	67.8	62.6	60.7	60.2	60.8	59.5
Avg. Dist. to Rail [m]	3.8	0.9	0.2	0.2	0.4	2.4	2.5
Avg. Stride Freq. [Hz]	2.3	2.5	2.4	2.3	2.4	2.4	2.3
Avg. Stride Length [m]	5.2	7.4	7.0	7.0	7.0	7.0	7.1



Report Created: Sat 25 February 2023 19:18 GMT+10

[] Ranking at each section and finish

-:--- No data available at this section

Horse/Jockey Name	Eelloh
Final Rank	2
Fastest Section Time (Section)	0:08.70 (Overall)
Top Speed [km/h] (Section)	64.6 (1200m)
Race State	Finished



Toowoomba QLD Professional Race 5: VALE KEITH WILLIAMS BENCHMARK 58 Handicap -1300m 25 February 2023 - 18:38

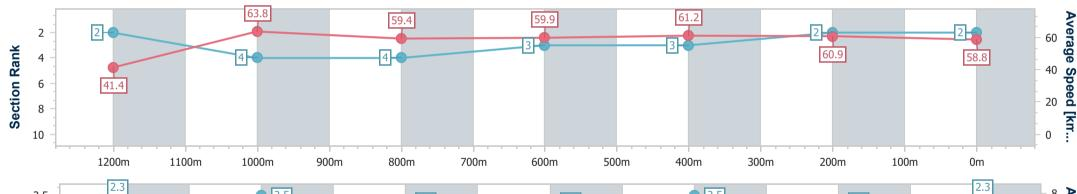


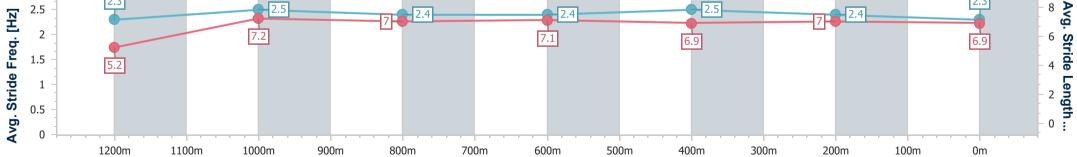
Page 4/8

data processed by

Track Rating: Good 3, Weather: Fine, Rail Position: +2m Entire

Section	Overall	1200m	1000m	800m	600m	400m	200m
Section Times	1:20.69 [2] (0:08.70)	1:11.99 [2] (0:11.31)	1:00.68 [4] (0:12.22)	0:48.46 [4] (0:12.14)	0:36.32 [3] (0:12.07)	0:24.25 [3] (0:12.02)	0:12.23 [2] (0:12.23)
Average Speed [km/h]	41.4	63.8	59.4	59.9	61.2	60.9	58.8
Top Speed [km/h]	62.2	64.6	63.4	60.6	62.4	61.5	59.7
Avg. Dist. to Rail [m]	4.9	1.9	2.2	3.4	5.0	4.7	3.6
Avg. Stride Freq. [Hz]	2.3	2.5	2.4	2.4	2.5	2.4	2.3
Avg. Stride Length [m]	5.2	7.2	7.0	7.1	6.9	7.0	6.9





Report Created: Sat 25 February 2023 19:18 GMT+10

Ranking at each section and finish []

No data available at this section $\{a_i^*\}_{i=1,\dots,n-1}$

No data available NA

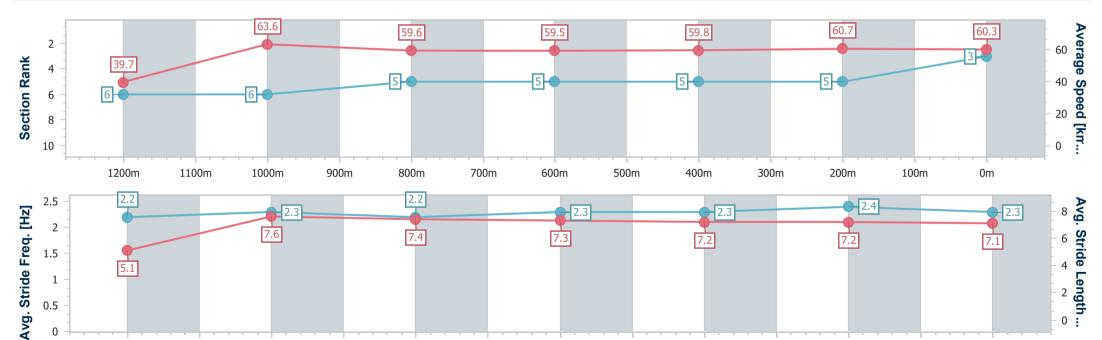
Horse/Jockey Name	Enterprise Maximus
Final Rank	3
Fastest Section Time (Section)	0:09.08 (Overall)
Top Speed [km/h] (Section)	65.0 (1200m)
Race State	Finished





Track Rating: Good 3, Weather: Fine, Rail Position: +2m Entire

Section	Overall	1200m	1000m	800m	600m	400m	200m			
Section Times	1:20.71 [3] (0:09.08)	1:11.63 [6] (0:11.32)	1:00.31 [6] (0:12.09)	0:48.22 [5] (0:12.13)	0:36.09 [5] (0:12.14)	0:23.95 [5] (0:12.02)	0:11.93 [5] (0:11.93)			
Average Speed [km/h]	39.7	63.6	59.6	59.5	59.8	60.7	60.3			
Top Speed [km/h]	61.4	65.0	62.5	61.7	61.2	61.8	62.0			
Avg. Dist. to Rail [m]	5.5	1.3	0.6	1.2	1.7	4.4	6.3			
Avg. Stride Freq. [Hz]	2.2	2.3	2.2	2.3	2.3	2.4	2.3			
Avg. Stride Length [m]	5.1	7.6	7.4	7.3	7.2	7.2	7.1			



600m

500m

400m

300m

200m

100m

data processed by

0m

Page 5/8

Report Created: Sat 25 February 2023 19:18 GMT+10

1100m

1000m

800m

900m

700m

[] Ranking at each section and finish

1200m

-:--- No data available at this section

Horse/Jockey Name	Dragon Pins
Final Rank	4
Fastest Section Time (Section)	0:08.87 (Overall)
Top Speed [km/h] (Section)	66.1 (1200m)
Race State	Finished



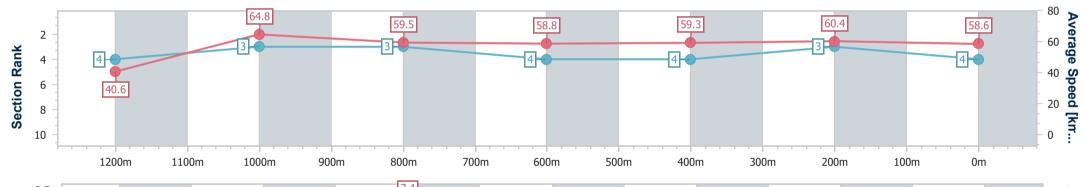


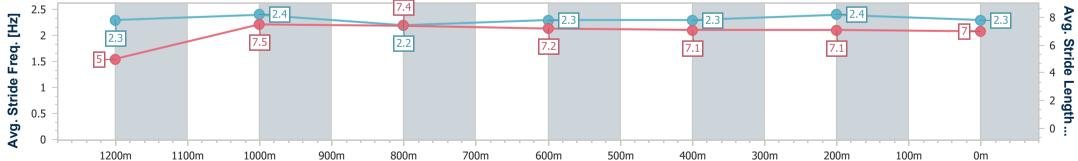
Page 6/8

data processed by

Track Rating: Good 3, Weather: Fine, Rail Position: +2m Entire

Section	Overall	1200m	1000m	800m	600m	400m	200m
Section Times	1:20.72 [4] (0:08.87)	1:11.85 [4] (0:11.12)	1:00.73 [3] (0:12.11)	0:48.62 [3] (0:12.30)	0:36.32 [4] (0:12.11)	0:24.21 [4] (0:11.95)	0:12.26 [3] (0:12.26)
Average Speed [km/h]	40.6	64.8	59.5	58.8	59.3	60.4	58.6
Top Speed [km/h]	60.7	66.1	62.4	59.5	59.9	62.4	60.1
Avg. Dist. to Rail [m]	3.1	0.6	0.5	1.2	0.7	1.4	3.1
Avg. Stride Freq. [Hz]	2.3	2.4	2.2	2.3	2.3	2.4	2.3
Avg. Stride Length [m]	5.0	7.5	7.4	7.2	7.1	7.1	7.0





Report Created: Sat 25 February 2023 19:18 GMT+10

[] Ranking at each section and finish

-:--- No data available at this section

Horse/Jockey Name	In Great Nic
Final Rank	5
Fastest Section Time (Section)	0:08.89 (Overall)
Top Speed [km/h] (Section)	65.0 (1200m)
Race State	Finished



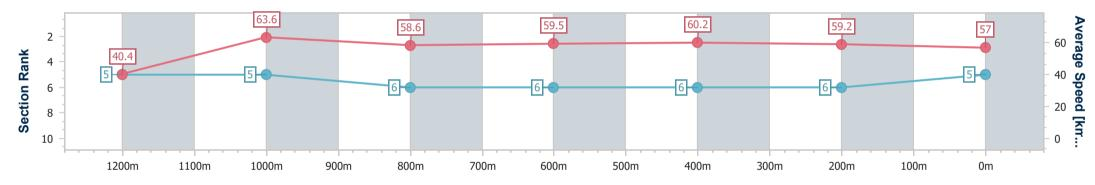


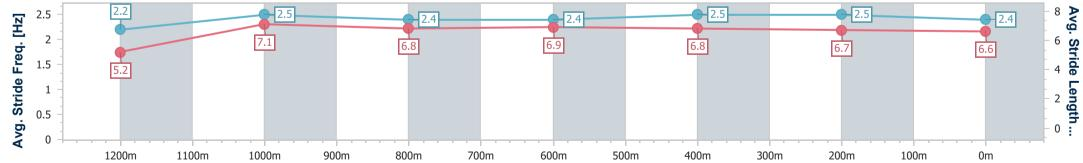
Page 7/8

data processed by

Track Rating: Good 3, Weather: Fine, Rail Position: +2m Entire

Section	Overall	1200m	1000m	800m	600m	400m	200m			
Section Times	1:21.74 [5] (0:08.89)	1:12.85 [5] (0:11.34)	1:01.51 [5] (0:12.33)	0:49.18 [6] (0:12.16)	0:37.02 [6] (0:12.09)	0:24.93 [6] (0:12.31)	0:12.62 [6] (0:12.62)			
Average Speed [km/h]	40.4	63.6	58.6	59.5	60.2	59.2	57.0			
Top Speed [km/h]	63.8	65.0	61.8	61.0	61.5	59.7	58.9			
Avg. Dist. to Rail [m]	7.8	2.3	1.0	1.1	2.0	3.7	4.5			
Avg. Stride Freq. [Hz]	2.2	2.5	2.4	2.4	2.5	2.5	2.4			
Avg. Stride Length [m]	5.2	7.1	6.8	6.9	6.8	6.7	6.6			





Report Created: Sat 25 February 2023 19:18 GMT+10

[] Ranking at each section and finish

-:--- No data available at this section

Horse/Jockey Name	Zanazou
Final Rank	6
Fastest Section Time (Section)	0:08.79 (Overall)
Top Speed [km/h] (Section)	68.6 (1200m)
Race State	Finished

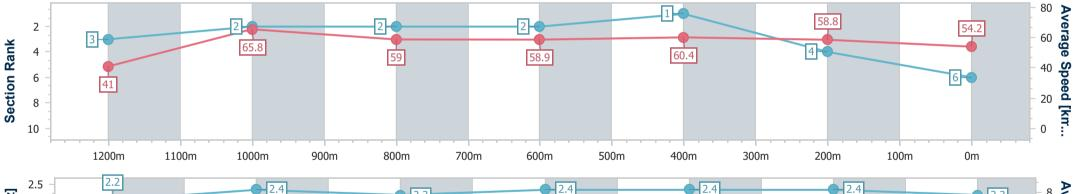


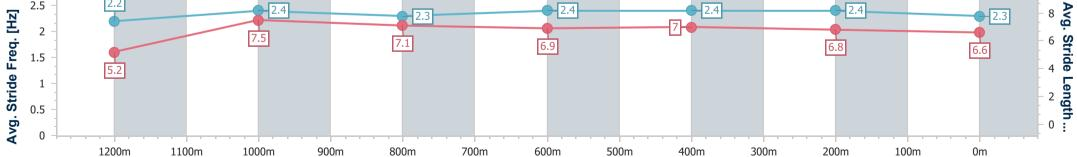
Toowoomba QLD Professional Race 5: VALE KEITH WILLIAMS BENCHMARK 58 Handicap -1300m 25 February 2023 - 18:38



Track Rating: Good 3, Weather: Fine, Rail Position: +2m Entire

Section	Overall	1200m	1000m	800m	600m	400m	200m
Section Times	1:21.76 [6] (0:08.79)	1:12.97 [3] (0:10.97)	1:02.00 [2] (0:12.21)	0:49.79 [2] (0:12.27)	0:37.52 [2] (0:11.92)	0:25.60 [1] (0:12.33)	0:13.27 [4] (0:13.27)
Average Speed [km/h]	41.0	65.8	59.0	58.9	60.4	58.8	54.2
Top Speed [km/h]	66.2	68.6	61.8	60.4	61.8	60.2	57.3
Avg. Dist. to Rail [m]	7.2	1.1	0.4	1.3	0.4	2.2	3.6
Avg. Stride Freq. [Hz]	2.2	2.4	2.3	2.4	2.4	2.4	2.3
Avg. Stride Length [m]	5.2	7.5	7.1	6.9	7.0	6.8	6.6





Report Created: Sat 25 February 2023 19:18 GMT+10

Ranking at each section and finish []

No data available at this section $\{a_i^*\}_{i=1,\dots,n-1}$

No data available NA



Page 8/8