

Race 4: CANADIAN CLUB QTIS JEWEL PRELUDE 2YO Fillies Plate - 1000m

04 March 2023 - 13:52



Track Rating: Good 4, Weather: Fine, Rail Position: +4m Entire Course

Section Field		5				Overall 0:58.28 (0:13.38)	800m 0:44.90 (0:10.80)	600m 0:34.10 (0:11.01)	400m 0:23.09 (0:11.01)	200m 0:12.08 (0:12.08)		Last 600m 0:34.10	
Rank	TAE	3 Horse/Jockey	Barrier	Top Speed [km/h]	Fastest Section						Margin		Distance Travelled [m]
1	8	MISHANI ROYALE	10	67.3	0:10.80	0:58.28 [1]	0:44.90 [1]	0:34.10 [1]	0:23.09 [1]	0:12.08 [1]	0:58.28	0:34.10	
		Ben Thompson		Overall	800m	(0:13.38)	(0:10.80)	(0:11.01)	(0:11.01)	(0:12.08)			
2	12	WITHIN REASON	11	68.7	0:10.70	0:58.56 [2]	0:44.29 [10]	0:33.59 [10]	0:22.60 [9]	0:11.71 [4]	1.68L	0:33.59	+3
		Samantha Collett		800m	800m	(0:14.27)	(0:10.70)	(0:10.99)	(0:10.89)	(0:11.71)			
3	13	RUBAAHY	2	68.3	0:10.90	0:58.70 [3]	0:45.14 [3]	0:34.24 [4]	0:23.24 [4]	0:12.10 [2]	2.47L	0:34.24	+2
		Nikita Beriman		Overall	800m	(0:13.56)	(0:10.90)	(0:11.00)	(0:11.14)	(0:12.10)			
4	10	RINGER'S REWARD	6	68.3	0:10.72	0:59.03 [4]	0:45.04 [8]	0:34.32 [7]	0:23.27 [7]	0:12.13 [6]	4.42L	0:34.32	+0
		Montanna Savva		800m	800m	(0:13.99)	(0:10.72)	(0:11.05)	(0:11.14)	(0:12.13)			
5	2	DON'T CHA WISH	5	67.2	0:10.88	0:59.23 [5]	0:45.25 [7]	0:34.37 [8]	0:23.25 [8]	0:12.09 [9]	5.6L	0:34.37	+1
		Jim Byrne		Overall	800m	(0:13.98)	(0:10.88)	(0:11.12)	(0:11.16)	(0:12.09)			
6	6	GLASS OF ROSE	13	68.3	0:10.64	0:59.24 [6]	0:44.87 [12]	0:34.23 [11]	0:23.11 [10]	0:12.15 [10]	5.65L	0:34.23	+1
		Rikki Jamieson		800m	800m	(0:14.37)	(0:10.64)	(0:11.12)	(0:10.96)	(0:12.15)			
7	3	FIVE STAR VIXEN	9	68.0	0:10.81	0:59.44 [7]	0:45.56 [6]	0:34.75 [6]	0:23.71 [6]	0:12.55 [7]	6.81L	0:34.75	+4
		Andrew Mallyon		800m	800m	(0:13.88)	(0:10.81)	(0:11.04)	(0:11.16)	(0:12.55)			
8	5	GILIANA	1	67.7	0:10.81	0:59.48 [8]	0:45.83 [5]	0:35.02 [3]	0:24.04 [3]	0:12.74 [3]	7.06L	0:35.02	-2
		Stephanie Thornton		Overall	800m	(0:13.65)	(0:10.81)	(0:10.98)	(0:11.30)	(0:12.74)			
9	11	SUNSHINE HIGHWAY	12	68.3	0:10.79	0:59.66 [9]	0:45.30 [11]	0:34.51 [12]	0:23.37 [12]	0:12.29 [11]	8.12L	0:34.51	+4
		Jaden Lloyd		800m	800m	(0:14.36)	(0:10.79)	(0:11.14)	(0:11.08)	(0:12.29)			
10	7	KEYBOARD	3	69.2	0:10.76	0:59.75 [10]	0:46.32 [2]	0:35.56 [2]	0:24.45 [2]	0:12.99 [5]	8.68L	0:35.56	+5
		Tegan Harrison		Overall	800m	(0:13.43)	(0:10.76)	(0:11.11)	(0:11.46)	(0:12.99)			

Scratched: Pacific Harbour (#9)

NA

Report Created: Sat 4 March 2023 14:20 GMT+10 (Note: Timing is based on position data)

[] Ranking at each section and finish
---- No data available at this section

No data available at this section No data available SCN Saddle cloth number
DNF Did not finish
DNT Did not track





Race 4: CANADIAN CLUB QTIS JEWEL PRELUDE 2YO Fillies Plate - 1000m

04 March 2023 - 13:52



Track Rating: Good 4, Weather: Fine, Rail Position: +4m Entire Course

	Section Field Times				Overall 0:58.28 (0:13.38)	800m 0:44.90 (0:10.80)	600m 0:34.10 (0:11.01)	400m 0:23.09 (0:11.01)	200m 0:12.08 (0:12.08)		Last 600m 0:34.10		
Rank	TAI	B Horse/Jockey	Barrier	Top Speed [km/h]	Fastest Section						Margin		Distance Travelled [m]
11	4	FORCESOME	7	68.1	0:10.84	1:00.00 [11]	0:45.82 [9]	0:34.98 [9]	0:23.56 [11]	0:12.32 [12]	10.14L	0:34.98	+4
		Justin Huxtable		800m	800m	(0:14.18)	(0:10.84)	(0:11.42)	(0:11.24)	(0:12.32)			
12	1	BEDAUB	4	68.6	0:10.94	1:00.11 [12]	0:46.54 [4]	0:35.60 [5]	0:24.48 [5]	0:13.19 [8]	10.76L	0:35.60	+4
		Mark Du Plessis		Overall	800m	(0:13.57)	(0:10.94)	(0:11.12)	(0:11.29)	(0:13.19)			

Scratched: Pacific Harbour (#9)

Report Created: Sat 4 March 2023 14:20 GMT+10 (Note: Timing is based on position data)

[] Ranking at each section and finish:---- No data available at this sectionNo data available

SCN Saddle cloth number
DNF Did not finish
DNT Did not track





Horse/Jockey Name	Mishani Royale
Final Rank	1
Fastest Section Time (Section)	0:10.80 (800m)
Top Speed [km/h] (Section)	67.3 (Overall)
Race State	Finished



Race 4: CANADIAN CLUB QTIS JEWEL PRELUDE 2YO Fillies Plate - 1000m



04 March 2023 - 13:52

Track Rating: Good 4, Weather: Fine, Rail Position: +4m Entire Course

RACING CLUB

										Godise			
Section	Overall	800m	600m	400m	200m								
Section Times	0:58.28 [1] (0:13.38)	0:44.90 [1] (0:10.80)	0:34.10 [1] (0:11.01)	0:23.09 [1] (0:11.01)	0:12.08 [1] (0:12.08)								
Average Speed [km/h]	54.3	66.4	65.1	65.3	59.7								
Top Speed [km/h]	67.3	67.3	66.1	66.7	64.6								
Avg. Dist. to Rail [m]	7.1	0.6	1.1	1.4	2.6								
Avg. Stride Freq. [Hz]	2.4	2.5	2.4	2.4	2.4								
Avg. Stride Length [m]	6.3	7.5	7.5	7.5	7.0								
0 1 1 1 54.3 9 1 2 1 800m	70	00m	600m	5(00m	65.1 400m	300m	, , ,	65.3 200m	10	0m	59.7 Om	Average Speed [km
2.5 - 2.6 -	1		7.5			7.5			7.5			7 2.4	Avg. Stride Length
800m	7	00m	600m	5	600m	400m	300	m	200m	1	.00m	0m	

Report Created: Sat 4 March 2023 14:20 GMT+10

[] Ranking at each section and finish

-:--- No data available at this section

NA No data available



Page 3/14



Horse/Jockey Name	Within Reason
Final Rank	2
Fastest Section Time (Section)	0:10.70 (800m)
Top Speed [km/h] (Section)	68.7 (800m)
Race State	Finished



Race 4: CANADIAN CLUB QTIS JEWEL PRELUDE 2YO Fillies Plate - 1000m



04 March 2023 - 13:52

Course

RACING CLUB Track Rating: Good 4, Weather: Fine, Rail Position: +4m Entire

Section	Overall	800m	600m	400m	200m								
Section Times	0:58.56 [2] (0:14.27)	0:44.29 [10] (0:10.70)	0:33.59 [10] (0:10.99)	0:22.60 [9] (0:10.89)	0:11.71 [4] (0:11.71)								
Average Speed [km/h]	50.8	67.4	65.8	66.1	61.6								
Top Speed [km/h]	67.5	68.7	67.0	67.7	64.0								
Avg. Dist. to Rail [m]	6.2	0.7	0.9	3.7	5.4								
Avg. Stride Freq. [Hz]	2.3	2.5	2.4	2.5	2.4								
Avg. Stride Length [m]	6.2	7.5	7.5	7.5	7.1								
0 3 6 9 12 800m	72	00m	67.4 10 600m	Fr	00m	9 9 400m	200	00m	200m	10	00m	61.6 0m	Average Speed [km
2.5 2 1.5 1 - 0.5			7.5		John	7.5	اد	John	2.5		Olli	7.1	Avg. Stride Length
0	7	700m	600m	5	00m	400m	3	300m	200m	1	.00m	0m	

Report Created: Sat 4 March 2023 14:20 GMT+10

[] Ranking at each section and finish

No data available at this section -:----

No data available NA





Horse/Jockey Name	Rubaahy
Final Rank	3
Fastest Section Time (Section)	0:10.90 (800m)
Top Speed [km/h] (Section)	68.3 (Overall)
Race State	Finished



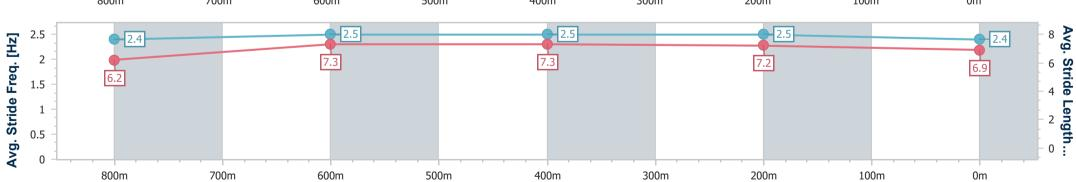
Race 4: CANADIAN CLUB QTIS JEWEL PRELUDE 2YO Fillies Plate - 1000m



04 March 2023 - 13:52

RACING CLUB Track Rating: Good 4, Weather: Fine, Rail Position: +4m Entire

										Course			
Section	Overall	800m	600m	400m	200m								
Section Times	0:58.70 [3] (0:13.56)	0:45.14 [3] (0:10.90)	0:34.24 [4] (0:11.00)	0:23.24 [4] (0:11.14)	0:12.10 [2] (0:12.10)								
verage Speed [km/h]	53.3	66.3	65.5	64.7	59.6								
Top Speed [km/h]	68.3	66.8	66.1	65.7	61.9								
Avg. Dist. to Rail [m]	3.4	0.7	0.6	3.5	2.4								
vg. Stride Freq. [Hz]	2.4	2.5	2.5	2.5	2.4								
vg. Stride Length [m]	6.2	7.3	7.3	7.2	6.9								
0 3 - 3 6 - 53.3 9 - 12 -			4			4			64.7			59.6	- 6
800m	70	00m	600m	50	00m	400m	30	00m	200m	100)m	0m	
2.5			7.3			7.3]		7.2			6.9	-



Report Created: Sat 4 March 2023 14:20 GMT+10

Ranking at each section and finish []

No data available at this section -:----

No data available NA





Horse/Jockey Name	Ringer's Reward
Final Rank	4
Fastest Section Time (Section)	0:10.72 (800m)
Top Speed [km/h] (Section)	68.3 (800m)
Race State	Finished



Race 4: CANADIAN CLUB QTIS JEWEL PRELUDE 2YO Fillies Plate - 1000m



04 March 2023 - 13:52

Track Rating: Good 4, Weather: Fine, Rail Position: +4m Entire Course

Section	Overall	800m	600m	400m	200m							
Section Times	0:59.03 [4] (0:13.99)	0:45.04 [8] (0:10.72)	0:34.32 [7] (0:11.05)	0:23.27 [7] (0:11.14)	0:12.13 [6] (0:12.13)							
Average Speed [km/h]	51.7	67.0	65.0	64.8	59.2							
Top Speed [km/h]	68.2	68.3	66.7	65.9	61.6							
Avg. Dist. to Rail [m]	5.3	0.4	0.5	1.9	2.7							
Avg. Stride Freq. [Hz]	2.3	2.5	2.4	2.4	2.3					'		
Avg. Stride Length [m]	6.2	7.6	7.5	7.5	7.1							
Section Rank 6 9 12			7			7			6		59.2	80 Average Speed [km
800m	70	00m	600m	50	00m	400m	30	00m	200m	100m	0m	
2.5 2.3 2.3 2.3 2.3 2.3 2.5 2.3 2.5			7.6]		7.5			7.5		7.1	8 6 4 Length

400m

300m

200m

Report Created: Sat 4 March 2023 14:20 GMT+10

700m

600m

500m

[] Ranking at each section and finish

-:--- No data available at this section

800m

NA No data available



0m



Horse/Jockey Name	Don't Cha Wish
Final Rank	5
Fastest Section Time (Section)	0:10.88 (800m)
Top Speed [km/h] (Section)	67.2 (Overall)
Race State	Finished



300m

200m

Eagle Farm QLD Professional

Race 4: CANADIAN CLUB QTIS JEWEL PRELUDE 2YO Fillies Plate - 1000m



04 March 2023 - 13:52

Track Rating: Good 4, Weather: Fine, Rail Position: +4m Entire Course

Section	Overall	800m	600m	400m	200m								
Section Times	0:59.23 [5] (0:13.98)	0:45.25 [7] (0:10.88)	0:34.37 [8] (0:11.12)	0:23.25 [8] (0:11.16)	0:12.09 [9] (0:12.09)								
Average Speed [km/h]	51.7	66.1	64.8	64.6	59.6								
Top Speed [km/h]	67.2	66.8	66.5	65.9	62.3								
Avg. Dist. to Rail [m]	4.4	0.3	0.9	6.0	7.8								
Avg. Stride Freq. [Hz]	2.4	2.5	2.5	2.5	2.4								
Avg. Stride Length [m]	6.0	7.3	7.2	7.2	6.9								
0 3 51.7 Section Rank 6 7 7 7 9 12 9 12			8			8			9			59.6	80 Average Speed [km
800m	70	00m	600m	50	00m	400m	300	m	200m	100)m	0m	
2.5 - 2.4 2.4 2.4 2.4 2.4 2.5 2.4			7.3			7.2			7.2			6.9	Avg. Stride Length

400m

Report Created: Sat 4 March 2023 14:20 GMT+10

700m

600m

500m

[] Ranking at each section and finish

-:--- No data available at this section

800m

NA No data available



0m

100m

Page 7/14



Horse/Jockey Name	Glass Of Rose
Final Rank	6
Fastest Section Time (Section)	0:10.64 (800m)
Top Speed [km/h] (Section)	68.3 (800m)
Paca State	Finished



Race 4: CANADIAN CLUB QTIS JEWEL PRELUDE 2YO Fillies Plate - 1000m



04 March 2023 - 13:52

Track Rating: Good 4, Weather: Fine, Rail Position: +4m Entire
Course

Section		Overall	800m	600m	400m	200m							
Section Time	es	0:59.24 [6] (0:14.37)	0:44.87 [12] (0:10.64)	0:34.23 [11] (0:11.12)	0:23.11 [10] (0:10.96)	0:12.15 [10] (0:12.15)							
Average Speed [[km/h]	50.4	67.8	64.4	65.7	59.3							
Top Speed [kn	m/h]	68.1	68.3	66.7	67.1	62.8							
Avg. Dist. to Ra	il [m]	7.7	0.3	0.7	0.7	0.1							
Avg. Stride Freq	q. [Hz]	2.4	2.6	2.6	2.6	2.5							
Avg. Stride Leng	gth [m]	5.8	7.1	7.0	7.1	6.7							
8 6 - 6 - 6 - 6 - 6 - 6 - 6 - 6 - 6 - 6	50.4 12 800m	7	00m	67.8 111	50	00m	64.4 10 400m	3	00m	65.7 10 200m	100r	 59.3 6	80 Average Speed [km
¥ 2	5.8			7.1			7 2.6			7.1		6.7	Avg. Stride Length

400m

300m

200m

Report Created: Sat 4 March 2023 14:20 GMT+10

700m

600m

500m

[] Ranking at each section and finish

-:--- No data available at this section

800m

NA No data available



0m

100m

Page 8/14



Horse/Jockey Name	Five Star Vixen
Final Rank	7
Fastest Section Time (Section)	0:10.81 (800m)
Top Speed [km/h] (Section)	68.0 (800m)
Pace State	Finished



Race 4: CANADIAN CLUB QTIS JEWEL PRELUDE 2YO Fillies Plate - 1000m



04 March 2023 - 13:52

Track Rating: Good 4, Weather: Fine, Rail Position: +4m Entire Course

Section	Overall	800m	600m	400m	200m							
Section Times	0:59.44 [7] (0:13.88)	0:45.56 [6] (0:10.81)	0:34.75 [6] (0:11.04)	0:23.71 [6] (0:11.16)	0:12.55 [7] (0:12.55)							
Average Speed [km/h]	52.4	67.1	65.4	64.5	57.4							
Top Speed [km/h]	67.4	68.0	66.4	66.5	62.0							
Avg. Dist. to Rail [m]	7.0	1.6	0.8	4.7	5.1							
Avg. Stride Freq. [Hz]	2.2	2.3	2.3	2.4	2.2							
Avg. Stride Length [m]	6.6	7.9	7.8	7.6	7.2							
3 - 52.4 6 - 6 - 6 - 6 - 6 - 6 - 6 - 6 - 6 - 6 -			6			6			7		7	- 40 Speed [km
800m	70	00m	600m	50	00m	400m	30	00m	200m	100m	0m	
2.5 2 1.5 0.5 0			7.9			7.8			7.6		7.2	8 Stride Length

400m

300m

200m

Report Created: Sat 4 March 2023 14:20 GMT+10

700m

600m

500m

[] Ranking at each section and finish

-:--- No data available at this section

800m

NA No data available



0m

Page 9/14



Horse/Jockey Name	Giliana
Final Rank	8
Fastest Section Time (Section)	0:10.81 (800m)
Top Speed [km/h] (Section)	67.7 (Overall)
Pace State	Finished



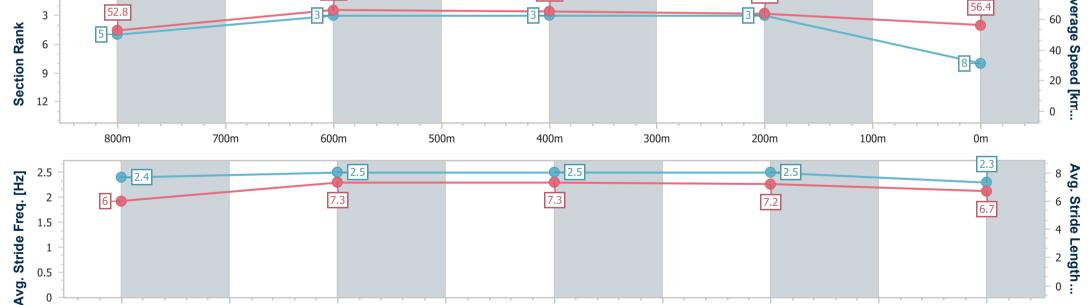
Race 4: CANADIAN CLUB QTIS JEWEL PRELUDE 2YO Fillies Plate - 1000m



04 March 2023 - 13:52

Track Rating: Good 4, Weather: Fine, Rail Position: +4m Entire Course

Section	Overall	800m	600m	400m	200m					
Section Times	0:59.48 [8] (0:13.65)	0:45.83 [5] (0:10.81)	0:35.02 [3] (0:10.98)	0:24.04 [3] (0:11.30)	0:12.74 [3] (0:12.74)					
Average Speed [km/h]	52.8	66.3	65.3	63.8	56.4					
Top Speed [km/h]	67.7	67.1	65.9	65.8	61.4					
Avg. Dist. to Rail [m]	1.4	1.1	0.6	1.1	1.8					
Avg. Stride Freq. [Hz]	2.4	2.5	2.5	2.5	2.3					
Avg. Stride Length [m]	6.0	7.3	7.3	7.2	6.7					
0 -			66.3			65.3		63.8		l



400m

300m

200m

Report Created: Sat 4 March 2023 14:20 GMT+10

700m

600m

500m

[] Ranking at each section and finish

-:--- No data available at this section

800m

NA No data available



0m

100m

Page 10/14



Horse/Jockey Name	Sunshine Highway
Final Rank	9
Fastest Section Time (Section)	0:10.79 (800m)
Top Speed [km/h] (Section)	68.3 (800m)
Race State	Finished



300m

200m

Eagle Farm QLD Professional

Race 4: CANADIAN CLUB QTIS JEWEL PRELUDE 2YO Fillies Plate - 1000m



04 March 2023 - 13:52

Track Rating: Good 4, Weather: Fine, Rail Position: +4m Entire Course

Section Section Times	Overall 0:59.66 [9] (0:14.36)	800m 0:45.30 [11] (0:10.79)	600m 0:34.51 [12] (0:11.14)	400m 0:23.37 [12] (0:11.08)	200m 0:12.29 [11] (0:12.29)							
Average Speed [km/h]	50.6	67.3	64.9	65.0	58.6							
Top Speed [km/h]	66.9	68.3	66.3	67.3	61.7							
Avg. Dist. to Rail [m]	8.2	1.6	0.8	2.9	1.3							
Avg. Stride Freq. [Hz]	2.3	2.5	2.4	2.4	2.3							
Avg. Stride Length [m]	6.2	7.6	7.6	7.6	7.1							
0 3 50.6 9 12			67.3			12			11		58.6	80 Average Speed [km
800m 2.5 2.5 1.5 0.5 0.5	70	00m	600m 2.5		00m	400m 2.4 7.6	300n	1	200m 2.4	100m	0m 2.3 7.1	Avg. Stride Length

400m

Report Created: Sat 4 March 2023 14:20 GMT+10

700m

600m

500m

[] Ranking at each section and finish

-:--- No data available at this section

800m

NA No data available



0m



Horse/Jockey Name	Keyboard
Final Rank	10
Fastest Section Time (Section)	0:10.76 (800m)
Top Speed [km/h] (Section)	69.2 (Overall)
Race State	Finished



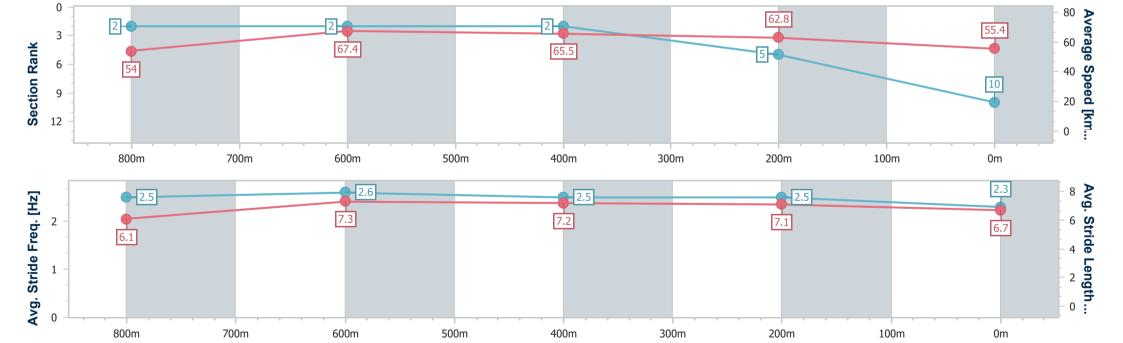
Race 4: CANADIAN CLUB QTIS JEWEL PRELUDE 2YO Fillies Plate - 1000m



04 March 2023 - 13:52

Track Rating: Good 4, Weather: Fine, Rail Position: +4m Entire Course

Section		Overall	800m	600m	400m	200m
Section Times	s (0:59.75 [10] (0:13.43)	0:46.32 [2] (0:10.76)	0:35.56 [2] (0:11.11)	0:24.45 [2] (0:11.46)	0:12.99 [5] (0:12.99)
Average Speed [k	km/h]	54.0	67.4	65.5	62.8	55.4
Top Speed [km/	n/h]	69.2	69.2	66.0	64.2	60.8
Avg. Dist. to Rail	l [m]	4.1	1.7	1.9	3.0	3.9
Avg. Stride Freq.	. [Hz]	2.5	2.6	2.5	2.5	2.3
Avg. Stride Length	th [m]	6.1	7.3	7.2	7.1	6.7



Report Created: Sat 4 March 2023 14:20 GMT+10

[] Ranking at each section and finish

-:--- No data available at this section

NA No data available



Page 12/14



Horse/Jockey Name	Forcesome
Final Rank	11
Fastest Section Time (Section)	0:10.84 (800m)
Top Speed [km/h] (Section)	68.1 (800m)
Race State	Finished



Race 4: CANADIAN CLUB QTIS JEWEL PRELUDE 2YO Fillies Plate - 1000m



04 March 2023 - 13:52

Track Rating: Good 4, Weather: Fine, Rail Position: +4m Entire Course

Section	Overall	800m	600m	400m	200m							
Section Times	1:00.00 [11] (0:14.18)	0:45.82 [9] (0:10.84)	0:34.98 [9] (0:11.42)	0:23.56 [11] (0:11.24)	0:12.32 [12] (0:12.32)							
Average Speed [km/h]	51.2	66.7	63.6	64.1	58.4							
Top Speed [km/h]	66.9	68.1	65.2	66.1	62.8							
Avg. Dist. to Rail [m]	5.7	1.1	1.8	5.0	3.4							
Avg. Stride Freq. [Hz]	2.2	2.3	2.3	2.3	2.2							
Avg. Stride Length [m]	6.4	7.9	7.7	7.8	7.4							
0	70	00m	9 600m	5(00m	63.6 11 400m	31	00m	12 200m	100m	58.4 111 0m	80 Average Speed [km
2.5 Stride Fred Hz 2.1.5 0.5 0.5 0.5 0.5 0.5 0.5 0.5 0.5 0.5 0			7.9			7.7			7.8		7.4	Avg. Stride Length

400m

300m

200m

Report Created: Sat 4 March 2023 14:20 GMT+10

700m

600m

500m

[] Ranking at each section and finish

-:--- No data available at this section

800m

NA No data available



0m

Page 13/14



Horse/Jockey Name	Bedaub
Final Rank	12
Fastest Section Time (Section)	0:10.94 (800m)
Top Speed [km/h] (Section)	68.6 (Overall)
Race State	Finished



Race 4: CANADIAN CLUB QTIS JEWEL PRELUDE 2YO Fillies Plate - 1000m



04 March 2023 - 13:52

RACING CLUB Track Rating: Good 4, Weather: Fine, Rail Position: +4m Entire Course

											Course			
S	ection	Overall	800m	600m	400m	200m								
Secti	ion Times	1:00.11 [12] (0:13.57)	0:46.54 [4] (0:10.94)	0:35.60 [5] (0:11.12)	0:24.48 [5] (0:11.29)	0:13.19 [8] (0:13.19)								
Average Speed [km/h]		53.2	66.4	65.2	63.9	54.6								
Top Sp	peed [km/h]	68.6	67.6	65.9	65.5	60.8								
Avg. Dis	st. to Rail [m]	2.9	1.4	1.8	5.2	5.4								
Avg. Stri	ide Freq. [Hz]	2.5	2.5	2.5	2.5	2.4								
Avg. Stri	de Length [m]	5.8	7.3	7.0	7.0	6.4								
Section Rank 9 - 1 - 1 - 1 - 1 - 1 - 1 - 1 - 1 - 1 -	53.2			5			5			63.9			54.6	80 Average Speed [km
Avg. Stride Freq. [Hz] 1.5 - 1.5 - 0.5 -	800m		00m	7.3		00m	400m	3(00m	200m	_	00m	0m	Avg. Stride Length

400m

300m

200m

Report Created: Sat 4 March 2023 14:20 GMT+10

700m

600m

500m

Ranking at each section and finish []

No data available at this section -:----

800m

No data available NA



0m

Page 14/14