

Ipswich QLD Professional

Race 7: GREAT NORTHERN Fillies and Mares Class 1 Handicap - 1200m

10 March 2023 - 15:28



Track Rating: Good 4, Weather: Overcast, Rail Position: +8m Entire

| Secti Field | | s | | | | Overall 1:11.03 (0:13.88) | 1000m 0:57.15 (0:10.65) | 800m 0:46.50 (0:11.55) | 600m 0:34.95 (0:11.80) | 400m 0:23.15 (0:11.54) | 200m 0:11.61 (0:11.61) | | Last 600m 0:34.95 | |
|----------------|----|----------------------|---------|---------------------|--------------------|---------------------------------|-------------------------------|------------------------------|------------------------------|------------------------------|------------------------------|---------|----------------------|---------------------------|
| Rank | TA | 3 Horse/Jockey | Barrier | Top Speed [km/h] | Fastest Section | | | | | | | Margin | | Distance Travelled [m] |
| 1 | 3 | AUREUS ANGEL | 10 | 67.3 | 0:10.96 | 1:11.03 [1] | 0:56.73 [7] | 0:45.77 [7] | 0:34.48 [7] | 0:22.95 [4] | 0:11.61 [1] | 1:11.03 | 0:34.48 | |
| | | Kyle Wilson-Taylor | | 1000m | 1000m | (0:14.30) | (0:10.96) | (0:11.29) | (0:11.53) | (0:11.34) | (0:11.61) | | | |
| 2 | 11 | ELLIEZ STAR | 12 | 67.5 | 0:10.84 | 1:11.27 [2] | 0:56.75 [8] | 0:45.91 [8] | 0:34.58 [8] | 0:22.94 [7] | 0:11.48 [5] | 1.3L | 0:34.58 | -4 |
| | | Mark Du Plessis | | 1000m | 1000m | (0:14.52) | (0:10.84) | (0:11.33) | (0:11.64) | (0:11.46) | (0:11.48) | | | |
| 3 | 1 | EVER BELLA | 7 | 68.8 | 0:10.78 | 1:11.51 [3] | 0:57.61 [1] | 0:46.83 [2] | 0:35.39 [1] | 0:23.60 [1] | 0:11.99 [2] | 2.6L | 0:35.39 | -2 |
| | | Andrew Mallyon | | Overall | 1000m | (0:13.90) | (0:10.78) | (0:11.44) | (0:11.79) | (0:11.61) | (0:11.99) | | | |
| 4 | 4 | ABU SIMBEL | 5 | 68.7 | 0:10.84 | 1:11.56 [4] | 0:57.44 [6] | 0:46.60 [5] | 0:35.23 [5] | 0:23.46 [5] | 0:11.92 [4] | 2.8L | 0:35.23 | -2 |
| | | James Orman | | Overall | 1000m | (0:14.12) | (0:10.84) | (0:11.37) | (0:11.77) | (0:11.54) | (0:11.92) | | | |
| 5 | 5 | BIG IMPACT | 3 | 68.3 | 0:10.81 | 1:11.78 [5] | 0:57.87 [3] | 0:47.06 [3] | 0:35.51 [4] | 0:23.60 [6] | 0:11.87 [7] | 4.1L | 0:35.51 | -6 |
| | | Angela Jones | | 1000m | 1000m | (0:13.91) | (0:10.81) | (0:11.55) | (0:11.91) | (0:11.73) | (0:11.87) | | | |
| 6 | 12 | SUPER ART | 14 | 68.0 | 0:10.80 | 1:11.83 [6] | 0:57.30 [9] | 0:46.50 [9] | 0:35.07 [9] | 0:23.41 [9] | 0:11.78 [9] | 4.3L | 0:35.07 | +2 |
| | | Wanderson D'Avila | | 1000m | 1000m | (0:14.53) | (0:10.80) | (0:11.43) | (0:11.66) | (0:11.63) | (0:11.78) | | | |
| 7 | 10 | TEMPTRESS KATIE | 2 | 67.0 | 0:10.90 | 1:11.84 [7] | 0:57.77 [5] | 0:46.87 [6] | 0:35.41 [6] | 0:23.56 [8] | 0:11.96 [8] | 4.4L | 0:35.41 | -5 |
| | | Cyril Small | | 1000m | 1000m | (0:14.07) | (0:10.90) | (0:11.46) | (0:11.85) | (0:11.60) | (0:11.96) | | | |
| 8 | 9 | GODDESS OF PEACE | 4 | 69.7 | 0:10.65 | 1:11.96 [8] | 0:58.08 [2] | 0:47.43 [1] | 0:35.88 [2] | 0:24.08 [2] | 0:12.34 [3] | 4.9L | 0:35.88 | -5 |
| | | Michael Cahill | | 1000m | 1000m | (0:13.88) | (0:10.65) | (0:11.55) | (0:11.80) | (0:11.74) | (0:12.34) | | | |
| 9 | 8 | HABEEBATI | 8 | 67.2 | 0:10.88 | 1:12.13 [9] | 0:58.17 [4] | 0:47.29 [4] | 0:35.99 [3] | 0:24.22 [3] | 0:12.41 [6] | 5.9L | 0:35.99 | +1 |
| | | Georgina Cartwright | | 1000m | 1000m | (0:13.96) | (0:10.88) | (0:11.30) | (0:11.77) | (0:11.81) | (0:12.41) | | | |
| 10 | 6 | REEL WILD | 11 | 66.6 | 0:11.01 | 1:12.53 [10] | 0:57.57 [12] | 0:46.56 [11] | 0:35.41 [11] | 0:23.78 [10] | 0:11.99 [10] | 8.2L | 0:35.41 | -3 |
| | | Jag Guthmann-Chester | | 800m | 1000m | (0:14.96) | (0:11.01) | (0:11.15) | (0:11.63) | (0:11.79) | (0:11.99) | | | |

Scratched: What A Sham (#2), Tuscan Belle (#14)

Report Created: Fri 10 March 2023 16:49 GMT+10 (Note: Timing is based on position data)

- [] Ranking at each section and finish
- -:--- No data available at this section

NA No data available

SCN Saddle cloth number

DNF Did not finish

DNT Did not track



Page 1/14



Ipswich QLD Professional

Race 7: GREAT NORTHERN Fillies and Mares Class 1 Handicap - 1200m

10 March 2023 - 15:28



Track Rating: Good 4, Weather: Overcast, Rail Position: +8m Entire

| Section Field Times | | | | | Overall 1:11.03 (0:13.88) | 1000m 0:57.15 (0:10.65) | 800m 0:46.50 (0:11.55) | 600m 0:34.95 (0:11.80) | 400m 0:23.15 (0:11.54) | 200m 0:11.61 (0:11.61) | | | | |
|------------------------|-----|----------------|---------|---------------------|---------------------------------|-------------------------------|------------------------------|------------------------------|------------------------------|------------------------------|--------------|--------|---------|---------------------------|
| Rank | TAB | B Horse/Jockey | Barrier | Top Speed [km/h] | Fastest Section | | | | | | | Margin | | Distance Travelled [m] |
| 11 | 7 | NASHA | 6 | 65.3 | 0:11.15 | 1:12.59 [11] | 0:57.79 [11] | 0:46.64 [12] | 0:35.29 [12] | 0:23.75 [12] | 0:12.16 [11] | 8.4L | 0:35.29 | -4 |
| | | Cody Collis | | Overall | 1000m | (0:14.80) | (0:11.15) | (0:11.35) | (0:11.54) | (0:11.59) | (0:12.16) | | | |
| 12 | 13 | LAGO DI BRAIES | 1 | 66.7 | 0:11.10 | 1:12.95 [12] | 0:58.38 [10] | 0:47.28 [10] | 0:35.96 [10] | 0:24.17 [11] | 0:12.31 [12] | 10.4L | 0:35.96 | -3 |
| | | Jason Taylor | | 1000m | 1000m | (0:14.57) | (0:11.10) | (0:11.32) | (0:11.79) | (0:11.86) | (0:12.31) | | | |

Scratched: What A Sham (#2), Tuscan Belle (#14)

Report Created: Fri 10 March 2023 16:49 GMT+10 (Note: Timing is based on position data)

- [] Ranking at each section and finish
- -:--- No data available at this section

NA No data available

SCN Saddle cloth number DNF Did not finish

T Did not treak

DNT Did not track



Page 2/14

| Horse/Jockey Name | Aureus Angel |
|--------------------------------|-----------------|
| Final Rank | 1 |
| Fastest Section Time (Section) | 0:10.96 (1000m) |
| Top Speed [km/h] (Section) | 67.3 (1000m) |
| Race State | Finished |

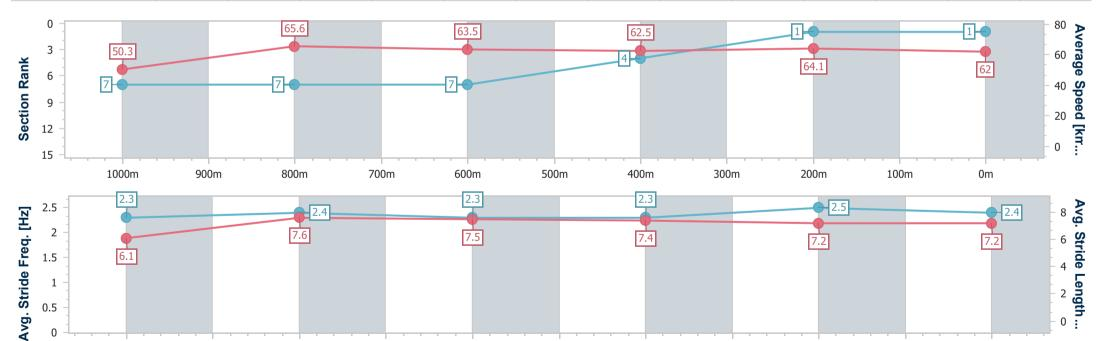




10 March 2023 - 15:28 Track Rating: Good 4, Weather: Overcast, Rail Position: +8m Entire

| Section | Overall | 1000m | 800m | 600m | 400m | 200m | | | | |
|------------------------|--------------------------|--------------------------|--------------------------|--------------------------|--------------------------|--------------------------|--|--|--|--|
| Section Times | 1:11.03 [1] (0:14.30) | 0:56.73 [7] (0:10.96) | 0:45.77 [7] (0:11.29) | 0:34.48 [7] (0:11.53) | 0:22.95 [4] (0:11.34) | 0:11.61 [1] (0:11.61) | | | | |
| Average Speed [km/h] | 50.3 | 65.6 | 63.5 | 62.5 | 64.1 | 62.0 | | | | |
| Top Speed [km/h] | 65.5 | 67.3 | 65.3 | 64.8 | 66.0 | 65.2 | | | | |
| Avg. Dist. to Rail [m] | 4.7 | 1.2 | 0.9 | 0.5 | 3.0 | 4.1 | | | | |
| Avg. Stride Freq. [Hz] | 2.3 | 2.4 | 2.3 | 2.3 | 2.5 | 2.4 | | | | |
| Avg. Stride Length [m] | 6.1 | 7.6 | 7.5 | 7.4 | 7.2 | 7.2 | | | | |

RACING



500m

400m

300m

200m

data processed by

100m

0m

Page 3/14

Report Created: Fri 10 March 2023 16:49 GMT+10

900m

800m

700m

600m

1000m

[] Ranking at each section and finish

-:--- No data available at this section

NA No data available

| Horse/Jockey Name | Elliez Star |
|--------------------------------|-----------------|
| Final Rank | 2 |
| Fastest Section Time (Section) | 0:10.84 (1000m) |
| Top Speed [km/h] (Section) | 67.5 (1000m) |
| Race State | Finished |

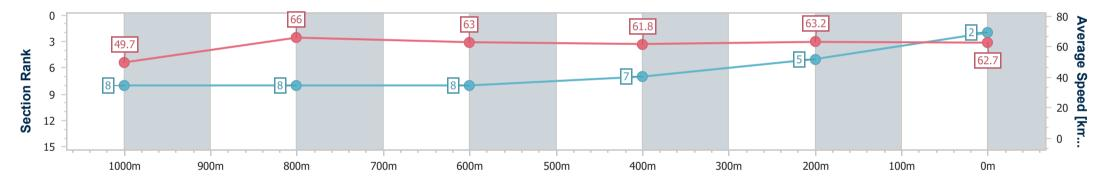


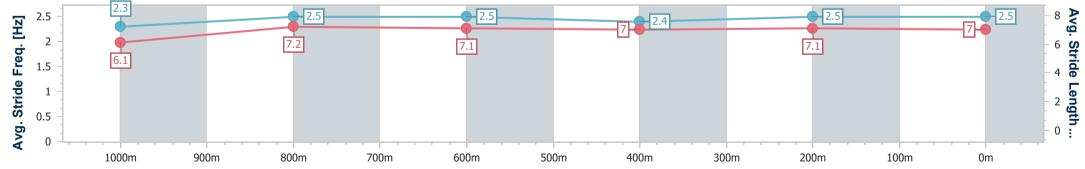


10 March 2023 - 15:28 Track Rating: Good 4, Weather: Overcast, Rail Position: +8m Entire

| Section | Overall | 1000m | 800m | 600m | 400m | 200m | | | | |
|------------------------|--------------------------|--------------------------|--------------------------|--------------------------|--------------------------|--------------------------|--|--|--|--|
| Section Times | 1:11.27 [2] (0:14.52) | 0:56.75 [8] (0:10.84) | 0:45.91 [8] (0:11.33) | 0:34.58 [8] (0:11.64) | 0:22.94 [7] (0:11.46) | 0:11.48 [5] (0:11.48) | | | | |
| Average Speed [km/h] | 49.7 | 66.0 | 63.0 | 61.8 | 63.2 | 62.7 | | | | |
| Top Speed [km/h] | 67.4 | 67.5 | 64.8 | 63.4 | 64.6 | 64.6 | | | | |
| Avg. Dist. to Rail [m] | 4.6 | 2.4 | 2.1 | 0.5 | 2.7 | 5.1 | | | | |
| Avg. Stride Freq. [Hz] | 2.3 | 2.5 | 2.5 | 2.4 | 2.5 | 2.5 | | | | |
| Avg. Stride Length [m] | 6.1 | 7.2 | 7.1 | 7.0 | 7.1 | 7.0 | | | | |

RACING





Report Created: Fri 10 March 2023 16:49 GMT+10

[] Ranking at each section and finish

-:--- No data available at this section

NA No data available



Page 4/14

E

Т

| Ever Bella |
|-----------------|
| 3 |
| 0:10.78 (1000m) |
| 68.8 (Overall) |
| Finished |
| |



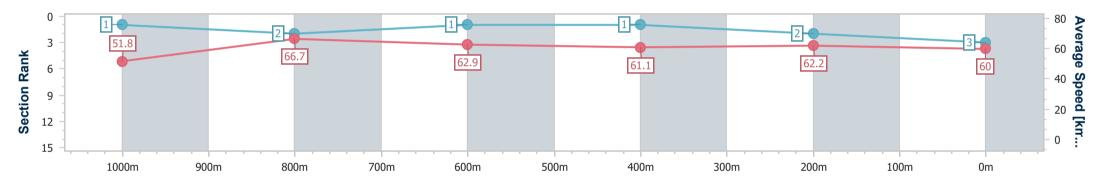
Race 7: GREAT NORTHERN Fillies and Mares Class 1 Handicap - 1200m

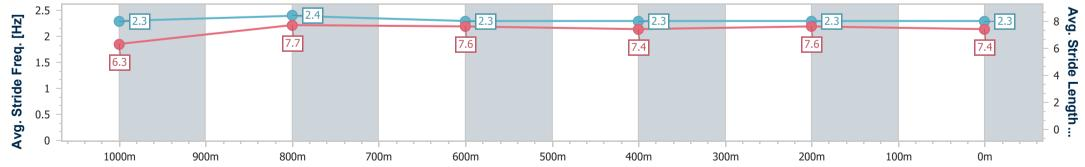


10 March 2023 - 15:28 Track Rating: Good 4, Weather: Overcast, Rail Position: +8m Entire

| Section | Overall | 1000m | 800m | 600m | 400m | 200m | | | | |
|------------------------|--------------------------|--------------------------|--------------------------|--------------------------|--------------------------|--------------------------|--|--|--|--|
| Section Times | 1:11.51 [3] (0:13.90) | 0:57.61 [1] (0:10.78) | 0:46.83 [2] (0:11.44) | 0:35.39 [1] (0:11.79) | 0:23.60 [1] (0:11.61) | 0:11.99 [2] (0:11.99) | | | | |
| Average Speed [km/h] | 51.8 | 66.7 | 62.9 | 61.1 | 62.2 | 60.0 | | | | |
| Top Speed [km/h] | 68.8 | 68.3 | 65.3 | 62.0 | 63.1 | 62.1 | | | | |
| Avg. Dist. to Rail [m] | 3.2 | 0.9 | 0.2 | 0.3 | 1.7 | 2.3 | | | | |
| Avg. Stride Freq. [Hz] | 2.3 | 2.4 | 2.3 | 2.3 | 2.3 | 2.3 | | | | |
| Avg. Stride Length [m] | 6.3 | 7.7 | 7.6 | 7.4 | 7.6 | 7.4 | | | | |

RACING





Report Created: Fri 10 March 2023 16:49 GMT+10

[] Ranking at each section and finish

-:--- No data available at this section

NA No data available



Page 5/14

| Abu Simbel |
|-----------------|
| 4 |
| 0:10.84 (1000m) |
| 68.7 (Overall) |
| Finished |
| |

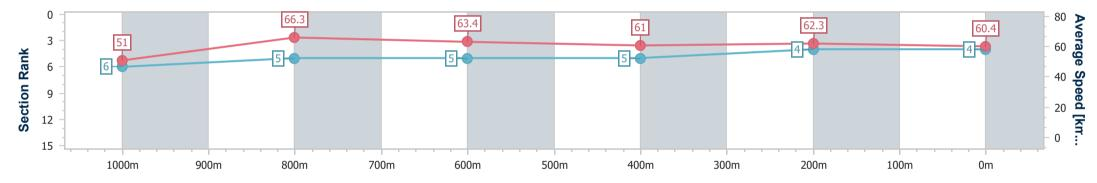


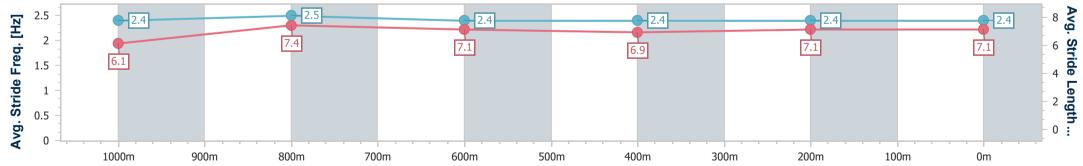


10 March 2023 - 15:28 Track Rating: Good 4, Weather: Overcast, Rail Position: +8m Entire

| Section | Overall | 1000m | 800m | 600m | 400m | 200m | | | | |
|------------------------|--------------------------|--------------------------|--------------------------|--------------------------|--------------------------|--------------------------|--|--|--|--|
| Section Times | 1:11.56 [4] (0:14.12) | 0:57.44 [6] (0:10.84) | 0:46.60 [5] (0:11.37) | 0:35.23 [5] (0:11.77) | 0:23.46 [5] (0:11.54) | 0:11.92 [4] (0:11.92) | | | | |
| Average Speed [km/h] | 51.0 | 66.3 | 63.4 | 61.0 | 62.3 | 60.4 | | | | |
| Top Speed [km/h] | 68.7 | 68.5 | 65.3 | 61.8 | 63.1 | 62.8 | | | | |
| Avg. Dist. to Rail [m] | 3.0 | 0.5 | 0.1 | 0.2 | 0.4 | 2.0 | | | | |
| Avg. Stride Freq. [Hz] | 2.4 | 2.5 | 2.4 | 2.4 | 2.4 | 2.4 | | | | |
| Avg. Stride Length [m] | 6.1 | 7.4 | 7.1 | 6.9 | 7.1 | 7.1 | | | | |

RACING





Report Created: Fri 10 March 2023 16:49 GMT+10

[] Ranking at each section and finish

-:--- No data available at this section

NA No data available



Page 6/14

| Big Impact |
|-----------------|
| 5 |
| 0:10.81 (1000m) |
| 68.3 (1000m) |
| Finished |
| |

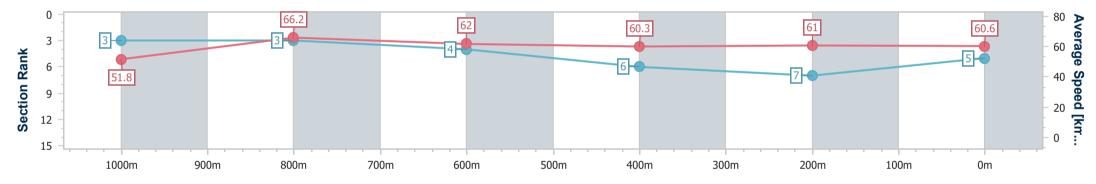


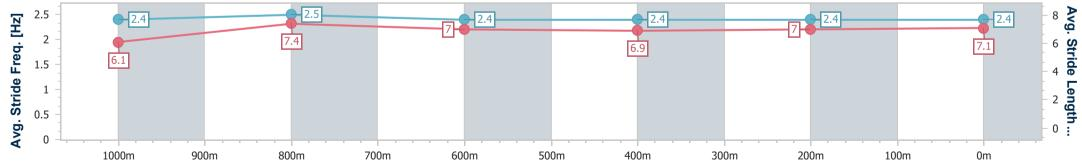


10 March 2023 - 15:28 Track Rating: Good 4, Weather: Overcast, Rail Position: +8m Entire

| Section | Overall | 1000m | 800m | 600m | 400m | 200m | | | | |
|------------------------|--------------------------|--------------------------|--------------------------|--------------------------|--------------------------|--------------------------|--|--|--|--|
| Section Times | 1:11.78 [5] (0:13.91) | 0:57.87 [3] (0:10.81) | 0:47.06 [3] (0:11.55) | 0:35.51 [4] (0:11.91) | 0:23.60 [6] (0:11.73) | 0:11.87 [7] (0:11.87) | | | | |
| Average Speed [km/h] | 51.8 | 66.2 | 62.0 | 60.3 | 61.0 | 60.6 | | | | |
| Top Speed [km/h] | 68.1 | 68.3 | 64.5 | 60.8 | 62.0 | 61.6 | | | | |
| Avg. Dist. to Rail [m] | 0.6 | 2.1 | 1.1 | 1.1 | 1.2 | 1.7 | | | | |
| Avg. Stride Freq. [Hz] | 2.4 | 2.5 | 2.4 | 2.4 | 2.4 | 2.4 | | | | |
| Avg. Stride Length [m] | 6.1 | 7.4 | 7.0 | 6.9 | 7.0 | 7.1 | | | | |

RACING





Report Created: Fri 10 March 2023 16:49 GMT+10

[] Ranking at each section and finish

-:--- No data available at this section

NA No data available



Page 7/14

| Horse/Jockey Name | Super Art |
|--------------------------------|-----------------|
| Final Rank | 6 |
| Fastest Section Time (Section) | 0:10.80 (1000m) |
| Top Speed [km/h] (Section) | 68.0 (1000m) |
| Race State | Finished |

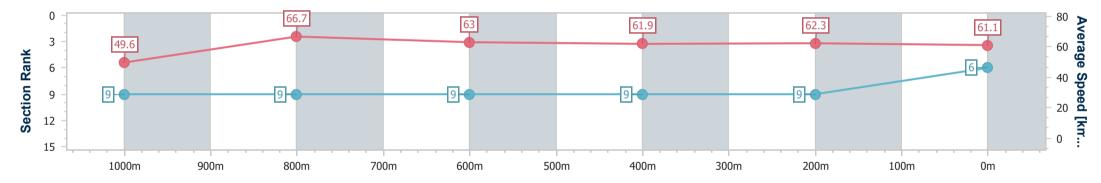


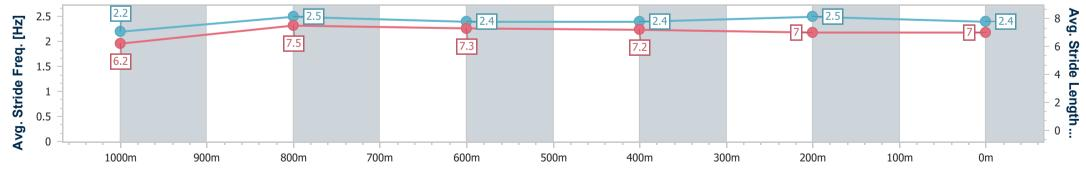


10 March 2023 - 15:28 Track Rating: Good 4, Weather: Overcast, Rail Position: +8m Entire

| Section | Overall | 1000m | 800m | 600m | 400m | 200m | | | | |
|------------------------|--------------------------|--------------------------|--------------------------|--------------------------|--------------------------|--------------------------|--|--|--|--|
| Section Times | 1:11.83 [6] (0:14.53) | 0:57.30 [9] (0:10.80) | 0:46.50 [9] (0:11.43) | 0:35.07 [9] (0:11.66) | 0:23.41 [9] (0:11.63) | 0:11.78 [9] (0:11.78) | | | | |
| Average Speed [km/h] | 49.6 | 66.7 | 63.0 | 61.9 | 62.3 | 61.1 | | | | |
| Top Speed [km/h] | 67.3 | 68.0 | 64.3 | 63.2 | 63.3 | 62.5 | | | | |
| Avg. Dist. to Rail [m] | 6.1 | 0.3 | 0.2 | 0.5 | 2.5 | 4.6 | | | | |
| Avg. Stride Freq. [Hz] | 2.2 | 2.5 | 2.4 | 2.4 | 2.5 | 2.4 | | | | |
| Avg. Stride Length [m] | 6.2 | 7.5 | 7.3 | 7.2 | 7.0 | 7.0 | | | | |

RACING





Report Created: Fri 10 March 2023 16:49 GMT+10

[] Ranking at each section and finish

-:--- No data available at this section

NA No data available



Page 8/14

| Temptress Katie |
|-----------------|
| 7 |
| 0:10.90 (1000m) |
| 67.0 (1000m) |
| Finished |
| |

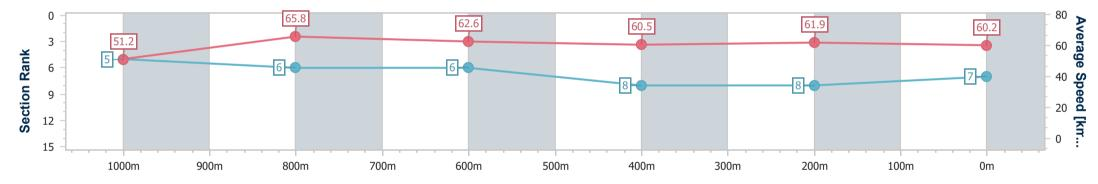


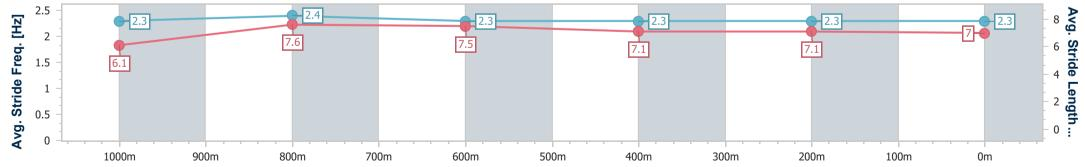


10 March 2023 - 15:28 Track Rating: Good 4, Weather: Overcast, Rail Position: +8m Entire

| Section | Overall | 1000m | 800m | 600m | 400m | 200m | | | | |
|------------------------|--------------------------|--------------------------|--------------------------|--------------------------|--------------------------|--------------------------|--|--|--|--|
| Section Times | 1:11.84 [7] (0:14.07) | 0:57.77 [5] (0:10.90) | 0:46.87 [6] (0:11.46) | 0:35.41 [6] (0:11.85) | 0:23.56 [8] (0:11.60) | 0:11.96 [8] (0:11.96) | | | | |
| Average Speed [km/h] | 51.2 | 65.8 | 62.6 | 60.5 | 61.9 | 60.2 | | | | |
| Top Speed [km/h] | 66.7 | 67.0 | 64.7 | 61.0 | 62.5 | 62.2 | | | | |
| Avg. Dist. to Rail [m] | 0.9 | 1.6 | 1.1 | 0.9 | 1.3 | 0.8 | | | | |
| Avg. Stride Freq. [Hz] | 2.3 | 2.4 | 2.3 | 2.3 | 2.3 | 2.3 | | | | |
| Avg. Stride Length [m] | 6.1 | 7.6 | 7.5 | 7.1 | 7.1 | 7.0 | | | | |

RACING





Report Created: Fri 10 March 2023 16:49 GMT+10

[] Ranking at each section and finish

-:--- No data available at this section

NA No data available



Page 9/14

| Horse/Jockey Name | Goddess Of Peace |
|--------------------------------|------------------|
| Final Rank | 8 |
| Fastest Section Time (Section) | 0:10.65 (1000m) |
| Top Speed [km/h] (Section) | 69.7 (1000m) |
| Race State | Finished |



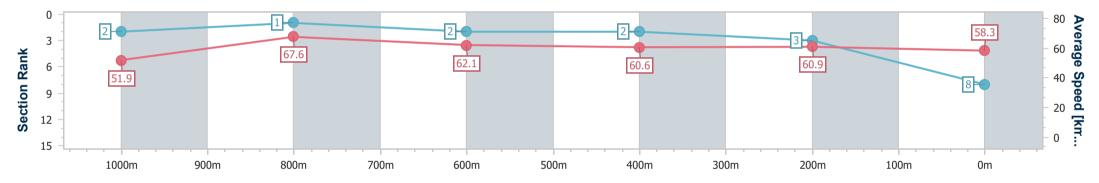
Race 7: GREAT NORTHERN Fillies and Mares Class 1 Handicap - 1200m

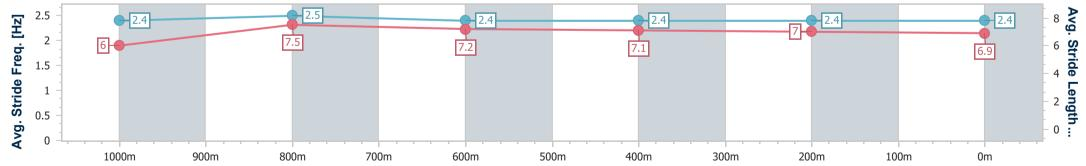


10 March 2023 - 15:28 Track Rating: Good 4, Weather: Overcast, Rail Position: +8m Entire

| Section | Overall | 1000m | 800m | 600m | 400m | 200m | | | | |
|------------------------|--------------------------|--------------------------|--------------------------|--------------------------|--------------------------|--------------------------|--|--|--|--|
| Section Times | 1:11.96 [8] (0:13.88) | 0:58.08 [2] (0:10.65) | 0:47.43 [1] (0:11.55) | 0:35.88 [2] (0:11.80) | 0:24.08 [2] (0:11.74) | 0:12.34 [3] (0:12.34) | | | | |
| Average Speed [km/h] | 51.9 | 67.6 | 62.1 | 60.6 | 60.9 | 58.3 | | | | |
| Top Speed [km/h] | 69.6 | 69.7 | 64.6 | 61.7 | 61.9 | 61.9 | | | | |
| Avg. Dist. to Rail [m] | 2.4 | 0.3 | 0.9 | 1.7 | 1.5 | 0.6 | | | | |
| Avg. Stride Freq. [Hz] | 2.4 | 2.5 | 2.4 | 2.4 | 2.4 | 2.4 | | | | |
| Avg. Stride Length [m] | 6.0 | 7.5 | 7.2 | 7.1 | 7.0 | 6.9 | | | | |

RACING





Report Created: Fri 10 March 2023 16:49 GMT+10

[] Ranking at each section and finish

No data available at this section -0----

No data available NA



Page 10/14

| Habeebati |
|-----------------|
| 9 |
| 0:10.88 (1000m) |
| 67.2 (1000m) |
| Finished |
| |

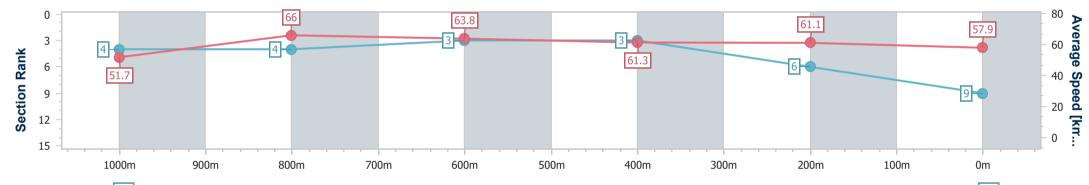


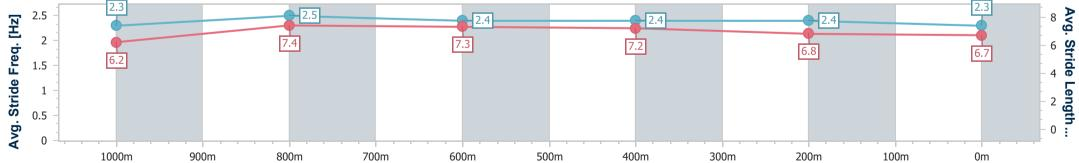


10 March 2023 - 15:28 Track Rating: Good 4, Weather: Overcast, Rail Position: +8m Entire

| Section | Overall | 1000m | 800m | 600m | 400m | 200m | | | | |
|------------------------|--------------------------|--------------------------|--------------------------|--------------------------|--------------------------|--------------------------|--|--|--|--|
| Section Times | 1:12.13 [9] (0:13.96) | 0:58.17 [4] (0:10.88) | 0:47.29 [4] (0:11.30) | 0:35.99 [3] (0:11.77) | 0:24.22 [3] (0:11.81) | 0:12.41 [6] (0:12.41) | | | | |
| Average Speed [km/h] | 51.7 | 66.0 | 63.8 | 61.3 | 61.1 | 57.9 | | | | |
| Top Speed [km/h] | 66.8 | 67.2 | 65.1 | 62.0 | 62.4 | 60.3 | | | | |
| Avg. Dist. to Rail [m] | 4.4 | 0.3 | 0.2 | 0.4 | 1.2 | 2.5 | | | | |
| Avg. Stride Freq. [Hz] | 2.3 | 2.5 | 2.4 | 2.4 | 2.4 | 2.3 | | | | |
| Avg. Stride Length [m] | 6.2 | 7.4 | 7.3 | 7.2 | 6.8 | 6.7 | | | | |

RACING





Report Created: Fri 10 March 2023 16:49 GMT+10

[] Ranking at each section and finish

-:--- No data available at this section

NA No data available



Page 11/14

| Horse/Jockey Name | Reel Wild |
|--------------------------------|-----------------|
| Final Rank | 10 |
| Fastest Section Time (Section) | 0:11.01 (1000m) |
| Top Speed [km/h] (Section) | 66.6 (800m) |
| Race State | Finished |



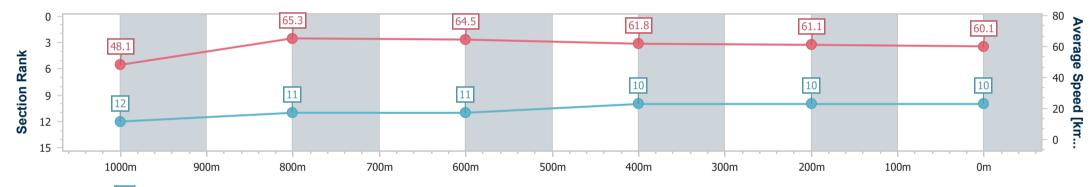
Race 7: GREAT NORTHERN Fillies and Mares Class 1 Handicap - 1200m

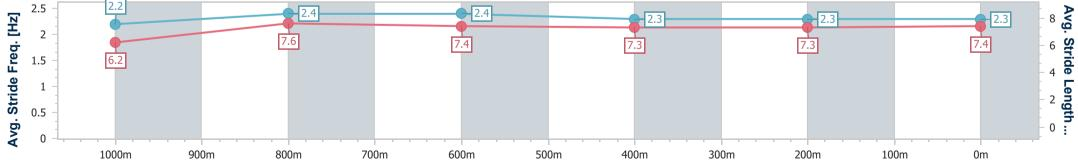


10 March 2023 - 15:28 Track Rating: Good 4, Weather: Overcast, Rail Position: +8m Entire

| Section | Overall | 1000m | 800m | 600m | 400m | 200m | | | | |
|------------------------|---------------------------|---------------------------|---------------------------|---------------------------|---------------------------|---------------------------|--|--|--|--|
| Section Times | 1:12.53 [10] (0:14.96) | 0:57.57 [12] (0:11.01) | 0:46.56 [11] (0:11.15) | 0:35.41 [11] (0:11.63) | 0:23.78 [10] (0:11.79) | 0:11.99 [10] (0:11.99) | | | | |
| Average Speed [km/h] | 48.1 | 65.3 | 64.5 | 61.8 | 61.1 | 60.1 | | | | |
| Top Speed [km/h] | 64.6 | 66.2 | 66.6 | 62.9 | 63.0 | 61.7 | | | | |
| Avg. Dist. to Rail [m] | 5.3 | 0.8 | 0.3 | 0.5 | 1.3 | 3.0 | | | | |
| Avg. Stride Freq. [Hz] | 2.2 | 2.4 | 2.4 | 2.3 | 2.3 | 2.3 | | | | |
| Avg. Stride Length [m] | 6.2 | 7.6 | 7.4 | 7.3 | 7.3 | 7.4 | | | | |

RACING





Report Created: Fri 10 March 2023 16:49 GMT+10

[] Ranking at each section and finish

No data available at this section -0----

No data available NA



Page 12/14

| lorse/Jockey Name | Nasha |
|--------------------------------|-----------------|
| Final Rank | 11 |
| Fastest Section Time (Section) | 0:11.15 (1000m) |
| 「op Speed [km/h] (Section) | 65.3 (Overall) |
| Race State | Finished |

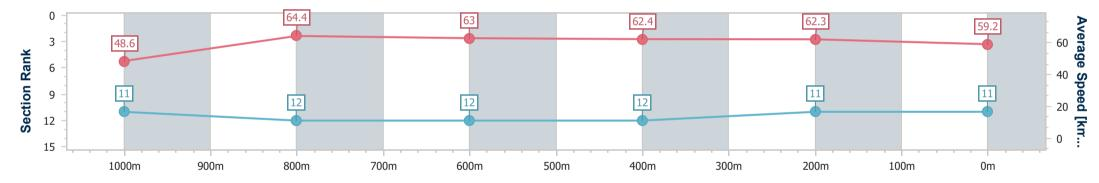


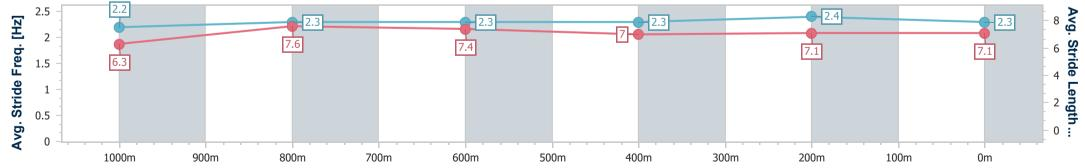


10 March 2023 - 15:28 Track Rating: Good 4, Weather: Overcast, Rail Position: +8m Entire

| Section | Overall | 1000m | 800m | 600m | 400m | 200m | | | | |
|------------------------|---------------------------|---------------------------|---------------------------|---------------------------|---------------------------|---------------------------|--|--|--|--|
| Section Times | 1:12.59 [11] (0:14.80) | 0:57.79 [11] (0:11.15) | 0:46.64 [12] (0:11.35) | 0:35.29 [12] (0:11.54) | 0:23.75 [12] (0:11.59) | 0:12.16 [11] (0:12.16) | | | | |
| Average Speed [km/h] | 48.6 | 64.4 | 63.0 | 62.4 | 62.3 | 59.2 | | | | |
| Top Speed [km/h] | 65.3 | 65.3 | 64.2 | 63.5 | 63.5 | 61.5 | | | | |
| Avg. Dist. to Rail [m] | 2.4 | 1.7 | 1.8 | 0.4 | 1.5 | 3.7 | | | | |
| Avg. Stride Freq. [Hz] | 2.2 | 2.3 | 2.3 | 2.3 | 2.4 | 2.3 | | | | |
| Avg. Stride Length [m] | 6.3 | 7.6 | 7.4 | 7.0 | 7.1 | 7.1 | | | | |

RACING





Report Created: Fri 10 March 2023 16:49 GMT+10

[] Ranking at each section and finish

-:--- No data available at this section

NA No data available



Page 13/14

Т

| Lago Di Braies |
|-----------------|
| 12 |
| 0:11.10 (1000m) |
| 66.7 (1000m) |
| Finished |
| |



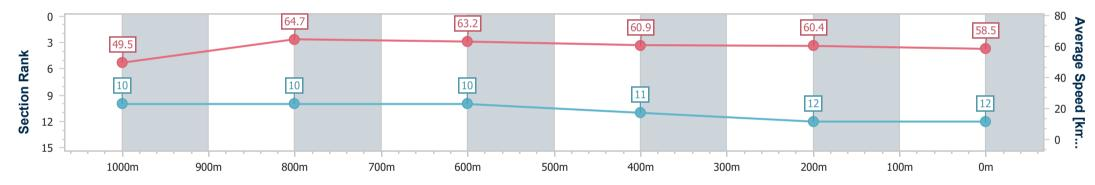
Race 7: GREAT NORTHERN Fillies and Mares Class 1 Handicap - 1200m

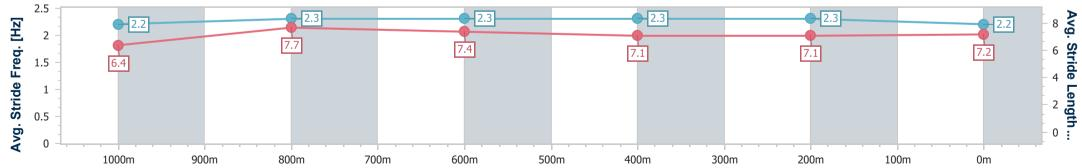


10 March 2023 - 15:28 Track Rating: Good 4, Weather: Overcast, Rail Position: +8m Entire

| Section | Overall | 1000m | 800m | 600m | 400m | 200m | | | | |
|------------------------|---------------------------|---------------------------|---------------------------|---------------------------|---------------------------|---------------------------|--|--|--|--|
| Section Times | 1:12.95 [12] (0:14.57) | 0:58.38 [10] (0:11.10) | 0:47.28 [10] (0:11.32) | 0:35.96 [10] (0:11.79) | 0:24.17 [11] (0:11.86) | 0:12.31 [12] (0:12.31) | | | | |
| Average Speed [km/h] | 49.5 | 64.7 | 63.2 | 60.9 | 60.4 | 58.5 | | | | |
| Top Speed [km/h] | 66.3 | 66.7 | 64.6 | 61.7 | 61.1 | 60.8 | | | | |
| Avg. Dist. to Rail [m] | 0.6 | 1.3 | 0.9 | 1.0 | 1.0 | 0.4 | | | | |
| Avg. Stride Freq. [Hz] | 2.2 | 2.3 | 2.3 | 2.3 | 2.3 | 2.2 | | | | |
| Avg. Stride Length [m] | 6.4 | 7.7 | 7.4 | 7.1 | 7.1 | 7.2 | | | | |

RACING





Report Created: Fri 10 March 2023 16:49 GMT+10

[] Ranking at each section and finish

-:--- No data available at this section

NA No data available



Page 14/14