



#### Track Rating: Good 4, Weather: Fine, Rail Position: + 9.5m Entire Course.

| Section<br>Field | on<br>Times | 3                           |         |                            |                    | Overall<br>1:37.52<br>(0:13.28) | 1400m<br>1:24.24<br>(0:11.37) | 1200m<br>1:12.87<br>(0:11.97) | 1000m<br>1:00.90<br>(0:12.51) | 800m<br>0:48.39<br>(0:12.37) | 600m<br>0:36.02<br>(0:11.89) | 400m<br>0:24.13<br>(0:11.89) | Last 600m<br>0:00.00 |                           |
|------------------|-------------|-----------------------------|---------|----------------------------|--------------------|---------------------------------|-------------------------------|-------------------------------|-------------------------------|------------------------------|------------------------------|------------------------------|----------------------|---------------------------|
| Rank             | TAE         | B Horse/Jockey              | Barrier | Top Speed<br>[km/h]        | Fastest<br>Section |                                 |                               |                               |                               |                              |                              |                              |                      | Distance<br>Travelled [m] |
| 1                | 11          | COMPASS ROSE                | 5       | 66.1                       | 0:11.26            | 1:37.52 [1]                     | 1:23.74 [7]                   | 1:12.42 [7]                   | 1:00.42 [8]                   | 0:47.75 [7]                  | 0:35.28 [6]                  | 0:23.38 [7]                  | 0:35.28              |                           |
|                  |             | Angela Jones                |         | 1400m                      | 400m               | (0:13.78)                       | (0:11.32)                     | (0:12.00)                     | (0:12.67)                     | (0:12.47)                    | (0:11.90)                    | (0:11.26)                    |                      |                           |
| 2                | 8           | WISE LEGEND                 | 2       | 69.5                       | 0:11.30            | 1:37.65 [2]                     | 1:24.11 [3]                   | 1:12.81 [4]                   | 1:00.89 [5]                   | 0:48.27 [4]                  | 0:35.79 [5]                  | 0:23.98 [3]                  | 0:35.79              | -4                        |
|                  |             | Ben Thompson                |         | Overall                    | 1400m              | (0:13.54)                       | (0:11.30)                     | (0:11.92)                     | (0:12.62)                     | (0:12.48)                    | (0:11.81)                    | (0:11.69)                    |                      |                           |
| 3                | 15          | ROCK WAR                    | 1       | 66.2                       | 0:11.34            | 1:37.82 [3]                     | 1:23.88 [8]                   | 1:12.46 [8]                   | 1:00.50 [9]                   | 0:47.92 [8]                  | 0:35.36 [8]                  | 0:23.52 [8]                  | 0:35.36              | -4                        |
|                  |             | Damien Thornton             |         | Overall                    | 400m               | (0:13.94)                       | (0:11.42)                     | (0:11.96)                     | (0:12.58)                     | (0:12.56)                    | (0:11.84)                    | (0:11.34)                    |                      |                           |
| 4                | 1           | AMERICAN JAZZ<br>Brodie Loy | 6       | Data was no<br>tracked for |                    | -(,                             | -(,                           | -),                           | -(,                           | -:                           | -(,                          | -(,                          | -:                   | ,-                        |
| 5                | 14          | PSYCHIC ROSE                | 7       | 65.5                       | 0:11.30            | 1:38.04 [5]                     | 1:23.88 [11]                  | 1:12.52 [11]                  | 1:00.50 [10]                  | 0:47.92 [10]                 | 0:35.41 [10]                 | 0:23.57 [10]                 | 0:35.41              | -3                        |
|                  |             | Samantha Collett            |         | Overall                    | 400m               | (0:14.16)                       | (0:11.36)                     | (0:12.02)                     | (0:12.58)                     | (0:12.51)                    | (0:11.84)                    | (0:11.30)                    |                      |                           |
| 6                | 6           | SADDLES                     | 13      | 64.6                       | 0:11.43            | 1:38.25 [6]                     | 1:24.32 [10]                  | 1:12.74 [10]                  | 1:00.66 [11]                  | 0:48.23 [9]                  | 0:35.74 [9]                  | 0:23.82 [9]                  | 0:35.74              | +2                        |
|                  |             | Elione Chaves               |         | 1400m                      | 400m               | (0:13.93)                       | (0:11.58)                     | (0:12.08)                     | (0:12.43)                     | (0:12.49)                    | (0:11.92)                    | (0:11.43)                    |                      |                           |
| 7                | 12          | DOMINIQUE                   | 4       | 66.5                       | 0:11.32            | 1:38.27 [7]                     | 1:24.52 [5]                   | 1:13.20 [6]                   | 1:01.20 [7]                   | 0:48.56 [6]                  | 0:35.98 [7]                  | 0:24.17 [6]                  | 0:35.98              | -4                        |
|                  |             | Cejay Graham                |         | Overall                    | 1400m              | (0:13.75)                       | (0:11.32)                     | (0:12.00)                     | (0:12.64)                     | (0:12.58)                    | (0:11.81)                    | (0:11.65)                    |                      |                           |
| 8                | 7           | SIR CARTER                  | 15      | 70.5                       | 0:11.37            | 1:38.40 [8]                     | 1:25.12 [1]                   | 1:13.75 [1]                   | 1:01.78 [3]                   | 0:49.17 [2]                  | 0:36.84 [2]                  | 0:24.97 [2]                  | 0:36.84              | -5                        |
|                  |             | Adin Thompson               |         | Overall                    | 1400m              | (0:13.28)                       | (0:11.37)                     | (0:11.97)                     | (0:12.61)                     | (0:12.33)                    | (0:11.87)                    | (0:12.06)                    |                      |                           |
| 9                | 13          | DRAGON SONG                 | 14      | 67.6                       | 0:11.27            | 1:38.63 [9]                     | 1:25.19 [2]                   | 1:13.92 [2]                   | 1:02.01 [2]                   | 0:49.50 [1]                  | 0:37.13 [1]                  | 0:25.24 [1]                  | 0:37.13              | -2                        |
|                  |             | Anthony Allen               |         | 1400m                      | 1400m              | (0:13.44)                       | (0:11.27)                     | (0:11.91)                     | (0:12.51)                     | (0:12.37)                    | (0:11.89)                    | (0:11.89)                    |                      |                           |
| 10               | 3           | GOLDEN HONOUR               | 3       | 67.3                       | 0:11.28            | 1:39.15 [10]                    | 1:25.60 [4]                   | 1:14.32 [3]                   | 1:02.41 [4]                   | 0:49.83 [3]                  | 0:37.37 [3]                  | 0:25.39 [4]                  | 0:37.37              | +0                        |
|                  |             | James Orman                 |         | Overall                    | 1400m              | (0:13.55)                       | (0:11.28)                     | (0:11.91)                     | (0:12.58)                     | (0:12.46)                    | (0:11.98)                    | (0:12.02)                    |                      |                           |

Scratched: Better Class (#2), King Cornelius (#4), Artura (#9), Chica Linda (#10)

Report Created: Wed 15 March 2023 13:53 GMT+1 (Note: Timing is based on position data)

- [] Ranking at each section and finish
- -:--- No data available at this section

NA No data available

SCN Saddle cloth number

DNF Did not finish

**DNT** Did not track



Page 1/15





#### Track Rating: Good 4, Weather: Fine, Rail Position: + 9.5m Entire Course.

| Secti<br>Field |      | es              |         |                     |                    | Overall<br>1:37.52<br>(0:13.28) | 1400m<br>1:24.24<br>(0:11.37) | 1200m<br>1:12.87<br>(0:11.97) | 1000m<br>1:00.90<br>(0:12.51) | 800m<br>0:48.39<br>(0:12.37) | 600m<br>0:36.02<br>(0:11.89) | 400m<br>0:24.13<br>(0:11.89) | Last 600m<br>0:00.00 |                           |
|----------------|------|-----------------|---------|---------------------|--------------------|---------------------------------|-------------------------------|-------------------------------|-------------------------------|------------------------------|------------------------------|------------------------------|----------------------|---------------------------|
| Rank           | K TA | AB Horse/Jockey | Barrier | Top Speed<br>[km/h] | Fastest<br>Section |                                 |                               |                               |                               |                              |                              |                              |                      | Distance<br>Travelled [m] |
| 11             | 5    | 5 MONEY MAN     | 10      | 66.7                | 0:11.29            | 1:39.48 [11]                    | 1:25.73 [6]                   | 1:14.44 [5]                   | 1:02.54 [6]                   | 0:49.99 [5]                  | 0:37.60 [4]                  | 0:25.56 [5]                  | 0:37.60              | +1                        |
|                |      | Justin Huxtable |         | 1400m               | 1400m              | (0:13.75)                       | (0:11.29)                     | (0:11.90)                     | (0:12.55)                     | (0:12.39)                    | (0:12.04)                    | (0:12.03)                    |                      |                           |

Scratched: Better Class (#2), King Cornelius (#4), Artura (#9), Chica Linda (#10)

Report Created: Wed 15 March 2023 13:53 GMT+1 (Note: Timing is based on position data)

- [] Ranking at each section and finish
- -:--- No data available at this section

NA No data available

SCN Saddle cloth number DNF Did not finish

NF Did not linish

**DNT** Did not track



Page 2/15





#### Track Rating: Good 4, Weather: Fine, Rail Position: + 9.5m Entire Course.

| Sectio<br>Field |     | s                           |         |                            |                    | 200m<br>0:12.24<br>(0:12.24) |         |  | Last 600m<br>0:00.00 |                           |
|-----------------|-----|-----------------------------|---------|----------------------------|--------------------|------------------------------|---------|--|----------------------|---------------------------|
| Rank            | TAE | 3 Horse/Jockey              | Barrier | Top Speed<br>[km/h]        | Fastest<br>Section | Margin                       | Margin  |  |                      | Distance<br>Travelled [m] |
| 1               | 11  | COMPASS ROSE                | 5       | 66.1                       | 0:11.26            | 0:12.12 [2]                  | 1:37.52 |  | 0:35.28              |                           |
|                 |     | Angela Jones                |         | 1400m                      | 400m               | (0:12.12)                    |         |  |                      |                           |
| 2               | 8   | WISE LEGEND                 | 2       | 69.5                       | 0:11.30            | 0:12.29 [3]                  | 0.78L   |  | 0:35.79              | -4                        |
|                 |     | Ben Thompson                |         | Overall                    | 1400m              | (0:12.29)                    |         |  |                      |                           |
| 3               | 15  | ROCK WAR                    | 1       | 66.2                       | 0:11.34            | 0:12.18 [5]                  | 1.79L   |  | 0:35.36              | -4                        |
|                 |     | Damien Thornton             |         | Overall                    | 400m               | (0:12.18)                    |         |  |                      |                           |
| 4               | 1   | AMERICAN JAZZ<br>Brodie Loy | 6       | Data was no<br>tracked for |                    | -),                          | 2.49L   |  | -:                   | ,-                        |
| 5               | 14  | PSYCHIC ROSE                | 7       | 65.5                       | 0:11.30            | 0:12.27 [8]                  | 3.07L   |  | 0:35.41              | -3                        |
|                 |     | Samantha Collett            |         | Overall                    | 400m               | (0:12.27)                    |         |  |                      |                           |
| 6               | 6   | SADDLES                     | 13      | 64.6                       | 0:11.43            | 0:12.39 [9]                  | 4.29L   |  | 0:35.74              | +2                        |
|                 |     | Elione Chaves               |         | 1400m                      | 400m               | (0:12.39)                    |         |  |                      |                           |
| 7               | 12  | DOMINIQUE                   | 4       | 66.5                       | 0:11.32            | 0:12.52 [6]                  | 4.42L   |  | 0:35.98              | -4                        |
|                 |     | Cejay Graham                |         | Overall                    | 1400m              | (0:12.52)                    |         |  |                      |                           |
| 8               | 7   | SIR CARTER                  | 15      | 70.5                       | 0:11.37            | 0:12.91 [4]                  | 5.16L   |  | 0:36.84              | -5                        |
|                 |     | Adin Thompson               |         | Overall                    | 1400m              | (0:12.91)                    |         |  |                      |                           |
| 9               | 13  | DRAGON SONG                 | 14      | 67.6                       | 0:11.27            | 0:13.35 [1]                  | 6.52L   |  | 0:37.13              | -2                        |
|                 |     | Anthony Allen               |         | 1400m                      | 1400m              | (0:13.35)                    |         |  |                      |                           |
| 10              | 3   | GOLDEN HONOUR               | 3       | 67.3                       | 0:11.28            | 0:13.37 [7]                  | 9.61L   |  | 0:37.37              | +0                        |
|                 |     | James Orman                 |         | Overall                    | 1400m              | (0:13.37)                    |         |  |                      |                           |

Scratched: Better Class (#2), King Cornelius (#4), Artura (#9), Chica Linda (#10)

Report Created: Wed 15 March 2023 13:53 GMT+1 (Note: Timing is based on position data)

- [] Ranking at each section and finish
- -:--- No data available at this section

NA No data available

SCNSaddle cloth numberDNFDid not finish

**DNT** Did not track



Page 3/15





### Track Rating: Good 4, Weather: Fine, Rail Position: + 9.5m Entire Course.

| Section<br>Field |    | es              |         |                       |                    | 200m<br>0:12.24<br>(0:12.24) |        | Last 600m<br>0:00.00 |                           |
|------------------|----|-----------------|---------|-----------------------|--------------------|------------------------------|--------|----------------------|---------------------------|
| Rank             | T/ | AB Horse/Jockey | Barrier | · Top Speed<br>[km/h] | Fastest<br>Section |                              | Margin |                      | Distance<br>Travelled [m] |
| 11               | ę  | 5 MONEY MAN     | 10      | 66.7                  | 0:11.29            | 0:13.53 [10]                 | 11.55L | 0:37.60              | +1                        |
|                  |    | Justin Huxtable |         | 1400m                 | 1400m              | (0:13.53)                    |        |                      |                           |

Scratched: Better Class (#2), King Cornelius (#4), Artura (#9), Chica Linda (#10)

Report Created: Wed 15 March 2023 13:53 GMT+1 (Note: Timing is based on position data)

- [] Ranking at each section and finish
- -:--- No data available at this section

NA No data available

SCN Saddle cloth number DNF Did not finish

T Did not innisi

**DNT** Did not track



Page 4/15

| Horse/Jockey Name              | Compass Rose   |
|--------------------------------|----------------|
| Final Rank                     | 1              |
| Fastest Section Time (Section) | 0:11.26 (400m) |
| Top Speed [km/h] (Section)     | 66.1 (1400m)   |
| Race State                     | Finished       |

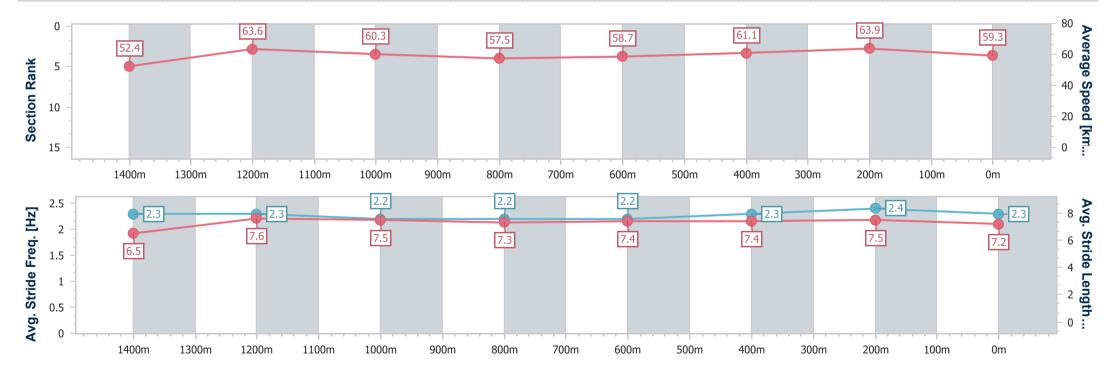


Race 3: STRADBROKE SEASON ON SALE NOW QTIS Three-Year-Old Maiden Plate - 1600m 15 March 2023 - 13:39



Track Rating: Good 4, Weather: Fine, Rail Position: + 9.5m Entire RACING CLUB Course.

| Section                | Overall                  | 1400m                    | 1200m                    | 1000m                    | 800m                     | 600m                     | 400m                     | 200m                     |  |  |  |
|------------------------|--------------------------|--------------------------|--------------------------|--------------------------|--------------------------|--------------------------|--------------------------|--------------------------|--|--|--|
| Section Times          | 1:37.52 [1]<br>(0:13.78) | 1:23.74 [7]<br>(0:11.32) | 1:12.42 [7]<br>(0:12.00) | 1:00.42 [8]<br>(0:12.67) | 0:47.75 [7]<br>(0:12.47) | 0:35.28 [6]<br>(0:11.90) | 0:23.38 [7]<br>(0:11.26) | 0:12.12 [2]<br>(0:12.12) |  |  |  |
| Average Speed [km/h]   | 52.4                     | 63.6                     | 60.3                     | 57.5                     | 58.7                     | 61.1                     | 63.9                     | 59.3                     |  |  |  |
| Top Speed [km/h]       | 66.1                     | 66.1                     | 63.1                     | 58.5                     | 60.2                     | 63.5                     | 65.3                     | 62.1                     |  |  |  |
| Avg. Dist. to Rail [m] | 4.9                      | 1.0                      | 1.8                      | 3.1                      | 3.4                      | 1.8                      | 4.8                      | 5.2                      |  |  |  |
| Avg. Stride Freq. [Hz] | 2.3                      | 2.3                      | 2.2                      | 2.2                      | 2.2                      | 2.3                      | 2.4                      | 2.3                      |  |  |  |
| Avg. Stride Length [m] | 6.5                      | 7.6                      | 7.5                      | 7.3                      | 7.4                      | 7.4                      | 7.5                      | 7.2                      |  |  |  |



Report Created: Wed 15 March 2023 13:53 GMT+10

[] Ranking at each section and finish

-:--- No data available at this section

NA No data available



Page 5/15

| Horse/Jockey Name              | Wise Legend     |
|--------------------------------|-----------------|
| Final Rank                     | 2               |
| Fastest Section Time (Section) | 0:11.30 (1400m) |
| Top Speed [km/h] (Section)     | 69.5 (Overall)  |
| Race State                     | Finished        |



Eagle Farm QLD Professional

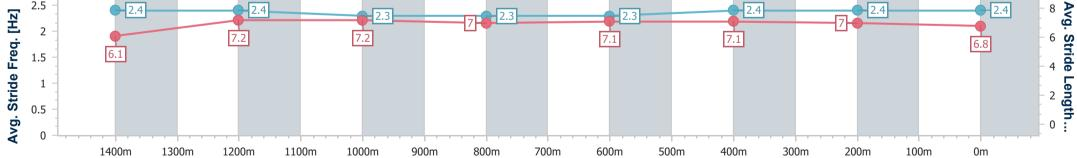
Race 3: STRADBROKE SEASON ON SALE NOW QTIS Three-Year-Old Maiden Plate - 1600m 15 March 2023 - 13:39



RACING CLUB Track Rating: Good 4, Weather: Fine, Rail Position: + 9.5m Entire Course.

| Section                | Overall                  | 1400m                    | 1200m                    | 1000m                    | 800m                     | 600m                     | 400m                     | 200m                     |  |  |  |
|------------------------|--------------------------|--------------------------|--------------------------|--------------------------|--------------------------|--------------------------|--------------------------|--------------------------|--|--|--|
| Section Times          | 1:37.65 [2]<br>(0:13.54) | 1:24.11 [3]<br>(0:11.30) | 1:12.81 [4]<br>(0:11.92) | 1:00.89 [5]<br>(0:12.62) | 0:48.27 [4]<br>(0:12.48) | 0:35.79 [5]<br>(0:11.81) | 0:23.98 [3]<br>(0:11.69) | 0:12.29 [3]<br>(0:12.29) |  |  |  |
| Average Speed [km/h]   | 53.2                     | 63.8                     | 60.5                     | 57.7                     | 58.1                     | 61.1                     | 61.7                     | 58.5                     |  |  |  |
| Top Speed [km/h]       | 69.5                     | 67.5                     | 62.1                     | 58.0                     | 60.1                     | 62.1                     | 63.1                     | 60.9                     |  |  |  |
| Avg. Dist. to Rail [m] | 2.7                      | 0.7                      | 1.5                      | 2.1                      | 1.6                      | 0.7                      | 1.2                      | 2.0                      |  |  |  |
| Avg. Stride Freq. [Hz] | 2.4                      | 2.4                      | 2.3                      | 2.3                      | 2.3                      | 2.4                      | 2.4                      | 2.4                      |  |  |  |
| Avg. Stride Length [m] | 6.1                      | 7.2                      | 7.2                      | 7.0                      | 7.1                      | 7.1                      | 7.0                      | 6.8                      |  |  |  |





Report Created: Wed 15 March 2023 13:53 GMT+10

[] Ranking at each section and finish

No data available at this section  $\{a_i^*\}_{i=1,\dots,n-1}$ 

NA No data available



Page 6/15

| Horse/Jockey Name              | Rock War       |
|--------------------------------|----------------|
| Final Rank                     | 3              |
| Fastest Section Time (Section) | 0:11.34 (400m) |
| Top Speed [km/h] (Section)     | 66.2 (Overall) |
| Race State                     | Finished       |



Eagle Farm QLD Professional

Race 3: STRADBROKE SEASON ON SALE NOW QTIS Three-Year-Old Maiden Plate - 1600m 15 March 2023 - 13:39

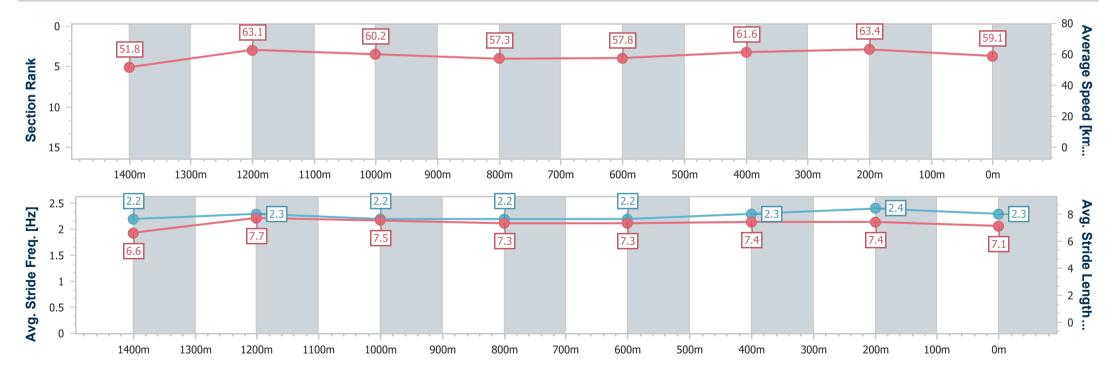
data processed by



Page 7/15

RACING CLUB Track Rating: Good 4, Weather: Fine, Rail Position: + 9.5m Entire Course.

| Section                | Overall                  | 1400m                    | 1200m                    | 1000m                    | 800m                     | 600m                     | 400m                     | 200m                     |  |  |  |
|------------------------|--------------------------|--------------------------|--------------------------|--------------------------|--------------------------|--------------------------|--------------------------|--------------------------|--|--|--|
| Section Times          | 1:37.82 [3]<br>(0:13.94) | 1:23.88 [8]<br>(0:11.42) | 1:12.46 [8]<br>(0:11.96) | 1:00.50 [9]<br>(0:12.58) | 0:47.92 [8]<br>(0:12.56) | 0:35.36 [8]<br>(0:11.84) | 0:23.52 [8]<br>(0:11.34) | 0:12.18 [5]<br>(0:12.18) |  |  |  |
| Average Speed [km/h]   | 51.8                     | 63.1                     | 60.2                     | 57.3                     | 57.8                     | 61.6                     | 63.4                     | 59.1                     |  |  |  |
| Top Speed [km/h]       | 66.2                     | 65.6                     | 61.9                     | 59.3                     | 60.2                     | 64.7                     | 64.9                     | 62.4                     |  |  |  |
| Avg. Dist. to Rail [m] | 1.8                      | 0.5                      | 0.7                      | 0.6                      | 1.9                      | 2.9                      | 7.1                      | 7.8                      |  |  |  |
| Avg. Stride Freq. [Hz] | 2.2                      | 2.3                      | 2.2                      | 2.2                      | 2.2                      | 2.3                      | 2.4                      | 2.3                      |  |  |  |
| Avg. Stride Length [m] | 6.6                      | 7.7                      | 7.5                      | 7.3                      | 7.3                      | 7.4                      | 7.4                      | 7.1                      |  |  |  |



Report Created: Wed 15 March 2023 13:53 GMT+10

[] Ranking at each section and finish

No data available at this section  $\{a_i^*\}_{i=1,\dots,n-1}$ 

NA No data available

| Horse/Jockey Name              | Psychic Rose   |
|--------------------------------|----------------|
| Final Rank                     | 5              |
| Fastest Section Time (Section) | 0:11.30 (400m) |
| Top Speed [km/h] (Section)     | 65.5 (Overall) |
| Race State                     | Finished       |



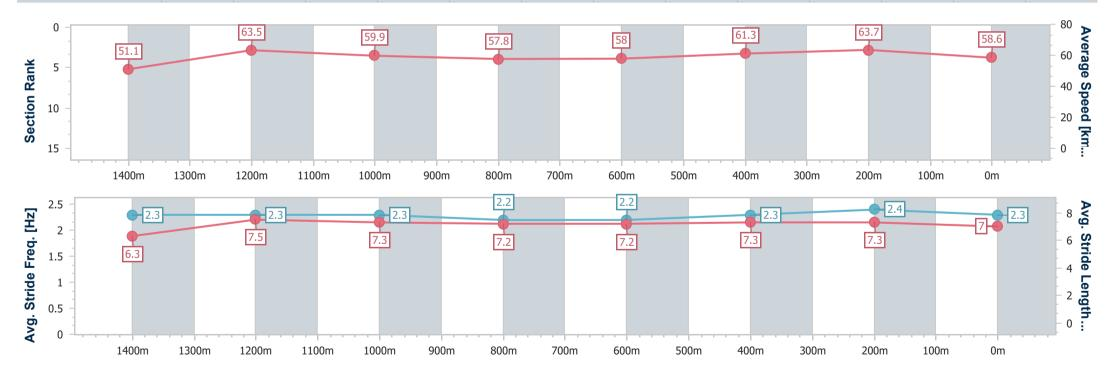
Eagle Farm QLD Professional

Race 3: STRADBROKE SEASON ON SALE NOW QTIS Three-Year-Old Maiden Plate - 1600m 15 March 2023 - 13:39



RACING CLUB Track Rating: Good 4, Weather: Fine, Rail Position: + 9.5m Entire Course.

| Section                | Overall                  | 1400m                     | 1200m                     | 1000m                     | 800m                      | 600m                      | 400m                      | 200m                     |  |  |  |
|------------------------|--------------------------|---------------------------|---------------------------|---------------------------|---------------------------|---------------------------|---------------------------|--------------------------|--|--|--|
| Section Times          | 1:38.04 [5]<br>(0:14.16) | 1:23.88 [11]<br>(0:11.36) | 1:12.52 [11]<br>(0:12.02) | 1:00.50 [10]<br>(0:12.58) | 0:47.92 [10]<br>(0:12.51) | 0:35.41 [10]<br>(0:11.84) | 0:23.57 [10]<br>(0:11.30) | 0:12.27 [8]<br>(0:12.27) |  |  |  |
| Average Speed [km/h]   | 51.1                     | 63.5                      | 59.9                      | 57.8                      | 58.0                      | 61.3                      | 63.7                      | 58.6                     |  |  |  |
| Top Speed [km/h]       | 65.5                     | 65.5                      | 61.8                      | 59.3                      | 59.8                      | 64.6                      | 65.2                      | 60.3                     |  |  |  |
| Avg. Dist. to Rail [m] | 7.1                      | 1.6                       | 1.6                       | 1.9                       | 1.8                       | 1.4                       | 2.9                       | 5.5                      |  |  |  |
| Avg. Stride Freq. [Hz] | 2.3                      | 2.3                       | 2.3                       | 2.2                       | 2.2                       | 2.3                       | 2.4                       | 2.3                      |  |  |  |
| Avg. Stride Length [m] | 6.3                      | 7.5                       | 7.3                       | 7.2                       | 7.2                       | 7.3                       | 7.3                       | 7.0                      |  |  |  |



Report Created: Wed 15 March 2023 13:53 GMT+10

[] Ranking at each section and finish

No data available at this section  $\{a_i^*\}_{i=1,\dots,n-1}$ 

NA No data available



Page 8/15

| Horse/Jockey Name              | Saddles        |
|--------------------------------|----------------|
| Final Rank                     | 6              |
| Fastest Section Time (Section) | 0:11.43 (400m) |
| Top Speed [km/h] (Section)     | 64.6 (1400m)   |
| Race State                     | Finished       |

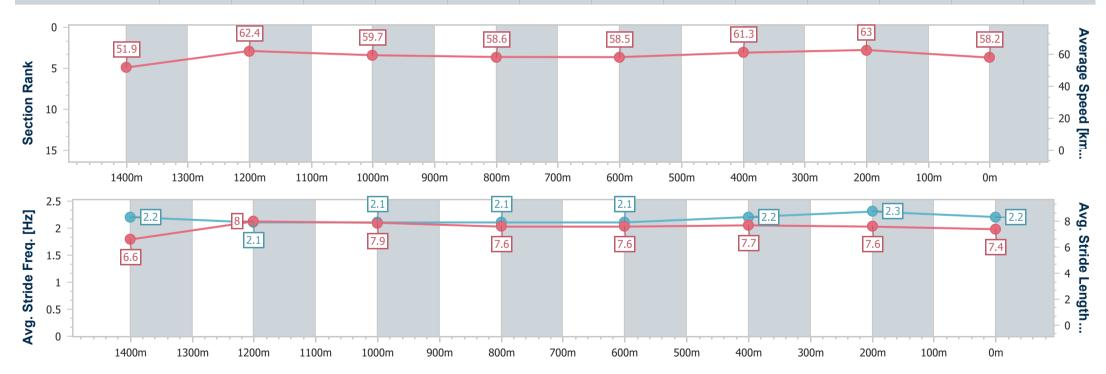


Race 3: STRADBROKE SEASON ON SALE NOW QTIS Three-Year-Old Maiden Plate - 1600m 15 March 2023 - 13:39



Track Rating: Good 4, Weather: Fine, Rail Position: + 9.5m Entire RACING CLUB Course.

| Section                | Overall                  | 1400m                     | 1200m                     | 1000m                     | 800m                     | 600m                     | 400m                     | 200m                     |  |  |  |
|------------------------|--------------------------|---------------------------|---------------------------|---------------------------|--------------------------|--------------------------|--------------------------|--------------------------|--|--|--|
| Section Times          | 1:38.25 [6]<br>(0:13.93) | 1:24.32 [10]<br>(0:11.58) | 1:12.74 [10]<br>(0:12.08) | 1:00.66 [11]<br>(0:12.43) | 0:48.23 [9]<br>(0:12.49) | 0:35.74 [9]<br>(0:11.92) | 0:23.82 [9]<br>(0:11.43) | 0:12.39 [9]<br>(0:12.39) |  |  |  |
| Average Speed [km/h]   | 51.9                     | 62.4                      | 59.7                      | 58.6                      | 58.5                     | 61.3                     | 63.0                     | 58.2                     |  |  |  |
| Top Speed [km/h]       | 64.3                     | 64.6                      | 61.1                      | 60.1                      | 60.6                     | 63.4                     | 63.9                     | 61.0                     |  |  |  |
| Avg. Dist. to Rail [m] | 9.1                      | 3.1                       | 2.1                       | 2.7                       | 3.3                      | 3.1                      | 6.9                      | 6.8                      |  |  |  |
| Avg. Stride Freq. [Hz] | 2.2                      | 2.1                       | 2.1                       | 2.1                       | 2.1                      | 2.2                      | 2.3                      | 2.2                      |  |  |  |
| Avg. Stride Length [m] | 6.6                      | 8.0                       | 7.9                       | 7.6                       | 7.6                      | 7.7                      | 7.6                      | 7.4                      |  |  |  |



Report Created: Wed 15 March 2023 13:53 GMT+10

[] Ranking at each section and finish

-:--- No data available at this section

NA No data available



Page 9/15

| Horse/Jockey Name              | Dominique       |
|--------------------------------|-----------------|
| Final Rank                     | 7               |
| Fastest Section Time (Section) | 0:11.32 (1400m) |
| Top Speed [km/h] (Section)     | 66.5 (Overall)  |
| Race State                     | Finished        |

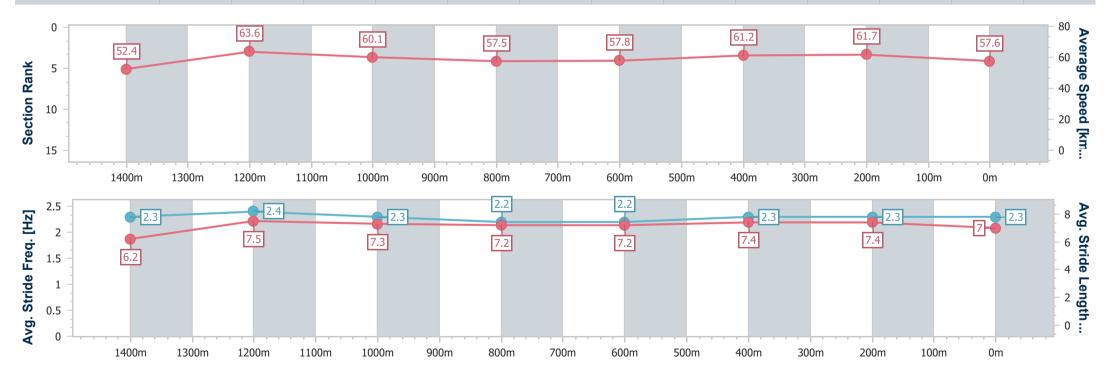


Race 3: STRADBROKE SEASON ON SALE NOW QTIS Three-Year-Old Maiden Plate - 1600m 15 March 2023 - 13:39



Track Rating: Good 4, Weather: Fine, Rail Position: + 9.5m Entire RACING CLUB Course.

| Section                | Overall                  | 1400m                    | 1200m                    | 1000m                    | 800m                     | 600m                     | 400m                     | 200m                     |  |  |
|------------------------|--------------------------|--------------------------|--------------------------|--------------------------|--------------------------|--------------------------|--------------------------|--------------------------|--|--|
| Section Times          | 1:38.27 [7]<br>(0:13.75) | 1:24.52 [5]<br>(0:11.32) | 1:13.20 [6]<br>(0:12.00) | 1:01.20 [7]<br>(0:12.64) | 0:48.56 [6]<br>(0:12.58) | 0:35.98 [7]<br>(0:11.81) | 0:24.17 [6]<br>(0:11.65) | 0:12.52 [6]<br>(0:12.52) |  |  |
| Average Speed [km/h]   | 52.4                     | 63.6                     | 60.1                     | 57.5                     | 57.8                     | 61.2                     | 61.7                     | 57.6                     |  |  |
| Top Speed [km/h]       | 66.5                     | 65.7                     | 62.4                     | 58.5                     | 59.7                     | 62.7                     | 63.1                     | 59.9                     |  |  |
| Avg. Dist. to Rail [m] | 4.3                      | 0.4                      | 0.9                      | 2.1                      | 1.9                      | 1.0                      | 1.2                      | 0.6                      |  |  |
| Avg. Stride Freq. [Hz] | 2.3                      | 2.4                      | 2.3                      | 2.2                      | 2.2                      | 2.3                      | 2.3                      | 2.3                      |  |  |
| Avg. Stride Length [m] | 6.2                      | 7.5                      | 7.3                      | 7.2                      | 7.2                      | 7.4                      | 7.4                      | 7.0                      |  |  |



Report Created: Wed 15 March 2023 13:53 GMT+10

[] Ranking at each section and finish

-:--- No data available at this section

NA No data available



Page 10/15

| Sir Carter      |
|-----------------|
| 8               |
| 0:11.37 (1400m) |
| 70.5 (Overall)  |
| Finished        |
|                 |

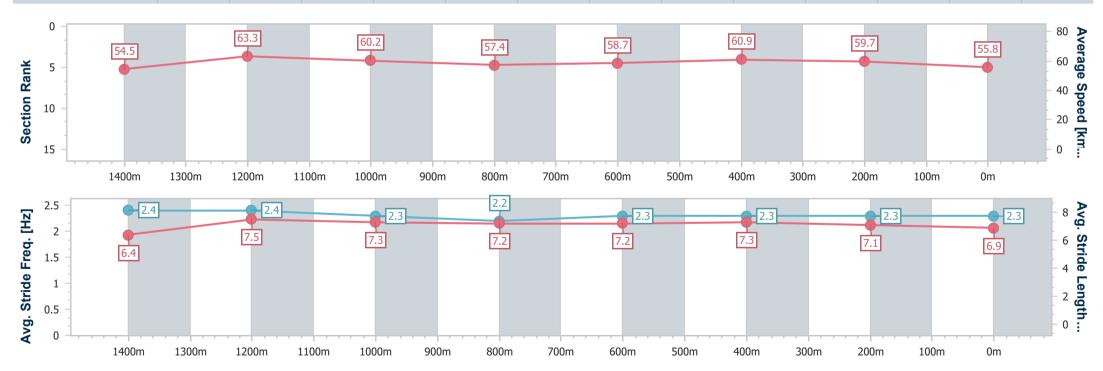


Race 3: STRADBROKE SEASON ON SALE NOW QTIS Three-Year-Old Maiden Plate - 1600m 15 March 2023 - 13:39



Track Rating: Good 4, Weather: Fine, Rail Position: + 9.5m Entire RACING CLUB Course.

| Section                | Overall                  | 1400m                    | 1200m                    | 1000m                    | 800m                     | 600m                     | 400m                     | 200m                     |  |  |  |
|------------------------|--------------------------|--------------------------|--------------------------|--------------------------|--------------------------|--------------------------|--------------------------|--------------------------|--|--|--|
| Section Times          | 1:38.40 [8]<br>(0:13.28) | 1:25.12 [1]<br>(0:11.37) | 1:13.75 [1]<br>(0:11.97) | 1:01.78 [3]<br>(0:12.61) | 0:49.17 [2]<br>(0:12.33) | 0:36.84 [2]<br>(0:11.87) | 0:24.97 [2]<br>(0:12.06) | 0:12.91 [4]<br>(0:12.91) |  |  |  |
| Average Speed [km/h]   | 54.5                     | 63.3                     | 60.2                     | 57.4                     | 58.7                     | 60.9                     | 59.7                     | 55.8                     |  |  |  |
| Top Speed [km/h]       | 70.5                     | 67.4                     | 61.3                     | 58.4                     | 60.4                     | 61.2                     | 61.3                     | 58.5                     |  |  |  |
| Avg. Dist. to Rail [m] | 8.4                      | 0.7                      | 0.6                      | 1.2                      | 1.1                      | 0.9                      | 2.7                      | 3.7                      |  |  |  |
| Avg. Stride Freq. [Hz] | 2.4                      | 2.4                      | 2.3                      | 2.2                      | 2.3                      | 2.3                      | 2.3                      | 2.3                      |  |  |  |
| Avg. Stride Length [m] | 6.4                      | 7.5                      | 7.3                      | 7.2                      | 7.2                      | 7.3                      | 7.1                      | 6.9                      |  |  |  |



Report Created: Wed 15 March 2023 13:53 GMT+10

[] Ranking at each section and finish

-:--- No data available at this section

NA No data available



Page 11/15

| Horse/Jockey Name              | Dragon Song     |
|--------------------------------|-----------------|
| Final Rank                     | 9               |
| Fastest Section Time (Section) | 0:11.27 (1400m) |
| Top Speed [km/h] (Section)     | 67.6 (1400m)    |
| Race State                     | Finished        |

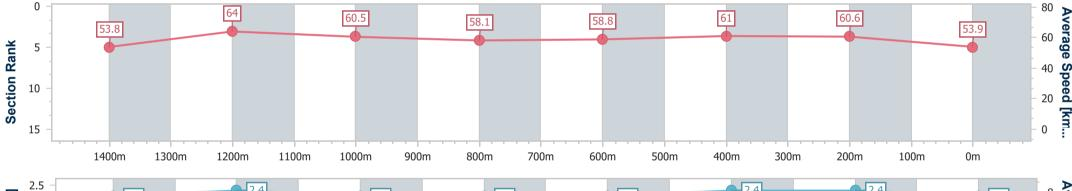


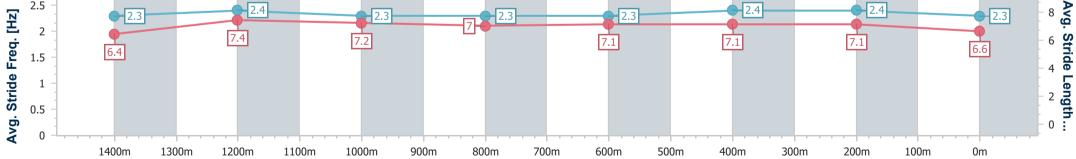
Race 3: STRADBROKE SEASON ON SALE NOW QTIS Three-Year-Old Maiden Plate - 1600m 15 March 2023 - 13:39



Track Rating: Good 4, Weather: Fine, Rail Position: + 9.5m Entire RACING CLUB Course.

| Section                | Overall                  | 1400m                    | 1200m                    | 1000m                    | 800m                     | 600m                     | 400m                     | 200m                     |  |  |  |
|------------------------|--------------------------|--------------------------|--------------------------|--------------------------|--------------------------|--------------------------|--------------------------|--------------------------|--|--|--|
| Section Times          | 1:38.63 [9]<br>(0:13.44) | 1:25.19 [2]<br>(0:11.27) | 1:13.92 [2]<br>(0:11.91) | 1:02.01 [2]<br>(0:12.51) | 0:49.50 [1]<br>(0:12.37) | 0:37.13 [1]<br>(0:11.89) | 0:25.24 [1]<br>(0:11.89) | 0:13.35 [1]<br>(0:13.35) |  |  |  |
| Average Speed [km/h]   | 53.8                     | 64.0                     | 60.5                     | 58.1                     | 58.8                     | 61.0                     | 60.6                     | 53.9                     |  |  |  |
| Top Speed [km/h]       | 67.4                     | 67.6                     | 62.3                     | 58.9                     | 61.1                     | 62.4                     | 62.7                     | 58.3                     |  |  |  |
| Avg. Dist. to Rail [m] | 7.8                      | 2.5                      | 1.8                      | 1.8                      | 2.3                      | 1.5                      | 2.8                      | 5.6                      |  |  |  |
| Avg. Stride Freq. [Hz] | 2.3                      | 2.4                      | 2.3                      | 2.3                      | 2.3                      | 2.4                      | 2.4                      | 2.3                      |  |  |  |
| Avg. Stride Length [m] | 6.4                      | 7.4                      | 7.2                      | 7.0                      | 7.1                      | 7.1                      | 7.1                      | 6.6                      |  |  |  |





Report Created: Wed 15 March 2023 13:53 GMT+10

[] Ranking at each section and finish

-:--- No data available at this section

NA No data available



Page 12/15

| Horse/Jockey Name              | Golden Honour   |
|--------------------------------|-----------------|
| Final Rank                     | 10              |
| Fastest Section Time (Section) | 0:11.28 (1400m) |
| Top Speed [km/h] (Section)     | 67.3 (Overall)  |
| Race State                     | Finished        |



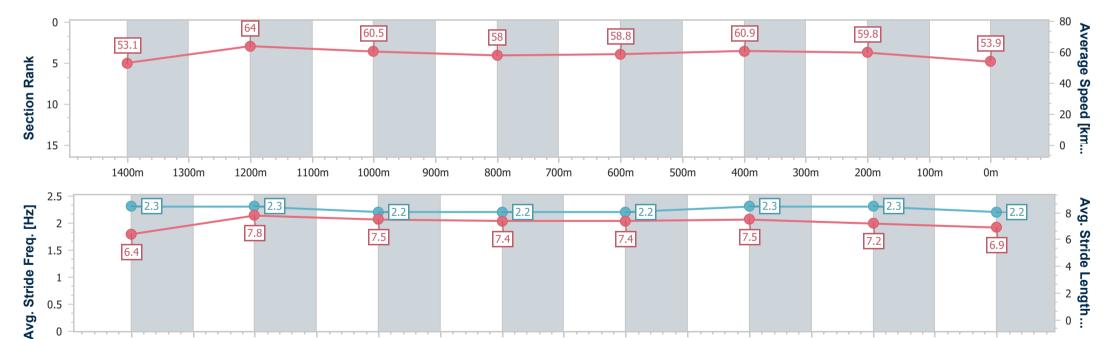
Eagle Farm QLD Professional

Race 3: STRADBROKE SEASON ON SALE NOW QTIS Three-Year-Old Maiden Plate - 1600m 15 March 2023 - 13:39



RACING CLUB Track Rating: Good 4, Weather: Fine, Rail Position: + 9.5m Entire Course.

| Section                | Overall                   | 1400m                    | 1200m                    | 1000m                    | 800m                     | 600m                     | 400m                     | 200m                     |  |   |  |
|------------------------|---------------------------|--------------------------|--------------------------|--------------------------|--------------------------|--------------------------|--------------------------|--------------------------|--|---|--|
| Section Times          | 1:39.15 [10]<br>(0:13.55) | 1:25.60 [4]<br>(0:11.28) | 1:14.32 [3]<br>(0:11.91) | 1:02.41 [4]<br>(0:12.58) | 0:49.83 [3]<br>(0:12.46) | 0:37.37 [3]<br>(0:11.98) | 0:25.39 [4]<br>(0:12.02) | 0:13.37 [7]<br>(0:13.37) |  |   |  |
| Average Speed [km/h]   | 53.1                      | 64.0                     | 60.5                     | 58.0                     | 58.8                     | 60.9                     | 59.8                     | 53.9                     |  |   |  |
| Top Speed [km/h]       | 67.3                      | 66.8                     | 62.0                     | 58.3                     | 59.9                     | 61.2                     | 61.1                     | 59.0                     |  | · |  |
| Avg. Dist. to Rail [m] | 3.8                       | 1.0                      | 1.0                      | 2.7                      | 3.9                      | 2.5                      | 4.3                      | 5.2                      |  |   |  |
| Avg. Stride Freq. [Hz] | 2.3                       | 2.3                      | 2.2                      | 2.2                      | 2.2                      | 2.3                      | 2.3                      | 2.2                      |  |   |  |
| Avg. Stride Length [m] | 6.4                       | 7.8                      | 7.5                      | 7.4                      | 7.4                      | 7.5                      | 7.2                      | 6.9                      |  |   |  |



700m

600m

500m

400m

300m

200m

Report Created: Wed 15 March 2023 13:53 GMT+10

1300m

1200m

1100m

1000m

900m

800m

[] Ranking at each section and finish

No data available at this section  $\{a_i^*\}_{i=1,\dots,n-1}$ 

1400m

NA No data available

0.5

0



0m

Page 13/15

100m

| Horse/Jockey Name              | Money Man       |
|--------------------------------|-----------------|
| Final Rank                     | 11              |
| Fastest Section Time (Section) | 0:11.29 (1400m) |
| Top Speed [km/h] (Section)     | 66.7 (1400m)    |
| Race State                     | Finished        |

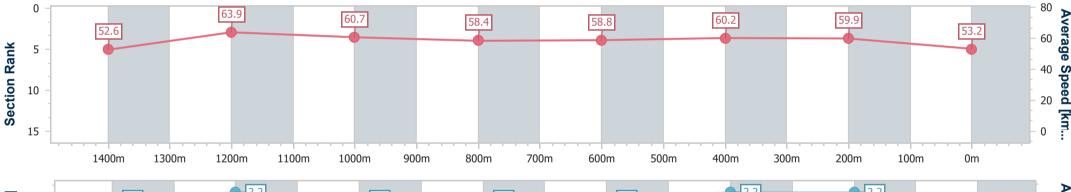


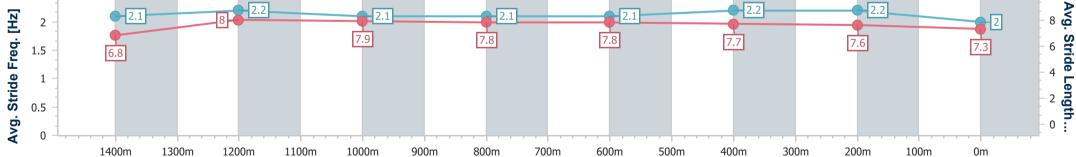
Race 3: STRADBROKE SEASON ON SALE NOW QTIS Three-Year-Old Maiden Plate - 1600m 15 March 2023 - 13:39



Track Rating: Good 4, Weather: Fine, Rail Position: + 9.5m Entire RACING CLUB Course.

| Section                | Overall                   | 1400m                    | 1200m                    | 1000m                    | 800m                     | 600m                     | 400m                     | 200m                      |  |  |  |
|------------------------|---------------------------|--------------------------|--------------------------|--------------------------|--------------------------|--------------------------|--------------------------|---------------------------|--|--|--|
| Section Times          | 1:39.48 [11]<br>(0:13.75) | 1:25.73 [6]<br>(0:11.29) | 1:14.44 [5]<br>(0:11.90) | 1:02.54 [6]<br>(0:12.55) | 0:49.99 [5]<br>(0:12.39) | 0:37.60 [4]<br>(0:12.04) | 0:25.56 [5]<br>(0:12.03) | 0:13.53 [10]<br>(0:13.53) |  |  |  |
| Average Speed [km/h]   | 52.6                      | 63.9                     | 60.7                     | 58.4                     | 58.8                     | 60.2                     | 59.9                     | 53.2                      |  |  |  |
| Top Speed [km/h]       | 66.3                      | 66.7                     | 62.2                     | 59.5                     | 59.6                     | 61.1                     | 61.1                     | 57.0                      |  |  |  |
| Avg. Dist. to Rail [m] | 6.7                       | 3.0                      | 2.9                      | 3.4                      | 3.1                      | 1.6                      | 3.5                      | 5.0                       |  |  |  |
| Avg. Stride Freq. [Hz] | 2.1                       | 2.2                      | 2.1                      | 2.1                      | 2.1                      | 2.2                      | 2.2                      | 2.0                       |  |  |  |
| Avg. Stride Length [m] | 6.8                       | 8.0                      | 7.9                      | 7.8                      | 7.8                      | 7.7                      | 7.6                      | 7.3                       |  |  |  |





Report Created: Wed 15 March 2023 13:53 GMT+10

[] Ranking at each section and finish

-:--- No data available at this section

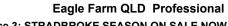
NA No data available



Page 14/15



| Horse/Jockey Name              | American Jazz |
|--------------------------------|---------------|
| Final Rank                     | 4             |
| Fastest Section Time (Section) | -(,           |
| Top Speed [km/h] (Section)     |               |
| Race State                     | DidNotTrack   |



Race 3: STRADBROKE SEASON ON SALE NOW QTIS Three-Year-Old Maiden Plate - 1600m 15 March 2023 - 13:39



Track Rating: Good 4, Weather: Fine, Rail Position: + 9.5m Entire

| Section                | Overall | 1400m | 1200m | 1000m | 800m | 600m | 400m | 200m |  |  |  |
|------------------------|---------|-------|-------|-------|------|------|------|------|--|--|--|
| Section Times          | -:      | -:    | -:    | -:    | -:   | -:   | -;,  | -:   |  |  |  |
|                        |         |       |       |       |      |      |      |      |  |  |  |
| Average Speed [km/h]   |         |       |       |       |      |      |      |      |  |  |  |
| Top Speed [km/h]       | ,-      |       | ,-    | ,-    | ,-   |      |      | ,-   |  |  |  |
| Avg. Dist. to Rail [m] |         | -,-   |       |       |      |      |      |      |  |  |  |
| Avg. Stride Freq. [Hz] | ,-      |       |       | ,-    | ,-   |      |      | ,-   |  |  |  |
| Avg. Stride Length [m] |         |       |       |       |      |      |      |      |  |  |  |

TAB

Report Created: Wed 15 March 2023 13:53 GMT+10

11 Ranking at each section and finish

No data available at this section -0----

No data available NA



Page 15/15