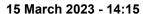


### Race 4: SKY RACING QTIS Three-Year-Old Maiden Plate - 1200m





Track Rating: Good 4, Weather: Fine, Rail Position: + 9.5m Entire Course.

| Section Field |     | 5                   |         |                     |                    | Overall<br>1:11.70<br>(0:13.15) | 1000m<br>0:58.55<br>(0:11.34) | 800m<br>0:47.21<br>(0:11.28) | 600m<br>0:35.93<br>(0:11.56) | 400m<br>0:24.37<br>(0:11.78) | 200m<br>0:12.59<br>(0:12.59) |         | Last 600m<br>0:35.93 |                           |
|---------------|-----|---------------------|---------|---------------------|--------------------|---------------------------------|-------------------------------|------------------------------|------------------------------|------------------------------|------------------------------|---------|----------------------|---------------------------|
| Rank          | TAE | B Horse/Jockey      | Barrier | Top Speed<br>[km/h] | Fastest<br>Section |                                 |                               |                              |                              |                              |                              | Margin  |                      | Distance<br>Travelled [m] |
| 1             | 1   | DAMO DAYZ           | 16      | 65.6                | 0:11.18            | 1:11.70 [1]                     | 0:57.78 [11]                  | 0:46.11 [11]                 | 0:34.59 [12]                 | 0:22.93 [10]                 | 0:11.75 [8]                  | 1:11.70 | 0:34.59              |                           |
|               |     | Ryan Maloney        |         | 400m                | 400m               | (0:13.92)                       | (0:11.67)                     | (0:11.52)                    | (0:11.66)                    | (0:11.18)                    | (0:11.75)                    |         |                      |                           |
| 2             | 9   | PARIS AVENUE        | 13      | 65.6                | 0:11.21            | 1:11.80 [2]                     | 0:57.93 [9]                   | 0:46.31 [10]                 | 0:34.87 [10]                 | 0:23.38 [7]                  | 0:12.17 [4]                  | 0.47L   | 0:34.87              | -5                        |
|               |     | Jaden Lloyd         |         | Overall             | 400m               | (0:13.87)                       | (0:11.62)                     | (0:11.44)                    | (0:11.49)                    | (0:11.21)                    | (0:12.17)                    |         |                      |                           |
| 3             | 12  | WITH INTENT         | 5       | 65.2                | 0:11.37            | 1:11.90 [3]                     | 0:58.47 [3]                   | 0:46.93 [5]                  | 0:35.56 [4]                  | 0:23.97 [5]                  | 0:12.47 [3]                  | 0.84L   | 0:35.56              | -4                        |
|               |     | Ben Thompson        |         | 800m                | 800m               | (0:13.43)                       | (0:11.54)                     | (0:11.37)                    | (0:11.59)                    | (0:11.50)                    | (0:12.47)                    |         |                      |                           |
| 4             | 13  | RUSTIC BOOM         | 4       | 65.5                | 0:11.39            | 1:12.00 [4]                     | 0:58.66 [2]                   | 0:47.20 [2]                  | 0:35.81 [2]                  | 0:24.37 [2]                  | 0:12.81 [1]                  | 1.37L   | 0:35.81              | -10                       |
|               |     | Justin Huxtable     |         | Overall             | 800m               | (0:13.34)                       | (0:11.46)                     | (0:11.39)                    | (0:11.44)                    | (0:11.56)                    | (0:12.81)                    |         |                      |                           |
| 5             | 7   | ALABAMA GOLD        | 8       | 65.7                | 0:11.36            | 1:12.10 [5]                     | 0:58.63 [4]                   | 0:47.15 [6]                  | 0:35.79 [6]                  | 0:24.29 [6]                  | 0:12.70 [5]                  | 2.29L   | 0:35.79              | -4                        |
|               |     | Andrew Spinks       |         | Overall             | 800m               | (0:13.47)                       | (0:11.48)                     | (0:11.36)                    | (0:11.50)                    | (0:11.59)                    | (0:12.70)                    |         |                      |                           |
| 6             | 14  | DYSTOPIAN           | 9       | 67.0                | 0:11.28            | 1:12.20 [6]                     | 0:59.05 [1]                   | 0:47.71 [1]                  | 0:36.43 [1]                  | 0:24.87 [1]                  | 0:13.09 [2]                  | 2.89L   | 0:36.43              | -10                       |
|               |     | James Orman         |         | Overall             | 800m               | (0:13.15)                       | (0:11.34)                     | (0:11.28)                    | (0:11.56)                    | (0:11.78)                    | (0:13.09)                    |         |                      |                           |
| 7             | 4   | SAN LUCIDO          | 6       | 65.6                | 0:11.21            | 1:12.30 [7]                     | 0:58.26 [12]                  | 0:46.74 [12]                 | 0:35.37 [11]                 | 0:23.38 [11]                 | 0:12.17 [10]                 | 3.28L   | 0:35.37              | -7                        |
|               |     | Kyle Wilson-Taylor  |         | 400m                | 400m               | (0:14.04)                       | (0:11.52)                     | (0:11.37)                    | (0:11.99)                    | (0:11.21)                    | (0:12.17)                    |         |                      |                           |
| 8             | 10  | ROAR HIDE           | 2       | 64.8                | 0:11.40            | 1:12.30 [8]                     | 0:58.78 [5]                   | 0:47.38 [4]                  | 0:35.96 [5]                  | 0:24.43 [4]                  | 0:12.73 [6]                  | 3.58L   | 0:35.96              | -5                        |
|               |     | Georgina Cartwright |         | 800m                | 1000m              | (0:13.52)                       | (0:11.40)                     | (0:11.42)                    | (0:11.53)                    | (0:11.70)                    | (0:12.73)                    |         |                      |                           |
| 9             | 11  | STANAGE BAY         | 7       | 65.4                | 0:11.42            | 1:12.40 [9]                     | 0:58.64 [8]                   | 0:47.14 [8]                  | 0:35.72 [7]                  | 0:24.06 [8]                  | 0:12.46 [9]                  | 4.01L   | 0:35.72              | -2                        |
|               |     | Mark Du Plessis     |         | 1000m               | 800m               | (0:13.76)                       | (0:11.50)                     | (0:11.42)                    | (0:11.66)                    | (0:11.60)                    | (0:12.46)                    |         |                      |                           |
| 10            | 6   | WEST CORK           | 11      | 68.3                | 0:11.14            | 1:12.70 [10]                    | 0:59.02 [7]                   | 0:47.88 [3]                  | 0:36.52 [2]                  | 0:24.93 [3]                  | 0:12.99 [7]                  | 5.74L   | 0:36.52              | -5                        |
|               |     | Nathan Evans        |         | 1000m               | 1000m              | (0:13.68)                       | (0:11.14)                     | (0:11.36)                    | (0:11.59)                    | (0:11.94)                    | (0:12.99)                    |         |                      |                           |

Scratched: Never Give Up (#2), Our Drummer (#3), Ciccone (#8), Happy Poppy (#16), Another Dimension (#17), Northern Player (#18)

DNT

Report Created: Wed 15 March 2023 14:30 GMT+1 (Note: Timing is based on position data)

[] Ranking at each section and finish No data available at this section

No data available NA

SCN Saddle cloth number DNF Did not finish Did not track



### Race 4: SKY RACING QTIS Three-Year-Old Maiden Plate - 1200m



15 March 2023 - 14:15

Track Rating: Good 4, Weather: Fine, Rail Position: + 9.5m Entire Course.

| Sec<br>Fiel |    | n<br>imes | 5               |         |                     |                    | Overall<br>1:11.70<br>(0:13.15) | 1000m<br>0:58.55<br>(0:11.34) | 800m<br>0:47.21<br>(0:11.28) | 600m<br>0:35.93<br>(0:11.56) | 400m<br>0:24.37<br>(0:11.78) | 200m<br>0:12.59<br>(0:12.59) |        | Last 600m<br>0:35.93 |                           |
|-------------|----|-----------|-----------------|---------|---------------------|--------------------|---------------------------------|-------------------------------|------------------------------|------------------------------|------------------------------|------------------------------|--------|----------------------|---------------------------|
| Raı         | nk | TAE       | B Horse/Jockey  | Barrier | Top Speed<br>[km/h] | Fastest<br>Section |                                 |                               |                              |                              |                              |                              | Margin |                      | Distance<br>Travelled [m] |
| 11          | ı  | 5         | TYCOON TORQUE   | 3       | 65.6                | 0:11.47            | 1:13.60 [11]                    | 1:00.02 [6]                   | 0:48.39 [7]                  | 0:36.92 [9]                  | 0:25.28 [9]                  | 0:13.36 [11]                 | 11L    | 0:36.92              | -9                        |
|             |    |           | Tiffani Brooker |         | Overall             | 800m               | (0:13.58)                       | (0:11.63)                     | (0:11.47)                    | (0:11.64)                    | (0:11.92)                    | (0:13.36)                    |        |                      |                           |
| 12          | 2  | 15        | HEADLOCK        | 1       | 64.7                | 0:11.40            | 1:23.60 [12]                    | 1:09.69 [10]                  | 0:58.25 [9]                  | 0:46.85 [8]                  | 0:32.90 [12]                 | 0:16.72 [12]                 | 69.56L | 0:46.85              | -18                       |
|             |    |           | Angela Jones    |         | Overall             | 800m               | (0:13.91)                       | (0:11.44)                     | (0:11.40)                    | (0:13.95)                    | (0:16.18)                    | (0:16.72)                    |        |                      |                           |

Scratched: Never Give Up (#2), Our Drummer (#3), Ciccone (#8), Happy Poppy (#16), Another Dimension (#17), Northern Player (#18)





| Horse/Jockey Name              | Damo Dayz      |
|--------------------------------|----------------|
| Final Rank                     | 1              |
| Fastest Section Time (Section) | 0:11.18 (400m) |
| Top Speed [km/h] (Section)     | 65.6 (400m)    |
| Paca Stata                     | Finished       |



#### Race 4: SKY RACING QTIS Three-Year-Old Maiden Plate -1200m



15 March 2023 - 14:15

Track Rating: Good 4, Weather: Fine, Rail Position: + 9.5m Entire

| Section               | Overall                  | 1000m                     | 800m                      | 600m                      | 400m                      | 200m                     |                    |      |      |      |            |                      |
|-----------------------|--------------------------|---------------------------|---------------------------|---------------------------|---------------------------|--------------------------|--------------------|------|------|------|------------|----------------------|
| Section Times         | 1:11.70 [1]<br>(0:13.92) | 0:57.78 [11]<br>(0:11.67) | 0:46.11 [11]<br>(0:11.52) | 0:34.59 [12]<br>(0:11.66) | 0:22.93 [10]<br>(0:11.18) | 0:11.75 [8]<br>(0:11.75) |                    |      | ·    |      |            |                      |
| verage Speed [km/h]   | 52.0                     | 62.6                      | 63.6                      | 63.3                      | 64.4                      | 61.2                     |                    |      |      |      |            |                      |
| Top Speed [km/h]      | 63.7                     | 64.6                      | 65.1                      | 64.7                      | 65.6                      | 63.3                     |                    |      |      |      |            |                      |
| vg. Dist. to Rail [m] | 7.6                      | 3.1                       | 4.0                       | 4.8                       | 7.0                       | 8.0                      |                    |      |      |      |            |                      |
| vg. Stride Freq. [Hz] | 2.4                      | 2.4                       | 2.4                       | 2.4                       | 2.4                       | 2.3                      |                    |      |      |      |            |                      |
| /g. Stride Length [m] | 7.0                      | 7.4                       | 7.5                       | 7.5                       | 7.5                       | 7.3                      |                    |      |      |      |            |                      |
| 5 - 52 10 - 11 11     |                          |                           |                           |                           | 12                        |                          | 10                 |      | 8    |      | 61.2       | - 60<br>- 40<br>- 20 |
| 1000m  2.5  2 -       | 900m                     |                           | 2.4                       | 700m                      | 7.5                       | 500m                     | 400m<br>2.4<br>7.5 | 300m | 200m | 100m | 0m 2.3 7.3 | - 8 d                |

500m

400m

300m

200m

Report Created: Wed 15 March 2023 14:30 GMT+10

900m

800m

700m

600m

Ranking at each section and finish []

No data available at this section -:----

1000m

No data available NA



0m



| Horse/Jockey Name              | Paris Avenue   |
|--------------------------------|----------------|
| Final Rank                     | 2              |
| Fastest Section Time (Section) | 0:11.21 (400m) |
| Top Speed [km/h] (Section)     | 65.6 (Overall) |
| Race State                     | Finished       |



#### Race 4: SKY RACING QTIS Three-Year-Old Maiden Plate -1200m



15 March 2023 - 14:15

Track Rating: Good 4, Weather: Fine, Rail Position: + 9.5m Entire RACING CLUB Course.

BRISBANE

|                             |                          |                          |                           |                           |                          |                          |      |      | Course. |      |      |  |
|-----------------------------|--------------------------|--------------------------|---------------------------|---------------------------|--------------------------|--------------------------|------|------|---------|------|------|--|
| Section                     | Overall                  | 1000m                    | 800m                      | 600m                      | 400m                     | 200m                     |      |      |         |      |      |  |
| Section Times               | 1:11.80 [2]<br>(0:13.87) | 0:57.93 [9]<br>(0:11.62) | 0:46.31 [10]<br>(0:11.44) | 0:34.87 [10]<br>(0:11.49) | 0:23.38 [7]<br>(0:11.21) | 0:12.17 [4]<br>(0:12.17) |      |      |         |      |      |  |
| Average Speed [km/h]        | 52.2                     | 62.9                     | 63.4                      | 63.1                      | 64.2                     | 59.1                     |      |      |         |      |      |  |
| Top Speed [km/h]            | 65.6                     | 64.4                     | 64.6                      | 64.4                      | 65.2                     | 62.2                     |      |      |         |      |      |  |
| Avg. Dist. to Rail [m]      | 5.7                      | 3.2                      | 2.1                       | 1.4                       | 4.8                      | 5.0                      |      |      |         |      |      |  |
| Avg. Stride Freq. [Hz]      | 2.3                      | 2.3                      | 2.2                       | 2.2                       | 2.4                      | 2.3                      |      |      |         |      |      |  |
| Avg. Stride Length [m]      | 7.4                      | 7.7                      | 7.9                       | 7.8                       | 7.6                      | 7.3                      |      |      |         |      |      |  |
| 5 - 52.2                    |                          | 10                       |                           |                           | 10                       |                          | 7    |      | 4       |      | 59.1 | - 60<br>- 40<br>- 20                                     |
| 1000m                       | 900m                     | 800                      | )m :                      | 700m                      | 600m                     | 500m                     | 400m | 300m | 200m    | 100m | 0m   |  |
| 2.5<br>2<br>1.5<br>1<br>0.5 |                          | 7                        | 2.3                       |                           | 2.2                      |                          | 2.2  |      | 7.6     |      | 7.3  | - 8 <b>d</b><br>- 6 - 4 - 6 - 2 <b>d</b><br>- 2 <b>d</b> |

500m

400m

300m

200m



900m

800m

700m

600m

Ranking at each section and finish []

No data available at this section -:----No data available NA

1000m



0m



| Horse/Jockey Name              | With Intent    |
|--------------------------------|----------------|
| Final Rank                     | 3              |
| Fastest Section Time (Section) | 0:11.37 (800m) |
| Top Speed [km/h] (Section)     | 65.2 (800m)    |
| Race State                     | Finished       |



#### Race 4: SKY RACING QTIS Three-Year-Old Maiden Plate -1200m

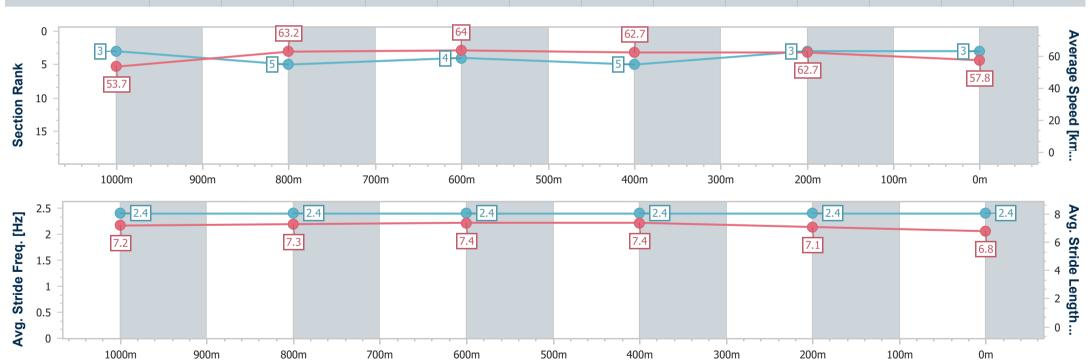


15 March 2023 - 14:15

Track Rating: Good 4, Weather: Fine, Rail Position: + 9.5m Entire Course.

RACING CLUB

| Section                | Overall                  | 1000m                    | 800m                     | 600m                     | 400m                     | 200m                     |  |  |  |
|------------------------|--------------------------|--------------------------|--------------------------|--------------------------|--------------------------|--------------------------|--|--|--|
| Section Times          | 1:11.90 [3]<br>(0:13.43) | 0:58.47 [3]<br>(0:11.54) | 0:46.93 [5]<br>(0:11.37) | 0:35.56 [4]<br>(0:11.59) | 0:23.97 [5]<br>(0:11.50) | 0:12.47 [3]<br>(0:12.47) |  |  |  |
| Average Speed [km/h]   | 53.7                     | 63.2                     | 64.0                     | 62.7                     | 62.7                     | 57.8                     |  |  |  |
| Top Speed [km/h]       | 64.6                     | 64.5                     | 65.2                     | 64.7                     | 64.6                     | 61.3                     |  |  |  |
| Avg. Dist. to Rail [m] | 3.6                      | 2.6                      | 2.1                      | 2.4                      | 2.8                      | 3.1                      |  |  |  |
| Avg. Stride Freq. [Hz] | 2.4                      | 2.4                      | 2.4                      | 2.4                      | 2.4                      | 2.4                      |  |  |  |
| Avg. Stride Length [m] | 7.2                      | 7.3                      | 7.4                      | 7.4                      | 7.1                      | 6.8                      |  |  |  |



Report Created: Wed 15 March 2023 14:30 GMT+10

Ranking at each section and finish []

No data available at this section -0----

No data available NA



0m

Page 5/14



| Horse/Jockey Name              | Rustic Boom    |
|--------------------------------|----------------|
| Final Rank                     | 4              |
| Fastest Section Time (Section) | 0:11.39 (800m) |
| Top Speed [km/h] (Section)     | 65.5 (Overall) |
| Race State                     | Finished       |



# Race 4: SKY RACING QTIS Three-Year-Old Maiden Plate - 1200m

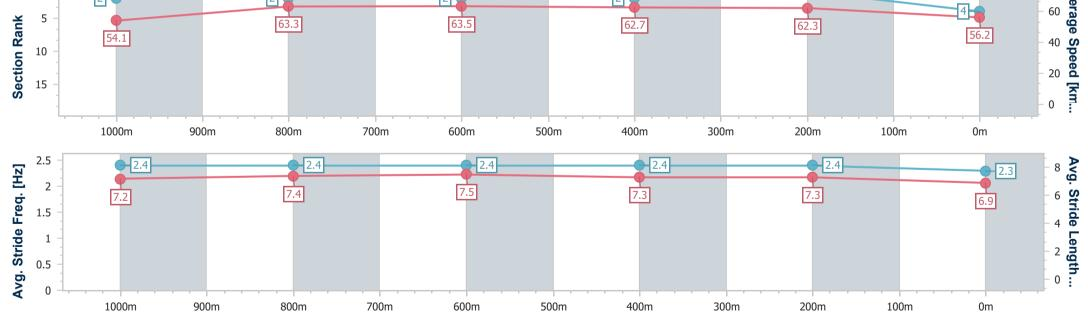


15 March 2023 - 14:15

Track Rating: Good 4, Weather: Fine, Rail Position: + 9.5m Entire Course.

RACING CLUB

| Section                | Overall                  | 1000m                    | 800m                     | 600m                     | 400m                     | 200m                     |  |  |  |  |
|------------------------|--------------------------|--------------------------|--------------------------|--------------------------|--------------------------|--------------------------|--|--|--|--|
| Section Times          | 1:12.00 [4]<br>(0:13.34) | 0:58.66 [2]<br>(0:11.46) | 0:47.20 [2]<br>(0:11.39) | 0:35.81 [2]<br>(0:11.44) | 0:24.37 [2]<br>(0:11.56) | 0:12.81 [1]<br>(0:12.81) |  |  |  |  |
| Average Speed [km/h]   | 54.1                     | 63.3                     | 63.5                     | 62.7                     | 62.3                     | 56.2                     |  |  |  |  |
| Top Speed [km/h]       | 65.5                     | 65.4                     | 64.9                     | 64.3                     | 63.9                     | 61.0                     |  |  |  |  |
| Avg. Dist. to Rail [m] | 1.7                      | 1.6                      | 0.7                      | 0.9                      | 1.0                      | 0.4                      |  |  |  |  |
| Avg. Stride Freq. [Hz] | 2.4                      | 2.4                      | 2.4                      | 2.4                      | 2.4                      | 2.3                      |  |  |  |  |
| Avg. Stride Length [m] | 7.2                      | 7.4                      | 7.5                      | 7.3                      | 7.3                      | 6.9                      |  |  |  |  |



Report Created: Wed 15 March 2023 14:30 GMT+10

[] Ranking at each section and finish

-:--- No data available at this section

NA No data available



Page 6/14



| Horse/Jockey Name              | Alabama Gold   |
|--------------------------------|----------------|
| Final Rank                     | 5              |
| Fastest Section Time (Section) | 0:11.36 (800m) |
| Top Speed [km/h] (Section)     | 65.7 (Overall) |
| Race State                     | Finished       |



#### Race 4: SKY RACING QTIS Three-Year-Old Maiden Plate -1200m

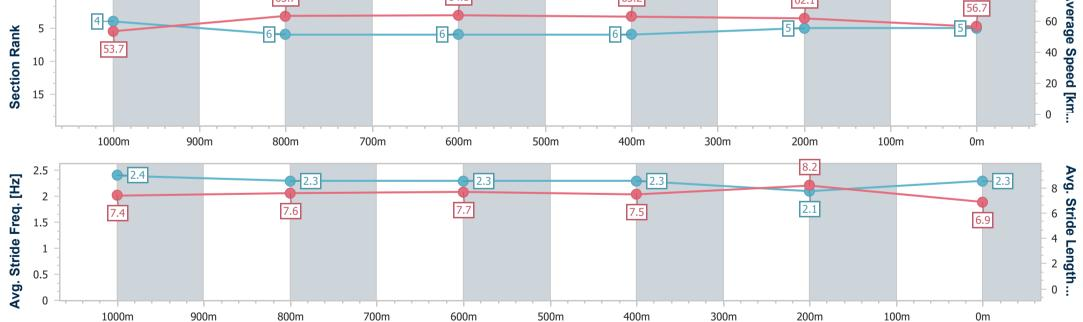


15 March 2023 - 14:15

Track Rating: Good 4, Weather: Fine, Rail Position: + 9.5m Entire Course.

RACING CLUB

| Section                | Overall                  | 1000m                    | 800m                     | 600m                     | 400m                     | 200m                     |  |  |  |
|------------------------|--------------------------|--------------------------|--------------------------|--------------------------|--------------------------|--------------------------|--|--|--|
| Section Times          | 1:12.10 [5]<br>(0:13.47) | 0:58.63 [4]<br>(0:11.48) | 0:47.15 [6]<br>(0:11.36) | 0:35.79 [6]<br>(0:11.50) | 0:24.29 [6]<br>(0:11.59) | 0:12.70 [5]<br>(0:12.70) |  |  |  |
| Average Speed [km/h]   | 53.7                     | 63.7                     | 64.1                     | 63.2                     | 62.1                     | 56.7                     |  |  |  |
| Top Speed [km/h]       | 65.7                     | 65.0                     | 64.6                     | 64.2                     | 63.5                     | 59.5                     |  |  |  |
| Avg. Dist. to Rail [m] | 5.0                      | 3.2                      | 2.3                      | 2.3                      | 4.5                      | 4.5                      |  |  |  |
| Avg. Stride Freq. [Hz] | 2.4                      | 2.3                      | 2.3                      | 2.3                      | 2.1                      | 2.3                      |  |  |  |
| Avg. Stride Length [m] | 7.4                      | 7.6                      | 7.7                      | 7.5                      | 8.2                      | 6.9                      |  |  |  |



500m

400m

300m

200m

Report Created: Wed 15 March 2023 14:30 GMT+10

800m

700m

600m

Ranking at each section and finish []

No data available at this section -:----

No data available NA



0m

Page 7/14



| Horse/Jockey Name              | Dystopian      |
|--------------------------------|----------------|
| Final Rank                     | 6              |
| Fastest Section Time (Section) | 0:11.28 (800m) |
| Top Speed [km/h] (Section)     | 67.0 (Overall) |
| Paca State                     | Finished       |



## Race 4: SKY RACING QTIS Three-Year-Old Maiden Plate - 1200m

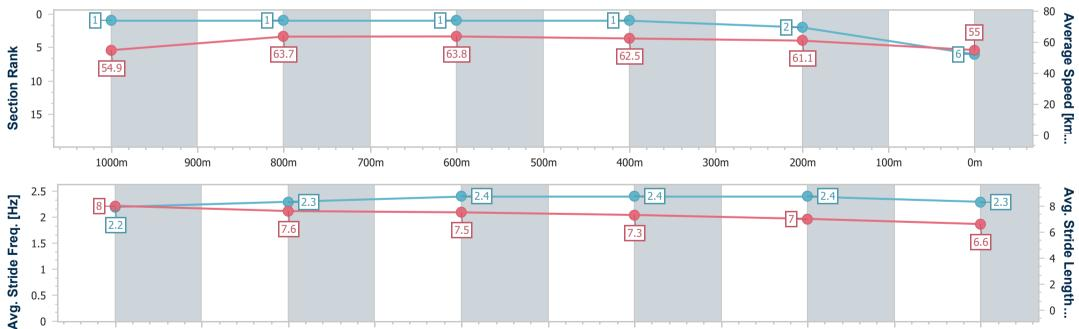


15 March 2023 - 14:15

Track Rating: Good 4, Weather: Fine, Rail Position: + 9.5m Entire Course.

RACING CLUB

| Section                | Overall                  | 1000m                    | 800m                     | 600m                     | 400m                     | 200m                     |  |  |  |  |
|------------------------|--------------------------|--------------------------|--------------------------|--------------------------|--------------------------|--------------------------|--|--|--|--|
| Section Times          | 1:12.20 [6]<br>(0:13.15) | 0:59.05 [1]<br>(0:11.34) | 0:47.71 [1]<br>(0:11.28) | 0:36.43 [1]<br>(0:11.56) | 0:24.87 [1]<br>(0:11.78) | 0:13.09 [2]<br>(0:13.09) |  |  |  |  |
| Average Speed [km/h]   | 54.9                     | 63.7                     | 63.8                     | 62.5                     | 61.1                     | 55.0                     |  |  |  |  |
| Top Speed [km/h]       | 67.0                     | 64.7                     | 65.0                     | 63.7                     | 63.6                     | 59.8                     |  |  |  |  |
| Avg. Dist. to Rail [m] | 5.7                      | 0.5                      | 0.4                      | 0.6                      | 1.6                      | 1.2                      |  |  |  |  |
| Avg. Stride Freq. [Hz] | 2.2                      | 2.3                      | 2.4                      | 2.4                      | 2.4                      | 2.3                      |  |  |  |  |
| Avg. Stride Length [m] | 8.0                      | 7.6                      | 7.5                      | 7.3                      | 7.0                      | 6.6                      |  |  |  |  |



500m

400m

300m

200m

Report Created: Wed 15 March 2023 14:30 GMT+10

900m

800m

700m

600m

[] Ranking at each section and finish

-:--- No data available at this section

1000m

NA No data available



0m

Page 8/14



| Horse/Jockey Name              | San Lucido     |
|--------------------------------|----------------|
| Final Rank                     | 7              |
| Fastest Section Time (Section) | 0:11.21 (400m) |
| Top Speed [km/h] (Section)     | 65.6 (400m)    |
| Race State                     | Finished       |



#### Race 4: SKY RACING QTIS Three-Year-Old Maiden Plate -1200m



15 March 2023 - 14:15

Track Rating: Good 4, Weather: Fine, Rail Position: + 9.5m Entire RACING CLUB Course.

| Section <sup>2</sup>  |            | Overall<br>1:12.30 [7]<br>(0:14.04) | 1000m<br>0:58.26 [12]<br>(0:11.52) | 800m<br>0:46.74 [12]<br>(0:11.37) | 600m<br>0:35.37 [11]<br>(0:11.99) | 400m<br>0:23.38 [11]<br>(0:11.21) | 200m<br>0:12.17 [10]<br>(0:12.17) |      |      |      |      |      |                    |
|---|------------|-------------------------------------|------------------------------------|-----------------------------------|-----------------------------------|-----------------------------------|-----------------------------------|------|------|------|------|------|--------------------|
| Average Spe   | eed [km/h] | 51.4                                | 62.9                               | 63.6                              | 60.7                              | 64.3                              | 59.1                              |      |      |      |      |      |                    |
| Top Speed   | d [km/h]   | 64.2                                | 64.3                               | 65.0                              | 64.1                              | 65.6                              | 62.3                              |      |      |      |      |      |                    |
| Avg. Dist. to   | o Rail [m] | 2.1                                 | 1.2                                | 1.1                               | 2.3                               | 3.2                               | 3.2                               |      |      |      |      |      |                    |
| Avg. Stride I   | Freq. [Hz] | 2.3                                 | 2.3                                | 2.3                               | 2.3                               | 2.4                               | 2.3                               |      |      |      |      |      |                    |
| Avg. Stride L   | Length [m] | 7.2                                 | 7.4                                | 7.5                               | 7.2                               | 7.4                               | 7.1                               |      |      |      |      |      |                    |
| Section Rank  10 - 15 - 15 - 15 - 15 - 15 - 15 - 15 -             | 51.4       |                                     | 12                                 |                                   |                                   | 63.6                              |                                   | 11   |      | 10   |      | 59.1 | Average Speed [km  |
| 2.5   | 1000m      | 900m                                | 800                                | lm :                              | 700m                              | 600m                              | 500m                              | 400m | 300m | 200m | 100m | 0m   | <b>—</b>           |
| Avg. Stride Freq. [Hz]  1.5 - 1 - 1 - 1 - 1 - 1 - 1 - 1 - 1 - 1 - | 7.2        |                                     | 7                                  | 2.3                               |                                   | 7.5                               |                                   | 7.2  |      | 7.4  |      | 7.1  | Avg. Stride Length |

500m

400m

300m

200m

Report Created: Wed 15 March 2023 14:30 GMT+10

900m

800m

700m

600m

Ranking at each section and finish []

No data available at this section -:----

1000m

No data available NA



0m



| Horse/Jockey Name              | Roar Hide       |
|--------------------------------|-----------------|
| Final Rank                     | 8               |
| Fastest Section Time (Section) | 0:11.40 (1000m) |
| Top Speed [km/h] (Section)     | 64.8 (800m)     |
| Race State                     | Finished        |



## Race 4: SKY RACING QTIS Three-Year-Old Maiden Plate - 1200m

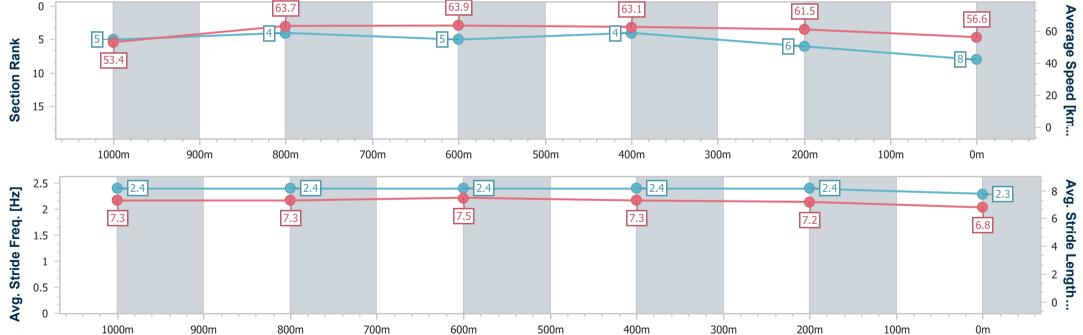


15 March 2023 - 14:15

Track Rating: Good 4, Weather: Fine, Rail Position: + 9.5m Entire Course.

RACING CLUB

| Section                | Overall                  | 1000m                    | 800m                     | 600m                     | 400m                     | 200m                     |  |  |  |
|------------------------|--------------------------|--------------------------|--------------------------|--------------------------|--------------------------|--------------------------|--|--|--|
| Section Times          | 1:12.30 [8]<br>(0:13.52) | 0:58.78 [5]<br>(0:11.40) | 0:47.38 [4]<br>(0:11.42) | 0:35.96 [5]<br>(0:11.53) | 0:24.43 [4]<br>(0:11.70) | 0:12.73 [6]<br>(0:12.73) |  |  |  |
| Average Speed [km/h]   | 53.4                     | 63.7                     | 63.9                     | 63.1                     | 61.5                     | 56.6                     |  |  |  |
| Top Speed [km/h]       | 64.5                     | 64.5                     | 64.8                     | 63.7                     | 62.8                     | 59.2                     |  |  |  |
| Avg. Dist. to Rail [m] | 0.8                      | 2.0                      | 2.7                      | 2.2                      | 2.1                      | 2.0                      |  |  |  |
| Avg. Stride Freq. [Hz] | 2.4                      | 2.4                      | 2.4                      | 2.4                      | 2.4                      | 2.3                      |  |  |  |
| Avg. Stride Length [m] | 7.3                      | 7.3                      | 7.5                      | 7.3                      | 7.2                      | 6.8                      |  |  |  |



Report Created: Wed 15 March 2023 14:30 GMT+10

[] Ranking at each section and finish

-:--- No data available at this section

NA No data available



Page 10/14



| Horse/Jockey Name              | Stanage Bay    |
|--------------------------------|----------------|
| Final Rank                     | 9              |
| Fastest Section Time (Section) | 0:11.42 (800m) |
| Top Speed [km/h] (Section)     | 65.4 (1000m)   |
| Race State                     | Finished       |



400m

300m

200m

### **Eagle Farm QLD Professional**

#### Race 4: SKY RACING QTIS Three-Year-Old Maiden Plate -1200m



15 March 2023 - 14:15

Track Rating: Good 4, Weather: Fine, Rail Position: + 9.5m Entire RACING CLUB Course.

|   |                          |                          |                          |                          |                          |                          |             |      | Course.      |      |        |                    |
|---|--------------------------|--------------------------|--------------------------|--------------------------|--------------------------|--------------------------|-------------|------|--------------|------|--------|--------------------|
| Section   | Overall                  | 1000m                    | 800m                     | 600m                     | 400m                     | 200m                     |             |      |              |      |        |                    |
| Section Times                                     | 1:12.40 [9]<br>(0:13.76) | 0:58.64 [8]<br>(0:11.50) | 0:47.14 [8]<br>(0:11.42) | 0:35.72 [7]<br>(0:11.66) | 0:24.06 [8]<br>(0:11.60) | 0:12.46 [9]<br>(0:12.46) |             |      |              |      |        |                    |
| Average Speed [km/h]                              | 52.5                     | 63.5                     | 64.0                     | 62.7                     | 62.1                     | 57.8                     |             |      |              |      |        |                    |
| Top Speed [km/h]                                  | 64.8                     | 65.4                     | 65.4                     | 63.7                     | 63.4                     | 59.8                     | ·           | '    |              |      |        |                    |
| Avg. Dist. to Rail [m]                            | 3.4                      | 2.9                      | 3.0                      | 3.6                      | 6.4                      | 6.6                      |             |      |              |      |        |                    |
| Avg. Stride Freq. [Hz]                            | 2.3                      | 2.3                      | 2.3                      | 2.3                      | 2.3                      | 2.2                      | '           |      |              |      |        |                    |
| Avg. Stride Length [m]                            | 7.3                      | 7.7                      | 7.7                      | 7.7                      | 7.6                      | 7.3                      |             |      |              |      |        |                    |
| 5 - 5 - 8 - 10 - 15 - 15 - 15 - 15 - 15 - 15 - 15 |                          | 8                        |                          |                          | 7                        |                          | 8           |      | 9            |      | 57.8   | Average Speed [km  |
| 1000m 2.5 2.3 7.3 1.5 0.5 0                       | 900m                     | 7                        | 2.3                      | 700m                     | 600m                     | 500m                     | 400m<br>2.3 | 300m | 200m 2.3 7.6 | 100m | 0m 2.2 | Avg. Stride Length |

500m

Report Created: Wed 15 March 2023 14:30 GMT+10

900m

800m

700m

600m

[] Ranking at each section and finish

No data available at this section -:----

1000m

No data available NA



0m

Page 11/14



| Horse/Jockey Name              | West Cork       |
|--------------------------------|-----------------|
| Final Rank                     | 10              |
| Fastest Section Time (Section) | 0:11.14 (1000m) |
| Top Speed [km/h] (Section)     | 68.3 (1000m)    |
| Race State                     | Finished        |



# Race 4: SKY RACING QTIS Three-Year-Old Maiden Plate - 1200m

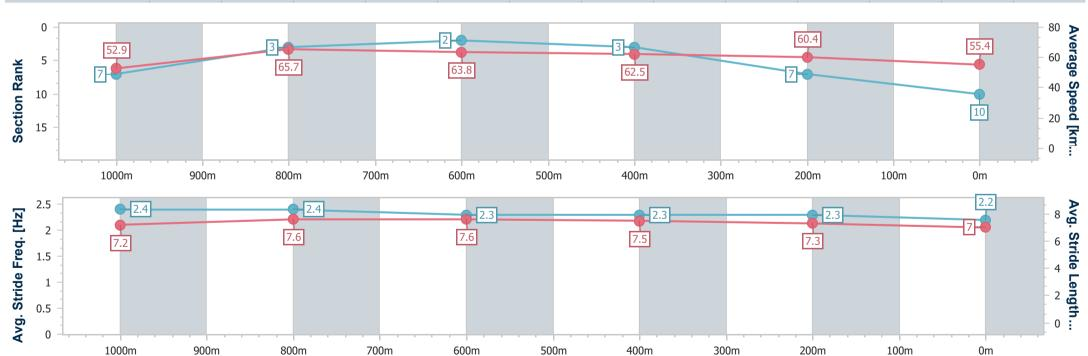


15 March 2023 - 14:15

Track Rating: Good 4, Weather: Fine, Rail Position: + 9.5m Entire Course.

RACING CLUB

| Section                | Overall                   | 1000m                    | 800m                     | 600m                     | 400m                     | 200m                     |  |  |  |
|------------------------|---------------------------|--------------------------|--------------------------|--------------------------|--------------------------|--------------------------|--|--|--|
| Section Times          | 1:12.70 [10]<br>(0:13.68) | 0:59.02 [7]<br>(0:11.14) | 0:47.88 [3]<br>(0:11.36) | 0:36.52 [2]<br>(0:11.59) | 0:24.93 [3]<br>(0:11.94) | 0:12.99 [7]<br>(0:12.99) |  |  |  |
| Average Speed [km/h]   | 52.9                      | 65.7                     | 63.8                     | 62.5                     | 60.4                     | 55.4                     |  |  |  |
| Top Speed [km/h]       | 64.5                      | 68.3                     | 65.6                     | 63.5                     | 63.1                     | 57.4                     |  |  |  |
| Avg. Dist. to Rail [m] | 6.9                       | 3.6                      | 1.4                      | 1.7                      | 3.4                      | 2.9                      |  |  |  |
| Avg. Stride Freq. [Hz] | 2.4                       | 2.4                      | 2.3                      | 2.3                      | 2.3                      | 2.2                      |  |  |  |
| Avg. Stride Length [m] | 7.2                       | 7.6                      | 7.6                      | 7.5                      | 7.3                      | 7.0                      |  |  |  |



Report Created: Wed 15 March 2023 14:30 GMT+10

[] Ranking at each section and finish

-:--- No data available at this section

NA No data available





| Horse/Jockey Name              | Tycoon Torque  |
|--------------------------------|----------------|
| Final Rank                     | 11             |
| Fastest Section Time (Section) | 0:11.47 (800m) |
| Top Speed [km/h] (Section)     | 65.6 (Overall) |
| Race State                     | Finished       |



# Race 4: SKY RACING QTIS Three-Year-Old Maiden Plate - 1200m

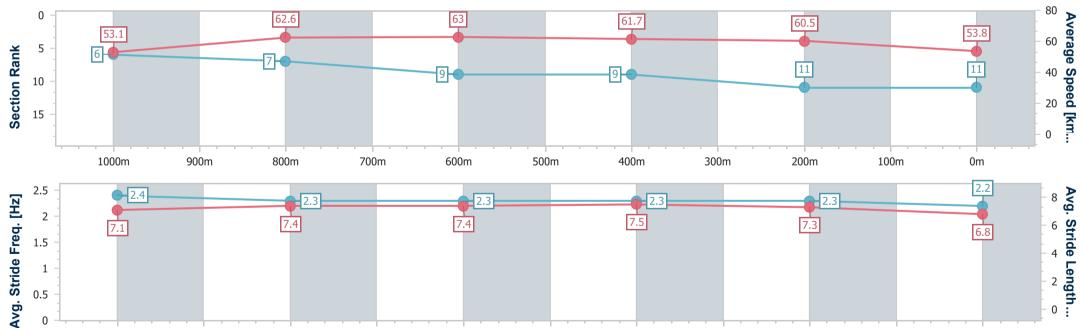


15 March 2023 - 14:15

Track Rating: Good 4, Weather: Fine, Rail Position: + 9.5m Entire Course.

RACING CLUB

| Section                | Overall                   | 1000m                    | 800m                     | 600m                     | 400m                     | 200m                      |
|------------------------|---------------------------|--------------------------|--------------------------|--------------------------|--------------------------|---------------------------|
| Section Times          | 1:13.60 [11]<br>(0:13.58) | 1:00.02 [6]<br>(0:11.63) | 0:48.39 [7]<br>(0:11.47) | 0:36.92 [9]<br>(0:11.64) | 0:25.28 [9]<br>(0:11.92) | 0:13.36 [11]<br>(0:13.36) |
| verage Speed [km/h]    | 53.1                      | 62.6                     | 63.0                     | 61.7                     | 60.5                     | 53.8                      |
| Top Speed [km/h]       | 65.6                      | 64.5                     | 63.5                     | 62.8                     | 62.3                     | 58.2                      |
| Avg. Dist. to Rail [m] | 1.8                       | 1.9                      | 0.6                      | 0.4                      | 1.2                      | 2.2                       |
| Avg. Stride Freq. [Hz] | 2.4                       | 2.3                      | 2.3                      | 2.3                      | 2.3                      | 2.2                       |
| Avg. Stride Length [m] | 7.1                       | 7.4                      | 7.4                      | 7.5                      | 7.3                      | 6.8                       |
|                        |                           |                          |                          |                          |                          |                           |



500m

400m

300m

200m

Report Created: Wed 15 March 2023 14:30 GMT+10

900m

800m

700m

600m

[] Ranking at each section and finish

-:--- No data available at this section

1000m

NA No data available



0m



| Horse/Jockey Name              | Headlock       |  |  |  |  |  |  |
|--------------------------------|----------------|--|--|--|--|--|--|
| Final Rank                     | 12             |  |  |  |  |  |  |
| Fastest Section Time (Section) | 0:11.40 (800m) |  |  |  |  |  |  |
| Top Speed [km/h] (Section)     | 64.7 (Overall) |  |  |  |  |  |  |
| Race State                     | Finished       |  |  |  |  |  |  |



## Race 4: SKY RACING QTIS Three-Year-Old Maiden Plate - 1200m

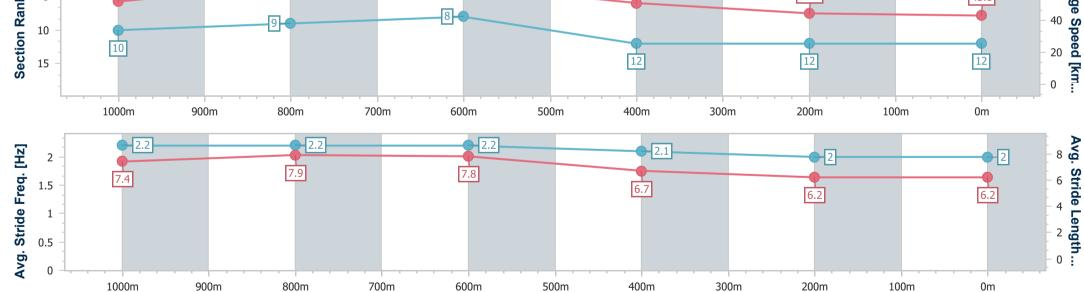


15 March 2023 - 14:15

Track Rating: Good 4, Weather: Fine, Rail Position: + 9.5m Entire Course.

RACING CLUB

|   |                           |                           |                          |                          |                           |                           |    |  | Course. |      |              |
|---|---------------------------|---------------------------|--------------------------|--------------------------|---------------------------|---------------------------|----|--|---------|------|--------------|
| Section                                 | Overall                   | 1000m                     | 800m                     | 600m                     | 400m                      | 200m                      |    |  |         |      |              |
| Section Times                           | 1:23.60 [12]<br>(0:13.91) | 1:09.69 [10]<br>(0:11.44) | 0:58.25 [9]<br>(0:11.40) | 0:46.85 [8]<br>(0:13.95) | 0:32.90 [12]<br>(0:16.18) | 0:16.72 [12]<br>(0:16.72) |    |  |         |      |              |
| Average Speed [km/h]                    | 51.9                      | 62.7                      | 62.2                     | 51.0                     | 44.5                      | 43.1                      |    |  |         |      |              |
| Top Speed [km/h]                        | 64.7                      | 63.6                      | 63.5                     | 62.3                     | 46.2                      | 44.5                      |    |  |         |      |              |
| Avg. Dist. to Rail [m]                  | 0.8                       | 1.2                       | 3.2                      | 2.3                      | 0.6                       | 0.5                       |    |  |         |      |              |
| Avg. Stride Freq. [Hz]                  | 2.2                       | 2.2                       | 2.2                      | 2.1                      | 2.0                       | 2.0                       |    |  |         |      |              |
| Avg. Stride Length [m]                  | 7.4                       | 7.9                       | 7.8                      | 6.7                      | 6.2                       | 6.2                       |    |  |         |      |              |
| 8 5 5 5 5 5 5 5 5 5 5 5 5 5 5 5 5 5 5 5 |                           | 62.                       | 7                        |                          | 62.2                      |                           | 51 |  | 44.5    | 43.1 | - 60<br>- 40 |



Report Created: Wed 15 March 2023 14:30 GMT+10

[] Ranking at each section and finish

-:--- No data available at this section

NA No data available



Page 14/14