

Ipswich QLD Professional

Race 5: TAB BENCHMARK 65 Handicap - 1100m





Track Rating: Good 4, Weather: Hot, Rail Position: True Entire Course

Section Field		5				Overall 1:03.25 (0:08.36)	1000m 0:54.89 (0:10.40)	800m 0:44.49 (0:10.63)	600m 0:33.86 (0:11.09)	400m 0:22.77 (0:11.27)	200m 0:11.50 (0:11.50)		Last 600m 0:33.86	
Rank	TAE	B Horse/Jockey	Barrier	Top Speed [km/h]	Fastest Section							Margin		Distance Travelled [m]
1	9	MISHANI SNIPER	2	69.4	0:08.38	1:03.25 [1]	0:54.87 [2]	0:44.34 [3]	0:33.68 [3]	0:22.70 [3]	0:11.50 [1]	1:03.25	0:33.68	
		James Orman		1000m	Overall	(0:08.38)	(0:10.53)	(0:10.66)	(0:10.98)	(0:11.20)	(0:11.50)			
2	10	WINE NOT ROSES	3	68.8	0:08.39	1:03.65 [2]	0:55.26 [3]	0:44.63 [4]	0:33.98 [4]	0:22.95 [6]	0:11.53 [6]	2.3L	0:33.98	+5
		Samantha Collett		1000m	Overall	(0:08.39)	(0:10.63)	(0:10.65)	(0:11.03)	(0:11.42)	(0:11.53)			
3	6	MAGIC ON ICE	1	69.0	0:08.56	1:03.68 [3]	0:55.12 [5]	0:44.59 [5]	0:33.93 [5]	0:23.09 [4]	0:11.87 [2]	2.5L	0:33.93	+0
		Justin Stanley		1000m	Overall	(0:08.56)	(0:10.53)	(0:10.66)	(0:10.84)	(0:11.22)	(0:11.87)			
4	4	VAST KAMA	4	69.1	0:08.56	1:03.73 [4]	0:55.17 [6]	0:44.45 [6]	0:33.80 [7]	0:22.87 [7]	0:11.61 [5]	2.7L	0:33.80	+6
		Alisha Donald		1000m	Overall	(0:08.56)	(0:10.72)	(0:10.65)	(0:10.93)	(0:11.26)	(0:11.61)			
5	5	BEAU ARROW	6	69.2	0:08.63	1:03.94 [5]	0:55.31 [7]	0:44.60 [7]	0:34.06 [6]	0:23.26 [5]	0:11.98 [3]	4L	0:34.06	+7
		Rikki Jamieson		800m	Overall	(0:08.63)	(0:10.71)	(0:10.54)	(0:10.80)	(0:11.28)	(0:11.98)			
6	1	LE HEROS	9	69.8	0:08.48	1:04.11 [6]	0:55.63 [4]	0:45.21 [2]	0:34.62 [2]	0:23.60 [2]	0:12.13 [4]	4.8L	0:34.62	+5
		Jake Molloy		1000m	Overall	(0:08.48)	(0:10.42)	(0:10.59)	(0:11.02)	(0:11.47)	(0:12.13)			
7	8	MASON'S CHANCE	10	68.5	0:08.98	1:05.30 [7]	0:56.32 [8]	0:45.60 [8]	0:35.07 [8]	0:24.07 [8]	0:12.35 [8]	11.6L	0:35.07	+1
		Jason Taylor		800m	Overall	(0:08.98)	(0:10.72)	(0:10.53)	(0:11.00)	(0:11.72)	(0:12.35)			
8	3	MR VISTA	7	69.5	0:08.36	1:05.31 [8]	0:56.95 [1]	0:46.55 [1]	0:35.92 [1]	0:24.83 [1]	0:12.94 [7]	11.7L	0:35.92	+5
		Morgan Butler		1000m	Overall	(0:08.36)	(0:10.40)	(0:10.63)	(0:11.09)	(0:11.89)	(0:12.94)			

Scratched: Carribean King (#2), Clairvue Star (#7)

Report Created: Fri 17 March 2023 15:47 GMT+10 (Note: Timing is based on position data)

[] Ranking at each section and finish .:-..- No data available at this section

NA

No data available at this section. No data available

SCN Saddle cloth number
DNF Did not finish
DNT Did not track





Horse/Jockey Name Mishani Sniper Final Rank 1 Fastest Section Time (Section) 0:08.38 (Overall) Top Speed [km/h] (Section) 69.4 (1000m) Race State Finished



Ipswich QLD Professional

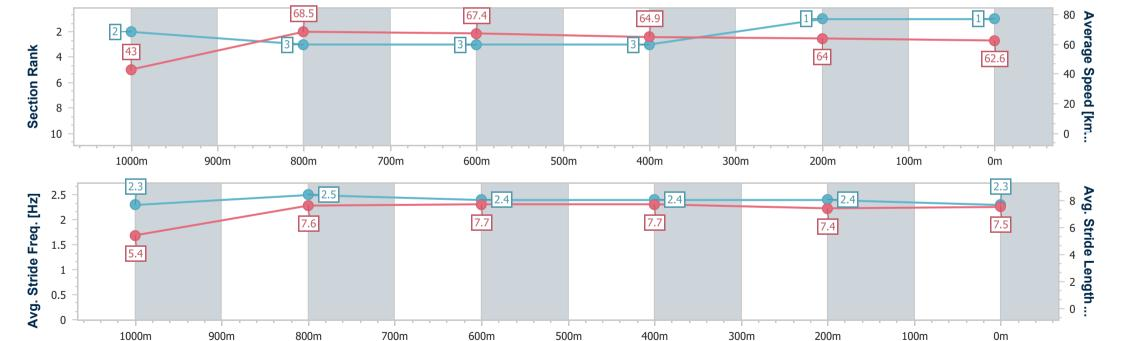
Race 5: TAB BENCHMARK 65 Handicap - 1100m



17 March 2023 - 14:46

Track Rating: Good 4, Weather: Hot, Rail Position: True Entire

Section	Overall	1000m	800m	600m	400m	200m			
Section Times	1:03.25 [1] (0:08.38)	0:54.87 [2] (0:10.53)	0:44.34 [3] (0:10.66)	0:33.68 [3] (0:10.98)	0:22.70 [3] (0:11.20)	0:11.50 [1] (0:11.50)			
Average Speed [km/h]	43.0	68.5	67.4	64.9	64.0	62.6			
Top Speed [km/h]	66.0	69.4	68.7	66.5	64.8	64.6			
Avg. Dist. to Rail [m]	4.2	1.1	0.7	1.7	1.1	1.0			
Avg. Stride Freq. [Hz]	2.3	2.5	2.4	2.4	2.4	2.3			
Avg. Stride Length [m]	5.4	7.6	7.7	7.7	7.4	7.5			



Report Created: Fri 17 March 2023 15:47 GMT+10

[] Ranking at each section and finish

-:--- No data available at this section





Horse/Jockey Name Wine Not Roses Final Rank 2 Fastest Section Time (Section) Top Speed [km/h] (Section) Race State Wine Not Roses 68.8 (1000m) Finished



Ipswich QLD Professional

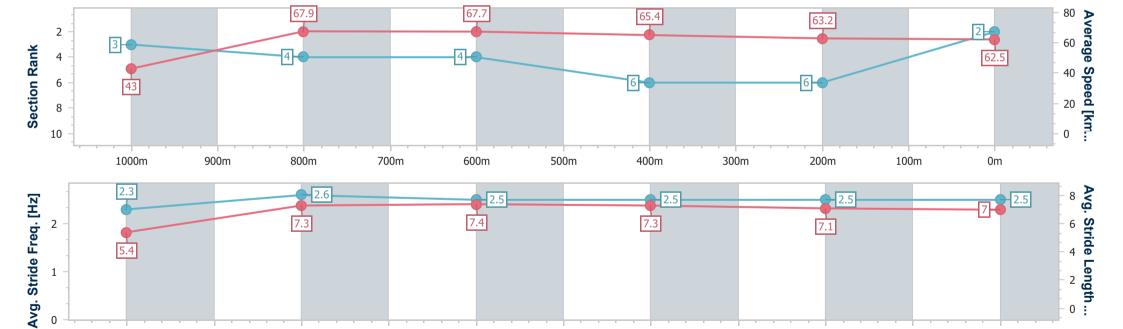
Race 5: TAB BENCHMARK 65 Handicap - 1100m



17 March 2023 - 14:46

Track Rating: Good 4, Weather: Hot, Rail Position: True Entire

Section	Overall	1000m	800m	600m	400m	200m			
Section Times	1:03.65 [2] (0:08.39)	0:55.26 [3] (0:10.63)	0:44.63 [4] (0:10.65)	0:33.98 [4] (0:11.03)	0:22.95 [6] (0:11.42)	0:11.53 [6] (0:11.53)			
Average Speed [km/h]	43.0	67.9	67.7	65.4	63.2	62.5			
Top Speed [km/h]	63.9	68.8	68.5	66.4	64.6	63.5			
Avg. Dist. to Rail [m]	4.8	1.4	0.6	0.4	1.2	2.5			
Avg. Stride Freq. [Hz]	2.3	2.6	2.5	2.5	2.5	2.5			
Avg. Stride Length [m]	5.4	7.3	7.4	7.3	7.1	7.0			



500m

600m

400m

300m

200m

Report Created: Fri 17 March 2023 15:47 GMT+10

900m

800m

700m

[] Ranking at each section and finish

-:--- No data available at this section

1000m

NA No data available



0m

100m



Horse/Jockey Name Magic On Ice Final Rank 3 Fastest Section Time (Section) 0:08.56 (Overall) Top Speed [km/h] (Section) 69.0 (1000m) Race State Finished



Ipswich QLD Professional

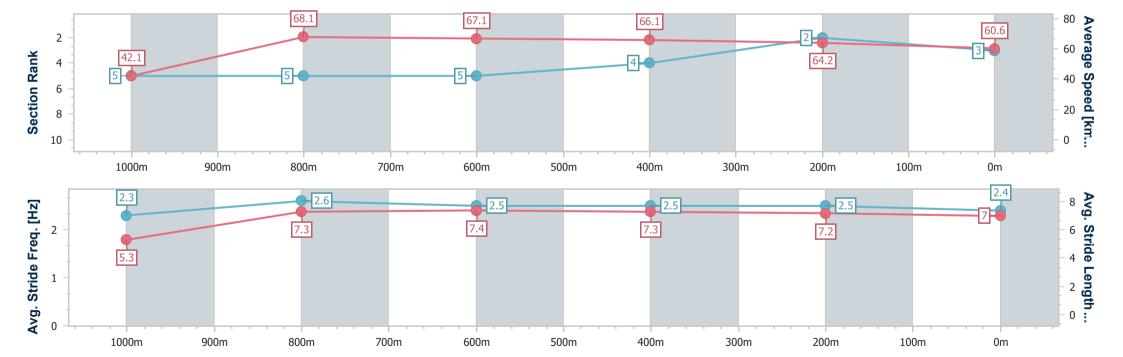
Race 5: TAB BENCHMARK 65 Handicap - 1100m



17 March 2023 - 14:46

Track Rating: Good 4, Weather: Hot, Rail Position: True Entire

Section	Overall	1000m	800m	600m	400m	200m			
Section Times	1:03.68 [3] (0:08.56)	0:55.12 [5] (0:10.53)	0:44.59 [5] (0:10.66)	0:33.93 [5] (0:10.84)	0:23.09 [4] (0:11.22)	0:11.87 [2] (0:11.87)			
Average Speed [km/h]	42.1	68.1	67.1	66.1	64.2	60.6			
Top Speed [km/h]	64.4	69.0	67.8	67.3	64.9	63.6			
Avg. Dist. to Rail [m]	1.3	2.0	1.5	1.0	1.1	2.5			
Avg. Stride Freq. [Hz]	2.3	2.6	2.5	2.5	2.5	2.4			
Avg. Stride Length [m]	5.3	7.3	7.4	7.3	7.2	7.0			



Report Created: Fri 17 March 2023 15:47 GMT+10

[] Ranking at each section and finish

-:--- No data available at this section





Horse/Jockey Name Final Rank Fastest Section Time (Section) Top Speed [km/h] (Section) Race State Vast Kama 4 0:08.56 (Overall) 69.1 (1000m) Finished



Ipswich QLD Professional

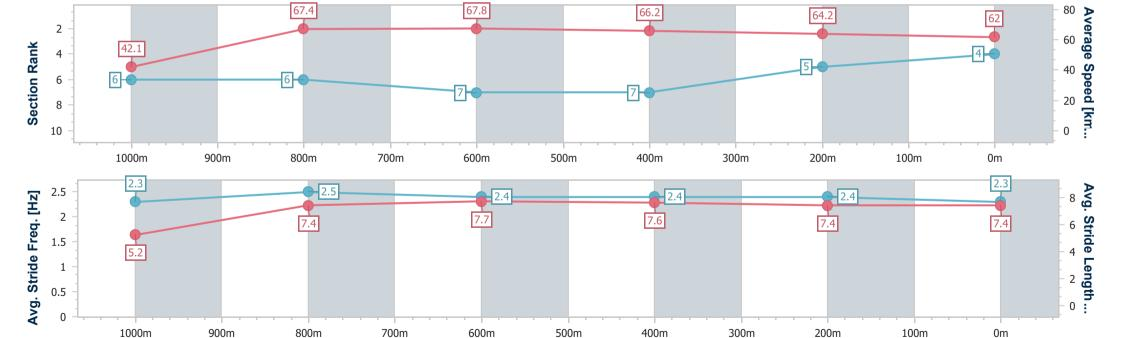
Race 5: TAB BENCHMARK 65 Handicap - 1100m



17 March 2023 - 14:46

Track Rating: Good 4, Weather: Hot, Rail Position: True Entire

Section	Overall	1000m	800m	600m	400m	200m
Section Times	1:03.73 [4] (0:08.56)	0:55.17 [6] (0:10.72)	0:44.45 [6] (0:10.65)	0:33.80 [7] (0:10.93)	0:22.87 [7] (0:11.26)	0:11.61 [5] (0:11.61)
Average Speed [km/h]	42.1	67.4	67.8	66.2	64.2	62.0
Top Speed [km/h]	62.7	69.1	68.3	67.7	65.9	64.6
Avg. Dist. to Rail [m]	6.0	2.2	0.9	1.1	2.5	5.2
Avg. Stride Freq. [Hz]	2.3	2.5	2.4	2.4	2.4	2.3
Avg. Stride Length [m]	5.2	7.4	7.7	7.6	7.4	7.4



Report Created: Fri 17 March 2023 15:47 GMT+10

[] Ranking at each section and finish

-:--- No data available at this section





Horse/Jockey Name	Beau Arrow
Final Rank	5
Fastest Section Time (Section)	0:08.63 (Overall)
Top Speed [km/h] (Section)	69.2 (800m)
Race State	Finished



Ipswich QLD Professional

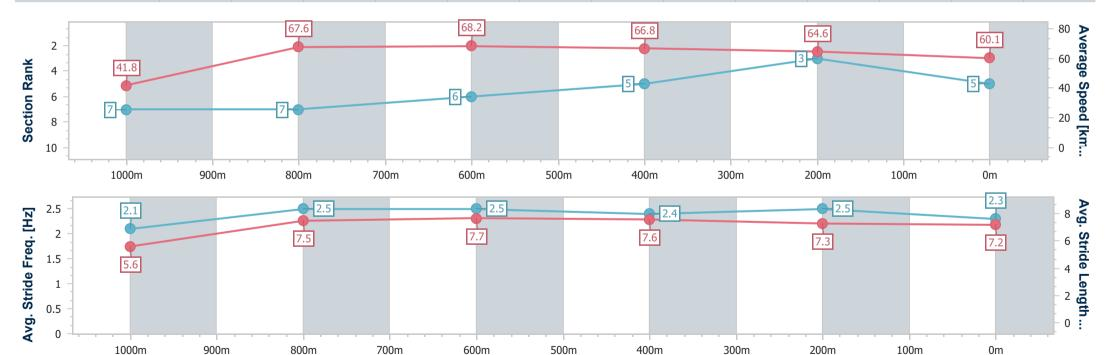
Race 5: TAB BENCHMARK 65 Handicap - 1100m



17 March 2023 - 14:46

Track Rating: Good 4, Weather: Hot, Rail Position: True Entire Course

Section	Overall	1000m	800m	600m	400m	200m
Section Times	1:03.94 [5] (0:08.63)	0:55.31 [7] (0:10.71)	0:44.60 [7] (0:10.54)	0:34.06 [6] (0:10.80)	0:23.26 [5] (0:11.28)	0:11.98 [3] (0:11.98)
Average Speed [km/h]	41.8	67.6	68.2	66.8	64.6	60.1
Top Speed [km/h]	64.9	68.6	69.2	67.4	66.2	63.9
Avg. Dist. to Rail [m]	7.6	2.8	0.8	0.9	3.9	6.5
Avg. Stride Freq. [Hz]	2.1	2.5	2.5	2.4	2.5	2.3
Avg. Stride Length [m]	5.6	7.5	7.7	7.6	7.3	7.2



Report Created: Fri 17 March 2023 15:47 GMT+10

[] Ranking at each section and finish

-:--- No data available at this section





Horse/Jockey Name Le Heros Final Rank 6 Fastest Section Time (Section) Top Speed [km/h] (Section) Race State Le Heros 6 0:08.48 (Overall) Finished



Ipswich QLD Professional

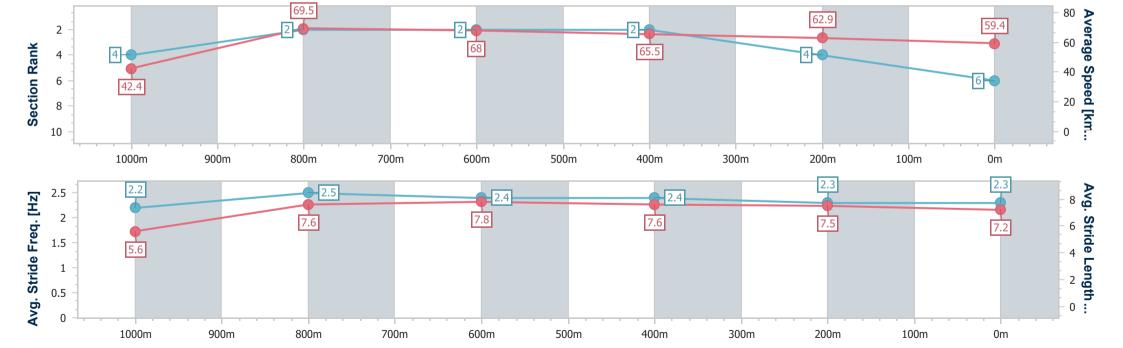
Race 5: TAB BENCHMARK 65 Handicap - 1100m



17 March 2023 - 14:46

Track Rating: Good 4, Weather: Hot, Rail Position: True Entire

• 4		4000			400	
Section	Overall	1000m	800m	600m	400m	200m
Section Times	1:04.11 [6] (0:08.48)	0:55.63 [4] (0:10.42)	0:45.21 [2] (0:10.59)	0:34.62 [2] (0:11.02)	0:23.60 [2] (0:11.47)	0:12.13 [4] (0:12.13)
Average Speed [km/h]	42.4	69.5	68.0	65.5	62.9	59.4
Top Speed [km/h]	66.0	69.8	68.9	66.3	64.7	62.3
Avg. Dist. to Rail [m]	8.6	3.1	0.6	0.5	1.6	3.3
Avg. Stride Freq. [Hz]	2.2	2.5	2.4	2.4	2.3	2.3
Avg. Stride Length [m]	5.6	7.6	7.8	7.6	7.5	7.2



Report Created: Fri 17 March 2023 15:47 GMT+10

[] Ranking at each section and finish

-:--- No data available at this section





Horse/Jockey Name	Mason's Chance
Final Rank	7
Fastest Section Time (Section)	0:08.98 (Overall)
Top Speed [km/h] (Section)	68.5 (800m)
Race State	Finished



Ipswich QLD Professional

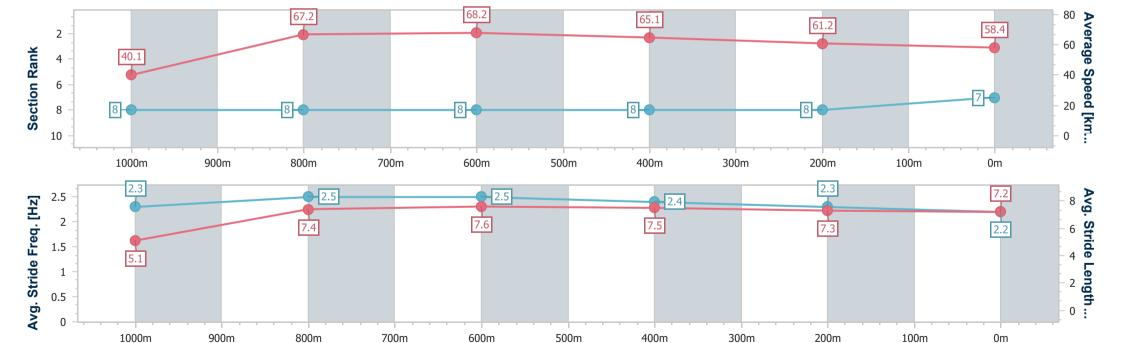
Race 5: TAB BENCHMARK 65 Handicap - 1100m



17 March 2023 - 14:46

Track Rating: Good 4, Weather: Hot, Rail Position: True Entire Course

Section	Overall	1000m	800m	600m	400m	200m
Section Times	1:05.30 [7] (0:08.98)	0:56.32 [8] (0:10.72)	0:45.60 [8] (0:10.53)	0:35.07 [8] (0:11.00)	0:24.07 [8] (0:11.72)	0:12.35 [8] (0:12.35)
Average Speed [km/h]	40.1	67.2	68.2	65.1	61.2	58.4
Top Speed [km/h]	63.3	68.3	68.5	66.7	63.6	60.0
Avg. Dist. to Rail [m]	8.0	1.4	0.6	1.0	1.2	4.2
Avg. Stride Freq. [Hz]	2.3	2.5	2.5	2.4	2.3	2.2
Avg. Stride Length [m]	5.1	7.4	7.6	7.5	7.3	7.2



Report Created: Fri 17 March 2023 15:47 GMT+10

[] Ranking at each section and finish

-:--- No data available at this section

NA No data available



Page 8/9



Horse/Jockey Name Mr Vista Final Rank 8 Fastest Section Time (Section) 0:08.36 (Overall) Top Speed [km/h] (Section) 69.5 (1000m) Race State Finished



Ipswich QLD Professional

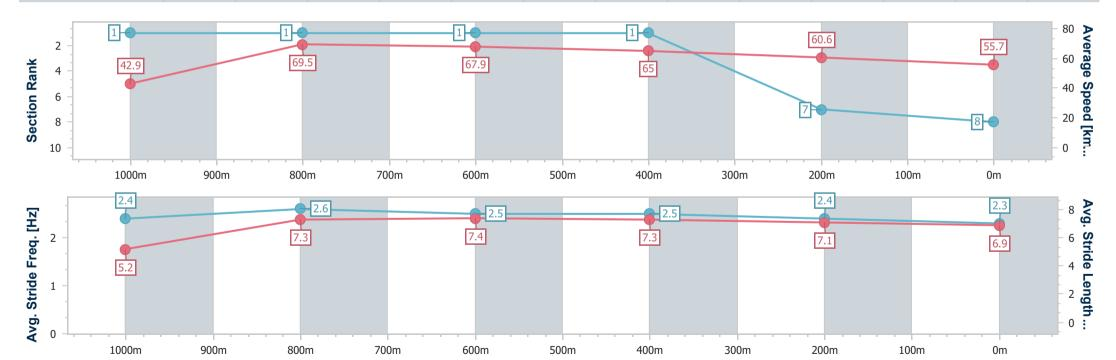
Race 5: TAB BENCHMARK 65 Handicap - 1100m



17 March 2023 - 14:46

Track Rating: Good 4, Weather: Hot, Rail Position: True Entire

Section	Overall	1000m	800m	600m	400m	200m
Section Times	1:05.31 [8] (0:08.36)	0:56.95 [1] (0:10.40)	0:46.55 [1] (0:10.63)	0:35.92 [1] (0:11.09)	0:24.83 [1] (0:11.89)	0:12.94 [7] (0:12.94)
Average Speed [km/h]	42.9	69.5	67.9	65.0	60.6	55.7
Top Speed [km/h]	65.8	69.5	68.4	66.0	62.5	59.2
Avg. Dist. to Rail [m]	8.3	2.4	0.8	0.4	0.7	1.4
Avg. Stride Freq. [Hz]	2.4	2.6	2.5	2.5	2.4	2.3
Avg. Stride Length [m]	5.2	7.3	7.4	7.3	7.1	6.9



Report Created: Fri 17 March 2023 15:47 GMT+10

[] Ranking at each section and finish

-:--- No data available at this section

