

Race 9: EASTER RACES 10 APRIL Class 4 Handicap - 1350m

17 March 2023 - 17:23



Track Rating: Good 4, Weather: Hot, Rail Position: True Entire Course

Section Field Times						Overall 1:19.92 (0:11.24)	1200m 1:08.68 (0:11.06)	1000m 0:57.62 (0:11.03)	800m 0:46.59 (0:11.05)	600m 0:35.54 (0:11.41)	400m 0:24.13 (0:11.83)	Last 600m 0:35.54	
Rank	ТАВ	Horse/Jockey	Barrier	Top Speed [km/h]	Fastest Section								Distance Travelled [m]
1	10	DOWN THE BARREL	2	66.8	0:11.04	1:19.92 [1]	1:08.03 [7]	0:56.85 [7]	0:45.81 [7]	0:34.70 [7]	0:23.63 [6]	0:34.70	
		Luke Tarrant		600m	1000m	(0:11.89)	(0:11.18)	(0:11.04)	(0:11.11)	(0:11.07)	(0:11.62)		
2	2	OCEAN EMPEROR	10	66.9	0:10.94	1:19.92 [2]	1:08.56 [2]	0:57.53 [2]	0:46.59 [2]	0:35.54 [2]	0:24.13 [2]	0:35.54	+7
		Corey Bayliss		1000m	1000m	(0:11.36)	(0:11.03)	(0:10.94)	(0:11.05)	(0:11.41)	(0:11.83)		
3	7	DIXON BAY	1	66.9	0:10.90	1:19.97 [3]	1:08.49 [3]	0:57.37 [5]	0:46.47 [4]	0:35.41 [4]	0:23.90 [4]	0:35.41	+5
		Tegan Harrison		1000m	1000m	(0:11.48)	(0:11.12)	(0:10.90)	(0:11.06)	(0:11.51)	(0:11.81)		
4	3	RATIONS	3	66.9	0:11.00	1:19.98 [4]	1:08.15 [6]	0:56.96 [6]	0:45.96 [6]	0:34.84 [6]	0:23.37 [5]	0:34.84	+7
		Justin Huxtable		1000m	1000m	(0:11.83)	(0:11.19)	(0:11.00)	(0:11.12)	(0:11.47)	(0:11.76)		
5	1	MINTO'S PARADISE	7	67.3	0:10.84	1:20.61 [5]	1:08.41 [8]	0:57.19 [8]	0:46.35 [8]	0:35.26 [8]	0:23.88 [8]	0:35.26	+10
		Noel Callow		1000m	1000m	(0:12.20)	(0:11.22)	(0:10.84)	(0:11.09)	(0:11.38)	(0:11.64)		
6	9	CALM SEEKER	4	68.4	0:10.93	1:20.72 [6]	1:09.05 [4]	0:58.05 [3]	0:47.12 [3]	0:35.93 [3]	0:24.39 [3]	0:35.93	+8
		Alisha Donald		1000m	1000m	(0:11.67)	(0:11.00)	(0:10.93)	(0:11.19)	(0:11.54)	(0:11.85)		
7	8	AVOCA	5	67.0	0:10.94	1:21.63 [7]	1:09.90 [5]	0:58.96 [4]	0:47.91 [5]	0:36.66 [5]	0:25.10 [7]	0:36.66	+8
		Micheal Hellyer		1200m	1200m	(0:11.73)	(0:10.94)	(0:11.05)	(0:11.25)	(0:11.56)	(0:12.17)		
8	6	DIAMONDS'N'STONES	6	66.2	0:11.06	1:22.55 [8]	1:11.31 [1]	1:00.25 [1]	0:49.15 [1]	0:38.08 [1]	0:26.57 [1]	0:38.08	+1
		Justin Stanley		1200m	1200m	(0:11.24)	(0:11.06)	(0:11.10)	(0:11.07)	(0:11.51)	(0:12.39)		

Scratched: Atlantic King (#4), Count The Coin (#5)

Report Created: Fri 17 March 2023 18:06 GMT+10 (Note: Timing is based on position data)

- [] Ranking at each section and finish
- -:--- No data available at this section

NA No data available

SCN Saddle cloth number DNF Did not finish

DNT Did not track



Page 1/10



Race 9: EASTER RACES 10 APRIL Class 4 Handicap - 1350m

17 March 2023 - 17:23



Track Rating: Good 4, Weather: Hot, Rail Position: True Entire Course

Section Field Times				200m 0:12.30 (0:12.30)				Last 600 0:35.54	
Rank	TAE	3 Horse/Jockey	Barrier	Top Speed [km/h]	Fastest Section		Margin		Distance Travelled [m]
1	10	DOWN THE BARREL	2	66.8	0:11.04	0:12.01 [2]	1:19.92	0:34.70	
		Luke Tarrant		600m	1000m	(0:12.01)			
2	2	OCEAN EMPEROR	10	66.9	0:10.94	0:12.30 [1]	0.1L	0:35.54	+7
		Corey Bayliss		1000m	1000m	(0:12.30)			
3	7	DIXON BAY	1	66.9	0:10.90	0:12.09 [4]	0.3L	0:35.41	+5
		Tegan Harrison		1000m	1000m	(0:12.09)			
4	3	RATIONS	3	66.9	0:11.00	0:11.61 [5]	0.4L	0:34.84	+7
		Justin Huxtable		1000m	1000m	(0:11.61)			
5	1	MINTO'S PARADISE	7	67.3	0:10.84	0:12.24 [7]	3.9L	0:35.26	÷ +10
		Noel Callow		1000m	1000m	(0:12.24)			
6	9	CALM SEEKER	4	68.4	0:10.93	0:12.54 [3]	4.4L	0:35.93	+8
		Alisha Donald		1000m	1000m	(0:12.54)			
7	8	AVOCA	5	67.0	0:10.94	0:12.93 [8]	9.7L	0:36.66	+8
		Micheal Hellyer		1200m	1200m	(0:12.93)			
8	6	DIAMONDS'N'STONES	6	66.2	0:11.06	0:14.18 [6]	15L	0:38.08	+1
		Justin Stanley		1200m	1200m	(0:14.18)			

Scratched: Atlantic King (#4), Count The Coin (#5)

Report Created: Fri 17 March 2023 18:06 GMT+10 (Note: Timing is based on position data)

- [] Ranking at each section and finish
- -:--- No data available at this section

NA No data available

SCN Saddle cloth number DNF Did not finish

T Did not finis

DNT Did not track



Page 2/10

Horse/Jockey Name	Down The Barrel
Final Rank	1
Fastest Section Time (Section)	0:11.04 (1000m)
Top Speed [km/h] (Section)	66.8 (600m)
Race State	Finished

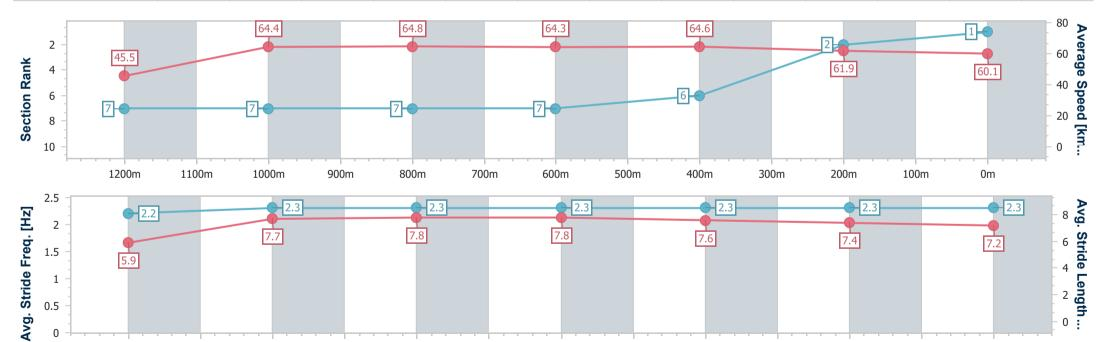
Race 9: EASTER RACES 10 APRIL Class 4 Handicap - 1350m 17 March 2023 - 17:23



Track Rating: Good 4, Weather: Hot, Rail Position: True Entire Course

Section	Overall	1200m	1000m	800m	600m	400m	200m			
Section Times	1:19.92 [1] (0:11.89)	1:08.03 [7] (0:11.18)	0:56.85 [7] (0:11.04)	0:45.81 [7] (0:11.11)	0:34.70 [7] (0:11.07)	0:23.63 [6] (0:11.62)	0:12.01 [2] (0:12.01)			
Average Speed [km/h]	45.5	64.4	64.8	64.3	64.6	61.9	60.1			
Top Speed [km/h]	62.1	66.1	65.8	65.1	66.8	62.8	61.9			
Avg. Dist. to Rail [m]	1.1	0.8	1.4	2.3	1.5	1.2	1.7			
Avg. Stride Freq. [Hz]	2.2	2.3	2.3	2.3	2.3	2.3	2.3			
Avg. Stride Length [m]	5.9	7.7	7.8	7.8	7.6	7.4	7.2			

RACING



600m

500m

400m

300m

200m

700m

Report Created: Fri 17 March 2023 18:06 GMT+10

1100m

1000m

900m

800m

1200m

[] Ranking at each section and finish

No data available at this section $\{a_i^*\}_{i=1,\dots,n-1}$

No data available NA

0



0m

Page 3/10

Horse/Jockey Name Oc	ean Emperor
Final Rank 2	
Fastest Section Time (Section) 0:1	0.94 (1000m)
Top Speed [km/h] (Section) 66	9 (1000m)
Race State Fir	lished

Race 9: EASTER RACES 10 APRIL Class 4 Handicap - 1350m 17 March 2023 - 17:23



Page 4/10

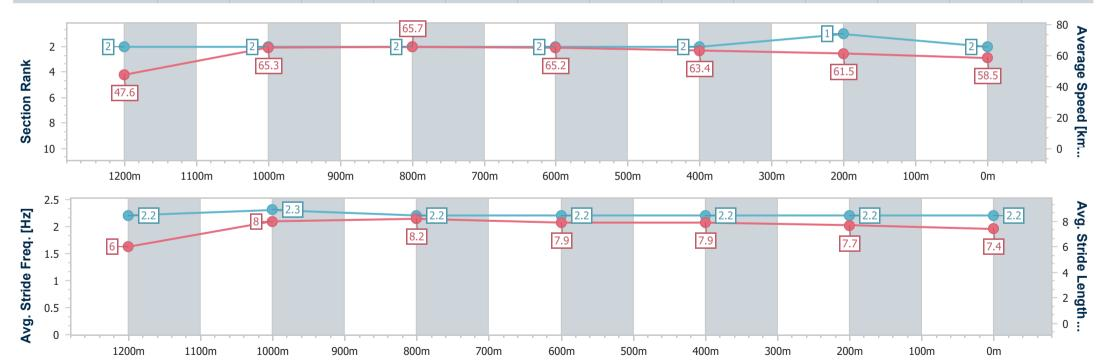
TRIPLESDATA

Track Rating: Good 4, Weather: Hot, Rail Position: True Entire Course

data processed by

Section	Overall	1200m	1000m	800m	600m	400m	200m			
Section Times	1:19.92 [2] (0:11.36)	1:08.56 [2] (0:11.03)	0:57.53 [2] (0:10.94)	0:46.59 [2] (0:11.05)	0:35.54 [2] (0:11.41)	0:24.13 [2] (0:11.83)	0:12.30 [1] (0:12.30)			
Average Speed [km/h]	47.6	65.3	65.7	65.2	63.4	61.5	58.5			
Top Speed [km/h]	64.6	66.1	66.9	66.1	64.3	63.1	60.0			
Avg. Dist. to Rail [m]	5.1	1.2	0.7	0.9	1.6	3.1	5.2			
Avg. Stride Freq. [Hz]	2.2	2.3	2.2	2.2	2.2	2.2	2.2			
Avg. Stride Length [m]	6.0	8.0	8.2	7.9	7.9	7.7	7.4			

RACING



Report Created: Fri 17 March 2023 18:06 GMT+10

[] Ranking at each section and finish

-:--- No data available at this section

NA No data available

Horse/Jockey Name	Dixon Bay
Final Rank	3
Fastest Section Time (Section)	0:10.90 (1000m)
Top Speed [km/h] (Section)	66.9 (1000m)
Race State	Finished

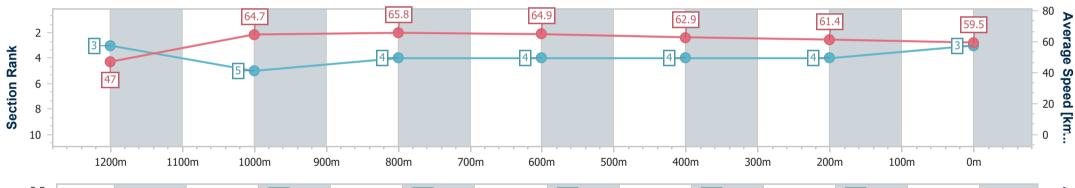
Race 9: EASTER RACES 10 APRIL Class 4 Handicap - 1350m

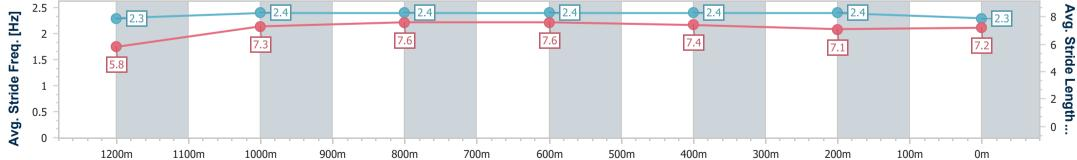


17 March 2023 - 17:23 Track Rating: Good 4, Weather: Hot, Rail Position: True Entire Course

Section	Overall	1200m	1000m	800m	600m	400m	200m			
Section Times	1:19.97 [3] (0:11.48)	1:08.49 [3] (0:11.12)	0:57.37 [5] (0:10.90)	0:46.47 [4] (0:11.06)	0:35.41 [4] (0:11.51)	0:23.90 [4] (0:11.81)	0:12.09 [4] (0:12.09)			
Average Speed [km/h]	47.0	64.7	65.8	64.9	62.9	61.4	59.5			
Top Speed [km/h]	62.9	65.7	66.9	66.4	63.9	62.9	60.4			
Avg. Dist. to Rail [m]	1.4	1.1	1.4	0.6	1.2	2.5	5.0			
Avg. Stride Freq. [Hz]	2.3	2.4	2.4	2.4	2.4	2.4	2.3			
Avg. Stride Length [m]	5.8	7.3	7.6	7.6	7.4	7.1	7.2			

RACING





Report Created: Fri 17 March 2023 18:06 GMT+10

[] Ranking at each section and finish

-:--- No data available at this section

NA No data available



Page 5/10

Horse/Jockey Name	Rations
Final Rank	4
Fastest Section Time (Section)	0:11.00 (1000m)
Top Speed [km/h] (Section)	66.9 (1000m)
Race State	Finished

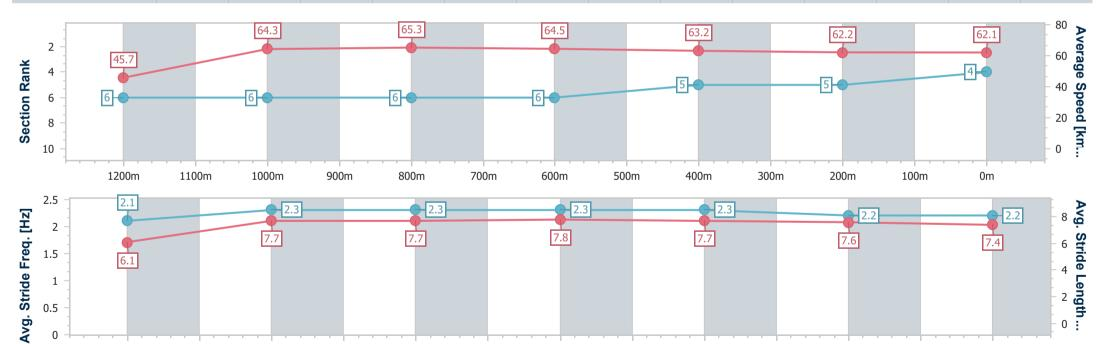
Race 9: EASTER RACES 10 APRIL Class 4 Handicap - 1350m 17 March 2023 - 17:23



Track Rating: Good 4, Weather: Hot, Rail Position: True Entire Course

Section	Overall	1200m	1000m	800m	600m	400m	200m
Section Times	1:19.98 [4] (0:11.83)	1:08.15 [6] (0:11.19)	0:56.96 [6] (0:11.00)	0:45.96 [6] (0:11.12)	0:34.84 [6] (0:11.47)	0:23.37 [5] (0:11.76)	0:11.61 [5] (0:11.61)
Average Speed [km/h]	45.7	64.3	65.3	64.5	63.2	62.2	62.1
Top Speed [km/h]	62.5	66.8	66.9	66.0	64.8	63.6	64.3
Avg. Dist. to Rail [m]	1.6	0.9	1.2	0.5	1.7	4.9	10.4
Avg. Stride Freq. [Hz]	2.1	2.3	2.3	2.3	2.3	2.2	2.2
Avg. Stride Length [m]	6.1	7.7	7.7	7.8	7.7	7.6	7.4

RACING



600m

500m

400m

300m

200m

700m

800m

Report Created: Fri 17 March 2023 18:06 GMT+10

1100m

1000m

900m

1200m

[] Ranking at each section and finish

-:--- No data available at this section

NA No data available



0m

Page 6/10

Horse/Jockey Name	Minto's Paradise
Final Rank	5
Fastest Section Time (Section)	0:10.84 (1000m)
Top Speed [km/h] (Section)	67.3 (1000m)
Race State	Finished

Ipswich QLD Professional

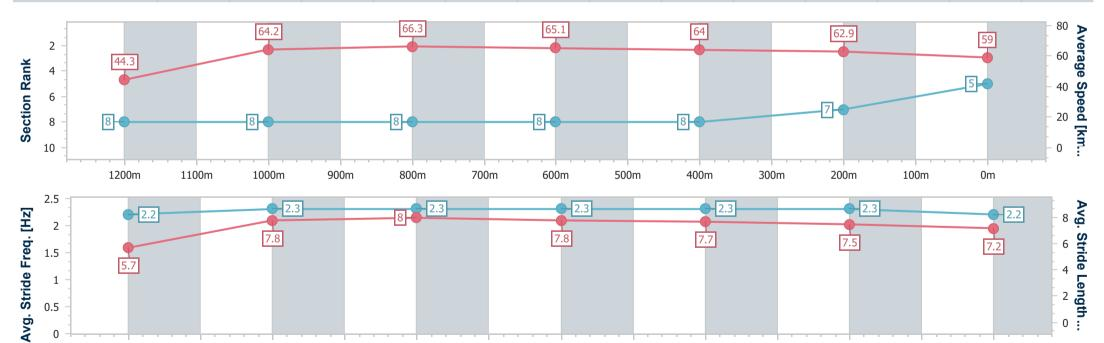
Race 9: EASTER RACES 10 APRIL Class 4 Handicap - 1350m



17 March 2023 - 17:23 Track Rating: Good 4, Weather: Hot, Rail Position: True Entire Course

Section	Overall	1200m	1000m	800m	600m	400m	200m
Section Times	1:20.61 [5] (0:12.20)	1:08.41 [8] (0:11.22)	0:57.19 [8] (0:10.84)	0:46.35 [8] (0:11.09)	0:35.26 [8] (0:11.38)	0:23.88 [8] (0:11.64)	0:12.24 [7] (0:12.24)
Average Speed [km/h]	44.3	64.2	66.3	65.1	64.0	62.9	59.0
Top Speed [km/h]	61.1	66.7	67.3	66.4	65.7	64.2	63.5
Avg. Dist. to Rail [m]	4.4	1.5	0.6	0.6	2.7	5.7	9.4
Avg. Stride Freq. [Hz]	2.2	2.3	2.3	2.3	2.3	2.3	2.2
Avg. Stride Length [m]	5.7	7.8	8.0	7.8	7.7	7.5	7.2

RACING



600m

500m

400m

300m

200m

700m

Report Created: Fri 17 March 2023 18:06 GMT+10

1100m

1000m

900m

800m

1200m

[] Ranking at each section and finish

No data available at this section $\{a_i^*\}_{i=1,\dots,n-1}$

No data available NA

0



0m

Page 7/10

Horse/Jockey Name Calm Seeker
Final Rank 6
Fastest Section Time (Section) 0:10.93 (1000m)
Top Speed [km/h] (Section) 68.4 (1000m)
Race State Finished

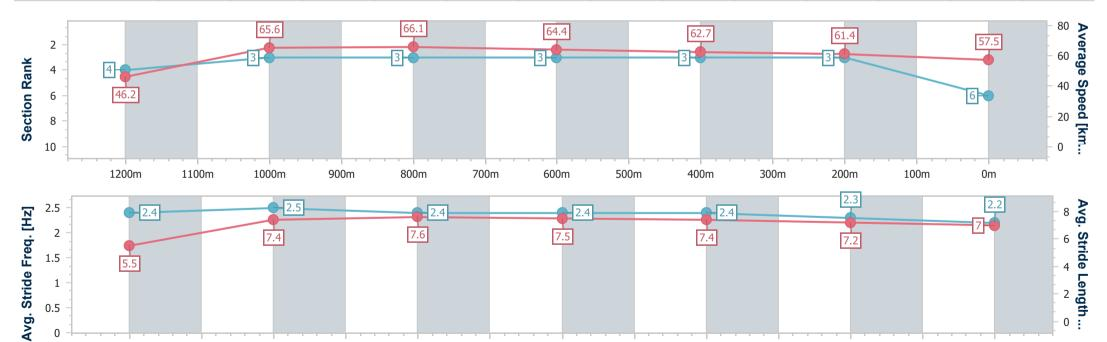
Race 9: EASTER RACES 10 APRIL Class 4 Handicap - 1350m



17 March 2023 - 17:23 Track Rating: Good 4, Weather: Hot, Rail Position: True Entire Course

	Section	Overall	1200m	1000m	800m	600m	400m	200m			
Se	ection Times	1:20.72 [6] (0:11.67)	1:09.05 [4] (0:11.00)	0:58.05 [3] (0:10.93)	0:47.12 [3] (0:11.19)	0:35.93 [3] (0:11.54)	0:24.39 [3] (0:11.85)	0:12.54 [3] (0:12.54)			
Avera	ge Speed [km/h]	46.2	65.6	66.1	64.4	62.7	61.4	57.5			
Тор	Speed [km/h]	63.7	67.0	68.4	65.3	64.8	63.2	59.8			
Avg.	Dist. to Rail [m]	2.7	2.2	1.6	0.7	1.4	4.9	9.1			
Avg. S	Stride Freq. [Hz]	2.4	2.5	2.4	2.4	2.4	2.3	2.2			
Avg. S	Stride Length [m]	5.5	7.4	7.6	7.5	7.4	7.2	7.0			

RACING



600m

500m

400m

300m

200m

700m

800m

Report Created: Fri 17 March 2023 18:06 GMT+10

1100m

1000m

900m

1200m

[] Ranking at each section and finish

No data available at this section $\{a_i^*\}_{i=1,\dots,n-1}$

No data available NA

0



0m

Page 8/10

Horse/Jockey Name	Ачоса
Final Rank	7
Fastest Section Time (Section)	0:10.94 (1200m)
Top Speed [km/h] (Section)	67.0 (1200m)
Race State	Finished

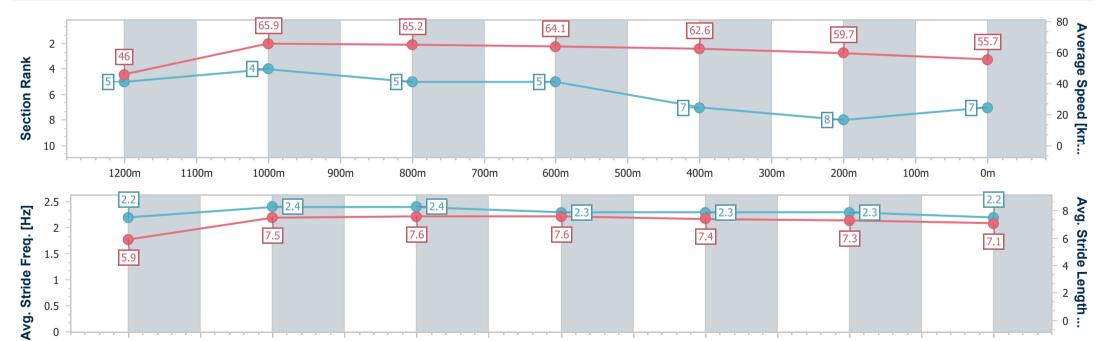
Race 9: EASTER RACES 10 APRIL Class 4 Handicap - 1350m



17 March 2023 - 17:23 Track Rating: Good 4, Weather: Hot, Rail Position: True Entire Course

Section	Overall	1200m	1000m	800m	600m	400m	200m
Section Times	1:21.63 [7] (0:11.73)	1:09.90 [5] (0:10.94)	0:58.96 [4] (0:11.05)	0:47.91 [5] (0:11.25)	0:36.66 [5] (0:11.56)	0:25.10 [7] (0:12.17)	0:12.93 [8] (0:12.93)
Average Speed [km/h]	46.0	65.9	65.2	64.1	62.6	59.7	55.7
Top Speed [km/h]	64.0	67.0	66.8	64.8	63.7	60.7	58.4
Avg. Dist. to Rail [m]	3.9	2.3	0.7	0.3	1.6	3.2	6.1
Avg. Stride Freq. [Hz]	2.2	2.4	2.4	2.3	2.3	2.3	2.2
Avg. Stride Length [m]	5.9	7.5	7.6	7.6	7.4	7.3	7.1

RACING



600m

500m

400m

300m

200m

700m

800m

Report Created: Fri 17 March 2023 18:06 GMT+10

1100m

1000m

900m

[] Ranking at each section and finish

No data available at this section $\{a_i^*\}_{i=1,\dots,n-1}$

1200m

No data available NA

0.5

0



0m

100m

Page 9/10

Horse/Jockey Name	Diamonds'n'stones						
Final Rank	8						
Fastest Section Time (Section)	0:11.06 (1200m)						
Top Speed [km/h] (Section)	66.2 (1200m)						
Race State	Finished						

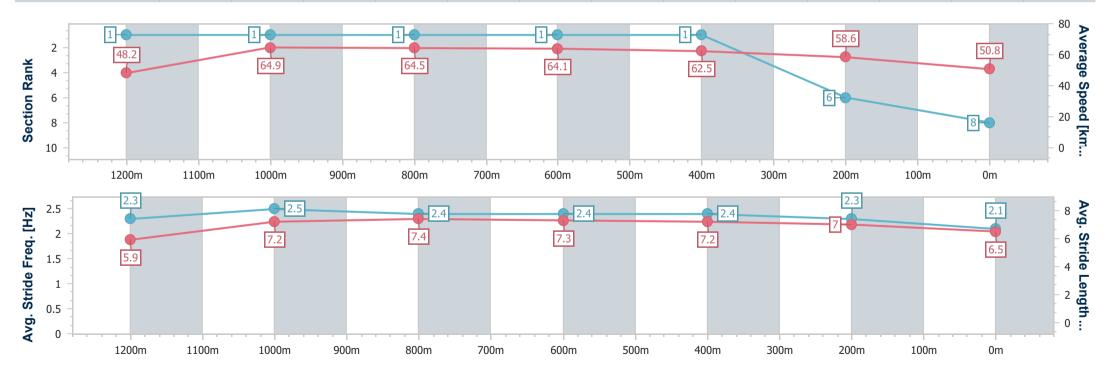
Race 9: EASTER RACES 10 APRIL Class 4 Handicap - 1350m 17 March 2023 - 17:23



Track Rating: Good 4, Weather: Hot, Rail Position: True Entire Course

	Section	Overall	1200m	1000m	800m	600m	400m	200m			
	Section Times	1:22.55 [8] (0:11.24)	1:11.31 [1] (0:11.06)	1:00.25 [1] (0:11.10)	0:49.15 [1] (0:11.07)	0:38.08 [1] (0:11.51)	0:26.57 [1] (0:12.39)	0:14.18 [6] (0:14.18)			
Ave	erage Speed [km/h]	48.2	64.9	64.5	64.1	62.5	58.6	50.8			
Т	op Speed [km/h]	64.5	66.2	66.0	65.8	64.4	62.1	55.3			
Av	g. Dist. to Rail [m]	3.0	1.2	2.1	3.5	1.1	3.0	4.5			
Av	g. Stride Freq. [Hz]	2.3	2.5	2.4	2.4	2.4	2.3	2.1			
Ανο	g. Stride Length [m]	5.9	7.2	7.4	7.3	7.2	7.0	6.5			

RACING



Report Created: Fri 17 March 2023 18:06 GMT+10

[] Ranking at each section and finish

-:--- No data available at this section

NA No data available



Page 10/10