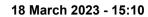


Race 6: EUREKA STUD MILITARY ROSE PLATE - 1110m





Track Rating: Soft 5, Weather: Fine, Rail Position: +1.5m Entire Course

Section Field		s				Overall 1:03.10 (0:08.34)	1000m 0:54.76 (0:10.46)	800m 0:44.30 (0:10.87)	600m 0:33.43 (0:10.95)	400m 0:22.48 (0:11.05)	200m 0:11.43 (0:11.43)		Last 600m 0:33.43	
Rank	TAE	B Horse/Jockey	Barrier	Top Speed [km/h]	Fastest Section							Margin		Distance Travelled [m]
1	5	SWEET MARGOT MAY	8	69.0	0:08.68	1:03.10 [1]	0:54.42 [6]	0:43.72 [7]	0:32.69 [8]	0:21.74 [8]	0:11.05 [6]	1:03.10	0:32.69	
		Ben Thompson		400m	Overall	(0:08.68)	(0:10.70)	(0:11.03)	(0:10.95)	(0:10.69)	(0:11.05)			
2	4	MAJESTIC SHOT	1	68.7	0:08.83	1:03.28 [2]	0:54.45 [8]	0:43.78 [8]	0:33.00 [7]	0:22.05 [6]	0:11.27 [5]	1.04L	0:33.00	-5
		Andrew Mallyon		1000m	Overall	(0:08.83)	(0:10.67)	(0:10.78)	(0:10.95)	(0:10.78)	(0:11.27)			
3	1	ISOTOPE	14	71.3	0:08.55	1:03.36 [3]	0:54.81 [2]	0:44.30 [2]	0:33.22 [2]	0:22.18 [2]	0:11.57 [1]	1.52L	0:33.22	+2
		James Orman		1000m	Overall	(0:08.55)	(0:10.51)	(0:11.08)	(0:11.04)	(0:10.61)	(0:11.57)			
4	6	FETCH	2	69.6	0:08.52	1:03.43 [4]	0:54.91 [3]	0:44.32 [3]	0:33.34 [4]	0:22.33 [3]	0:11.55 [3]	1.94L	0:33.34	-4
		Kyle Wilson-Taylor		1000m	Overall	(0:08.52)	(0:10.59)	(0:10.98)	(0:11.01)	(0:10.78)	(0:11.55)			
5	13	COMPASSIONATE	6	69.7	0:08.68	1:03.59 [5]	0:54.91 [7]	0:44.26 [6]	0:33.38 [6]	0:22.28 [7]	0:11.44 [8]	2.91L	0:33.38	+5
		Larry Cassidy		1000m	Overall	(0:08.68)	(0:10.65)	(0:10.88)	(0:11.10)	(0:10.84)	(0:11.44)			
6	7	MABEL	10	69.4	0:08.91	1:03.62 [6]	0:54.71 [9]	0:44.03 [9]	0:33.09 [10]	0:22.15 [9]	0:11.48 [7]	3.09L	0:33.09	+4
		Jim Byrne		1000m	Overall	(0:08.91)	(0:10.68)	(0:10.94)	(0:10.94)	(0:10.67)	(0:11.48)			
7	3	WINSIDE	4	70.1	0:08.53	1:03.64 [7]	0:55.11 [4]	0:44.49 [5]	0:33.54 [5]	0:22.56 [4]	0:11.75 [4]	3.16L	0:33.54	+0
		Nikita Beriman		1000m	Overall	(0:08.53)	(0:10.62)	(0:10.95)	(0:10.98)	(0:10.81)	(0:11.75)			
8	9	MOTOMISS	13	68.9	0:09.21	1:03.93 [8]	0:54.72 [10]	0:44.15 [10]	0:33.41 [9]	0:22.43 [9]	0:11.54 [9]	4.91L	0:33.41	-3
		Angela Jones		1000m	Overall	(0:09.21)	(0:10.57)	(0:10.74)	(0:10.98)	(0:10.89)	(0:11.54)			
9	10	XTRA GEAR	7	70.7	0:08.34	1:04.03 [9]	0:55.69 [1]	0:45.23 [1]	0:34.36 [1]	0:23.41 [1]	0:12.36 [2]	5.49L	0:34.36	-3
		Tegan Harrison		1000m	Overall	(0:08.34)	(0:10.46)	(0:10.87)	(0:10.95)	(0:11.05)	(0:12.36)			
10	11	DELYTH	9	70.7	0:08.68	1:04.95 [10]	0:56.27 [5]	0:45.82 [4]	0:34.90 [3]	0:23.71 [5]	0:12.47 [10]	10.88L	0:34.90	+5
		Mark Du Plessis		1000m	Overall	(0:08.68)	(0:10.45)	(0:10.92)	(0:11.19)	(0:11.24)	(0:12.47)			

Scratched: Joviality (#2), I Promise You (#8), Eye Pea Oh (#12), Willinga Beast (#14)

Report Created: Sat 18 March 2023 15:36 GMT+10 (Note: Timing is based on position data)

[] Ranking at each section and finish .:-..- No data available at this section

NA No data available

SCN Saddle cloth number
DNF Did not finish

DNT Did not finish





Horse/Jockey Name	Sweet Margot May
Final Rank	1
Fastest Section Time (Section)	0:08.68 (Overall)
Top Speed [km/h] (Section)	69.0 (400m)
Race State	Finished



Race 6: EUREKA STUD MILITARY ROSE PLATE - 1110m



18 March 2023 - 15:10

Track Rating: Soft 5, Weather: Fine, Rail Position: +1.5m Entire Course

BRISBANE RACING CLUB

Section	Overall	1000m	800m	600m	400m	200m						
Section Times	1:03.10 [1] (0:08.68)	0:54.42 [6] (0:10.70)	0:43.72 [7] (0:11.03)	0:32.69 [8] (0:10.95)	0:21.74 [8] (0:10.69)	0:11.05 [6] (0:11.05)			·			
verage Speed [km/h]	45.4	67.6	65.6	66.0	67.4	65.2						
Top Speed [km/h]	66.6	68.5	66.6	66.6	69.0	68.8						
vg. Dist. to Rail [m]	5.8	1.6	1.3	0.6	0.7	0.2						
g. Stride Freq. [Hz]	2.1	2.3	2.2	2.2	2.2	2.3						
rg. Stride Length [m]	5.9	7.9	8.1	8.1	8.3	7.9						
3 - 6 - 9 - 45.4 - 12 - 15 - 1000m	900m	7	m	700m	65.6 8	500m	8 400m	300m	200m	100m	65.2 0m	- 80 - 60 - 40 -
2.5 2 1.5 1 0.5		7	.9		8.1		2.2		2.2 8.3		7.9	- 8 4 - 4 - 2 6 - 2 6 - 2

500m

400m

300m

200m

Report Created: Sat 18 March 2023 15:36 GMT+10

900m

800m

700m

600m

[] Ranking at each section and finish

-:--- No data available at this section

1000m

NA No data available



0m

100m

Page 2/11



Horse/Jockey Name	Majestic Shot
Final Rank	2
Fastest Section Time (Section)	0:08.83 (Overall)
Top Speed [km/h] (Section)	68.7 (1000m)
Race State	Finished



Race 6: EUREKA STUD MILITARY ROSE PLATE - 1110m



18 March 2023 - 15:10

Track Rating: Soft 5, Weather: Fine, Rail Position: +1.5m Entire Course

BRISBANE RACING CLUB

									554.55			
Section	Overall	1000m	800m	600m	400m	200m						
Section Times	1:03.28 [2] (0:08.83)	0:54.45 [8] (0:10.67)	0:43.78 [8] (0:10.78)	0:33.00 [7] (0:10.95)	0:22.05 [6] (0:10.78)	0:11.27 [5] (0:11.27)	'					
verage Speed [km/h]	44.8	67.4	66.2	65.4	66.8	63.8						
Top Speed [km/h]	65.7	68.7	66.8	66.6	67.5	66.4						
Avg. Dist. to Rail [m]	2.0	0.5	1.4	1.3	2.2	4.9						
vg. Stride Freq. [Hz]	2.3	2.7	2.6	2.6	2.6	2.6						
vg. Stride Length [m]	5.4	6.6	6.6	6.6	6.8	6.6						
9 1 8 12 15		8			7		6		5		63.8	- 80 - 60 - 40 - 20
2 - 2.3 2 - 5.4 1 - 0	900m	6.6	2.7	700m	600m	500m	400m	300m	200m 2.6 6.8	100m	0m	- 8 - 6 - 4

500m

400m

300m

200m

Report Created: Sat 18 March 2023 15:36 GMT+10

900m

800m

700m

600m

[] Ranking at each section and finish

-:--- No data available at this section

1000m

NA No data available



0m



Horse/Jockey Name	Isotope
Final Rank	3
Fastest Section Time (Section)	0:08.55 (Overall)
Top Speed [km/h] (Section)	71.3 (1000m)
Race State	Finished



Race 6: EUREKA STUD MILITARY ROSE PLATE - 1110m

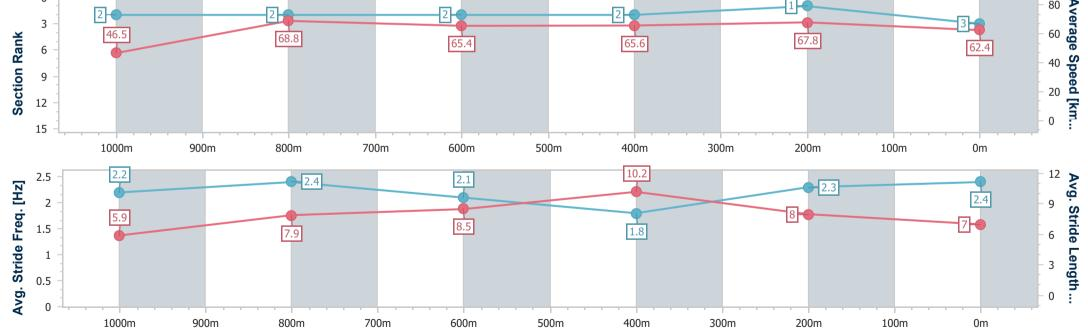


18 March 2023 - 15:10

Track Rating: Soft 5, Weather: Fine, Rail Position: +1.5m Entire Course

BRISBANE RACING CLUB

Section	Overall	1000m	800m	600m	400m	200m			
Section Times	1:03.36 [3] (0:08.55)	0:54.81 [2] (0:10.51)	0:44.30 [2] (0:11.08)	0:33.22 [2] (0:11.04)	0:22.18 [2] (0:10.61)	0:11.57 [1] (0:11.57)			
Average Speed [km/h]	46.5	68.8	65.4	65.6	67.8	62.4			
Top Speed [km/h]	69.8	71.3	68.6	67.7	69.6	67.0		'	
Avg. Dist. to Rail [m]	10.4	3.9	1.2	1.3	0.6	0.8			
Avg. Stride Freq. [Hz]	2.2	2.4	2.1	1.8	2.3	2.4		'	
Avg. Stride Length [m]	5.9	7.9	8.5	10.2	8.0	7.0			



Report Created: Sat 18 March 2023 15:36 GMT+10

[] Ranking at each section and finish

-:--- No data available at this section

NA No data available



Page 4/11



Horse/Jockey Name	Fetch
Final Rank	4
Fastest Section Time (Section)	0:08.52 (Overall)
Top Speed [km/h] (Section)	69.6 (1000m)
Paca State	Finished



Race 6: EUREKA STUD MILITARY ROSE PLATE - 1110m

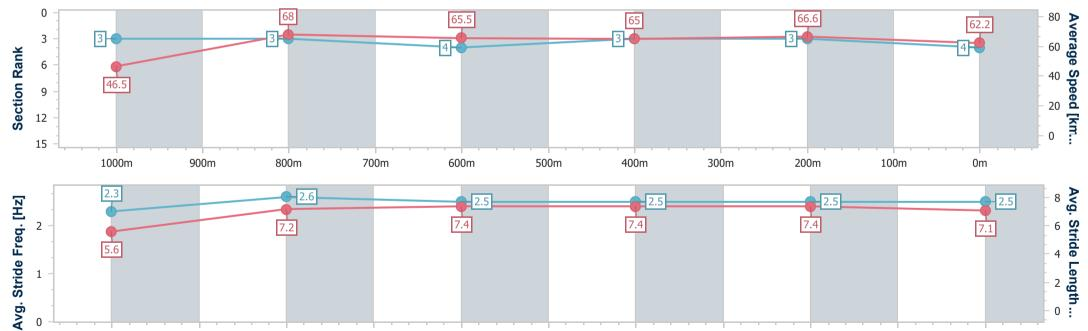


18 March 2023 - 15:10

Track Rating: Soft 5, Weather: Fine, Rail Position: +1.5m Entire Course

BRISBANE RACING CLUB

Section	Overall	1000m	800m	600m	400m	200m
Section Times	1:03.43 [4] (0:08.52)	0:54.91 [3] (0:10.59)	0:44.32 [3] (0:10.98)	0:33.34 [4] (0:11.01)	0:22.33 [3] (0:10.78)	0:11.55 [3] (0:11.55)
Average Speed [km/h]	46.5	68.0	65.5	65.0	66.6	62.2
Top Speed [km/h]	66.2	69.6	66.6	66.1	67.5	65.7
Avg. Dist. to Rail [m]	1.3	0.5	0.4	1.1	0.9	1.6
Avg. Stride Freq. [Hz]	2.3	2.6	2.5	2.5	2.5	2.5
Avg. Stride Length [m]	5.6	7.2	7.4	7.4	7.4	7.1



500m

600m

400m

300m

200m

Report Created: Sat 18 March 2023 15:36 GMT+10

900m

800m

700m

[] Ranking at each section and finish

-:--- No data available at this section

1000m

NA No data available



0m

100m

Page 5/11



Horse/Jockey Name	Compassionate
norse, society nume	Compactionate
Final Rank	5
Fastest Section Time (Section)	0:08.68 (Overall)
Top Speed [km/h] (Section)	69.7 (1000m)
Race State	Finished



Race 6: EUREKA STUD MILITARY ROSE PLATE - 1110m



18 March 2023 - 15:10

Track Rating: Soft 5, Weather: Fine, Rail Position: +1.5m Entire Course

BRISBANE RACING CLUB

Section	Overall	1000m	800m	600m	400m	200m						
Section Times	1:03.59 [5] (0:08.68)	0:54.91 [7] (0:10.65)	0:44.26 [6] (0:10.88)	0:33.38 [6] (0:11.10)	0:22.28 [7] (0:10.84)	0:11.44 [8] (0:11.44)						
Average Speed [km/h]	45.8	67.9	66.8	65.8	66.6	62.9						
Top Speed [km/h]	64.6	69.7	67.9	66.7	67.4	66.4						
Avg. Dist. to Rail [m]	4.8	1.8	2.2	2.5	2.7	5.5						
Avg. Stride Freq. [Hz]	2.4	2.7	2.6	2.6	2.6	2.6						
Avg. Stride Length [m]	5.3	7.0	7.0	7.1	7.0	6.9						
3 - 45.8 6 - 7 - 7 - 7 - 7 - 7 - 7 - 7 - 7 - 7 -		6			6		7		8		5	80 Average Speed [km
1000m	900m	800	m	700m	600m	500m	400m	300m	200m	100m	0m	
2.4 Pred Fred 1 - 5.3		7	2.7		7 2.6		7.1		7 2.6		6.9	8 9 6 Stride Length

500m

400m

300m

200m

Report Created: Sat 18 March 2023 15:36 GMT+10

900m

800m

700m

600m

[] Ranking at each section and finish

-:--- No data available at this section

1000m

NA No data available



0m

Page 6/11



Horse/Jockey Name	Mabel
Final Rank	6
Fastest Section Time (Section)	0:08.91 (Overall)
Top Speed [km/h] (Section)	69.4 (1000m)
Race State	Finished



Race 6: EUREKA STUD MILITARY ROSE PLATE - 1110m



18 March 2023 - 15:10

Track Rating: Soft 5, Weather: Fine, Rail Position: +1.5m Entire Course

BRISBANE RACING CLUB

										Course			
S	Section	Overall	1000m	800m	600m	400m	200m						
Sect	tion Times	1:03.62 [6] (0:08.91)	0:54.71 [9] (0:10.68)	0:44.03 [9] (0:10.94)	0:33.09 [10] (0:10.94)	0:22.15 [9] (0:10.67)	0:11.48 [7] (0:11.48)						
Average	e Speed [km/h]	44.5	67.6	66.3	66.7	67.8	62.9						
Top S	speed [km/h]	65.3	69.4	67.8	68.1	68.4	66.7						
Avg. Di	ist. to Rail [m]	8.6	1.7	1.5	2.4	4.8	7.9						
Avg. Str	ride Freq. [Hz]	2.2	2.5	2.4	2.5	2.5	2.5						
Avg. Stri	ride Length [m]	5.5	7.5	7.5	7.5	7.5	7.1						
Section Rank 3 - 3 - 9 - 12 - 15 - 15 - 15 - 15	9		9	6		10		9		7		62.9	80 Average Speed [km
	1000m	900m	800	lm	700m	600m	500m	400m	300m	200m	100m	0m	
Avg. Stride Freq. [Hz] 2.5 - 1.5 -	5.5		7	.5		7.5		7.5		7.5		7.1	Avg. Stride Length
٠	1000m	900m	80	0m	700m	600m	500m	400m	300m	200m	100m	0m	-

Report Created: Sat 18 March 2023 15:36 GMT+10

[] Ranking at each section and finish

-:--- No data available at this section

NA No data available



Page 7/11



Horse/Jockey Name	Winside
Final Rank	7
Fastest Section Time (Section)	0:08.53 (Overall)
Top Speed [km/h] (Section)	70.1 (1000m)
Pace State	Finished



Race 6: EUREKA STUD MILITARY ROSE PLATE - 1110m

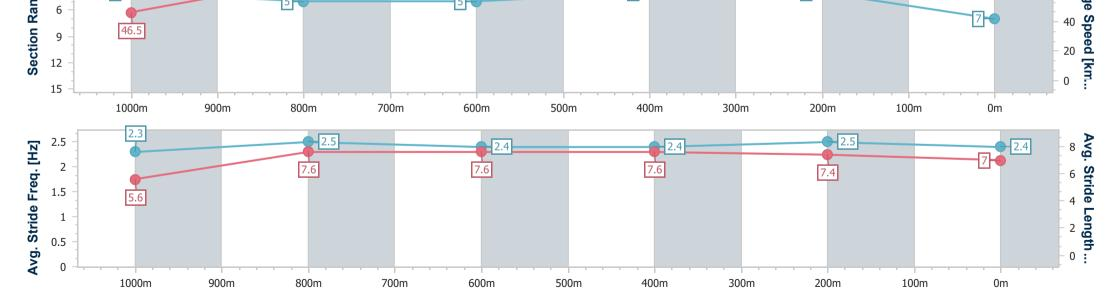


18 March 2023 - 15:10

Track Rating: Soft 5, Weather: Fine, Rail Position: +1.5m Entire Course

BRISBANE RACING CLUB

Section	Overall	1000m	800m	600m	400m	200m				
Section Times	1:03.64 [7] (0:08.53)	0:55.11 [4] (0:10.62)	0:44.49 [5] (0:10.95)	0:33.54 [5] (0:10.98)	0:22.56 [4] (0:10.81)	0:11.75 [4] (0:11.75)				
Average Speed [km/h]	46.5	68.0	65.9	65.7	66.5	61.4				
Top Speed [km/h]	65.6	70.1	68.2	66.8	67.4	65.3				
Avg. Dist. to Rail [m]	3.8	1.5	0.7	0.3	1.3	4.0				
Avg. Stride Freq. [Hz]	2.3	2.5	2.4	2.4	2.5	2.4				
Avg. Stride Length [m]	5.6	7.6	7.6	7.6	7.4	7.0				



Report Created: Sat 18 March 2023 15:36 GMT+10

[] Ranking at each section and finish

-:--- No data available at this section

NA No data available



Page 8/11



Horse/Jockey Name	Motomiss
Final Rank	8
Fastest Section Time (Section)	0:09.21 (Overall)
Top Speed [km/h] (Section)	68.9 (1000m)
Race State	Finished



Race 6: EUREKA STUD MILITARY ROSE PLATE - 1110m



18 March 2023 - 15:10

Track Rating: Soft 5, Weather: Fine, Rail Position: +1.5m Entire Course

BRISBANE RACING CLUB

Section	Overall	1000m	800m	600m	400m	200m						
Section Times	1:03.93 [8] (0:09.21)	0:54.72 [10] (0:10.57)	0:44.15 [10] (0:10.74)	0:33.41 [9] (0:10.98)	0:22.43 [9] (0:10.89)	0:11.54 [9] (0:11.54)	<u>'</u>					
Average Speed [km/h]	43.2	68.1	67.0	65.3	65.8	62.5						
Top Speed [km/h]	65.1	68.9	68.7	66.2	66.8	65.0						
Avg. Dist. to Rail [m]	8.3	1.1	0.4	0.7	1.0	0.5						
Avg. Stride Freq. [Hz]	2.1	2.5	2.5	2.4	2.5	2.4						
Avg. Stride Length [m]	5.8	7.6	7.6	7.5	7.3	7.1						
0 3 6 9 12 15	900m	800		700m	67 9 600m	500m	9 9 400m	300m	9 200m	100m	62.5 0m	- 80 Average Speed [km
2.5 2 1.5 5.8 5.8		7	.6		7.6		7.5		7.3		7.1	Avg. Stride Length
1000m	900m	80	0m	700m	600m	500m	400m	300m	200m	100m	0m	

Report Created: Sat 18 March 2023 15:36 GMT+10

[] Ranking at each section and finish

-:--- No data available at this section

NA No data available



Page 9/11



Horse/Jockey Name	Xtra Gear
Final Rank	9
Fastest Section Time (Section)	0:08.34 (Overall)
Top Speed [km/h] (Section)	70.7 (1000m)
Race State	Finished



Race 6: EUREKA STUD MILITARY ROSE PLATE - 1110m



18 March 2023 - 15:10

Track Rating: Soft 5, Weather: Fine, Rail Position: +1.5m Entire Course

BRISBANE RACING CLUB

Section	Overall	1000m	800m	600m	400m	200m						
Section Times	1:04.03 [9] (0:08.34)	0:55.69 [1] (0:10.46)	0:45.23 [1] (0:10.87)	0:34.36 [1] (0:10.95)	0:23.41 [1] (0:11.05)	0:12.36 [2] (0:12.36)						
Average Speed [km/h]	47.4	68.9	66.3	65.8	64.9	58.3						
Top Speed [km/h]	67.9	70.7	67.3	66.6	66.1	63.0						
Avg. Dist. to Rail [m]	6.1	1.4	0.2	0.4	1.5	2.0						
Avg. Stride Freq. [Hz]	2.2	2.6	2.5	2.5	2.5	2.4			·			
Avg. Stride Length [m]	5.8	7.3	7.3	7.3	7.2	6.8						
0	900m	800		700m	66.3 66.3	500m	65.8 65.8	300m	2 64.9	100m	58.3 9	80 Average Speed [km
2.2 Pred Freq. [Hz]	500111		2.6	700111	7.3	Journ	7.3	300111	2.5	10011	2.4	Avg. Stride Length

500m

400m

300m

200m

Report Created: Sat 18 March 2023 15:36 GMT+10

900m

800m

700m

600m

[] Ranking at each section and finish

-:--- No data available at this section

1000m

NA No data available



0m

Page 10/11



Horse/Jockey Name	Delyth
Final Rank	10
Fastest Section Time (Section)	0:08.68 (Overall)
Top Speed [km/h] (Section)	70.7 (1000m)
Race State	Finished



Race 6: EUREKA STUD MILITARY ROSE PLATE - 1110m



18 March 2023 - 15:10

Track Rating: Soft 5, Weather: Fine, Rail Position: +1.5m Entire Course

BRISBANE RACING CLUB

Section	Overall	1000m	800m	600m	400m	200m						
Section Times	1:04.95 [10] (0:08.68)	0:56.27 [5] (0:10.45)	0:45.82 [4] (0:10.92)	0:34.90 [3] (0:11.19)	0:23.71 [5] (0:11.24)	0:12.47 [10] (0:12.47)						
Average Speed [km/h]	45.7	69.1	66.7	65.1	64.4	57.8						
Top Speed [km/h]	65.8	70.7	68.5	66.2	65.2	63.3						
Avg. Dist. to Rail [m]	7.6	2.5	2.4	2.2	3.4	3.6						
Avg. Stride Freq. [Hz]	2.2	2.5	2.4	2.4	2.4	2.3		·	·	·		
Avg. Stride Length [m]	5.6	7.7	7.6	7.5	7.4	7.2						
3 - 6 - 45.7 9 12 - 45.7 15 - 15 - 15 - 15 - 15 - 15 - 15 - 15		4			3		5		10		57.8	80 Average Speed [km
2.5 2.2 2.2 2.2 2.2 2.5 2.2 2.5	900m	800	2.5 .7	700m	7.6	500m	400m	300m	200m	100m	0m 2.3 7.2	Avg. Stride Length

500m

400m

300m

200m

Report Created: Sat 18 March 2023 15:36 GMT+10

900m

800m

700m

600m

[] Ranking at each section and finish

-:--- No data available at this section

1000m

NA No data available



0m