

Race 4: FRESH SELECTIONS QTIS Two-Year-Old Handicap - 1000m



15 April 2023 - 13:29

Track Rating: Good 4, Weather: Fine, Rail Position: +3m Entire Course

Section Field						Overall 0:58.30 (0:13.59)	800m 0:44.71 (0:10.64)	600m 0:34.07 (0:11.28)	400m 0:22.79 (0:11.04)	200m 0:11.75 (0:11.75)		Last 600m 0:34.07	
Rank	TAB	Horse/Jockey	Barrier	Top Speed [km/h]	Fastest Section						Margin		Distance Travelled [m]
1	2	ROTHGO	2	67.6	0:10.84	0:58.30 [1]	0:44.54 [4]	0:33.70 [4]	0:22.47 [3]	0:11.53 [3]	0:58.30	0:33.70	
		Georgina Cartwright		800m	800m	(0:13.76)	(0:10.84)	(0:11.23)	(0:10.94)	(0:11.53)			
2	8	GLASS OF ROSE	17	71.6	0:10.65	0:58.35 [2]	0:44.74 [1]	0:34.09 [2]	0:22.79 [2]	0:11.79 [2]	0.3L	0:34.09	-5
		Rikki Jamieson		800m	800m	(0:13.61)	(0:10.65)	(0:11.30)	(0:11.00)	(0:11.79)			
3	1	MISHANI GANGSTER	16	70.1	0:10.53	0:58.45 [3]	0:44.75 [3]	0:34.22 [1]	0:22.94 [1]	0:11.90 [1]	0.9L	0:34.22	-3
		Cejay Graham		800m	800m	(0:13.70)	(0:10.53)	(0:11.28)	(0:11.04)	(0:11.90)			
4	9	ABOUNDING	15	69.5	0:10.72	0:58.66 [4]	0:44.70 [6]	0:33.98 [5]	0:22.82 [4]	0:11.95 [4]	2.16L	0:33.98	+1
		Damien Thornton		800m	800m	(0:13.96)	(0:10.72)	(0:11.16)	(0:10.87)	(0:11.95)			
5	12	SALT LAKE BETTY	4	68.4	0:10.79	0:58.93 [5]	0:44.97 [7]	0:34.18 [7]	0:22.98 [8]	0:11.93 [8]	3.75L	0:34.18	+1
		Jim Byrne		800m	800m	(0:13.96)	(0:10.79)	(0:11.20)	(0:11.05)	(0:11.93)			
6	3	SONNY DAZE	18	69.0	0:10.78	0:58.94 [6]	0:44.67 [8]	0:33.89 [8]	0:22.92 [7]	0:12.05 [5]	3.79L	0:33.89	+0
		Boris Thornton		800m	800m	(0:14.27)	(0:10.78)	(0:10.97)	(0:10.87)	(0:12.05)			
7	4	TORQUE I TEE	3	70.0	0:10.79	0:59.23 [7]	0:45.64 [2]	0:34.85 [3]	0:23.49 [5]	0:12.37 [7]	5.5L	0:34.85	-6
		Justin Huxtable		800m	800m	(0:13.59)	(0:10.79)	(0:11.36)	(0:11.12)	(0:12.37)			
8	11	PLATINUM LIES	10	69.8	0:10.75	0:59.26 [8]	0:45.34 [5]	0:34.59 [6]	0:23.41 [6]	0:12.37 [6]	5.65L	0:34.59	-7
		Nikita Beriman		800m	800m	(0:13.92)	(0:10.75)	(0:11.18)	(0:11.04)	(0:12.37)			

Scratched: Tricketeer (#5), Rubaahy (#6), Szabo (#7), Avone (#10), The Little Sparrow (#13), Addriel (#14), King Yoshi (#15), Araminta (#16), Beebee (#17), Final Mission (#18), Gregarious (#19)

Report Created: Sat 15 April 2023 13:37 GMT+10 (Note: Timing is based on position data)

[] Ranking at each section and finish .:-..- No data available at this section

No data available

NA

ection

SCN Saddle cloth number
DNF Did not finish
DNT Did not track





Horse/Jockey Name	Rothgo
Final Rank	1
Fastest Section Time (Section)	0:10.84 (800m)
Top Speed [km/h] (Section)	67.6 (800m)
Race State	Finished



Race 4: FRESH SELECTIONS QTIS Two-Year-Old Handicap -1000m



15 April 2023 - 13:29

Course

RACING CLUB Track Rating: Good 4, Weather: Fine, Rail Position: +3m Entire

									Course		
Section	Overall	800m	600m	400m	200m						
Section Times	0:58.30 [1] (0:13.76)	0:44.54 [4] (0:10.84)	0:33.70 [4] (0:11.23)	0:22.47 [3] (0:10.94)	0:11.53 [3] (0:11.53)						
Average Speed [km/h]	52.9	66.3	64.1	65.9	62.6						
Top Speed [km/h]	66.8	67.6	66.6	67.3	66.6						
Avg. Dist. to Rail [m]	1.3	0.4	0.7	1.3	2.6						
Avg. Stride Freq. [Hz]	2.4	2.5	2.4	2.5	2.4		·				
Avg. Stride Length [m]	6.1	7.4	7.5	7.4	7.2						
0 - 4 - 52.9			66.3			64.1		65.9		62	- 40 peed km
800m	70	00m	600m	50	00m	400m	300n	m 200m	100r	m 0	n
2.5 - 2.5 -	4		7.4			7.5		7.4	5	[2.4 8 vg. Stride Length

400m

300m

200m

Report Created: Sat 15 April 2023 13:37 GMT+10

700m

600m

500m

Ranking at each section and finish []

No data available at this section -:----

800m

No data available NA



0m

Page 2/9

100m



Horse/Jockey Name	Glass Of Rose
Final Rank	2
Fastest Section Time (Section)	0:10.65 (800m)
Top Speed [km/h] (Section)	71.6 (800m)
Race State	Finished



Race 4: FRESH SELECTIONS QTIS Two-Year-Old Handicap -1000m



Track Course

15 April 2023 - 13:29	BRISBANE
Rating: Good 4, Weather: Fine, Rail Position: +3m Entire	RACING CLUB
0	

											Course		
5	Section	Overall	800m	600m	400m	200m							
Sec	tion Times	0:58.35 [2] (0:13.61)	0:44.74 [1] (0:10.65)	0:34.09 [2] (0:11.30)	0:22.79 [2] (0:11.00)	0:11.79 [2] (0:11.79)							
Average	e Speed [km/h]	53.0	67.0	64.0	65.2	60.3							
Top S	speed [km/h]	70.9	71.6	68.4	66.8	65.6							
Avg. Di	ist. to Rail [m]	7.0	5.9	2.5	3.7	0.7							
Avg. St	ride Freq. [Hz]	2.4	2.6	2.5	2.5	2.4			'	'			
Avg. Str	ride Length [m]	6.1	7.2	7.2	7.2	6.9							
8 Ction Rank 10 - 15 - 15 - 20 -	53 800m	70	00m	67 600m		00m	64 400m	300r		65.2 200m	100m	60.3	80 Average Speed [km
Avg. Stride Freq. [Hz]	2.4	70	JOH	7.2	J	JULI	7.2	3001		7.2	100111	0m 2.4 6.9	Avg. Stride Length
4 0 —	800m	700	0m	600m	50)0m	400m	3001	n	200m	100m	0m	

Report Created: Sat 15 April 2023 13:37 GMT+10

[] Ranking at each section and finish

No data available at this section -:----

No data available NA





Horse/Jockey Name	Mishani Gangster
Final Rank	3
Fastest Section Time (Section)	0:10.53 (800m)
Top Speed [km/h] (Section)	70.1 (800m)
Race State	Finished



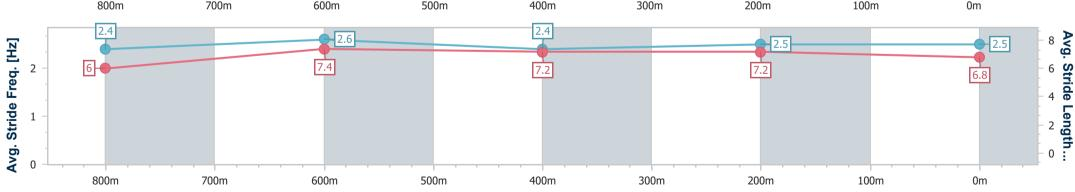
Race 4: FRESH SELECTIONS QTIS Two-Year-Old Handicap -1000m



Track R

15 April 2023 - 13:29	DRISDANE
Rating: Good 4, Weather: Fine, Rail Position: +3m Entire	RACING CLUB

									g ,	Course			
Section	Overall	800m	600m	400m	200m								
Section Times	0:58.45 [3] (0:13.70)	0:44.75 [3] (0:10.53)	0:34.22 [1] (0:11.28)	0:22.94 [1] (0:11.04)	0:11.90 [1] (0:11.90)								
verage Speed [km/h]	52.8	68.2	63.4	65.3	60.5								
Top Speed [km/h]	69.2	70.1	68.2	66.7	66.6								
Avg. Dist. to Rail [m]	4.3	1.5	1.5	1.3	2.0								
vg. Stride Freq. [Hz]	2.4	2.6	2.4	2.5	2.5								
vg. Stride Length [m]	6.0	7.4	7.2	7.2	6.8								
0 - 5 - 10 - 15 - 20 -			68.2			63.4			65.3			60.5	- 8 - 6 - 4 - 2
800m	70	00m	600m	50	00m	400m	30	00m	200m	100ı	n	0m	
2.4			2.6			2.4			2.5			2.5	-
2 - 6			7.4			7.2			7.2			6.8	-



Report Created: Sat 15 April 2023 13:37 GMT+10

Ranking at each section and finish []

No data available at this section -:----

No data available NA



Page 4/9



Horse/Jockey Name	Abounding
Final Rank	4
Fastest Section Time (Section)	0:10.72 (800m)
Top Speed [km/h] (Section)	69.5 (800m)
Paca State	Finished



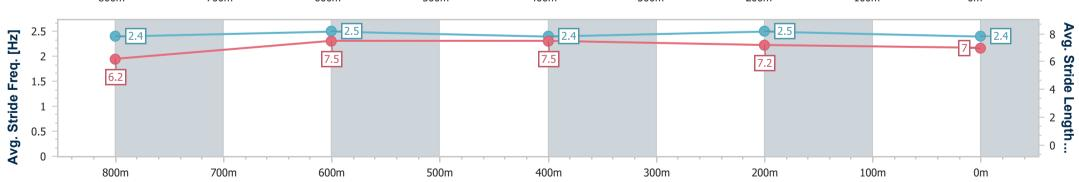
Race 4: FRESH SELECTIONS QTIS Two-Year-Old Handicap - 1000m



Track R

	SBANE
Rating: Good 4, Weather: Fine, Rail Position: +3m Entire	ING CLUB

									,	Course			
Section	Overall	800m	600m	400m	200m								
Section Times	0:58.66 [4] (0:13.96)	0:44.70 [6] (0:10.72)	0:33.98 [5] (0:11.16)	0:22.82 [4] (0:10.87)	0:11.95 [4] (0:11.95)								
Average Speed [km/h]	52.4	67.5	65.0	65.4	60.2								
Top Speed [km/h]	67.1	69.5	68.6	68.1	65.9								
Avg. Dist. to Rail [m]	4.2	3.4	3.2	6.1	4.7								
Avg. Stride Freq. [Hz]	2.4	2.5	2.4	2.5	2.4								
Avg. Stride Length [m]	6.2	7.5	7.5	7.2	7.0								
0 5 10 15 20			67.5			4			4			60.2	- 8 - 6 - 4 - 2
800m	70	00m	600m	50	00m	400m	30	0m	200m	10	0m	0m	
2.5			2.5]		2.4			2.5			2.4	- :



Report Created: Sat 15 April 2023 13:37 GMT+10

Ranking at each section and finish []

No data available at this section -:----

No data available NA





Horse/Jockey Name	Salt Lake Betty
Final Rank	5
Fastest Section Time (Section)	0:10.79 (800m)
Top Speed [km/h] (Section)	68.4 (800m)
Race State	Finished



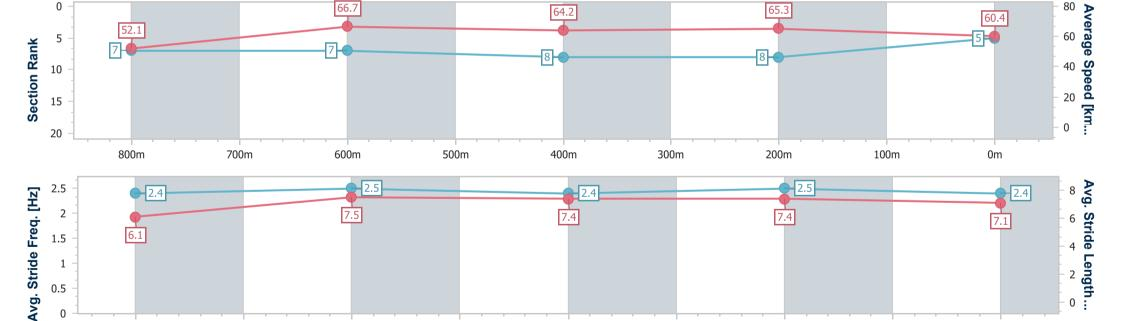
Race 4: FRESH SELECTIONS QTIS Two-Year-Old Handicap - 1000m



15 April 2023 - 13:29

Track Rating: Good 4, Weather: Fine, Rail Position: +3m Entire Course

Section	Overall	800m	600m	400m	200m
Section Times	0:58.93 [5] (0:13.96)	0:44.97 [7] (0:10.79)	0:34.18 [7] (0:11.20)	0:22.98 [8] (0:11.05)	0:11.93 [8] (0:11.93)
Average Speed [km/h]	52.1	66.7	64.2	65.3	60.4
Top Speed [km/h]	67.0	68.4	67.8	66.9	65.9
Avg. Dist. to Rail [m]	2.4	1.5	0.6	3.6	3.7
Avg. Stride Freq. [Hz]	2.4	2.5	2.4	2.5	2.4
Avg. Stride Length [m]	6.1	7.5	7.4	7.4	7.1



400m

300m

200m

Report Created: Sat 15 April 2023 13:37 GMT+10

700m

600m

500m

[] Ranking at each section and finish

-:--- No data available at this section

800m

NA No data available



0m

Page 6/9

100m



Horse/Jockey Name	Sonny Daze
Final Rank	6
Fastest Section Time (Section)	0:10.78 (800m)
Top Speed [km/h] (Section)	69.0 (800m)
Race State	Finished



Race 4: FRESH SELECTIONS QTIS Two-Year-Old Handicap - 1000m



15 April 2023 - 13:29

Track Rating: Good 4, Weather: Fine, Rail Position: +3m Entire Course

BRISBANE RACING CLUB

											Course		
Section	on	Overall	800m	600m	400m	200m							
Section T	Γimes	0:58.94 [6] (0:14.27)	0:44.67 [8] (0:10.78)	0:33.89 [8] (0:10.97)	0:22.92 [7] (0:10.87)	0:12.05 [5] (0:12.05)							
Average Spe	ed [km/h]	51.2	66.9	65.9	66.0	59.6							
Top Speed	[km/h]	66.4	69.0	68.6	67.9	66.2							
Avg. Dist. to	Rail [m]	7.6	3.3	1.6	5.8	6.8							
Avg. Stride F	req. [Hz]	2.2	2.4	2.3	2.5	2.3							
Avg. Stride L	ength [m]	6.3	7.7	7.9	7.5	7.1							
8 cction Rank 10 - 15 - 20 - 20 - 20 - 20 - 20 - 20 - 20 - 2	51.2 8	70	00m	66.9 8	50	00m	65.9 7	3(00m	200m	100m	59.6 6	80 Average Speed [km
	000111	70	JOH	000111	50	JOH		30	JOH	200111	100111		
Avg. Stride Freq. [Hz] 2.5 1.5 0.5 0.5	6.3			7.7			7.9			7.5		7.1	Avg. Stride Length
4 0 —	800m	7	00m	600m	5	00m	400m	3	300m	200m	100m	0m	

Report Created: Sat 15 April 2023 13:37 GMT+10

[] Ranking at each section and finish

-:--- No data available at this section

NA No data available



Page 7/9



Horse/Jockey Name	Torque I Tee
Final Rank	7
Fastest Section Time (Section)	0:10.79 (800m)
Top Speed [km/h] (Section)	70.0 (800m)
Race State	Finished



Race 4: FRESH SELECTIONS QTIS Two-Year-Old Handicap -1000m



15 April 2023 - 13:29

Track Rating: Good 4, Weather: Fine, Rail Position: +3m Entire

RACING CLUB

	Julio		i illionou					Traok Na	iiig. Good 4, we	Course	iii i ositioii. •oii		
Section	Overall	800m	600m	400m	200m								
Section Times	0:59.23 [7] (0:13.59)	0:45.64 [2] (0:10.79)	0:34.85 [3] (0:11.36)	0:23.49 [5] (0:11.12)	0:12.37 [7] (0:12.37)								
Average Speed [km/h]	53.2	66.6	62.8	63.5	58.1								
Top Speed [km/h]	68.2	70.0	66.0	66.6	64.5								
Avg. Dist. to Rail [m]	2.4	2.1	0.7	1.6	1.9								
Avg. Stride Freq. [Hz]	2.4	2.5	2.4	2.5	2.4								
Avg. Stride Length [m]	6.3	7.5	7.2	7.0	6.8								
5 - 10 - 53.2 15 - 20 - 800m	7	00m	66.6 600m	50	00m	400m	30	00m	200m	10	00m	7 7 0m	80 Average Speed [km
2.5 2 2 2 2 2 2 2 2 2 2 2 2 2 2 2 2 2 2	.4		7.5			7.2			7 2.5			6.8	8 6 4 2 0 0

400m

300m

200m

Report Created: Sat 15 April 2023 13:37 GMT+10

700m

600m

500m

Ranking at each section and finish []

No data available at this section -:----

800m

No data available NA



0m

100m



Horse/Jockey Name	Platinum Lies
Final Rank	8
Fastest Section Time (Section)	0:10.75 (800m)
Top Speed [km/h] (Section)	69.8 (800m)
Race State	Finished



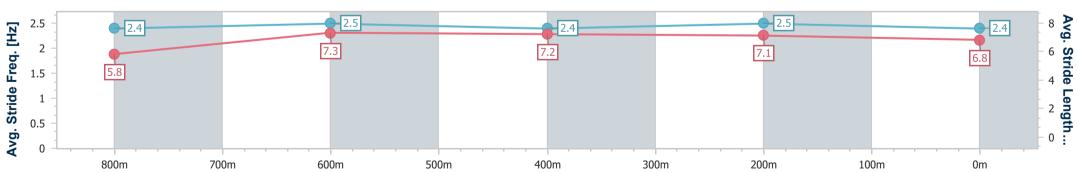
Race 4: FRESH SELECTIONS QTIS Two-Year-Old Handicap - 1000m



Track

15 April 2023 - 13:29	BRISBANE
k Rating: Good 4, Weather: Fine, Rail Position: +3m Entire	RACING CLUB
Course	

Nacc	Otate		imisiica					Track Rating. Good 4, 1	Course	osition. • Sin Entire	
Section	Overall	800m	600m	400m	200m						
Section Times	0:59.26 [8] (0:13.92)	0:45.34 [5] (0:10.75)	0:34.59 [6] (0:11.18)	0:23.41 [6] (0:11.04)	0:12.37 [6] (0:12.37)						
Average Speed [km/h]	51.4	66.8	63.6	64.8	57.9						
Top Speed [km/h]	68.3	69.8	67.3	67.7	64.3						
Avg. Dist. to Rail [m]	3.5	3.0	1.8	3.2	3.6						
Avg. Stride Freq. [Hz]	2.4	2.5	2.4	2.5	2.4						
Avg. Stride Length [m]	5.8	7.3	7.2	7.1	6.8						
0 - 5 - 5 - 10 - 15 - 20 -			66.8			63.6		6		57.9	- 80 Average - 60 ge - 40 pee 60 [Kill 10 10 10 10 10 10 10
800m	70	00m	600m	50)0m	400m	300m	200m	100m	0m	
2.5	4		7.3	<u> </u>		7.2		7.1	.5	[2	8 29 6 29



Report Created: Sat 15 April 2023 13:37 GMT+10

Ranking at each section and finish []

No data available at this section -:----

No data available NA

