

Toowoomba QLD Professional

Race 1: TAB BETS FRIENDS QTIS Two-Year-Old Handicap - 1100m

26 April 2023 - 12:33



Track Rating: Good 4, Weather: Fine, Rail Position: True Entire

Section Field		3				Overall 1:06.41 (0:08.29)	1000m 0:58.12 (0:11.37)	800m 0:46.75 (0:11.62)	600m 0:35.13 (0:11.72)	400m 0:23.41 (0:11.67)	200m 0:11.74 (0:11.74)		Last 600m 0:35.13	
Rank	TAB	B Horse/Jockey	Barrier	Top Speed [km/h]	Fastest Section							Margin		Distance Travelled [m]
1	3	MISS JOELENE	4	64.6	0:08.30	1:06.41 [1]	0:58.11 [2]	0:46.66 [2]	0:35.06 [2]	0:23.29 [2]	0:11.74 [2]	1:06.41	0:35.06	
		James Orman		1000m	Overall	(0:08.30)	(0:11.45)	(0:11.60)	(0:11.77)	(0:11.55)	(0:11.74)			
2	1	TRICKETEER	3	65.0	0:08.29	1:06.58 [2]	0:58.29 [1]	0:46.92 [1]	0:35.30 [1]	0:23.58 [1]	0:11.91 [1]	1L	0:35.30	-2
		Angela Jones		1000m	Overall	(0:08.29)	(0:11.37)	(0:11.62)	(0:11.72)	(0:11.67)	(0:11.91)			
3	5	HEROIC SOPHIE	1	64.8	0:08.41	1:07.05 [3]	0:58.64 [3]	0:47.15 [3]	0:35.53 [3]	0:23.73 [4]	0:12.02 [3]	3.5L	0:35.53	-3
		Ben Thompson		1000m	Overall	(0:08.41)	(0:11.49)	(0:11.62)	(0:11.80)	(0:11.71)	(0:12.02)			
4	4	YELLOWSTONE BETH	5	64.9	0:08.51	1:07.37 [4]	0:58.86 [4]	0:47.38 [4]	0:35.81 [4]	0:24.09 [3]	0:12.27 [4]	5.3L	0:35.81	+2
		Cejay Graham		1000m	Overall	(0:08.51)	(0:11.48)	(0:11.57)	(0:11.72)	(0:11.82)	(0:12.27)			
5	6	MISS CANTIK	6	66.4	0:08.66	1:07.99 [5]	0:59.33 [5]	0:47.91 [5]	0:36.23 [5]	0:24.43 [5]	0:12.44 [5]	8.8L	0:36.23	-1
		Samantha Collett		1000m	Overall	(0:08.66)	(0:11.42)	(0:11.68)	(0:11.80)	(0:11.99)	(0:12.44)			

Scratched: Gypsy Power (#2)

Report Created: Wed 26 April 2023 13:13 GMT+10 (Note: Timing is based on position data)

[] Ranking at each section and finish No data available at this section No data available

NA

SCN Saddle cloth number DNF Did not finish DNT Did not track





Horse/Jockey Name Miss Joelene Final Rank 1 Fastest Section Time (Section) 0:08.30 (Overall) Top Speed [km/h] (Section) 64.6 (1000m) Race State Finished



Toowoomba QLD Professional

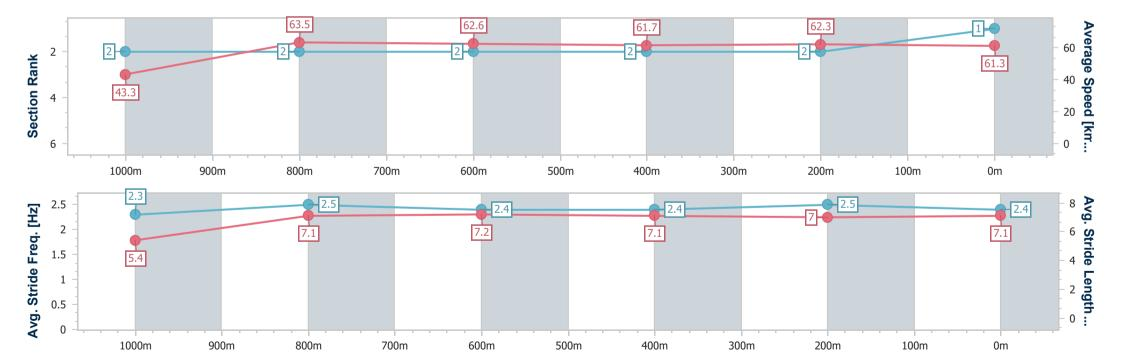
Race 1: TAB BETS FRIENDS QTIS Two-Year-Old Handicap - 1100m



26 April 2023 - 12:33

Track Rating: Good 4, Weather: Fine, Rail Position: True Entire

Section	Overall	1000m	800m	600m	400m	200m				
Section Times	1:06.41 [1] (0:08.30)	0:58.11 [2] (0:11.45)	0:46.66 [2] (0:11.60)	0:35.06 [2] (0:11.77)	0:23.29 [2] (0:11.55)	0:11.74 [2] (0:11.74)				
Average Speed [km/h]	43.3	63.5	62.6	61.7	62.3	61.3				
Top Speed [km/h]	62.5	64.6	63.7	63.8	63.2	62.2				
Avg. Dist. to Rail [m]	5.8	3.6	2.2	1.8	0.4	0.6				
Avg. Stride Freq. [Hz]	2.3	2.5	2.4	2.4	2.5	2.4				
Avg. Stride Length [m]	5.4	7.1	7.2	7.1	7.0	7.1				



Report Created: Wed 26 April 2023 13:13 GMT+10

[] Ranking at each section and finish

-:--- No data available at this section





Horse/Jockey Name Final Rank 2 Fastest Section Time (Section) Top Speed [km/h] (Section) Race State Tricketeer 0:08.29 (Overall) 65.0 (1000m) Finished



Toowoomba QLD Professional

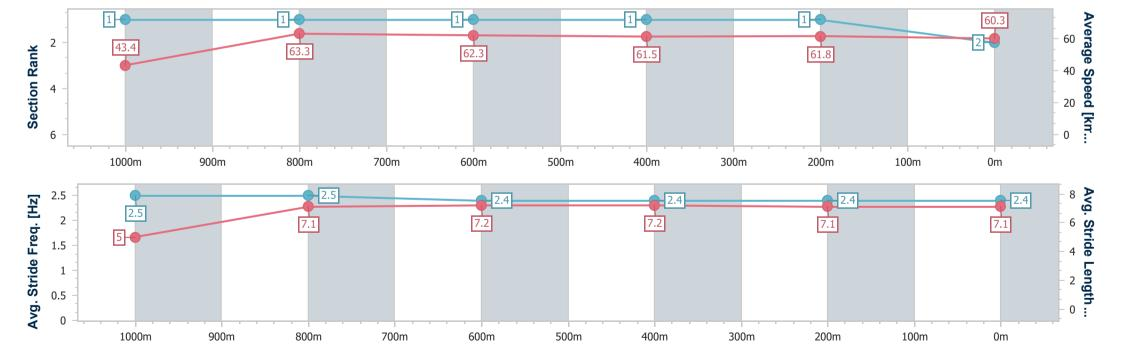
Race 1: TAB BETS FRIENDS QTIS Two-Year-Old Handicap - 1100m



26 April 2023 - 12:33

Track Rating: Good 4, Weather: Fine, Rail Position: True Entire

Section	Overall	1000m	800m	600m	400m	200m
Section Times	1:06.58 [2] (0:08.29)	0:58.29 [1] (0:11.37)	0:46.92 [1] (0:11.62)	0:35.30 [1] (0:11.72)	0:23.58 [1] (0:11.67)	0:11.91 [1] (0:11.91)
Average Speed [km/h]	43.4	63.3	62.3	61.5	61.8	60.3
Top Speed [km/h]	62.3	65.0	63.9	62.7	63.0	62.4
Avg. Dist. to Rail [m]	3.5	0.6	1.2	0.5	0.6	0.6
Avg. Stride Freq. [Hz]	2.5	2.5	2.4	2.4	2.4	2.4
Avg. Stride Length [m]	5.0	7.1	7.2	7.2	7.1	7.1



Report Created: Wed 26 April 2023 13:13 GMT+10

[] Ranking at each section and finish

-:--- No data available at this section





Horse/Jockey Name Final Rank Fastest Section Time (Section) Top Speed [km/h] (Section) Race State Heroic Sophie 0:08.41 (Overall) 64.8 (1000m) Finished



Toowoomba QLD Professional

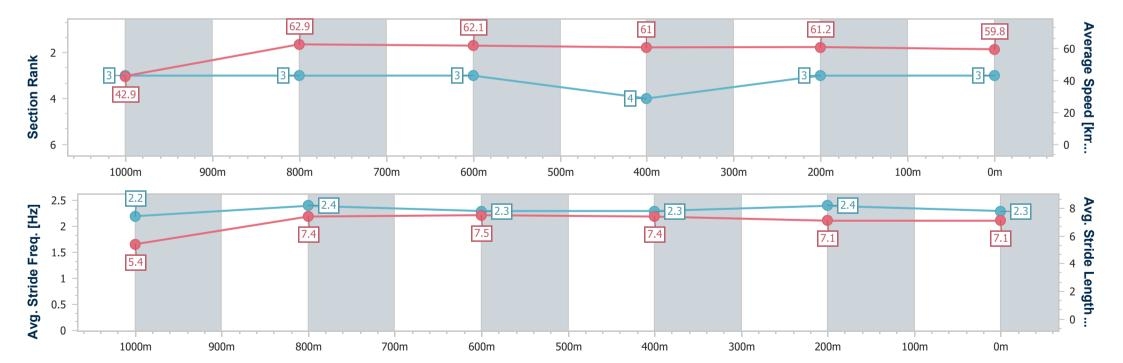
Race 1: TAB BETS FRIENDS QTIS Two-Year-Old Handicap - 1100m



26 April 2023 - 12:33

Track Rating: Good 4, Weather: Fine, Rail Position: True Entire

Section	Overall	1000m	800m	600m	400m	200m
Section Times	1:07.05 [3] (0:08.41)	0:58.64 [3] (0:11.49)	0:47.15 [3] (0:11.62)	0:35.53 [3] (0:11.80)	0:23.73 [4] (0:11.71)	0:12.02 [3] (0:12.02)
Average Speed [km/h]	42.9	62.9	62.1	61.0	61.2	59.8
Top Speed [km/h]	60.0	64.8	63.0	62.8	62.1	60.9
Avg. Dist. to Rail [m]	2.5	1.6	0.6	0.3	0.8	0.7
Avg. Stride Freq. [Hz]	2.2	2.4	2.3	2.3	2.4	2.3
Avg. Stride Length [m]	5.4	7.4	7.5	7.4	7.1	7.1



Report Created: Wed 26 April 2023 13:13 GMT+10

[] Ranking at each section and finish

-:--- No data available at this section





Horse/Jockey Name Yellowstone Beth Final Rank 4 Fastest Section Time (Section) Top Speed [km/h] (Section) Race State Finished



Toowoomba QLD Professional

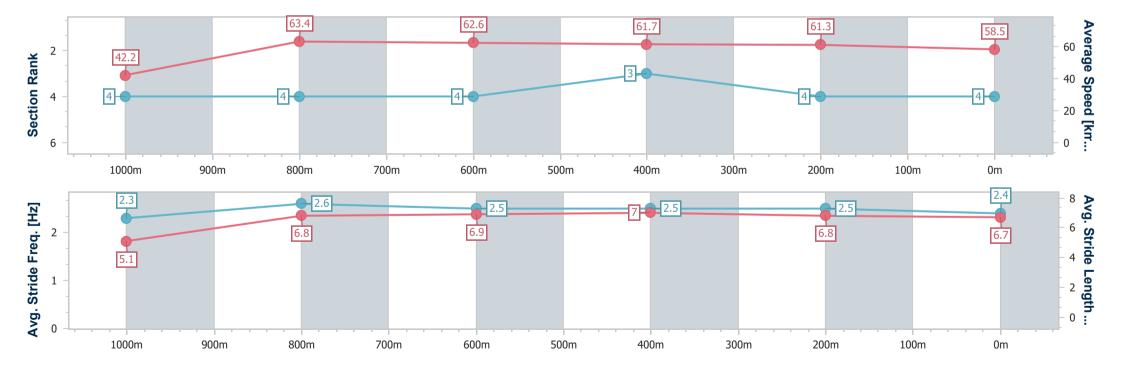
Race 1: TAB BETS FRIENDS QTIS Two-Year-Old Handicap - 1100m



26 April 2023 - 12:33

Track Rating: Good 4, Weather: Fine, Rail Position: True Entire

Section	Overall	1000m	800m	600m	400m	200m
Jection	Overall	1000111	000111	000111	400111	200111
Section Times	1:07.37 [4] (0:08.51)	0:58.86 [4] (0:11.48)	0:47.38 [4] (0:11.57)	0:35.81 [4] (0:11.72)	0:24.09 [3] (0:11.82)	0:12.27 [4] (0:12.27)
Average Speed [km/h]	42.2	63.4	62.6	61.7	61.3	58.5
Top Speed [km/h]	62.8	64.9	64.1	62.8	61.9	61.2
Avg. Dist. to Rail [m]	5.7	3.7	1.5	0.7	2.4	4.1
Avg. Stride Freq. [Hz]	2.3	2.6	2.5	2.5	2.5	2.4
Avg. Stride Length [m]	5.1	6.8	6.9	7.0	6.8	6.7



Report Created: Wed 26 April 2023 13:13 GMT+10

[] Ranking at each section and finish

-:--- No data available at this section

NA No data available



Page 5/6



Horse/Jockey Name	Miss Cantik
Final Rank	5
Fastest Section Time (Section)	0:08.66 (Overall)
Top Speed [km/h] (Section)	66.4 (1000m)
Race State	Finished



Toowoomba QLD Professional

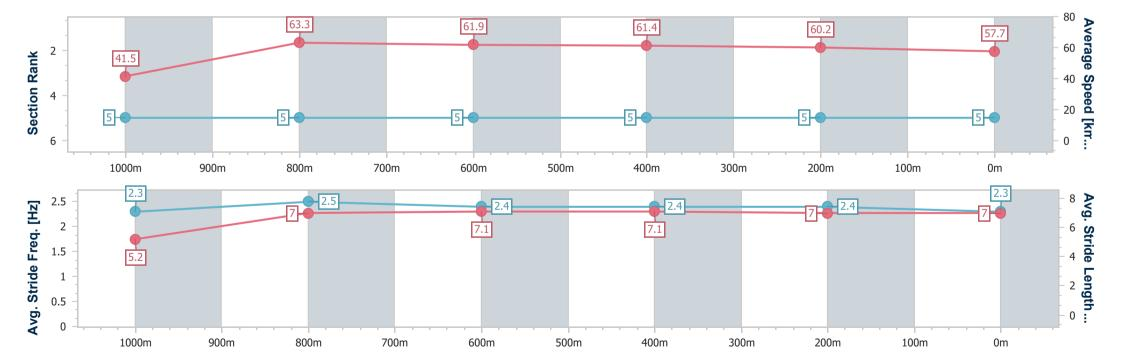
Race 1: TAB BETS FRIENDS QTIS Two-Year-Old Handicap - 1100m



26 April 2023 - 12:33

Track Rating: Good 4, Weather: Fine, Rail Position: True Entire

Section	Overall	1000m	800m	600m	400m	200m			
Section Times	1:07.99 [5] (0:08.66)	0:59.33 [5] (0:11.42)	0:47.91 [5] (0:11.68)	0:36.23 [5] (0:11.80)	0:24.43 [5] (0:11.99)	0:12.44 [5] (0:12.44)			
Average Speed [km/h]	41.5	63.3	61.9	61.4	60.2	57.7			
Top Speed [km/h]	60.3	66.4	62.9	63.2	61.6	60.0			
Avg. Dist. to Rail [m]	5.4	1.6	0.9	1.5	0.9	0.5			
Avg. Stride Freq. [Hz]	2.3	2.5	2.4	2.4	2.4	2.3			
Avg. Stride Length [m]	5.2	7.0	7.1	7.1	7.0	7.0			



Report Created: Wed 26 April 2023 13:13 GMT+10

[] Ranking at each section and finish

-:--- No data available at this section

