

Race 4: LADBROKES DALRELLO STAKES - 1000m





Track Rating: Good 4, Weather: Fine, Rail Position: +5m Entire Course

Sectio		i.				Overall 0:58.17 (0:12.95)	800m 0:45.22 (0:10.80)	600m 0:34.42 (0:11.47)	400m 0:22.95 (0:11.14)	200m 0:11.81 (0:11.81)		Last 600m 0:34.42	
Rank	TAB	Horse/Jockey	Barrier	Top Speed [km/h]	Fastest Section						Margin		Distance Travelled [m]
1	10	APPIN GIRL	2	69.0	0:10.96	0:58.17 [1]	0:45.01 [4]	0:34.05 [3]	0:22.76 [4]	0:11.78 [2]	0:58.17	0:34.05	
		Boris Thornton		Overall	800m	(0:13.16)	(0:10.96)	(0:11.29)	(0:10.98)	(0:11.78)			
2	5	SHE'S A ROGUE	1	68.0	0:11.01	0:58.45 [2]	0:45.45 [2]	0:34.44 [2]	0:23.18 [2]	0:12.09 [1]	1.63L	0:34.44	+1
		Kyle Wilson-Taylor		Overall	800m	(0:13.00)	(0:11.01)	(0:11.26)	(0:11.09)	(0:12.09)			
3	1	CIFRADO	10	69.3	0:10.74	0:58.56 [3]	0:44.95 [7]	0:34.21 [8]	0:22.86 [8]	0:11.93 [7]	2.3L	0:34.21	+6
		Damien Thornton		Overall	800m	(0:13.61)	(0:10.74)	(0:11.35)	(0:10.93)	(0:11.93)			
4	4	PARTY FOR TWO	3	71.8	0:10.66	0:58.69 [4]	0:45.01 [8]	0:34.35 [7]	0:23.30 [3]	0:12.24 [4]	3.03L	0:34.35	-4
		Ben Thompson		800m	800m	(0:13.68)	(0:10.66)	(0:11.05)	(0:11.06)	(0:12.24)			
5	8	TIGER SHARK	9	68.5	0:10.80	0:58.74 [5]	0:45.41 [6]	0:34.42 [5]	0:23.08 [7]	0:12.28 [5]	3.33L	0:34.42	+8
		Nikita Beriman		Overall	400m	(0:13.33)	(0:10.99)	(0:11.34)	(0:10.80)	(0:12.28)			
6	7	SZABO	6	68.0	0:10.99	0:58.81 [6]	0:45.48 [5]	0:34.49 [6]	0:23.24 [5]	0:12.23 [6]	3.75L	0:34.49	+2
		Billie-Rose Andrew		Overall	800m	(0:13.33)	(0:10.99)	(0:11.25)	(0:11.01)	(0:12.23)			
7	9	LINE OF LAW	4	70.2	0:10.80	0:58.88 [7]	0:45.93 [1]	0:35.13 [1]	0:23.66 [1]	0:12.45 [3]	4.15L	0:35.13	+5
		Tim Clark		Overall	800m	(0:12.95)	(0:10.80)	(0:11.47)	(0:11.21)	(0:12.45)			
8	6	TENGUN READY	5	69.4	0:11.03	0:58.91 [8]	0:45.80 [3]	0:34.77 [4]	0:23.31 [6]	0:12.14 [8]	4.34L	0:34.77	+10
		Jim Byrne		Overall	800m	(0:13.11)	(0:11.03)	(0:11.46)	(0:11.17)	(0:12.14)			

Scratched: Limero (#2), Armed Forces (#3)

Report Created: Sat 29 April 2023 14:03 GMT+10 (Note: Timing is based on position data)

[] Ranking at each section and finish No data available at this section No data available

NA

SCN Saddle cloth number DNF Did not finish DNT Did not track





Horse/Jockey Name	Appin Girl
Final Rank	1
Fastest Section Time (Section)	0:10.96 (800m)
Top Speed [km/h] (Section)	69.0 (Overall)
Race State	Finished



Race 4: LADBROKES DALRELLO STAKES - 1000m



29 April 2023 - 13:13

Track Rating: Good 4, Weather: Fine, Rail Position: +5m Entire Course

BRISBANE RACING CLUB

Section	Overall	800m	600m	400m	200m							
Section Times	0:58.17 [1] (0:13.16)	0:45.01 [4] (0:10.96)	0:34.05 [3] (0:11.29)	0:22.76 [4] (0:10.98)	0:11.78 [2] (0:11.78)							
Average Speed [km/h]	54.7	65.7	63.8	65.6	61.1							
Top Speed [km/h]	69.0	67.9	65.2	67.6	65.7							
Avg. Dist. to Rail [m]	2.0	0.3	0.4	4.2	3.8							
Avg. Stride Freq. [Hz]	2.3	2.4	2.4	2.5	2.4					'		
Avg. Stride Length [m]	6.6	7.7	7.5	7.4	7.0							
2 - Section Rank 4 - 4 - 4 - 4 - 4 - 4 - 4 - 4 - 4 - 4 -			65.7			63.8			65.6		61.1	80 Average Speed [km
800m	70	00m	600m	50	00m	400m	300n	1 2	200m	100m	0m	
2.5 2.5 2.3 2.3 2.3 2.5			7.7			7.5			7.4		7 2.4	Avg. Stride Length
800m	7	'00m	600m		00m	400m	300	m	200m	100m	0m	

Report Created: Sat 29 April 2023 14:03 GMT+10

[] Ranking at each section and finish

-:--- No data available at this section





Horse/Jockey Name	She's A Rogue
Final Rank	2
Fastest Section Time (Section)	0:11.01 (800m)
Top Speed [km/h] (Section)	68.0 (Overall)
Race State	Finished



Race 4: LADBROKES DALRELLO STAKES - 1000m

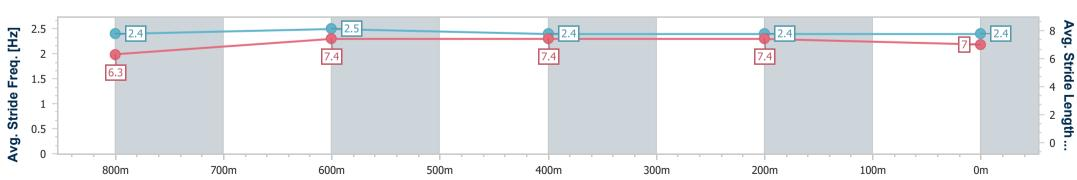


29 April 2023 - 13:13

Track Rating: Good 4, Weather: Fine, Rail Position: +5m Entire
Course

BRISBANE RACING CLUB

									Course		
Section	Overall	800m	600m	400m	200m						
Section Times	0:58.45 [2] (0:13.00)	0:45.45 [2] (0:11.01)	0:34.44 [2] (0:11.26)	0:23.18 [2] (0:11.09)	0:12.09 [1] (0:12.09)						
Average Speed [km/h]	55.4	65.7	63.8	65.0	59.5						
Top Speed [km/h]	68.0	67.6	65.5	66.0	62.3						
Avg. Dist. to Rail [m]	1.2	1.2	0.7	0.4	0.7						
Avg. Stride Freq. [Hz]	2.4	2.5	2.4	2.4	2.4						
vg. Stride Length [m]	6.3	7.4	7.4	7.4	7.0						
2 - 2 - 2 - 55.4 6 - 8 - 10 - 10 - 10			65.7			63.8		65		59.5	- 80 - 60 - 40 - 20
800m	70	00m	600m	50)0m	400m	300m	200m	100m	0m	'
				_							



Report Created: Sat 29 April 2023 14:03 GMT+10

[] Ranking at each section and finish

-:--.- No data available at this section

No data available

NA





Horse/Jockey Name	Cifrado
Final Rank	3
Fastest Section Time (Section)	0:10.74 (800m)
Top Speed [km/h] (Section)	69.3 (Overall)
Pace State	Finished



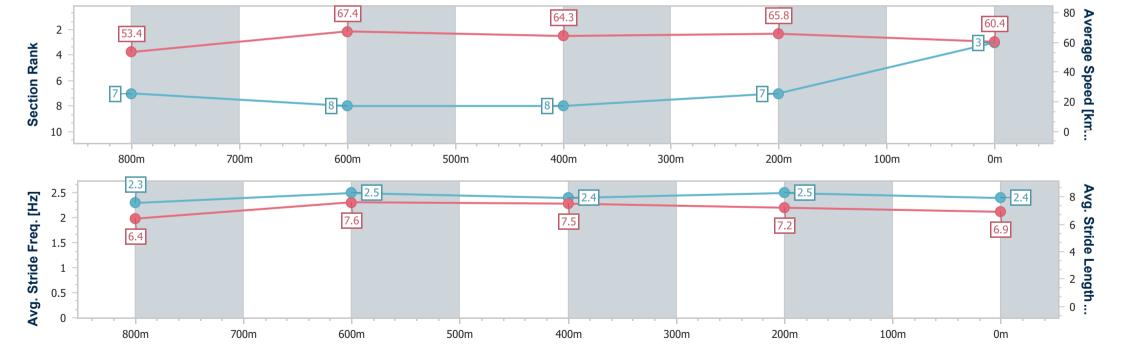
Race 4: LADBROKES DALRELLO STAKES - 1000m



29 April 2023 - 13:13

Track Rating: Good 4, Weather: Fine, Rail Position: +5m Entire Course

Section	Overall	800m	600m	400m	200m
Section Times	0:58.56 [3] (0:13.61)	0:44.95 [7] (0:10.74)	0:34.21 [8] (0:11.35)	0:22.86 [8] (0:10.93)	0:11.93 [7] (0:11.93)
Average Speed [km/h]	53.4	67.4	64.3	65.8	60.4
Top Speed [km/h]	69.3	68.7	66.5	66.8	64.5
Avg. Dist. to Rail [m]	7.1	1.1	2.7	6.6	5.8
Avg. Stride Freq. [Hz]	2.3	2.5	2.4	2.5	2.4
Avg. Stride Length [m]	6.4	7.6	7.5	7.2	6.9



Report Created: Sat 29 April 2023 14:03 GMT+10

Ranking at each section and finish [] No data available at this section

No data available NA

-0----





Horse/Jockey Name	Party For Two
Final Rank	4
Fastest Section Time (Section)	0:10.66 (800m)
Top Speed [km/h] (Section)	71.8 (800m)
Race State	Finished



Race 4: LADBROKES DALRELLO STAKES - 1000m

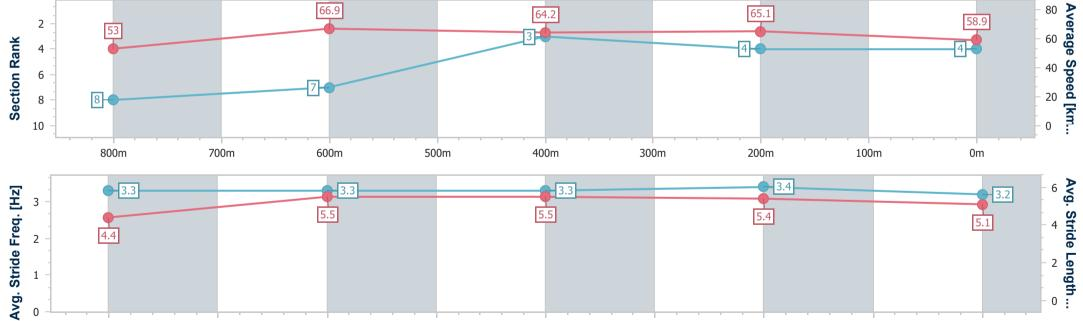


29 April 2023 - 13:13

Track Rating: Good 4, Weather: Fine, Rail Position: +5m Entire Course

BRISBANE RACING CLUB

Section	Overall	800m	600m	400m	200m			
Section Times	0:58.69 [4] (0:13.68)	0:45.01 [8] (0:10.66)	0:34.35 [7] (0:11.05)	0:23.30 [3] (0:11.06)	0:12.24 [4] (0:12.24)			
Average Speed [km/h]	53.0	66.9	64.2	65.1	58.9			
Top Speed [km/h]	71.6	71.8	65.4	66.3	62.6			
Avg. Dist. to Rail [m]	7.0	1.9	2.7	1.0	2.5			
Avg. Stride Freq. [Hz]	3.3	3.3	3.3	3.4	3.2			
Avg. Stride Length [m]	4.4	5.5	5.5	5.4	5.1			



400m

300m

Report Created: Sat 29 April 2023 14:03 GMT+10

700m

600m

500m

Ranking at each section and finish []

No data available at this section -:----No data available

NA

800m



200m

100m



0m



Horse/Jockey Name	Tiger Shark
Final Rank	5
Fastest Section Time (Section)	0:10.80 (400m)
Top Speed [km/h] (Section)	68.5 (Overall)
Race State	Finished



Race 4: LADBROKES DALRELLO STAKES - 1000m



29 April 2023 - 13:13

Track Rating: Good 4, Weather: Fine, Rail Position: +5m Entire Course

BRISBANE RACING CLUB

										504.00			
Section	Overall	800m	600m	400m	200m								
Section Times	0:58.74 [5] (0:13.33)	0:45.41 [6] (0:10.99)	0:34.42 [5] (0:11.34)	0:23.08 [7] (0:10.80)	0:12.28 [5] (0:12.28)								
Average Speed [km/h]	54.7	66.5	64.3	66.6	58.6								
Top Speed [km/h]	68.5	68.5	66.0	68.2	64.6								
Avg. Dist. to Rail [m]	7.5	2.9	2.9	4.8	5.5								
Avg. Stride Freq. [Hz]	2.4	2.4	2.3	2.5	2.4								
Avg. Stride Length [m]	6.4	7.8	7.6	7.3	6.7								
2 - 54.7			5			7			5			58.6	- 80 - 60 - 40 - 20
800m	70	00m	600m	50	00m	400m	30	00m	200m	10	00m	0m	
2.5 2 1.5 1 0.5]		7.8]		7.6			7.3			6.7	- 8 - 6 - 4 - 2 - 0
0 800m	7	'00m	600m		00m	400m	:	300m	200m	1	100m	0m	

Report Created: Sat 29 April 2023 14:03 GMT+10

[] Ranking at each section and finish

-:--- No data available at this section





Horse/Jockey Name	Szabo
Final Rank	6
Fastest Section Time (Section)	0:10.99 (800m)
Top Speed [km/h] (Section)	68.0 (Overall)
Race State	Finished



Race 4: LADBROKES DALRELLO STAKES - 1000m



29 April 2023 - 13:13

Track Rating: Good 4, Weather: Fine, Rail Position: +5m Entire Course

BRISBANE RACING CLUB

										Coulou			
Section	Overall	800m	600m	400m	200m								
Section Times	0:58.81 [6] (0:13.33)	0:45.48 [5] (0:10.99)	0:34.49 [6] (0:11.25)	0:23.24 [5] (0:11.01)	0:12.23 [6] (0:12.23)								
Average Speed [km/h]	54.4	65.7	63.9	65.3	58.9								
Top Speed [km/h]	68.0	68.0	66.1	66.8	62.3								
Avg. Dist. to Rail [m]	5.7	0.6	0.3	0.4	0.6								
Avg. Stride Freq. [Hz]	2.5	2.5	2.5	2.6	2.5								
Avg. Stride Length [m]	6.0	7.2	7.2	6.9	6.5								
2 - 54.4 4 - 5 8 - 10 - 800m	7(00m	65.7 600m	5(00m	63.9 5	30'	Om.	65.3 6	10	0m	58.9 6	- 80 - 60 - 40 - 20
2.5		30111	7.2	J		7.2	30		2.6	10		2.5	- 8 - 6 - 4 - 2
800m	70	0m	600m	50)0m	400m	30	0m	200m	10	00m	0m	

Report Created: Sat 29 April 2023 14:03 GMT+10

[] Ranking at each section and finish

-:--- No data available at this section





Horse/Jockey Name	Line Of Law
Final Rank	7
Fastest Section Time (Section)	0:10.80 (800m)
Top Speed [km/h] (Section)	70.2 (Overall)
Race State	Finished



Race 4: LADBROKES DALRELLO STAKES - 1000m



29 April 2023 - 13:13

Track Rating: Good 4, Weather: Fine, Rail Position: +5m Entire Course

BRISBANE RACING CLUB

Section	Overall	800m	600m	400m	200m						
Section Times	0:58.88 [7] (0:12.95)	0:45.93 [1] (0:10.80)	0:35.13 [1] (0:11.47)	0:23.66 [1] (0:11.21)	0:12.45 [3] (0:12.45)						
Average Speed [km/h]	55.9	67.0	63.6	64.3	57.8						
Top Speed [km/h]	70.2	68.6	65.6	65.5	60.7		·				
Avg. Dist. to Rail [m]	3.5	1.2	2.7	3.8	2.2						
Avg. Stride Freq. [Hz]	2.5	2.5	2.4	2.5	2.4						
Avg. Stride Length [m]	6.3	7.3	7.2	7.1	6.7						
2 - 4 - 55.9 6 - 8 - 10 - 800m	70	00m	600m	50	00m	63.6 400m	300m	200m	100m	57.8 0m	80 Average Speed [km
2.5 2 1.5 0.5 0			7.3]		7.2		7.1		6.7	Avg. Stride Length
800m	7	'00m	600m		00m	400m	300m	200m	100m	0m	

Report Created: Sat 29 April 2023 14:03 GMT+10

[] Ranking at each section and finish

-:--- No data available at this section





Horse/Jockey Name	Tengun Ready
Final Rank	8
Fastest Section Time (Section)	0:11.03 (800m)
Top Speed [km/h] (Section)	69.4 (Overall)
Pace State	Finished



Race 4: LADBROKES DALRELLO STAKES - 1000m



29 April 2023 - 13:13

Track Rating: Good 4, Weather: Fine, Rail Position: +5m Entire Course

BRISBANE RACING CLUB

Section	Overall	800m	600m	400m	200m						
Section Times	0:58.91 [8] (0:13.11)	0:45.80 [3] (0:11.03)	0:34.77 [4] (0:11.46)	0:23.31 [6] (0:11.17)	0:12.14 [8] (0:12.14)						
Average Speed [km/h]	55.4	66.5	64.3	64.5	59.3						
Top Speed [km/h]	69.4	69.1	65.7	65.7	61.5						
Avg. Dist. to Rail [m]	5.4	4.4	4.5	5.5	5.1						
Avg. Stride Freq. [Hz]	2.5	2.6	2.5	2.5	2.5						
Avg. Stride Length [m]	6.0	7.1	7.1	7.0	6.7						
4 - 55.4 6 - 8 - 10 -			4			6		8		8	- 80 - 60 - 40 - 20
800m	70	00m	600m	50	00m	400m	300m	200m	100m	0m	
2 - 6 - 2.5			7.1			7.1		7 2.5		6.7	- 8 - 6 - 4

400m

300m

200m

Report Created: Sat 29 April 2023 14:03 GMT+10

700m

600m

500m

[] Ranking at each section and finish

-:--- No data available at this section

800m

NA No data available



0m

100m