

Toowoomba QLD Professional Race 1: LASER CLINICS AUSTRALIA QTIS Three-Year-Old Maiden Plate -870m 29 April 2023 - 16:38



## Track Rating: Good 4, Weather: Overcast, Rail Position: +2m Entire

Section Field Times						Overall 0:49.21 (0:05.62)	800m 0:43.59 (0:10.54)	600m 0:33.05 (0:10.66)	400m 0:22.39 (0:11.18)	200m 0:11.21 (0:11.21)		Last 600m 0:33.05	
Rank	ТАВ	Horse/Jockey	Barrier	Top Speed [km/h]	Fastest Section						Margin		Distance Travelled [m]
1	6	MATILLY	5	70.2	0:05.62	0:49.21 [1]	0:43.59 [1]	0:33.05 [1]	0:22.32 [2]	0:11.21 [1]	0:49.21	0:33.05	
		Justin Stanley		800m	Overall	(0:05.62)	(0:10.54)	(0:10.73)	(0:11.11)	(0:11.21)			
2	3	THIS IS ONE	7	71.7	0:05.90	0:49.99 [2]	0:44.09 [3]	0:33.74 [2]	0:23.17 [1]	0:11.86 [2]	4.5L	0:33.74	+3
		Montanna Savva		600m	Overall	(0:05.90)	(0:10.35)	(0:10.57)	(0:11.31)	(0:11.86)			
3	2	THE SNUGGLER	1	71.5	0:06.15	0:50.16 [3]	0:44.01 [7]	0:33.26 [7]	0:22.68 [6]	0:11.47 [4]	5.5L	0:33.26	+0
		Hannah Richardson		800m	Overall	(0:06.15)	(0:10.75)	(0:10.58)	(0:11.21)	(0:11.47)			
4	5	LES GIRLS	6	69.6	0:05.76	0:50.62 [4]	0:44.86 [2]	0:34.09 [4]	0:23.20 [5]	0:11.80 [5]	8.3L	0:34.09	+8
		Micheal Hellyer		800m	Overall	(0:05.76)	(0:10.77)	(0:10.89)	(0:11.40)	(0:11.80)			
5	4	HIPPEASTRUM	2	71.1	0:05.93	0:50.72 [5]	0:44.79 [5]	0:34.29 [3]	0:23.64 [3]	0:12.15 [3]	8.8L	0:34.29	+2
		Anthony Allen		800m	Overall	(0:05.93)	(0:10.50)	(0:10.65)	(0:11.49)	(0:12.15)			
6	7	TESSELEIGHT	8	70.4	0:06.06	0:50.92 [6]	0:44.86 [6]	0:34.14 [6]	0:23.34 [7]	0:11.91 [6]	9.8L	0:34.14	+8
		Jake Molloy		800m	Overall	(0:06.06)	(0:10.72)	(0:10.80)	(0:11.43)	(0:11.91)			
7	1	COURAGEOUS ONE	3	69.9	0:06.21	0:51.03 [7]	0:44.82 [8]	0:34.04 [8]	0:23.15 [8]	0:11.76 [8]	10.3L	0:34.04	+5
		Luke Tarrant		800m	Overall	(0:06.21)	(0:10.78)	(0:10.89)	(0:11.39)	(0:11.76)			
8	8	VIENNESE LOVER	4	71.7	0:05.93	0:51.59 [8]	0:45.66 [4]	0:35.05 [5]	0:24.22 [4]	0:12.53 [7]	13.6L	0:35.05	+5
		Shannon Apthorpe		600m	Overall	(0:05.93)	(0:10.61)	(0:10.83)	(0:11.69)	(0:12.53)			

Report Created: Sat 29 April 2023 16:57 GMT+10 (Note: Timing is based on position data)

[] Ranking at each section and finish

-:--- No data available at this section

NA No data available

SCN Saddle cloth number

**DNF** Did not finish

DNT Did not track



Page 1/9

Horse/Jockey Name	Matilly
Final Rank	1
Fastest Section Time (Section)	0:05.62 (Overall)
Top Speed [km/h] (Section)	70.2 (800m)
Race State	Finished



Toowoomba QLD Professional Race 1: LASER CLINICS AUSTRALIA QTIS Three-Year-Old Maiden Plate - 870m



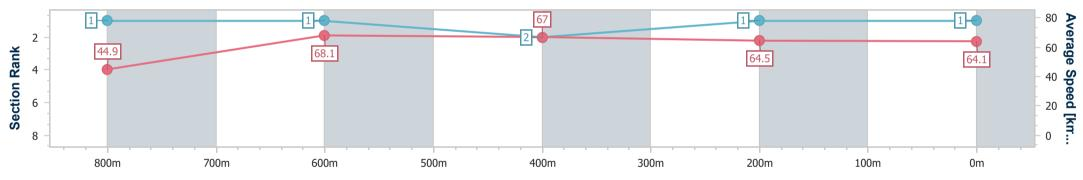
Page 2/9

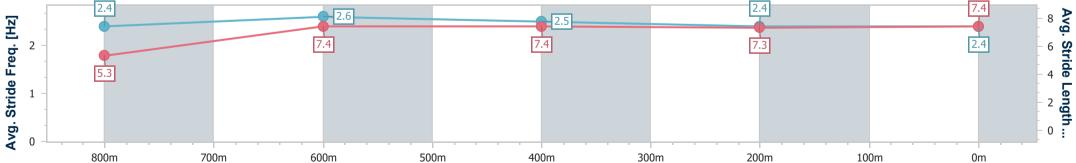
TRIPLESDATA

29 April 2023 - 16:38 Track Rating: Good 4 , Weather: Overcast, Rail Position: +2m Entire

data processed by

Section	Overall	800m	600m	400m	200m
Section Times	0:49.21 [1] (0:05.62)	0:43.59 [1] (0:10.54)	0:33.05 [1] (0:10.73)	0:22.32 [2] (0:11.11)	0:11.21 [1] (0:11.21)
Average Speed [km/h]	44.9	68.1	67.0	64.5	64.1
Top Speed [km/h]	61.8	70.2	70.0	66.8	65.3
Avg. Dist. to Rail [m]	1.3	1.1	0.5	1.1	1.3
Avg. Stride Freq. [Hz]	2.4	2.6	2.5	2.4	2.4
Avg. Stride Length [m]	5.3	7.4	7.4	7.3	7.4





Report Created: Sat 29 April 2023 16:57 GMT+10

[] Ranking at each section and finish

-:--- No data available at this section

Horse/Jockey Name	This Is One
Final Rank	2
Fastest Section Time (Section)	0:05.90 (Overall)
Top Speed [km/h] (Section)	71.7 (600m)
Race State	Finished



Toowoomba QLD Professional Race 1: LASER CLINICS AUSTRALIA QTIS Three-Year-Old Maiden Plate - 870m



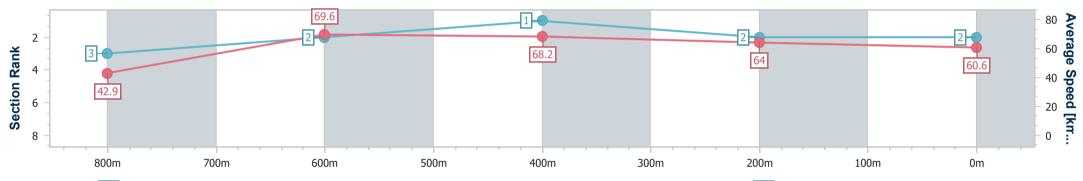
Page 3/9

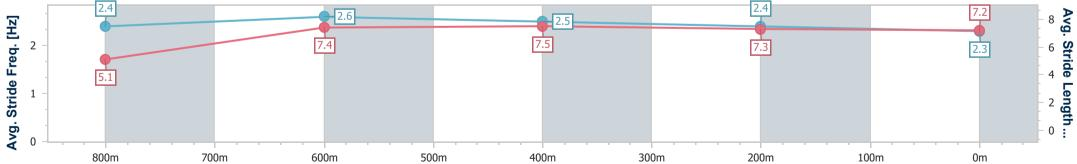
TRIPLESDATA

data processed by

29 April 2023 - 16:38 Track Rating: Good 4, Weather: Overcast, Rail Position: +2m Entire

Section	Overall	800m	600m	400m	200m
Section Times	0:49.99 [2] (0:05.90)	0:44.09 [3] (0:10.35)	0:33.74 [2] (0:10.57)	0:23.17 [1] (0:11.31)	0:11.86 [2] (0:11.86)
Average Speed [km/h]	42.9	69.6	68.2	64.0	60.6
Top Speed [km/h]	65.3	71.1	71.7	66.2	62.9
Avg. Dist. to Rail [m]	4.3	1.0	0.6	1.3	1.8
Avg. Stride Freq. [Hz]	2.4	2.6	2.5	2.4	2.3
Avg. Stride Length [m]	5.1	7.4	7.5	7.3	7.2





Report Created: Sat 29 April 2023 16:57 GMT+10

Ranking at each section and finish []

No data available at this section -0----

Horse/Jockey Name	The Snuggler
Final Rank	3
Fastest Section Time (Section)	0:06.15 (Overall)
Top Speed [km/h] (Section)	71.5 (800m)
Race State	Finished



Toowoomba QLD Professional Race 1: LASER CLINICS AUSTRALIA QTIS Three-Year-Old Maiden Plate - 870m 29 April 2023 - 16:38



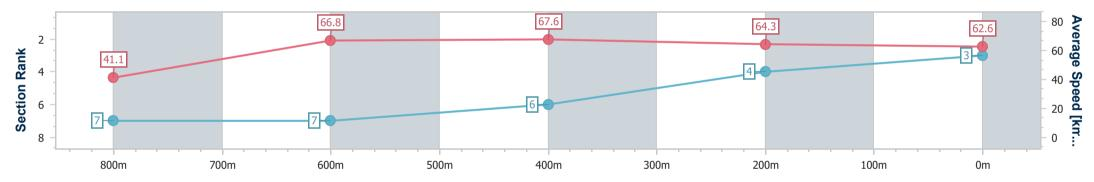
Page 4/9

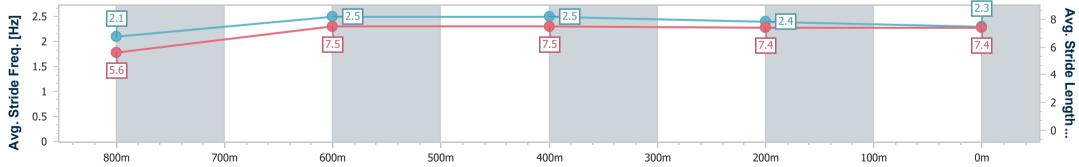
TRIPLESDATA

data processed by

Track Rating: Good 4, Weather: Overcast, Rail Position: +2m Entire

Section	Overall	800m	600m	400m	200m
Section Times	0:50.16 [3] (0:06.15)	0:44.01 [7] (0:10.75)	0:33.26 [7] (0:10.58)	0:22.68 [6] (0:11.21)	0:11.47 [4] (0:11.47)
Average Speed [km/h]	41.1	66.8	67.6	64.3	62.6
Top Speed [km/h]	60.0	71.5	71.4	66.6	63.5
Avg. Dist. to Rail [m]	2.3	1.2	1.6	0.8	2.2
Avg. Stride Freq. [Hz]	2.1	2.5	2.5	2.4	2.3
Avg. Stride Length [m]	5.6	7.5	7.5	7.4	7.4





Report Created: Sat 29 April 2023 16:57 GMT+10

Ranking at each section and finish []

No data available at this section -0----

Horse/Jockey Name	Les Girls
Final Rank	4
Fastest Section Time (Section)	0:05.76 (Overall)
Top Speed [km/h] (Section)	69.6 (800m)
Race State	Finished



Toowoomba QLD Professional Race 1: LASER CLINICS AUSTRALIA QTIS Three-Year-Old Maiden Plate - 870m

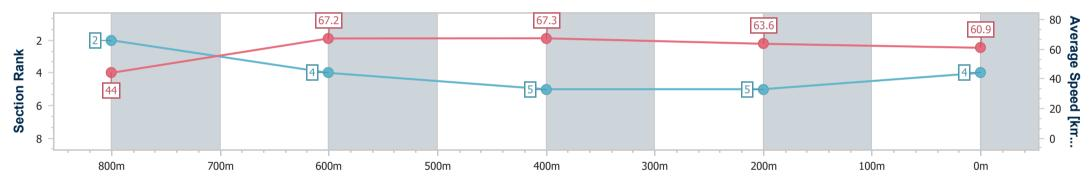


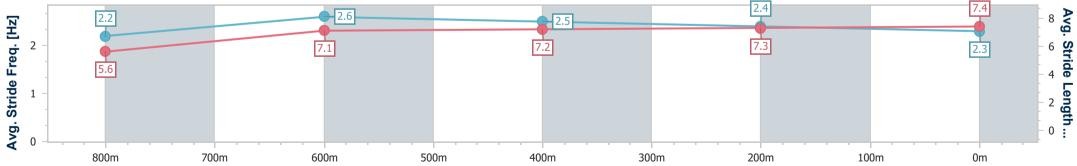
Page 5/9

data processed by

29 April 2023 - 16:38 Track Rating: Good 4, Weather: Overcast, Rail Position: +2m Entire

Section	Overall	800m	600m	400m	200m
Section Times	0:50.62 [4] (0:05.76)	0:44.86 [2] (0:10.77)	0:34.09 [4] (0:10.89)	0:23.20 [5] (0:11.40)	0:11.80 [5] (0:11.80)
Average Speed [km/h]	44.0	67.2	67.3	63.6	60.9
Top Speed [km/h]	61.2	69.6	69.1	65.5	62.6
Avg. Dist. to Rail [m]	1.4	3.2	3.6	2.6	3.2
Avg. Stride Freq. [Hz]	2.2	2.6	2.5	2.4	2.3
Avg. Stride Length [m]	5.6	7.1	7.2	7.3	7.4





Report Created: Sat 29 April 2023 16:57 GMT+10

Ranking at each section and finish []

No data available at this section -0----

Horse/Jockey Name	Hippeastrum
Final Rank	5
Fastest Section Time (Section)	0:05.93 (Overall)
Top Speed [km/h] (Section)	71.1 (800m)
Race State	Finished



Toowoomba QLD Professional Race 1: LASER CLINICS AUSTRALIA QTIS Three-Year-Old Maiden Plate - 870m 29 April 2023 - 16:38

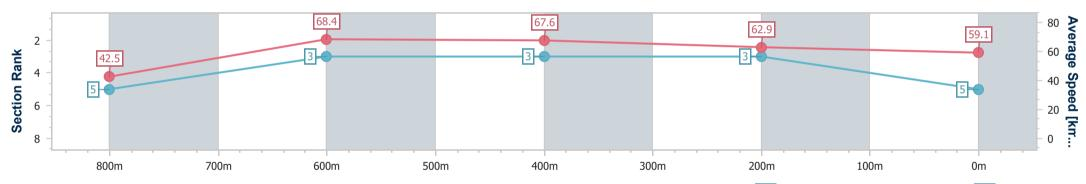


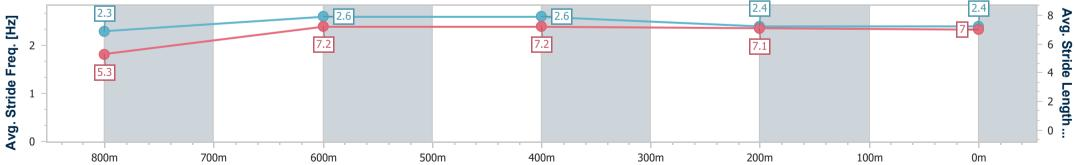
Page 6/9

data processed by

Track Rating: Good 4, Weather: Overcast, Rail Position: +2m Entire

Section	Overall	800m	600m	400m	200m
Section Times	0:50.72 [5] (0:05.93)	0:44.79 [5] (0:10.50)	0:34.29 [3] (0:10.65)	0:23.64 [3] (0:11.49)	0:12.15 [3] (0:12.15)
Average Speed [km/h]	42.5	68.4	67.6	62.9	59.1
Top Speed [km/h]	61.4	71.1	70.4	64.2	61.3
Avg. Dist. to Rail [m]	0.8	0.5	0.3	0.8	0.5
Avg. Stride Freq. [Hz]	2.3	2.6	2.6	2.4	2.4
Avg. Stride Length [m]	5.3	7.2	7.2	7.1	7.0





Report Created: Sat 29 April 2023 16:57 GMT+10

Ranking at each section and finish []

No data available at this section -0----

No data available NA

'	

Horse/Jockey Name	Tesseleight
Final Rank	6
Fastest Section Time (Section)	0:06.06 (Overall)
Top Speed [km/h] (Section)	70.4 (800m)
Race State	Finished



Toowoomba QLD Professional Race 1: LASER CLINICS AUSTRALIA QTIS Three-Year-Old Maiden Plate - 870m 29 April 2023 - 16:38

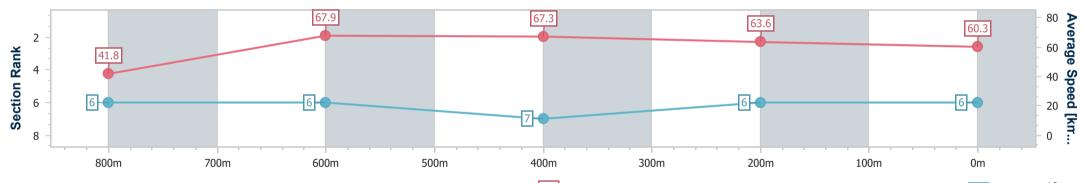


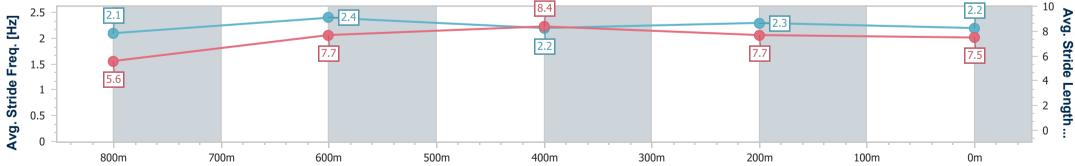
Page 7/9

data processed by

Track Rating: Good 4, Weather: Overcast, Rail Position: +2m Entire

Section	Overall	800m	600m	400m	200m
Section Times	0:50.92 [6] (0:06.06)	0:44.86 [6] (0:10.72)	0:34.14 [6] (0:10.80)	0:23.34 [7] (0:11.43)	0:11.91 [6] (0:11.91)
Average Speed [km/h]	41.8	67.9	67.3	63.6	60.3
Top Speed [km/h]	59.9	70.4	69.0	65.4	61.9
Avg. Dist. to Rail [m]	6.0	4.9	2.5	3.4	5.8
Avg. Stride Freq. [Hz]	2.1	2.4	2.2	2.3	2.2
Avg. Stride Length [m]	5.6	7.7	8.4	7.7	7.5





Report Created: Sat 29 April 2023 16:57 GMT+10

Ranking at each section and finish []

No data available at this section -0----

No data available NA

1	

Horse/Jockey Name	Courageous One
Final Rank	7
Fastest Section Time (Section)	0:06.21 (Overall)
Top Speed [km/h] (Section)	69.9 (800m)
Race State	Finished



Toowoomba QLD Professional Race 1: LASER CLINICS AUSTRALIA QTIS Three-Year-Old Maiden Plate - 870m

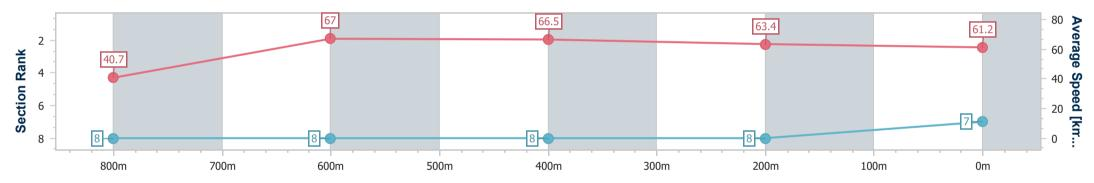


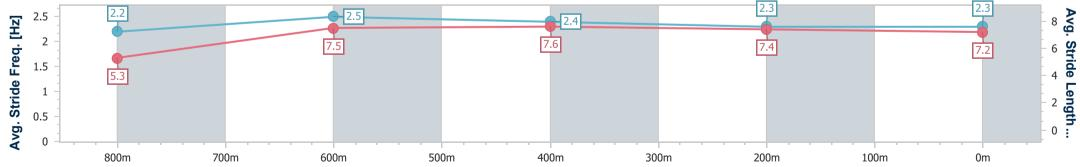
Page 8/9

data processed by

29 April 2023 - 16:38 Track Rating: Good 4, Weather: Overcast, Rail Position: +2m Entire

Section	Overall	800m	600m	400m	200m
Section Times	0:51.03 [7] (0:06.21)	0:44.82 [8] (0:10.78)	0:34.04 [8] (0:10.89)	0:23.15 [8] (0:11.39)	0:11.76 [8] (0:11.76)
Average Speed [km/h]	40.7	67.0	66.5	63.4	61.2
Top Speed [km/h]	59.3	69.9	69.5	65.3	62.2
Avg. Dist. to Rail [m]	2.7	2.4	1.1	1.5	5.8
Avg. Stride Freq. [Hz]	2.2	2.5	2.4	2.3	2.3
Avg. Stride Length [m]	5.3	7.5	7.6	7.4	7.2





## Report Created: Sat 29 April 2023 16:57 GMT+10

Ranking at each section and finish []

No data available at this section -0----

No data available NA

Horse/Jockey Name	Viennese Lover
Final Rank	8
Fastest Section Time (Section)	0:05.93 (Overall)
Top Speed [km/h] (Section)	71.7 (600m)
Race State	Finished



Toowoomba QLD Professional Race 1: LASER CLINICS AUSTRALIA QTIS Three-Year-Old Maiden Plate - 870m

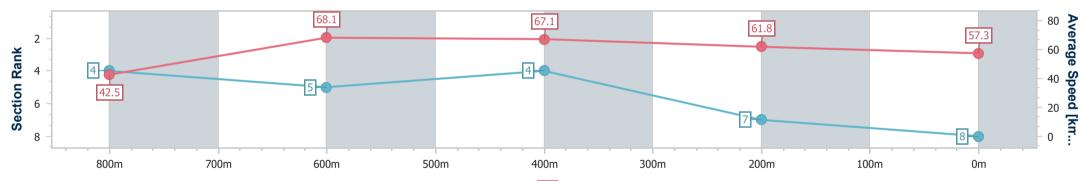


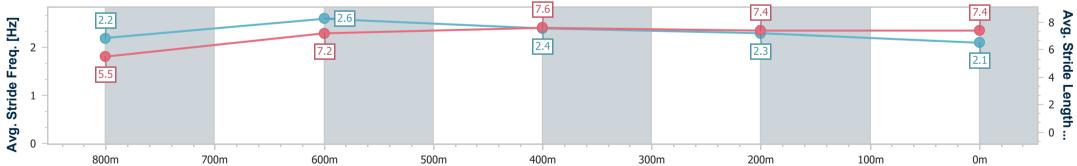
Page 9/9

data processed by

29 April 2023 - 16:38 Track Rating: Good 4, Weather: Overcast, Rail Position: +2m Entire

Section	Overall	800m	600m	400m	200m
Section Times	0:51.59 [8] (0:05.93)	0:45.66 [4] (0:10.61)	0:35.05 [5] (0:10.83)	0:24.22 [4] (0:11.69)	0:12.53 [7] (0:12.53)
Average Speed [km/h]	42.5	68.1	67.1	61.8	57.3
Top Speed [km/h]	61.2	71.5	71.7	64.3	60.2
Avg. Dist. to Rail [m]	2.1	2.1	1.5	0.8	0.9
Avg. Stride Freq. [Hz]	2.2	2.6	2.4	2.3	2.1
Avg. Stride Length [m]	5.5	7.2	7.6	7.4	7.4





Report Created: Sat 29 April 2023 16:57 GMT+10

Ranking at each section and finish []

No data available at this section -0----