

Toowoomba QLD Professional

Race 7: CARPET ONE Class 4 Handicap - 1100m

29 April 2023 - 20:22



Track Rating: Good 4, Weather: Fine, Rail Position: +2m Entire

Section Field		25				Overall 1:07.10 (0:08.50)	1000m 0:58.60 (0:11.42)	800m 0:47.18 (0:11.26)	600m 0:35.92 (0:11.48)	400m 0:24.44 (0:11.89)	200m 0:12.55 (0:12.55)		Last 600m 0:35.92	
Rank	TA	B Horse/Jockey	Barrier	Top Speed [km/h]	Fastest Section							Margin		Distance Travelled [m]
1	5	WANDA ROX	7	65.7	0:08.59	1:07.10 [1]	0:58.51 [2]	0:47.13 [2]	0:35.88 [1]	0:24.23 [2]	0:12.51 [1]	1:07.10	0:35.88	
		Alisha Donald		800m	Overall	(0:08.59)	(0:11.38)	(0:11.25)	(0:11.65)	(0:11.72)	(0:12.51)			
2	2	JACK BE LUCKY	4	64.4	0:08.50	1:07.22 [2]	0:58.72 [1]	0:47.30 [1]	0:36.04 [2]	0:24.56 [1]	0:12.67 [2]	0.5L	0:36.04	-6
		Les Tilley		800m	Overall	(0:08.50)	(0:11.42)	(0:11.26)	(0:11.48)	(0:11.89)	(0:12.67)			
3	1	READY BABE	2	64.7	0:08.70	1:07.31 [3]	0:58.61 [5]	0:47.04 [4]	0:35.61 [4]	0:23.96 [4]	0:12.17 [3]	1L	0:35.61	-3
		Jake Molloy		1000m	Overall	(0:08.70)	(0:11.57)	(0:11.43)	(0:11.65)	(0:11.79)	(0:12.17)			
4	4	BY BY MUSIC	1	64.0	0:08.70	1:08.05 [4]	0:59.35 [4]	0:47.82 [3]	0:36.47 [3]	0:24.88 [3]	0:12.68 [5]	5.3L	0:36.47	-7
		Georgina Cartwright		800m	Overall	(0:08.70)	(0:11.53)	(0:11.35)	(0:11.59)	(0:12.20)	(0:12.68)			
5	6	SHOCK AND AWE	6	65.7	0:08.81	1:08.12 [5]	0:59.31 [6]	0:47.32 [6]	0:36.11 [6]	0:24.74 [5]	0:12.83 [4]	5.6L	0:36.11	-2
		Luke Tarrant		800m	Overall	(0:08.81)	(0:11.99)	(0:11.21)	(0:11.37)	(0:11.91)	(0:12.83)			
6	7	MISHANI SCANDAL	3	64.1	0:08.68	1:09.03 [6]	1:00.35 [3]	0:48.56 [5]	0:37.12 [5]	0:25.45 [6]	0:13.21 [6]	10.9L	0:37.12	-4
		Nozi Tomizawa		800m	Overall	(0:08.68)	(0:11.79)	(0:11.44)	(0:11.67)	(0:12.24)	(0:13.21)			

Scratched: Just Engaged (#3)

Report Created: Sat 29 April 2023 20:34 GMT+10 (Note: Timing is based on position data)

- [] Ranking at each section and finish
- -:--- No data available at this section

NA No data available

SCN Saddle cloth number **DNF** Did not finish

DNT Did not track



Page 1/7

Horse/Jockey Name Final Rank Fastest Section Time (Section) Top Speed [km/h] (Section) Race State	Wanda Rox 1 0:08.59 (Overall) 65.7 (800m) Finished	RACING	Toowoomba QLD Profess Race 7: CARPET ONE Class 4 Hand 29 April 2023 - 20:22 Track Rating: Good 4, Weather: Fine, Rail P
			Hack Rating. 0000 4, Weather. The, Rah



ONE Class 4 Handicap - 1100m



Page 2/7

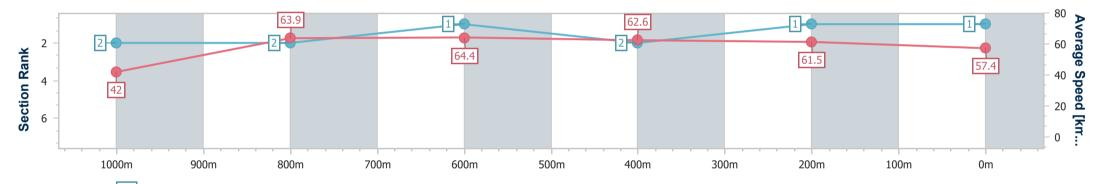
TRIPLESDATA

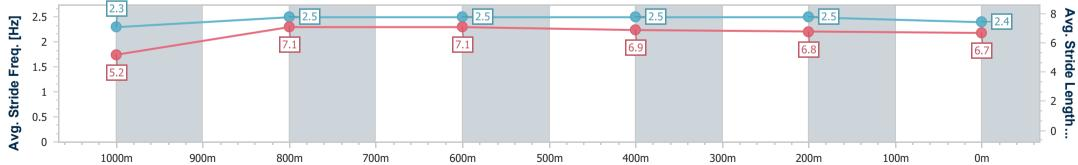
eather: Fine, Rail Position: +2m Entire

data processed by

(M)

Section	Overall	1000m	800m	600m	400m	200m				
Section Times	1:07.10 [1] (0:08.59)	0:58.51 [2] (0:11.38)	0:47.13 [2] (0:11.25)	0:35.88 [1] (0:11.65)	0:24.23 [2] (0:11.72)	0:12.51 [1] (0:12.51)				
Average Speed [km/h]	42.0	63.9	64.4	62.6	61.5	57.4				
Top Speed [km/h]	63.1	64.9	65.7	64.1	62.1	60.6				
Avg. Dist. to Rail [m]	5.8	2.8	2.1	2.3	0.5	1.2				
Avg. Stride Freq. [Hz]	2.3	2.5	2.5	2.5	2.5	2.4				
Avg. Stride Length [m]	5.2	7.1	7.1	6.9	6.8	6.7				





Report Created: Sat 29 April 2023 20:34 GMT+10

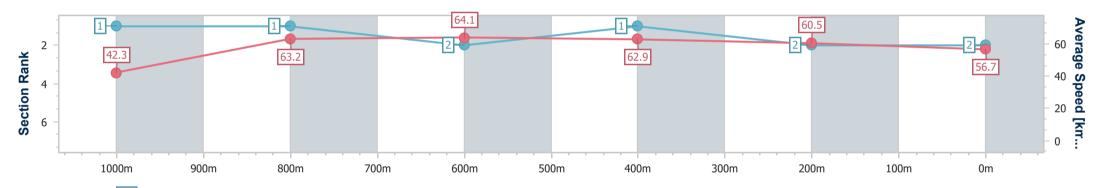
Ranking at each section and finish 11

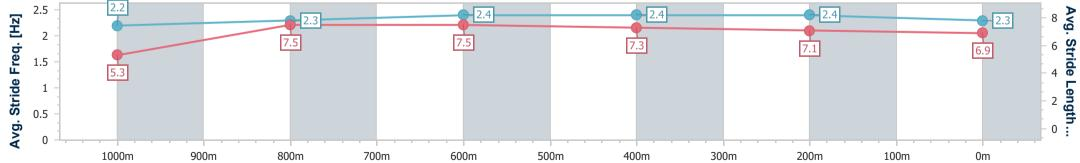
No data available at this section -0----

NA No data available

Horse/Jockey Name	Jack Be Lucky		
Final Rank	2	0	Toowoomba QLD Professional
Fastest Section Time (Section)	0:08.50 (Overall)	RACING	Race 7: CARPET ONE Class 4 Handicap - 1100m
Top Speed [km/h] (Section)	64.4 (800m)	QUEENSLAND	29 April 2023 - 20:22
Race State	Finished		Track Rating: Good 4, Weather: Fine, Rail Position: +2m Entire

Section	Overall	1000m	800m	600m	400m	200m			
Section Times	1:07.22 [2] (0:08.50)	0:58.72 [1] (0:11.42)	0:47.30 [1] (0:11.26)	0:36.04 [2] (0:11.48)	0:24.56 [1] (0:11.89)	0:12.67 [2] (0:12.67)			
Average Speed [km/h]	42.3	63.2	64.1	62.9	60.5	56.7			
Top Speed [km/h]	60.6	64.1	64.4	64.4	61.8	59.2			
Avg. Dist. to Rail [m]	4.5	0.6	0.6	0.6	0.3	0.8			
Avg. Stride Freq. [Hz]	2.2	2.3	2.4	2.4	2.4	2.3			
Avg. Stride Length [m]	5.3	7.5	7.5	7.3	7.1	6.9			





Report Created: Sat 29 April 2023 20:34 GMT+10

[] Ranking at each section and finish

-:--.- No data available at this section

NA No data available



Page 3/7

Horse/Jockey Name	Ready Babe	
Final Rank	3	Toowoomba QLD Profess
Fastest Section Time (Section)	0:08.70 (Overall)	Race 7: CARPET ONE Class 4 Hand
Top Speed [km/h] (Section)	64.7 (1000m)	29 April 2023 - 20:22
Race State	Finished	Track Rating: Good 4, Weather: Fine, Rail P

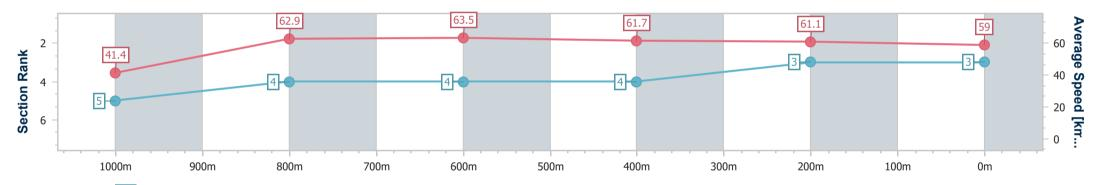
LD Professional

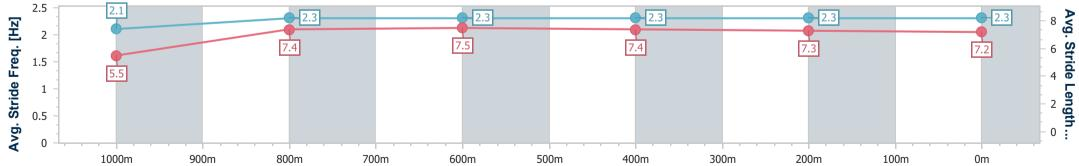
Class 4 Handicap - 1100m



Fine, Rail Position: +2m Entire

Section	Overall	1000m	800m	600m	400m	200m			
Section Times	1:07.31 [3] (0:08.70)	0:58.61 [5] (0:11.57)	0:47.04 [4] (0:11.43)	0:35.61 [4] (0:11.65)	0:23.96 [4] (0:11.79)	0:12.17 [3] (0:12.17)			
Average Speed [km/h]	41.4	62.9	63.5	61.7	61.1	59.0			
Top Speed [km/h]	60.5	64.7	64.5	63.5	62.1	60.1			
Avg. Dist. to Rail [m]	6.1	3.8	1.7	0.2	0.6	2.7			
Avg. Stride Freq. [Hz]	2.1	2.3	2.3	2.3	2.3	2.3			
Avg. Stride Length [m]	5.5	7.4	7.5	7.4	7.3	7.2			





Report Created: Sat 29 April 2023 20:34 GMT+10

Ranking at each section and finish 11

No data available at this section -0----

NA No data available



Page 4/7

Horse/Jockey Name	By By Music		
Final Rank	4	0	Toowoomba QLD Profess
Fastest Section Time (Section)	0:08.70 (Overall)		Race 7: CARPET ONE Class 4 Hand
Top Speed [km/h] (Section)	64.0 (800m)		29 April 2023 - 20:22
Race State	Finished		Track Rating: Good 4, Weather: Fine, Rail Pe

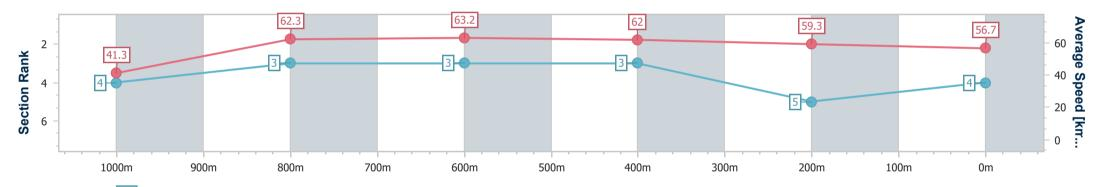
oomba QLD Professional

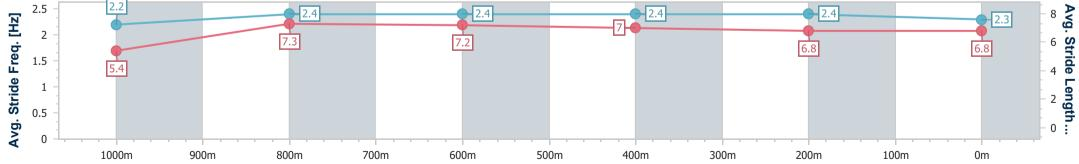
PET ONE Class 4 Handicap - 1100m



4, Weather: Fine, Rail Position: +2m Entire

Section	Overall	1000m	800m	600m	400m	200m			
Section Times	1:08.05 [4] (0:08.70)	0:59.35 [4] (0:11.53)	0:47.82 [3] (0:11.35)	0:36.47 [3] (0:11.59)	0:24.88 [3] (0:12.20)	0:12.68 [5] (0:12.68)			
Average Speed [km/h]	41.3	62.3	63.2	62.0	59.3	56.7			
Top Speed [km/h]	60.6	63.9	64.0	63.5	60.7	58.7			
Avg. Dist. to Rail [m]	1.2	0.8	0.7	0.6	0.9	0.6			
Avg. Stride Freq. [Hz]	2.2	2.4	2.4	2.4	2.4	2.3			
Avg. Stride Length [m]	5.4	7.3	7.2	7.0	6.8	6.8			





Report Created: Sat 29 April 2023 20:34 GMT+10

Ranking at each section and finish 11

No data available at this section -0----

NA No data available



Page 5/7

Horse/Jockey Name	Shock And Awe		
Final Rank	5		
Fastest Section Time (Section)	0:08.81 (Overall)	U	Rac
Top Speed [km/h] (Section)	65.7 (800m)		
Race State	Finished		Track Rat

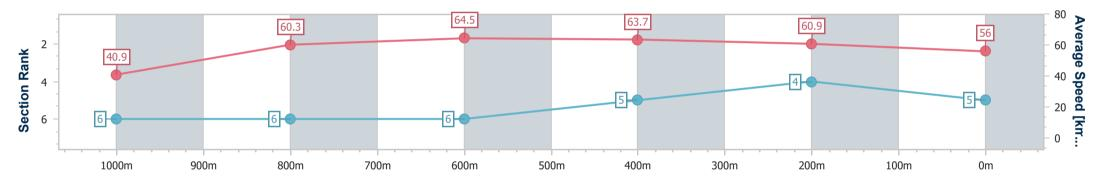
Toowoomba QLD Professional

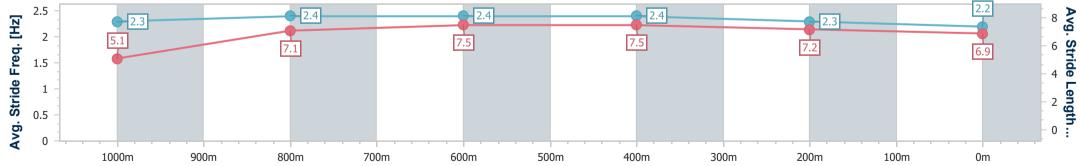
Race 7: CARPET ONE Class 4 Handicap - 1100m



29 April 2023 - 20:22 Track Rating: Good 4, Weather: Fine, Rail Position: +2m Entire

Section	Overall	1000m	800m	600m	400m	200m				
Section Times	1:08.12 [5] (0:08.81)	0:59.31 [6] (0:11.99)	0:47.32 [6] (0:11.21)	0:36.11 [6] (0:11.37)	0:24.74 [5] (0:11.91)	0:12.83 [4] (0:12.83)				
Average Speed [km/h]	40.9	60.3	64.5	63.7	60.9	56.0				
Top Speed [km/h]	57.9	62.7	65.7	65.6	62.3	57.9				
Avg. Dist. to Rail [m]	4.9	1.6	1.5	1.4	2.2	3.6				
Avg. Stride Freq. [Hz]	2.3	2.4	2.4	2.4	2.3	2.2				
Avg. Stride Length [m]	5.1	7.1	7.5	7.5	7.2	6.9				





Report Created: Sat 29 April 2023 20:34 GMT+10

[] Ranking at each section and finish

-:--- No data available at this section

NA No data available



Page 6/7

Horse/Jockey Name	Mishani Scandal	
Final Rank	6	Toowoomba QLD Profess
Fastest Section Time (Section)	0:08.68 (Overall)	Race 7: CARPET ONE Class 4 Hand
Top Speed [km/h] (Section)	64.1 (800m)	29 April 2023 - 20:22
Race State	Finished	Track Rating: Good 4, Weather: Fine, Rail Pe

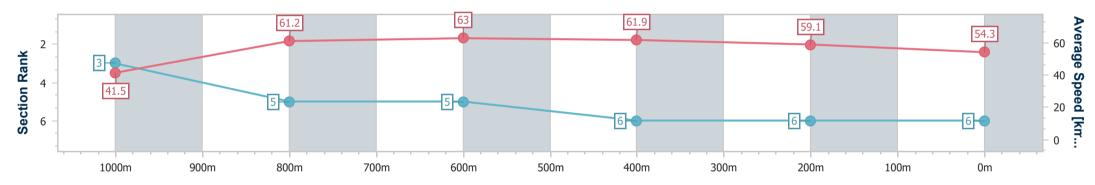
oomba QLD Professional

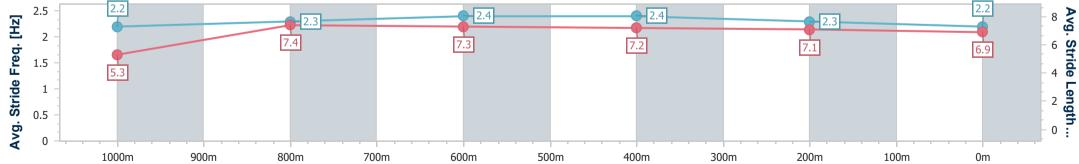
PET ONE Class 4 Handicap - 1100m



4, Weather: Fine, Rail Position: +2m Entire

Section	Overall	1000m	800m	600m	400m	200m			
Section Times	1:09.03 [6] (0:08.68)	1:00.35 [3] (0:11.79)	0:48.56 [5] (0:11.44)	0:37.12 [5] (0:11.67)	0:25.45 [6] (0:12.24)	0:13.21 [6] (0:13.21)			
Average Speed [km/h]	41.5	61.2	63.0	61.9	59.1	54.3			
Top Speed [km/h]	59.3	62.4	64.1	64.1	60.5	57.2			
Avg. Dist. to Rail [m]	3.0	1.1	1.3	0.5	1.5	2.8			
Avg. Stride Freq. [Hz]	2.2	2.3	2.4	2.4	2.3	2.2			
Avg. Stride Length [m]	5.3	7.4	7.3	7.2	7.1	6.9			





Report Created: Sat 29 April 2023 20:34 GMT+10

Ranking at each section and finish 11

No data available at this section -0----

NA No data available



Page 7/7