

Ipswich QLD Professional Race 1: FOLLOW @IPSWICHTURFCLUB QTIS Two-Year-Old Colts and Geldings Maiden Plate - 1200m 17 May 2023 - 12:33



Track Rating: Heavy 10, Weather: Fine, Rail Position: +8m Entire

Section Field		s				Overall 1:13.36 (0:13.66)	1000m 0:59.70 (0:10.99)	800m 0:48.71 (0:11.74)	600m 0:36.97 (0:12.35)	400m 0:24.62 (0:12.30)	200m 0:12.32 (0:12.32)		Last 600m 0:36.97	
Rank	TAE	B Horse/Jockey	Barrier	Top Speed [km/h]	Fastest Section							Margin		Distance Travelled [m]
1	2	BOOMSTER	10	66.8	0:11.17	1:13.36 [1]	0:59.52 [4]	0:48.35 [5]	0:36.52 [6]	0:24.30 [5]	0:12.26 [3]	1:13.36	0:36.52	
		Damien Thornton		1000m	1000m	(0:13.84)	(0:11.17)	(0:11.83)	(0:12.22)	(0:12.04)	(0:12.26)			
2	9	SONNY DAZE	11	66.4	0:11.05	1:13.37 [2]	0:59.16 [8]	0:48.11 [8]	0:36.46 [7]	0:24.14 [7]	0:12.19 [4]	0.1L	0:36.46	-5
		Boris Thornton		1000m	1000m	(0:14.21)	(0:11.05)	(0:11.65)	(0:12.32)	(0:11.95)	(0:12.19)			
3	6	NOT SO COMMON	8	67.3	0:11.06	1:13.58 [3]	0:59.83 [3]	0:48.77 [3]	0:36.98 [3]	0:24.77 [3]	0:12.54 [1]	1.1L	0:36.98	-2
		James Orman		1000m	1000m	(0:13.75)	(0:11.06)	(0:11.79)	(0:12.21)	(0:12.23)	(0:12.54)			
4	8	SHARP DAZZLER	5	65.0	0:11.26	1:13.66 [4]	0:59.68 [6]	0:48.42 [7]	0:36.74 [8]	0:24.40 [8]	0:12.19 [6]	1.5L	0:36.74	-1
		Ben Thompson		1000m	1000m	(0:13.98)	(0:11.26)	(0:11.68)	(0:12.34)	(0:12.21)	(0:12.19)			
5	11	THE LUCKY ALIEN	7	67.9	0:11.00	1:14.21 [5]	1:00.55 [1]	0:49.55 [2]	0:37.76 [2]	0:25.47 [1]	0:13.13 [2]	4.5L	0:37.76	-2
		Jaden Lloyd		1000m	1000m	(0:13.66)	(0:11.00)	(0:11.79)	(0:12.29)	(0:12.34)	(0:13.13)			
6	3	BOOVEY	3	66.3	0:11.02	1:14.64 [6]	1:00.61 [7]	0:49.59 [6]	0:37.89 [5]	0:25.64 [4]	0:13.07 [7]	7L	0:37.89	-5
		Kyle Wilson-Taylor		Overall	1000m	(0:14.03)	(0:11.02)	(0:11.70)	(0:12.25)	(0:12.57)	(0:13.07)			
7	1	BEAN SHAMELESS	4	66.8	0:11.05	1:14.83 [7]	1:00.90 [5]	0:49.85 [4]	0:38.17 [4]	0:25.73 [6]	0:12.93 [8]	8L	0:38.17	+0
		Jake Bayliss		1000m	1000m	(0:13.93)	(0:11.05)	(0:11.68)	(0:12.44)	(0:12.80)	(0:12.93)			
8	7	RICH AGAIN	1	68.8	0:10.94	1:14.93 [8]	1:01.22 [2]	0:50.28 [1]	0:38.54 [1]	0:26.14 [2]	0:13.56 [5]	8.5L	0:38.54	-5
		Justin Huxtable		Overall	1000m	(0:13.71)	(0:10.94)	(0:11.74)	(0:12.40)	(0:12.58)	(0:13.56)			

Scratched: Victory Win (#12), Broonzy (#4), Ioane (#5), Sparkle Motion (#10)

Report Created: Wed 17 May 2023 17:01 GMT+10 (Note: Timing is based on position data)

- [] Ranking at each section and finish
- -:--- No data available at this section

NA No data available

SCN Saddle cloth number

DNF Did not finish

DNT Did not track



Page 1/9

Boomster
1
0:11.17 (1000m)
66.8 (1000m)
Finished

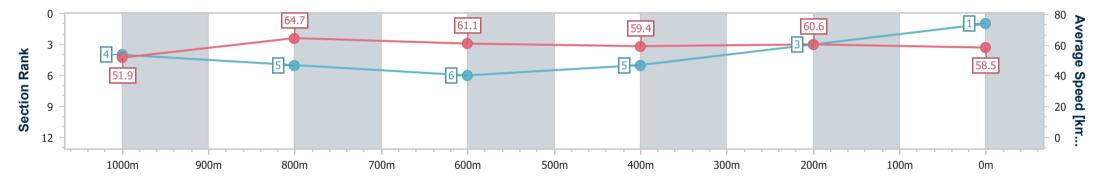


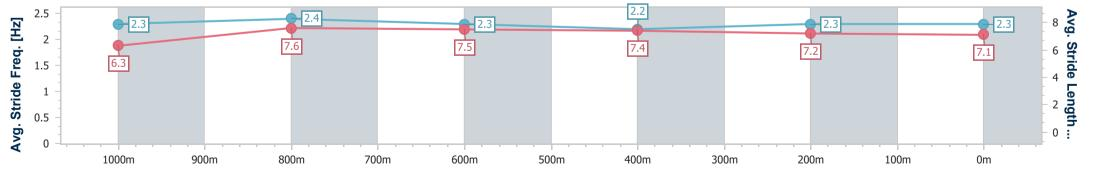




17 May 2023 - 12:33 Track Rating: Heavy 10, Weather: Fine, Rail Position: +8m Entire

Section	Overall	1000m	800m	600m	400m	200m				
Section Times	1:13.36 [1] (0:13.84)	0:59.52 [4] (0:11.17)	0:48.35 [5] (0:11.83)	0:36.52 [6] (0:12.22)	0:24.30 [5] (0:12.04)	0:12.26 [3] (0:12.26)				
Average Speed [km/h]	51.9	64.7	61.1	59.4	60.6	58.5				
Top Speed [km/h]	64.3	66.8	62.6	60.9	61.5	60.9				
Avg. Dist. to Rail [m]	6.0	1.7	1.5	1.7	4.4	3.5				
Avg. Stride Freq. [Hz]	2.3	2.4	2.3	2.2	2.3	2.3				
Avg. Stride Length [m]	6.3	7.6	7.5	7.4	7.2	7.1				





Report Created: Wed 17 May 2023 17:01 GMT+10

[] Ranking at each section and finish

-:--- No data available at this section

NA No data available



Page 2/9

Sonny Daze
2
0:11.05 (1000m)
66.4 (1000m)
Finished

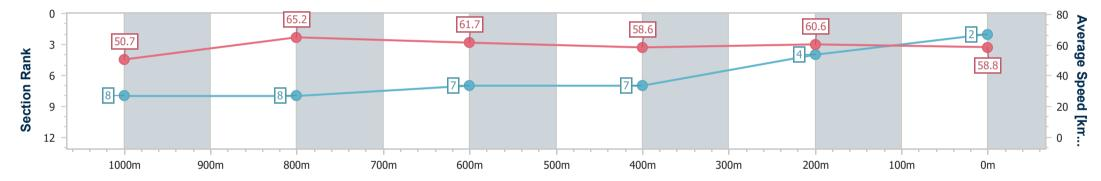


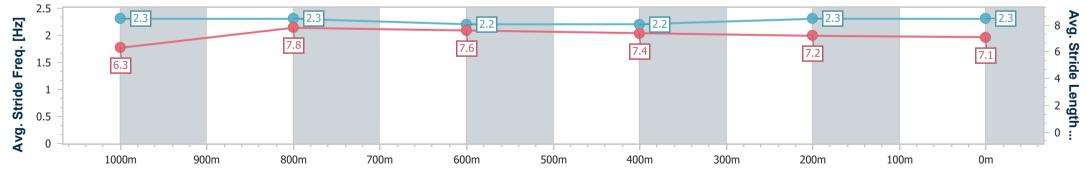




17 May 2023 - 12:33 Track Rating: Heavy 10, Weather: Fine, Rail Position: +8m Entire

Section	Overall	1000m	800m	600m	400m	200m				
Section Times	1:13.37 [2] (0:14.21)	0:59.16 [8] (0:11.05)	0:48.11 [8] (0:11.65)	0:36.46 [7] (0:12.32)	0:24.14 [7] (0:11.95)	0:12.19 [4] (0:12.19)				
Average Speed [km/h]	50.7	65.2	61.7	58.6	60.6	58.8				
Top Speed [km/h]	63.8	66.4	64.7	59.3	62.6	62.0				
Avg. Dist. to Rail [m]	6.2	1.0	0.2	0.4	1.2	0.4				
Avg. Stride Freq. [Hz]	2.3	2.3	2.2	2.2	2.3	2.3				
Avg. Stride Length [m]	6.3	7.8	7.6	7.4	7.2	7.1				





Report Created: Wed 17 May 2023 17:01 GMT+10

[] Ranking at each section and finish

-:--- No data available at this section

NA No data available



Page 3/9

E

Т

Horse/Jockey Name	Not So Common
Final Rank	3
Fastest Section Time (Section)	0:11.06 (1000m)
Fop Speed [km/h] (Section)	67.3 (1000m)
Race State	Finished



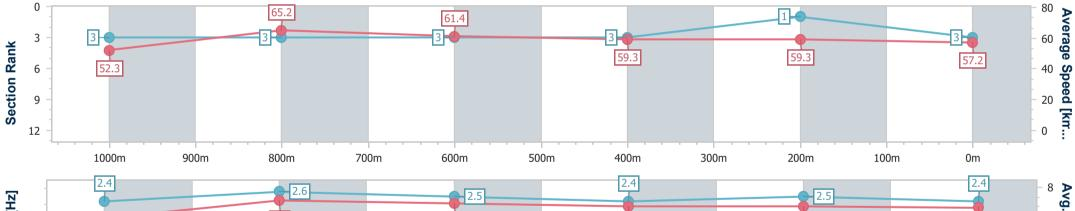
Race 1: FOLLOW @IPSWICHTURFCLUB QTIS Two-Year-Old Colts and Geldings Maiden Plate - 1200m 17 May 2023 - 12:33

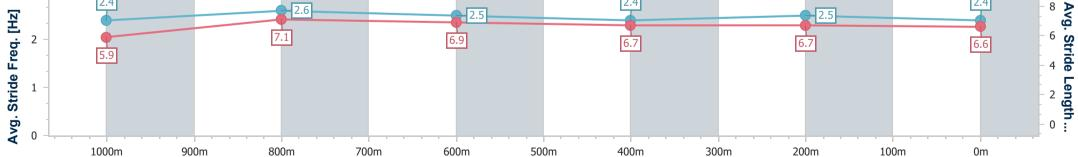


Track Rating: Heavy 10, Weather: Fine, Rail Position: +8m Entire

Section	Overall	1000m	800m	600m	400m	200m				
Section Times	1:13.58 [3] (0:13.75)	0:59.83 [3] (0:11.06)	0:48.77 [3] (0:11.79)	0:36.98 [3] (0:12.21)	0:24.77 [3] (0:12.23)	0:12.54 [1] (0:12.54)				
Average Speed [km/h]	52.3	65.2	61.4	59.3	59.3	57.2				
Top Speed [km/h]	67.1	67.3	63.1	60.8	60.4	59.6				
Avg. Dist. to Rail [m]	5.5	1.3	1.2	1.1	2.3	2.3				
Avg. Stride Freq. [Hz]	2.4	2.6	2.5	2.4	2.5	2.4				
Avg. Stride Length [m]	5.9	7.1	6.9	6.7	6.7	6.6				

RACING





Report Created: Wed 17 May 2023 17:01 GMT+10

[] Ranking at each section and finish

-:--- No data available at this section

NA No data available



Page 4/9

|--|

Sharp Dazzler
4
0:11.26 (1000m)
65.0 (1000m)
Finished

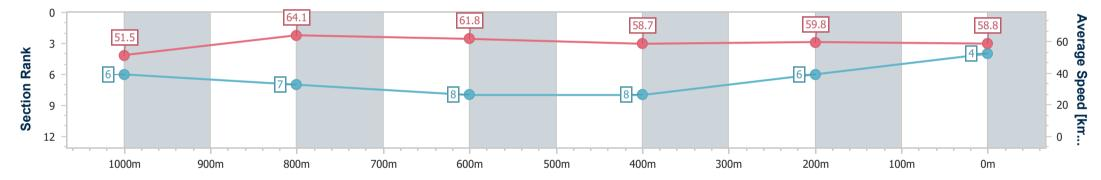


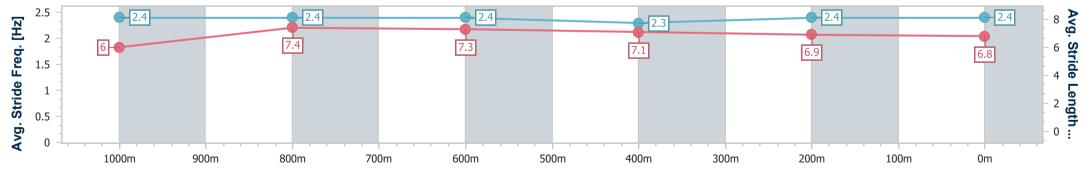




17 May 2023 - 12:33 Track Rating: Heavy 10, Weather: Fine, Rail Position: +8m Entire

Section	Overall	1000m	800m	600m	400m	200m				
Section Times	1:13.66 [4] (0:13.98)	0:59.68 [6] (0:11.26)	0:48.42 [7] (0:11.68)	0:36.74 [8] (0:12.34)	0:24.40 [8] (0:12.21)	0:12.19 [6] (0:12.19)				
Average Speed [km/h]	51.5	64.1	61.8	58.7	59.8	58.8				
Top Speed [km/h]	64.7	65.0	63.8	59.0	60.5	60.4				
Avg. Dist. to Rail [m]	2.6	0.9	0.9	1.3	4.7	5.1				
Avg. Stride Freq. [Hz]	2.4	2.4	2.4	2.3	2.4	2.4				
Avg. Stride Length [m]	6.0	7.4	7.3	7.1	6.9	6.8				





Report Created: Wed 17 May 2023 17:01 GMT+10

[] Ranking at each section and finish

-:--- No data available at this section

NA No data available



Page 5/9

Horse/Jockey Name	The Lucky Alien
Final Rank	5
Fastest Section Time (Section)	0:11.00 (1000m)
Top Speed [km/h] (Section)	67.9 (1000m)
Race State	Finished

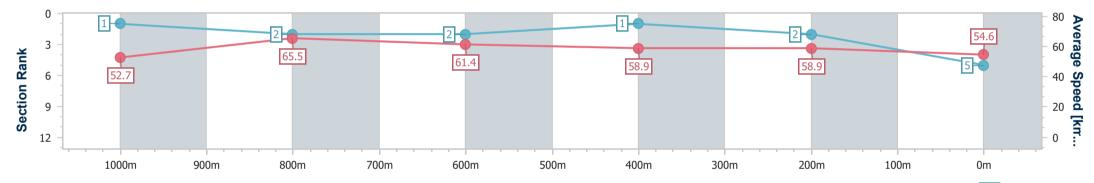


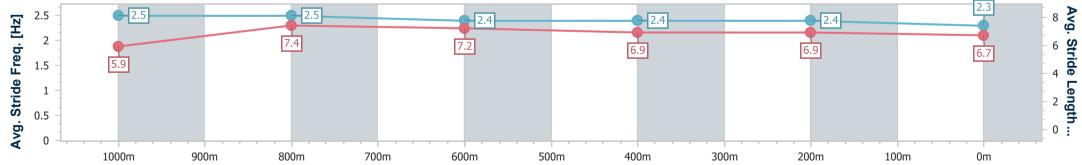


17 May 2023 - 12:33 Track Rating: Heavy 10, Weather: Fine, Rail Position: +8m Entire

Section	Overall	1000m	800m	600m	400m	200m				
Section Times	1:14.21 [5] (0:13.66)	1:00.55 [1] (0:11.00)	0:49.55 [2] (0:11.79)	0:37.76 [2] (0:12.29)	0:25.47 [1] (0:12.34)	0:13.13 [2] (0:13.13)				
Average Speed [km/h]	52.7	65.5	61.4	58.9	58.9	54.6				
Top Speed [km/h]	66.2	67.9	63.6	59.8	60.4	57.6				
Avg. Dist. to Rail [m]	3.6	1.0	1.3	1.6	2.5	1.0				
Avg. Stride Freq. [Hz]	2.5	2.5	2.4	2.4	2.4	2.3				
Avg. Stride Length [m]	5.9	7.4	7.2	6.9	6.9	6.7				

RACING





Report Created: Wed 17 May 2023 17:01 GMT+10

[] Ranking at each section and finish

-:--- No data available at this section

NA No data available



Page 6/9

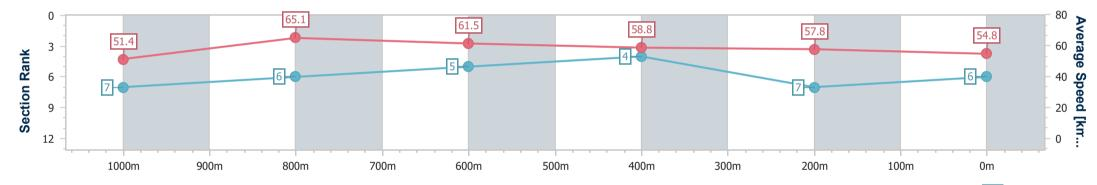
Horse/Jockey Name	Boovey
Final Rank	6
Fastest Section Time (Section)	0:11.02 (1000m)
Top Speed [km/h] (Section)	66.3 (Overall)
Race State	Finished

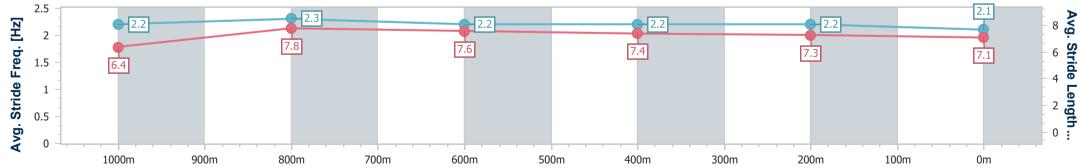




17 May 2023 - 12:33 Track Rating: Heavy 10, Weather: Fine, Rail Position: +8m Entire

Section	Overall	1000m	800m	600m	400m	200m				
Section Times	1:14.64 [6] (0:14.03)	1:00.61 [7] (0:11.02)	0:49.59 [6] (0:11.70)	0:37.89 [5] (0:12.25)	0:25.64 [4] (0:12.57)	0:13.07 [7] (0:13.07)				
Average Speed [km/h]	51.4	65.1	61.5	58.8	57.8	54.8				
Top Speed [km/h]	66.3	66.0	63.8	60.3	59.1	56.8				
Avg. Dist. to Rail [m]	0.6	1.0	0.5	0.5	2.7	2.9				
Avg. Stride Freq. [Hz]	2.2	2.3	2.2	2.2	2.2	2.1				
Avg. Stride Length [m]	6.4	7.8	7.6	7.4	7.3	7.1				





Report Created: Wed 17 May 2023 17:01 GMT+10

[] Ranking at each section and finish

-:--- No data available at this section

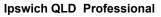
NA No data available



Page 7/9

Horse/Jockey Name	Bean Shameless
Final Rank	7
Fastest Section Time (Section)	0:11.05 (1000m)
Top Speed [km/h] (Section)	66.8 (1000m)
Race State	Finished



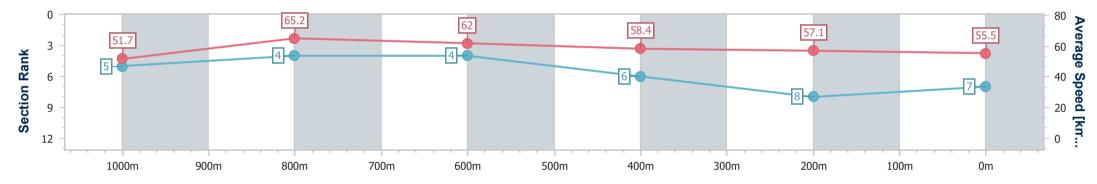


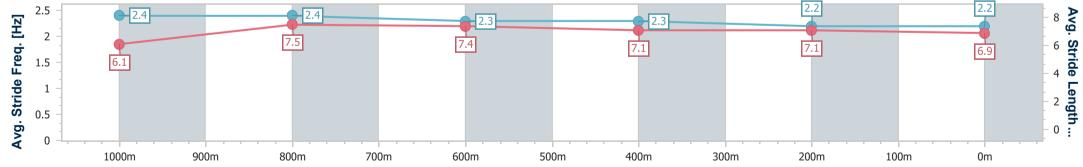
Race 1: FOLLOW @IPSWICHTURFCLUB QTIS Two-Year-Old Colts and Geldings Maiden Plate - 1200m



17 May 2023 - 12:33 Track Rating: Heavy 10, Weather: Fine, Rail Position: +8m Entire

Section	Overall	1000m	800m	600m	400m	200m				
Section Times	1:14.83 [7] (0:13.93)	1:00.90 [5] (0:11.05)	0:49.85 [4] (0:11.68)	0:38.17 [4] (0:12.44)	0:25.73 [6] (0:12.80)	0:12.93 [8] (0:12.93)				
Average Speed [km/h]	51.7	65.2	62.0	58.4	57.1	55.5				
Top Speed [km/h]	66.7	66.8	64.2	59.6	58.8	56.3				
Avg. Dist. to Rail [m]	1.5	0.4	1.5	2.3	3.8	1.8				
Avg. Stride Freq. [Hz]	2.4	2.4	2.3	2.3	2.2	2.2				
Avg. Stride Length [m]	6.1	7.5	7.4	7.1	7.1	6.9				





Report Created: Wed 17 May 2023 17:01 GMT+10

Ranking at each section and finish []

No data available at this section $\{a_i^*\}_{i=1,\dots,n-1}$

No data available NA



Page 8/9

Rich Again
8
0:10.94 (1000m)
68.8 (Overall)
Finished

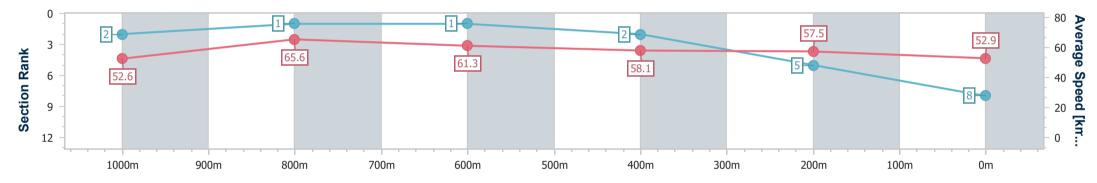


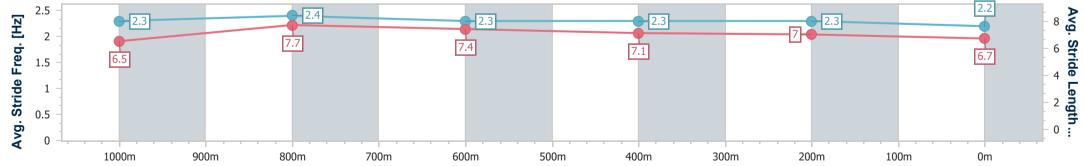


Track Rating: Heavy 10, Weather: Fine, Rail Position: +8m Entire

Section	Overall	1000m	800m	600m	400m	200m			
Section Times	1:14.93 [8] (0:13.71)	1:01.22 [2] (0:10.94)	0:50.28 [1] (0:11.74)	0:38.54 [1] (0:12.40)	0:26.14 [2] (0:12.58)	0:13.56 [5] (0:13.56)			
Average Speed [km/h]	52.6	65.6	61.3	58.1	57.5	52.9			
Top Speed [km/h]	68.8	67.7	63.5	59.2	58.8	55.4			
Avg. Dist. to Rail [m]	0.8	1.3	0.3	0.5	1.3	0.7			
Avg. Stride Freq. [Hz]	2.3	2.4	2.3	2.3	2.3	2.2			
Avg. Stride Length [m]	6.5	7.7	7.4	7.1	7.0	6.7			

RACING





Report Created: Wed 17 May 2023 17:01 GMT+10

[] Ranking at each section and finish

-:--- No data available at this section

NA No data available



Page 9/9