

# Race 2: PROLIQUOR QTIS Two-Year-Old Handicap - 1000m



21 May 2023 - 11:42

Track Rating: Soft 6, Weather: Fine, Rail Position: +6m

Section Field		s				Overall 0:59.45 (0:13.12)	800m 0:46.33 (0:10.69)	600m 0:35.64 (0:11.63)	400m 0:24.01 (0:11.68)	200m 0:12.33 (0:12.33)		Last 600m 0:35.64	
Rank	TAE	3 Horse/Jockey	Barrier	Top Speed [km/h]	Fastest Section						Margin		Distance Travelled [m]
1	5	TORQUE I TEE	9	68.4	0:10.76	0:59.45 [1]	0:45.84 [8]	0:35.08 [7]	0:23.75 [4]	0:12.24 [4]	0:59.45	0:35.08	
		Andrew Mallyon		800m	800m	(0:13.61)	(0:10.76)	(0:11.33)	(0:11.51)	(0:12.24)			
2	9	BETTERLETMEDANCE	7	68.5	0:10.84	0:59.59 [2]	0:45.69 [9]	0:34.85 [9]	0:23.69 [8]	0:12.24 [5]	0.8L	0:34.85	+1
		Damien Thornton		800m	800m	(0:13.90)	(0:10.84)	(0:11.16)	(0:11.45)	(0:12.24)			
3	4	MASTERPLAN	2	68.5	0:10.85	0:59.68 [3]	0:46.28 [5]	0:35.43 [5]	0:23.96 [5]	0:12.53 [2]	1.2L	0:35.43	-2
		Justin Huxtable		Overall	800m	(0:13.40)	(0:10.85)	(0:11.47)	(0:11.43)	(0:12.53)			
4	2	BOSSED UP	10	70.7	0:10.94	0:59.68 [4]	0:46.51 [3]	0:35.57 [4]	0:24.03 [3]	0:12.50 [3]	1.3L	0:35.57	+4
		James Orman		Overall	800m	(0:13.17)	(0:10.94)	(0:11.54)	(0:11.53)	(0:12.50)			
5	3	LETS DANCE JANDY	1	69.0	0:10.69	0:59.73 [5]	0:46.61 [1]	0:35.92 [1]	0:24.29 [1]	0:12.61 [1]	1.5L	0:35.92	+1
		Alisha Donald		Overall	800m	(0:13.12)	(0:10.69)	(0:11.63)	(0:11.68)	(0:12.61)			
6	10	HINATA	8	66.9	0:10.97	0:59.92 [6]	0:46.37 [7]	0:35.40 [8]	0:23.90 [9]	0:12.50 [7]	2.5L	0:35.40	+3
		Ben Thompson		800m	800m	(0:13.55)	(0:10.97)	(0:11.50)	(0:11.40)	(0:12.50)			
7	7	MIAMI VICE	4	69.3	0:10.89	0:59.98 [7]	0:46.53 [6]	0:35.64 [6]	0:24.20 [7]	0:12.57 [6]	2.7L	0:35.64	+1
		Jag Guthmann-Chester		800m	800m	(0:13.45)	(0:10.89)	(0:11.44)	(0:11.63)	(0:12.57)			
8	8	BALALAIKA BIRD	5	70.0	0:10.76	1:01.24 [8]	0:48.11 [2]	0:37.35 [2]	0:25.72 [2]	0:13.52 [8]	10L	0:37.35	+1
		Mark Du Plessis		800m	800m	(0:13.13)	(0:10.76)	(0:11.63)	(0:12.20)	(0:13.52)			
9	1	NAZORIAN	3	69.9	0:10.86	1:01.33 [9]	0:48.11 [4]	0:37.25 [3]	0:25.56 [6]	0:13.61 [9]	10.4L	0:37.25	+0
		Ryan Maloney		800m	800m	(0:13.22)	(0:10.86)	(0:11.69)	(0:11.95)	(0:13.61)			
10	6	BENNU	6	66.0	0:11.24	1:01.48 [10]	0:47.57 [10]	0:36.33 [10]	0:24.53 [10]	0:12.71 [10]	11.2L	0:36.33	+3
		Andrew Spinks		800m	800m	(0:13.91)	(0:11.24)	(0:11.80)	(0:11.82)	(0:12.71)			

Report Created: Sun 21 May 2023 12:09 GMT+10 (Note: Timing is based on position data)

[] Ranking at each section and finish .:-..- No data available at this section

NA

No data available at this

No data available

SCN Saddle cloth number
DNF Did not finish
DNT Did not track





Horse/Jockey Name	Torque I Tee
Final Rank	1
Fastest Section Time (Section)	0:10.76 (800m)
Top Speed [km/h] (Section)	68.4 (800m)
Race State	Finished



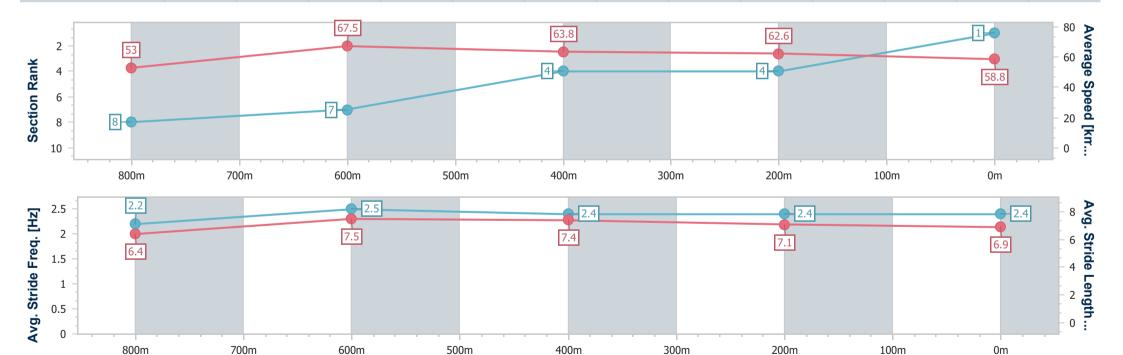
Race 2: PROLIQUOR QTIS Two-Year-Old Handicap - 1000m



21 May 2023 - 11:42

Track Rating: Soft 6, Weather: Fine, Rail Position: +6m

Section	Overall	800m	600m	400m	200m
Section Times	0:59.45 [1] (0:13.61)	0:45.84 [8] (0:10.76)	0:35.08 [7] (0:11.33)	0:23.75 [4] (0:11.51)	0:12.24 [4] (0:12.24)
Average Speed [km/h]	53.0	67.5	63.8	62.6	58.8
Top Speed [km/h]	67.7	68.4	66.5	63.4	61.6
Avg. Dist. to Rail [m]	7.9	2.4	1.1	1.5	0.9
Avg. Stride Freq. [Hz]	2.2	2.5	2.4	2.4	2.4
Avg. Stride Length [m]	6.4	7.5	7.4	7.1	6.9



Report Created: Sun 21 May 2023 12:09 GMT+10

Ranking at each section and finish [] No data available at this section

No data available NA





Horse/Jockey Name	Betterletmedance
Final Rank	2
Fastest Section Time (Section)	0:10.84 (800m)
Top Speed [km/h] (Section)	68.5 (800m)
Race State	Finished

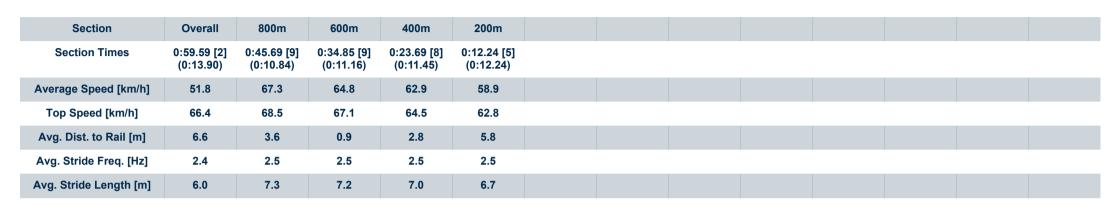


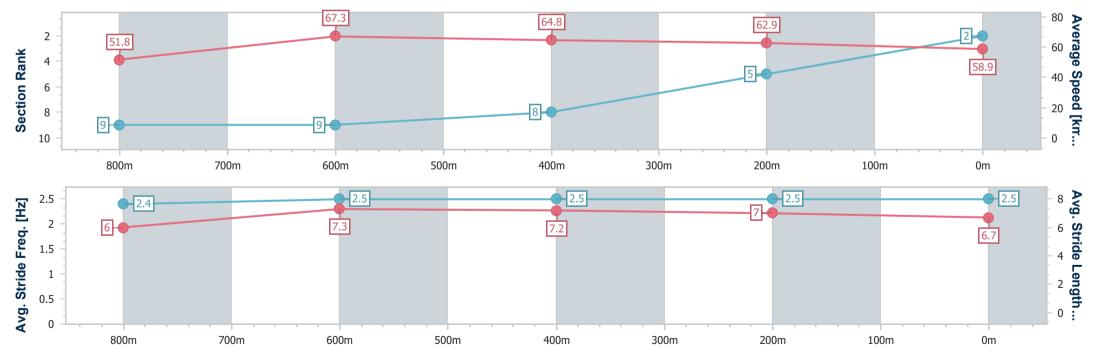
Race 2: PROLIQUOR QTIS Two-Year-Old Handicap - 1000m



21 May 2023 - 11:42

Track Rating: Soft 6, Weather: Fine, Rail Position: +6m





Report Created: Sun 21 May 2023 12:09 GMT+10

No data available at this section

[] Ranking at each section and finish

NA No data available





Horse/Jockey Name	Masterplan
Final Rank	3
Fastest Section Time (Section)	0:10.85 (800m)
Top Speed [km/h] (Section)	68.5 (Overall)
Race State	Finished

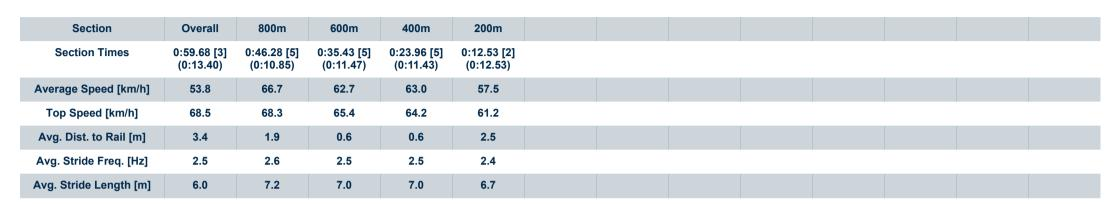


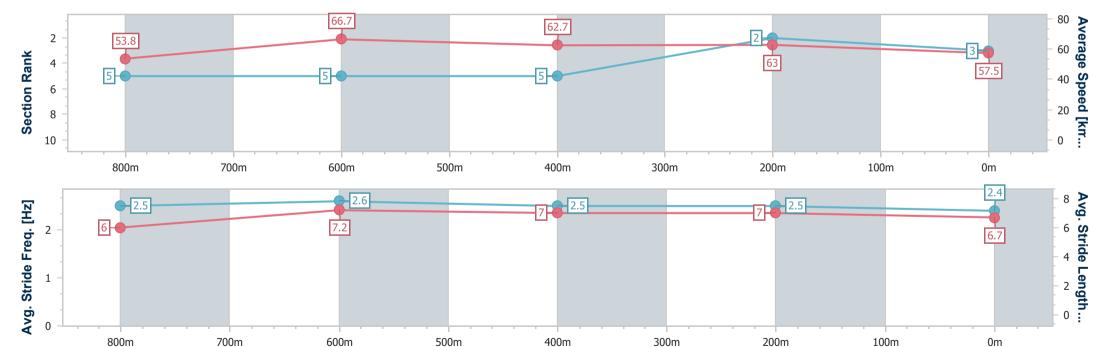
Race 2: PROLIQUOR QTIS Two-Year-Old Handicap - 1000m



21 May 2023 - 11:42

Track Rating: Soft 6, Weather: Fine, Rail Position: +6m





Report Created: Sun 21 May 2023 12:09 GMT+10

[] Ranking at each section and finish No data available at this section

NA No data available





# Horse/Jockey Name Final Rank Fastest Section Time (Section) Top Speed [km/h] (Section) Race State Bossed Up 4 0:10.94 (800m) 70.7 (Overall) Finished



# **Sunshine Coast QLD Professional**

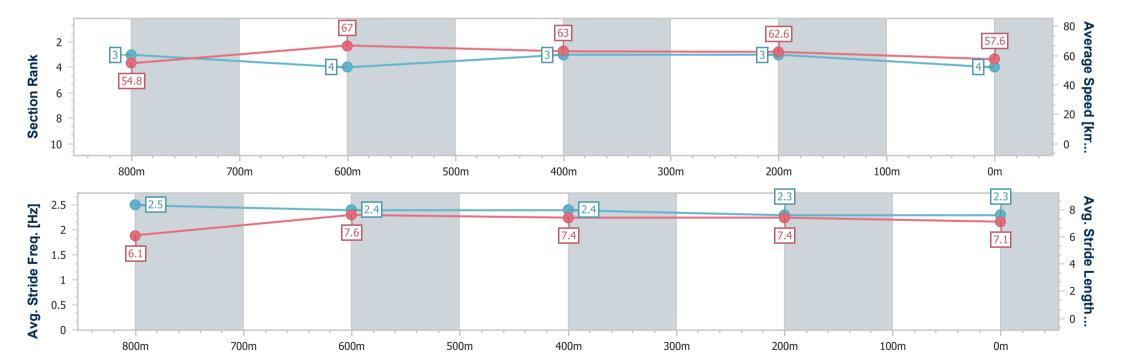
Race 2: PROLIQUOR QTIS Two-Year-Old Handicap - 1000m



21 May 2023 - 11:42

Track Rating: Soft 6, Weather: Fine, Rail Position: +6m

Section	Overall	800m	600m	400m	200m
Section Times	0:59.68 [4] (0:13.17)	0:46.51 [3] (0:10.94)	0:35.57 [4] (0:11.54)	0:24.03 [3] (0:11.53)	0:12.50 [3] (0:12.50)
Average Speed [km/h]	54.8	67.0	63.0	62.6	57.6
Top Speed [km/h]	70.7	70.6	65.5	63.7	61.0
Avg. Dist. to Rail [m]	9.9	4.9	2.2	3.7	4.9
Avg. Stride Freq. [Hz]	2.5	2.4	2.4	2.3	2.3
Avg. Stride Length [m]	6.1	7.6	7.4	7.4	7.1



Report Created: Sun 21 May 2023 12:09 GMT+10

No data available at this section

[] Ranking at each section and finish

NA No data available





# Horse/Jockey Name Lets Dance Jandy Final Rank 5 Fastest Section Time (Section) Top Speed [km/h] (Section) Race State Lets Dance Jandy 6 0:10.69 (800m) Finished



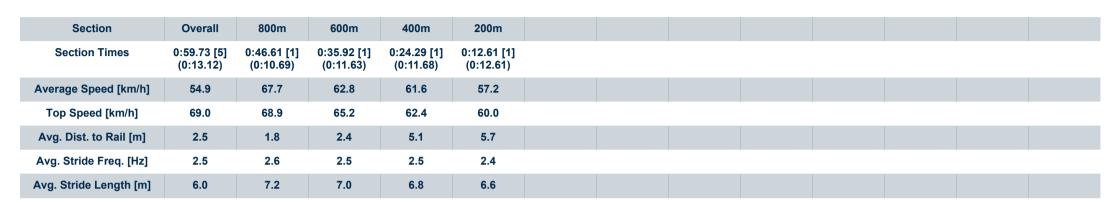
## **Sunshine Coast QLD Professional**

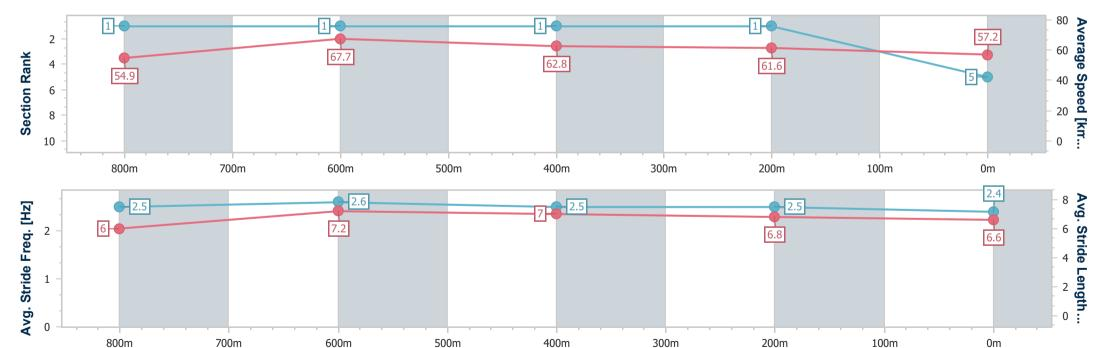
Race 2: PROLIQUOR QTIS Two-Year-Old Handicap - 1000m



21 May 2023 - 11:42

Track Rating: Soft 6, Weather: Fine, Rail Position: +6m





Report Created: Sun 21 May 2023 12:09 GMT+10

No data available at this section

[] Ranking at each section and finish

NA No data available

-:----



Page 6/11



### Horse/Jockey Name Hinata **Final Rank** 6 **Fastest Section Time (Section)** 0:10.97 (800m) Top Speed [km/h] (Section) 66.9 (800m) Race State Finished



# Sunshine Coast QLD Professional

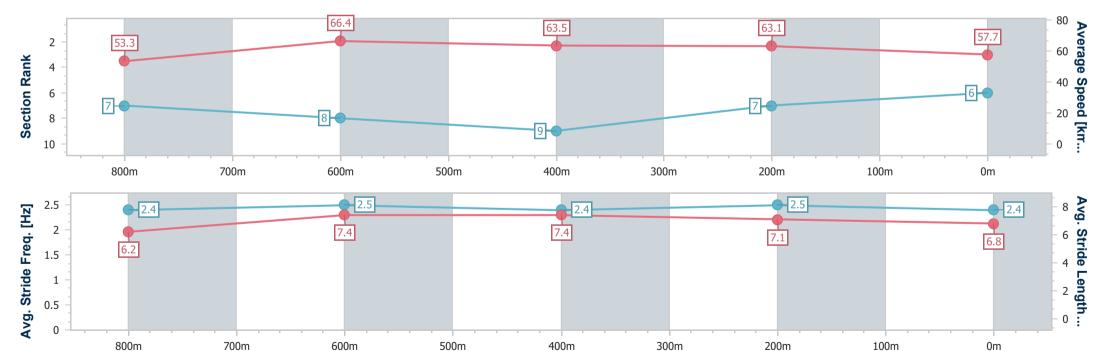
Race 2: PROLIQUOR QTIS Two-Year-Old Handicap - 1000m



21 May 2023 - 11:42

Track Rating: Soft 6, Weather: Fine, Rail Position: +6m

Section	Overall	800m	600m	400m	200m
Section Times	0:59.92 [6] (0:13.55)	0:46.37 [7] (0:10.97)	0:35.40 [8] (0:11.50)	0:23.90 [9] (0:11.40)	0:12.50 [7] (0:12.50)
Average Speed [km/h]	53.3	66.4	63.5	63.1	57.7
Top Speed [km/h]	65.5	66.9	66.9	64.0	60.3
Avg. Dist. to Rail [m]	7.4	3.5	2.6	7.5	7.9
Avg. Stride Freq. [Hz]	2.4	2.5	2.4	2.5	2.4
Avg. Stride Length [m]	6.2	7.4	7.4	7.1	6.8



Report Created: Sun 21 May 2023 12:09 GMT+10

Ranking at each section and finish [] No data available at this section

NA No data available

-:----



Page 7/11



### Horse/Jockey Name Miami Vice **Final Rank Fastest Section Time (Section)** 0:10.89 (800m) Top Speed [km/h] (Section) 69.3 (800m) **Race State Finished**



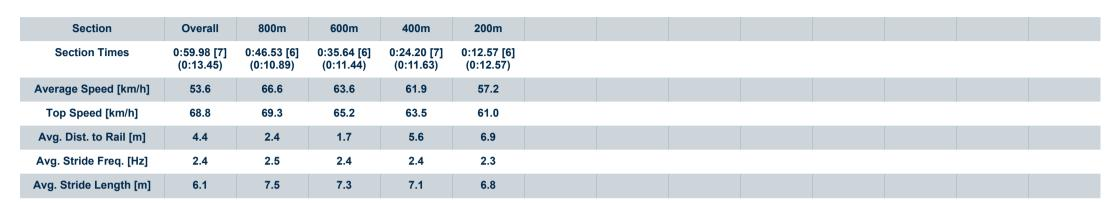
## Sunshine Coast QLD Professional

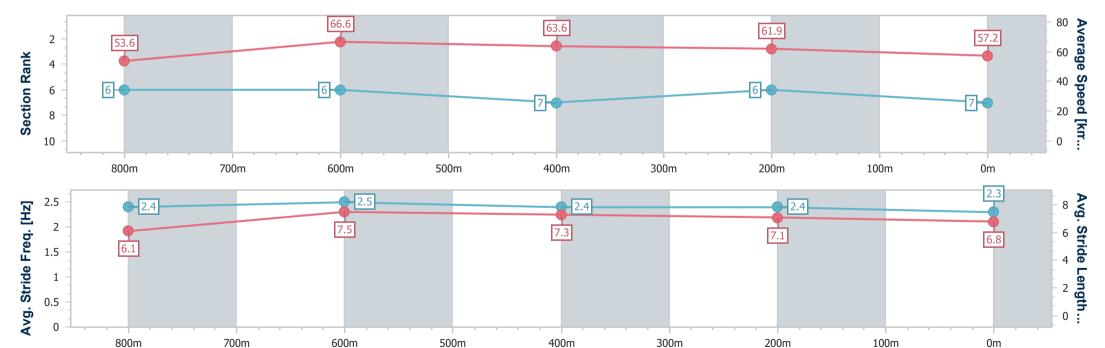
Race 2: PROLIQUOR QTIS Two-Year-Old Handicap - 1000m



21 May 2023 - 11:42

Track Rating: Soft 6, Weather: Fine, Rail Position: +6m





Report Created: Sun 21 May 2023 12:09 GMT+10

[] Ranking at each section and finish No data available at this section

NA No data available

-:----



Page 8/11



Horse/Jockey Name	Balalaika Bird
Final Rank	8
Fastest Section Time (Section)	0:10.76 (800m)
Top Speed [km/h] (Section)	70.0 (800m)
Race State	Finished



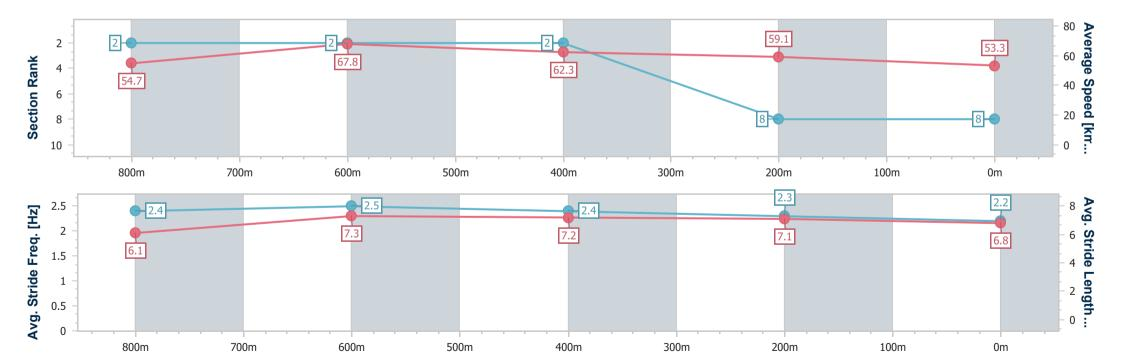
Race 2: PROLIQUOR QTIS Two-Year-Old Handicap - 1000m



21 May 2023 - 11:42

Track Rating: Soft 6, Weather: Fine, Rail Position: +6m

Section	Overall	800m	600m	400m	200m
Section Times	1:01.24 [8] (0:13.13)	0:48.11 [2] (0:10.76)	0:37.35 [2] (0:11.63)	0:25.72 [2] (0:12.20)	0:13.52 [8] (0:13.52)
Average Speed [km/h]	54.7	67.8	62.3	59.1	53.3
Top Speed [km/h]	70.0	70.0	65.6	61.3	56.8
Avg. Dist. to Rail [m]	6.4	3.5	1.1	2.9	2.5
Avg. Stride Freq. [Hz]	2.4	2.5	2.4	2.3	2.2
Avg. Stride Length [m]	6.1	7.3	7.2	7.1	6.8



Report Created: Sun 21 May 2023 12:09 GMT+10

Ranking at each section and finish [] No data available at this section

No data available NA

-:----



Page 9/11



Horse/Jockey Name	Nazorian
Final Rank	9
Fastest Section Time (Section)	0:10.86 (800m)
Top Speed [km/h] (Section)	69.9 (800m)
Race State	Finished



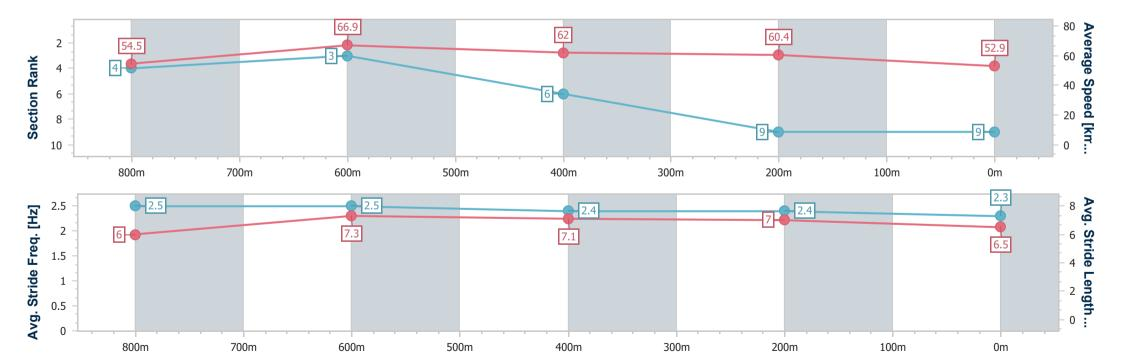
Race 2: PROLIQUOR QTIS Two-Year-Old Handicap - 1000m



21 May 2023 - 11:42

Track Rating: Soft 6, Weather: Fine, Rail Position: +6m

Section	Overall	800m	600m	400m	200m
Section Times	1:01.33 [9] (0:13.22)	0:48.11 [4] (0:10.86)	0:37.25 [3] (0:11.69)	0:25.56 [6] (0:11.95)	0:13.61 [9] (0:13.61)
Average Speed [km/h]	54.5	66.9	62.0	60.4	52.9
Top Speed [km/h]	69.9	69.9	64.8	63.0	57.2
Avg. Dist. to Rail [m]	3.3	2.5	1.4	4.4	4.4
Avg. Stride Freq. [Hz]	2.5	2.5	2.4	2.4	2.3
Avg. Stride Length [m]	6.0	7.3	7.1	7.0	6.5



Report Created: Sun 21 May 2023 12:09 GMT+10

[] Ranking at each section and finish

-:--- No data available at this section **NA** No data available



Page 10/11



# Horse/Jockey Name Final Rank 10 Fastest Section Time (Section) Top Speed [km/h] (Section) Race State Bennu 0:11.24 (800m) 66.0 (800m) Finished



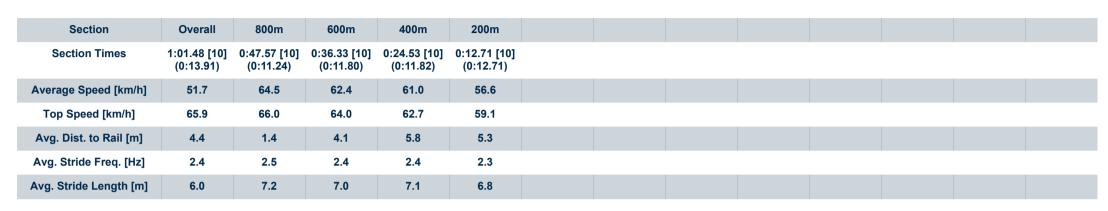
## **Sunshine Coast QLD Professional**

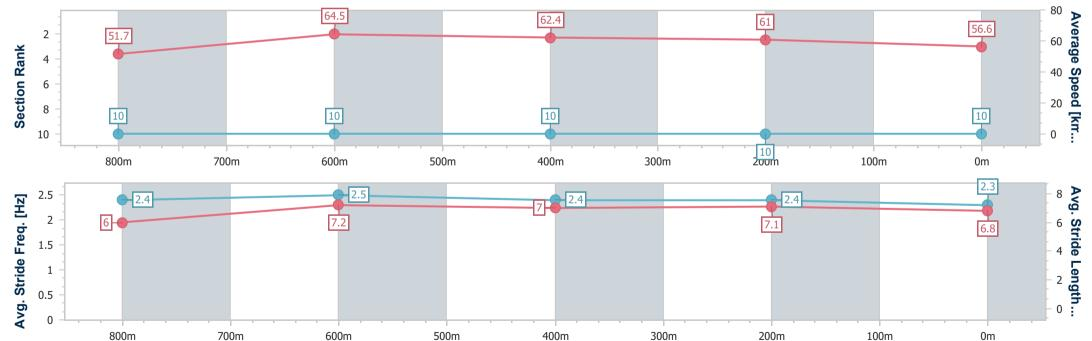
Race 2: PROLIQUOR QTIS Two-Year-Old Handicap - 1000m



21 May 2023 - 11:42

Track Rating: Soft 6, Weather: Fine, Rail Position: +6m





Report Created: Sun 21 May 2023 12:09 GMT+10

[] Ranking at each section and finish

-:--.- No data available at this section NA No data available

