

Race 3: XXXX DRY QTIS Three-Year-Old Maiden Plate - 1350m





Track Rating: Good 4, Weather: Fine, Rail Position: 6.5m Entire

Section Field						Overall 1:19.28 (0:10.83)	1200m 1:08.45 (0:10.46)	1000m 0:57.99 (0:11.01)	800m 0:46.98 (0:11.57)	600m 0:35.41 (0:11.71)	400m 0:23.70 (0:11.70)	Last 600m 0:35.41	
Rank	TAB	Horse/Jockey	Barrier	Top Speed [km/h]	Fastest Section								Distance Travelled [m]
1	1	BETTCHA THE CROWN	16	68.2	0:10.89	1:19.28 [1]	1:07.73 [10]	0:56.73 [10]	0:45.56 [10]	0:34.11 [9]	0:22.49 [9]	0:34.11	
		James Orman		400m	400m	(0:11.55)	(0:11.00)	(0:11.17)	(0:11.45)	(0:11.62)	(0:10.89)		
2	13	GURU CLASS	7	67.6	0:10.78	1:19.55 [2]	1:08.37 [5]	0:57.59 [5]	0:46.48 [6]	0:34.87 [7]	0:23.17 [5]	0:34.87	+1
		Ben Thompson		1200m	1200m	(0:11.18)	(0:10.78)	(0:11.11)	(0:11.61)	(0:11.70)	(0:11.26)		
3	10	VON BEE	6	69.2	0:10.64	1:19.59 [3]	1:08.76 [1]	0:58.12 [2]	0:47.21 [2]	0:35.72 [1]	0:24.01 [1]	0:35.72	-1
		Tegan Harrison		1200m	1200m	(0:10.83)	(0:10.64)	(0:10.91)	(0:11.49)	(0:11.71)	(0:11.70)		
4	16	SATASHI	4	67.6	0:10.87	1:19.78 [4]	1:08.41 [7]	0:57.54 [8]	0:46.49 [8]	0:34.85 [8]	0:23.17 [8]	0:34.85	+3
		Damien Thornton		1000m	1200m	(0:11.37)	(0:10.87)	(0:11.05)	(0:11.64)	(0:11.68)	(0:11.11)		
5	12	FIDDLER ONTHE ROOF	3	67.8	0:10.80	1:19.81 [5]	1:08.62 [6]	0:57.82 [6]	0:46.69 [7]	0:35.19 [5]	0:23.64 [4]	0:35.19	-3
		Anthony Allen		1200m	1200m	(0:11.19)	(0:10.80)	(0:11.13)	(0:11.50)	(0:11.55)	(0:11.39)		
6	11	ANCIENT MISSION	1	69.3	0:10.67	1:20.08 [6]	1:08.96 [4]	0:58.29 [3]	0:47.23 [4]	0:35.72 [3]	0:24.08 [3]	0:35.72	+2
		Jake Bayliss		1200m	1200m	(0:11.12)	(0:10.67)	(0:11.06)	(0:11.51)	(0:11.64)	(0:11.61)		
7	6	HELL APPROACHING	9	66.3	0:11.10	1:20.15 [7]	1:08.49 [11]	0:57.39 [11]	0:46.22 [11]	0:34.74 [11]	0:23.08 [10]	0:34.74	+0
		Taylor Marshall		1000m	1200m	(0:11.66)	(0:11.10)	(0:11.17)	(0:11.48)	(0:11.66)	(0:11.16)		
8	3	ENTERPRISE SUCCESS	5	67.7	0:10.70	1:20.19 [8]	1:08.81 [8]	0:58.11 [7]	0:47.17 [5]	0:35.57 [5]	0:23.68 [6]	0:35.57	+4
		Cejay Graham		1000m	1200m	(0:11.38)	(0:10.70)	(0:10.94)	(0:11.60)	(0:11.89)	(0:11.48)		
9	15	QUEENSWAY	10	66.8	0:11.17	1:20.27 [9]	1:08.55 [12]	0:57.37 [12]	0:46.20 [12]	0:34.78 [12]	0:23.08 [11]	0:34.78	+3
		Angela Jones		1000m	1000m	(0:11.72)	(0:11.18)	(0:11.17)	(0:11.42)	(0:11.70)	(0:11.30)		
10	8	MONEY BEAR	11	69.8	0:10.37	1:20.36 [10]	1:09.44 [2]	0:59.07 [1]	0:48.06 [1]	0:36.34 [2]	0:24.62 [2]	0:36.34	-2
		Justin Huxtable		1200m	1200m	(0:10.92)	(0:10.37)	(0:11.01)	(0:11.72)	(0:11.72)	(0:11.81)		

Scratched: Caldante (#2), Fine And Rare (#4), Freddie (#5), Klang Boy (#7), Taupo Tiger (#9)

Report Created: Wed 24 May 2023 15:07 GMT+10 (Note: Timing is based on position data)

[] Ranking at each section and finish .:-..- No data available at this section

NA No data available

SCN Saddle cloth number
DNF Did not finish

DNF Did not finishDNT Did not track



Page 1/16



Race 3: XXXX DRY QTIS Three-Year-Old Maiden Plate - 1350m





Track Rating: Good 4, Weather: Fine, Rail Position: 6.5m Entire

Section Field		s				Overall 1:19.28 (0:10.83)	1200m 1:08.45 (0:10.46)	1000m 0:57.99 (0:11.01)	800m 0:46.98 (0:11.57)	600m 0:35.41 (0:11.71)	400m 0:23.70 (0:11.70)	Last 600m 0:35.41	
Rank	TAE	3 Horse/Jockey	Barrier	Top Speed [km/h]	Fastest Section								Distance Travelled [m]
11	17	COSMIC IMAGE	2	68.6	0:10.77	1:23.69 [11]	1:12.67 [3]	1:01.90 [4]	0:50.85 [3]	0:39.21 [4]	0:27.12 [7]	0:39.21	+0
		Michael Cahill		1000m	1200m	(0:11.02)	(0:10.77)	(0:11.05)	(0:11.64)	(0:12.09)	(0:12.71)		
12	14	LONHIE LASS	17	66.5	0:11.01	1:26.74 [12]	1:15.34 [9]	1:04.33 [9]	0:53.12 [9]	0:41.55 [10]	0:29.39 [12]	0:41.55	+2
		Micheal Hellyer		1000m	1200m	(0:11.40)	(0:11.01)	(0:11.21)	(0:11.57)	(0:12.16)	(0:13.03)		

Scratched: Caldante (#2), Fine And Rare (#4), Freddie (#5), Klang Boy (#7), Taupo Tiger (#9)

Report Created: Wed 24 May 2023 15:07 GMT+10 (Note: Timing is based on position data)



Ranking at each section and finish No data available at this section No data available SCN Saddle cloth number
DNF Did not finish
DNT Did not track





Race 3: XXXX DRY QTIS Three-Year-Old Maiden Plate - 1350m



24 May 2023 - 13:45

Track Rating: Good 4, Weather: Fine, Rail Position: 6.5m Entire

 Section
 200m
 Last 600m

 Field Times
 0:12.00 (0:12.00)
 0:35.41

Rank	TAB	Horse/Jockey	Barrier	Top Speed [km/h]	Fastest Section		Margin			Distance Travelled [m]
1	1	BETTCHA THE CROWN	16	68.2	0:10.89	0:11.60 [6]	1:19.28		0:34.11	
		James Orman		400m	400m	(0:11.60)				
2	13	GURU CLASS	7	67.6	0:10.78	0:11.91 [5]	1.56L		0:34.87	+1
		Ben Thompson		1200m	1200m	(0:11.91)				
3	10	VON BEE	6	69.2	0:10.64	0:12.31 [1]	1.8L		0:35.72	-1
		Tegan Harrison		1200m	1200m	(0:12.31)				
4	16	SATASHI	4	67.6	0:10.87	0:12.06 [7]	2.95L		0:34.85	+3
		Damien Thornton		1000m	1200m	(0:12.06)				
5	12	FIDDLER ONTHE ROOF	3	67.8	0:10.80	0:12.25 [3]	3.09L		0:35.19	-3
		Anthony Allen		1200m	1200m	(0:12.25)				
6	11	ANCIENT MISSION	1	69.3	0:10.67	0:12.47 [4]	4.71L		0:35.72	+2
		Jake Bayliss		1200m	1200m	(0:12.47)				
7	6	HELL APPROACHING	9	66.3	0:11.10	0:11.92 [9]	5.1L		0:34.74	+0
		Taylor Marshall		1000m	1200m	(0:11.92)				
8	3	ENTERPRISE SUCCESS	5	67.7	0:10.70	0:12.20 [8]	5.34L		0:35.57	+4
		Cejay Graham		1000m	1200m	(0:12.20)				
9	15	QUEENSWAY	10	66.8	0:11.17	0:11.78 [10]	5.82L		0:34.78	+3
		Angela Jones		1000m	1000m	(0:11.78)				
10	8	MONEY BEAR	11	69.8	0:10.37	0:12.81 [2]	6.35L		0:36.34	-2
		Justin Huxtable		1200m	1200m	(0:12.81)				

Scratched: Caldante (#2), Fine And Rare (#4), Freddie (#5), Klang Boy (#7), Taupo Tiger (#9)

Report Created: Wed 24 May 2023 15:07 GMT+10 (Note: Timing is based on position data)

[] Ranking at each section and finish .:-..- No data available at this section

•:--.-- No data available at this se

SCN Saddle cloth number
DNF Did not finish
DNT Did not track



Page 3/16



Race 3: XXXX DRY QTIS Three-Year-Old Maiden Plate - 1350m





Track Rating: Good 4, Weather: Fine, Rail Position: 6.5m Entire

 Section
 200m
 Last 600m

 Field Times
 0:12.00 (0:12.00)
 0:35.41

Rank	TAB	Horse/Jockey	Barrier	Top Speed [km/h]	Fastest Section	, ,	Margin				Distance Travelled [m]
11	17	COSMIC IMAGE	2	68.6	0:10.77	0:14.41 [11]	25.93L		0	:39.21	+0
		Michael Cahill		1000m	1200m	(0:14.41)					
12	14	LONHIE LASS	17	66.5	0:11.01	0:16.36 [12]	43.86L		0	:41.55	+2
		Micheal Hellyer		1000m	1200m	(0:16.36)					

Scratched: Caldante (#2), Fine And Rare (#4), Freddie (#5), Klang Boy (#7), Taupo Tiger (#9)

Report Created: Wed 24 May 2023 15:07 GMT+10 (Note: Timing is based on position data)

[] Ranking at each section and finish:---- No data available at this sectionNo data available

SCN Saddle cloth number
DNF Did not finish
DNT Did not track



Page 4/16



Horse/Jockey Name Final Rank 1 Fastest Section Time (Section) Top Speed [km/h] (Section) Race State Bettcha The Crown 0:10.89 (400m) Finished



Doomben QLD Professional

Race 3: XXXX DRY QTIS Three-Year-Old Maiden Plate - 1350m

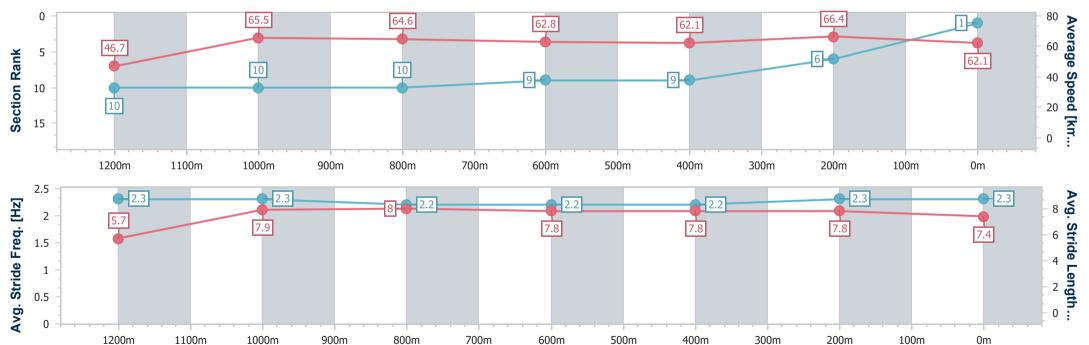


24 May 2023 - 13:45

Track Rating: Good 4, Weather: Fine, Rail Position: 6.5m Entire



	Section	Overall	1200m	1000m	800m	600m	400m	200m
	Section Times	1:19.28 [1] (0:11.55)	1:07.73 [10] (0:11.00)	0:56.73 [10] (0:11.17)	0:45.56 [10] (0:11.45)	0:34.11 [9] (0:11.62)	0:22.49 [9] (0:10.89)	0:11.60 [6] (0:11.60)
A۱	verage Speed [km/h]	46.7	65.5	64.6	62.8	62.1	66.4	62.1
	Top Speed [km/h]	64.2	67.4	66.8	64.2	65.3	68.2	65.6
A	vg. Dist. to Rail [m]	8.2	2.1	0.8	0.1	0.5	4.4	7.9
A	vg. Stride Freq. [Hz]	2.3	2.3	2.2	2.2	2.2	2.3	2.3
A۷	g. Stride Length [m]	5.7	7.9	8.0	7.8	7.8	7.8	7.4



Report Created: Wed 24 May 2023 15:07 GMT+10

[] Ranking at each section and finish

-:--- No data available at this section

NA No data available



Page 5/16



Horse/Jockey Name Guru Class Final Rank 2 Fastest Section Time (Section) Top Speed [km/h] (Section) Race State Guru Class 0:10.78 (1200m) Finished



Doomben QLD Professional

Race 3: XXXX DRY QTIS Three-Year-Old Maiden Plate - 1350m

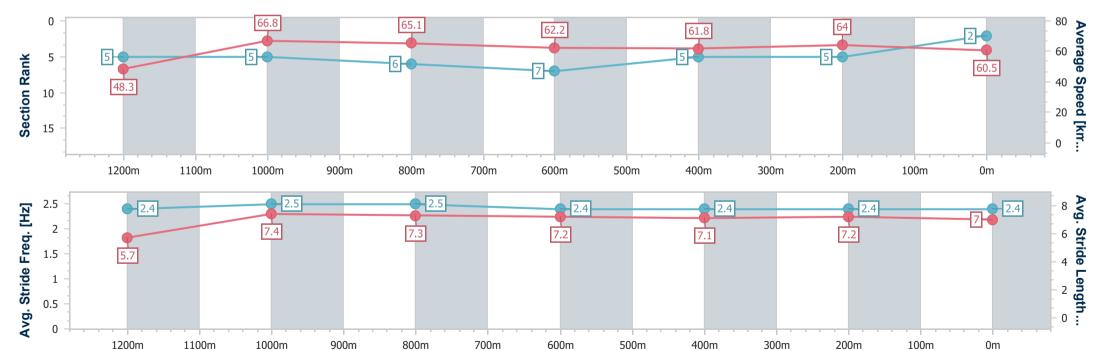


24 May 2023 - 13:45

Track Rating: Good 4, Weather: Fine, Rail Position: 6.5m Entire



Section	Overall	1200m	1000m	800m	600m	400m	200m			
Section Times	1:19.55 [2] (0:11.18)	1:08.37 [5] (0:10.78)	0:57.59 [5] (0:11.11)	0:46.48 [6] (0:11.61)	0:34.87 [7] (0:11.70)	0:23.17 [5] (0:11.26)	0:11.91 [5] (0:11.91)			
Average Speed [km/h]	48.3	66.8	65.1	62.2	61.8	64.0	60.5			
Top Speed [km/h]	65.0	67.6	66.9	63.7	63.0	64.6	63.3			
Avg. Dist. to Rail [m]	6.7	2.8	1.5	0.7	0.6	2.7	5.5			
Avg. Stride Freq. [Hz]	2.4	2.5	2.5	2.4	2.4	2.4	2.4			
Avg. Stride Length [m]	5.7	7.4	7.3	7.2	7.1	7.2	7.0			



Report Created: Wed 24 May 2023 15:07 GMT+10

[] Ranking at each section and finish

-:--- No data available at this section

NA No data available



Page 6/16



Horse/Jockey Name Final Rank Fastest Section Time (Section) Top Speed [km/h] (Section) Race State Von Bee 0:10.64 (1200m) 69.2 (1200m) Finished



Doomben QLD Professional

Race 3: XXXX DRY QTIS Three-Year-Old Maiden Plate - 1350m

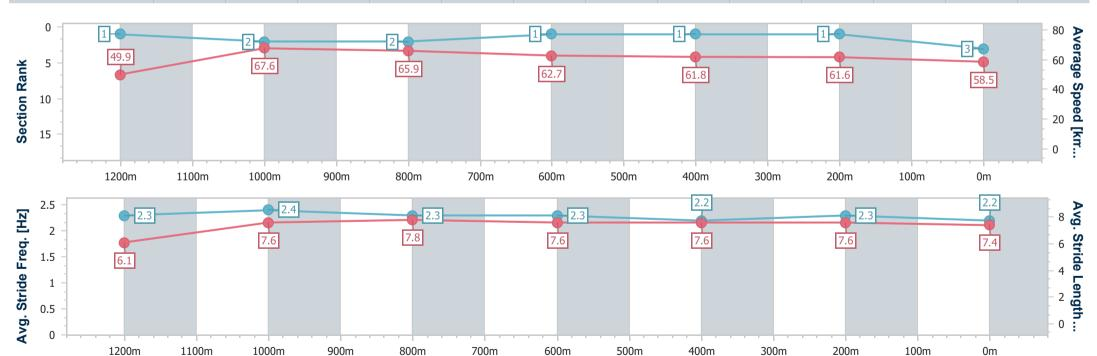


24 May 2023 - 13:45

Track Rating: Good 4, Weather: Fine, Rail Position: 6.5m Entire



Section	Overall	1200m	1000m	800m	600m	400m	200m
Section Times	1:19.59 [3] (0:10.83)	1:08.76 [1] (0:10.64)	0:58.12 [2] (0:10.91)	0:47.21 [2] (0:11.49)	0:35.72 [1] (0:11.71)	0:24.01 [1] (0:11.70)	0:12.31 [1] (0:12.31)
Average Speed [km/h]	49.9	67.6	65.9	62.7	61.8	61.6	58.5
Top Speed [km/h]	69.2	69.2	67.6	64.1	62.4	62.9	59.9
Avg. Dist. to Rail [m]	7.2	1.6	0.5	0.7	1.0	2.0	3.9
Avg. Stride Freq. [Hz]	2.3	2.4	2.3	2.3	2.2	2.3	2.2
Avg. Stride Length [m]	6.1	7.6	7.8	7.6	7.6	7.6	7.4



Report Created: Wed 24 May 2023 15:07 GMT+10

[] Ranking at each section and finish

-:--- No data available at this section

NA No data available



Page 7/16



Horse/Jockey Name Final Rank Fastest Section Time (Section) Top Speed [km/h] (Section) Race State Satashi 4 0:10.87 (1200m) 67.6 (1000m) Finished



Doomben QLD Professional

Race 3: XXXX DRY QTIS Three-Year-Old Maiden Plate - 1350m

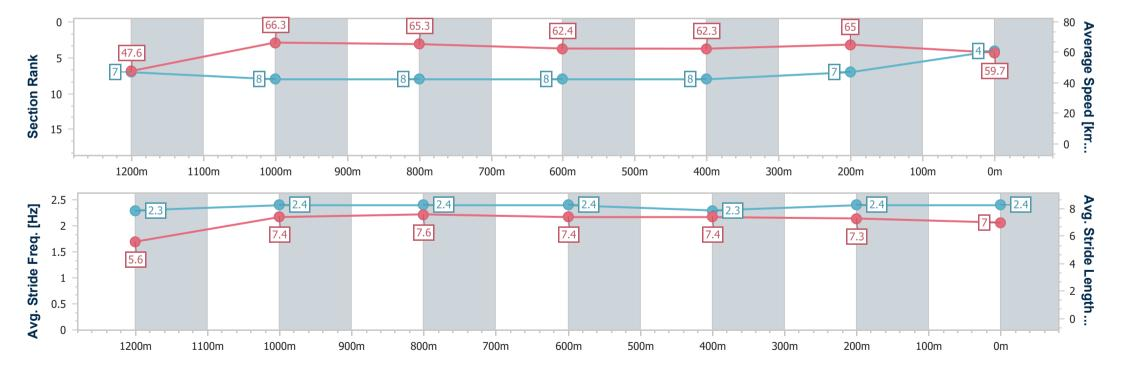


24 May 2023 - 13:45

Track Rating: Good 4, Weather: Fine, Rail Position: 6.5m Entire

В	R I	S	В	A	N	E
R	A C. I	N	G	С	LU	В

Section	Overall	1200m	1000m	800m	600m	400m	200m
Section Times	1:19.78 [4] (0:11.37)	1:08.41 [7] (0:10.87)	0:57.54 [8] (0:11.05)	0:46.49 [8] (0:11.64)	0:34.85 [8] (0:11.68)	0:23.17 [8] (0:11.11)	0:12.06 [7] (0:12.06)
Average Speed [km/h]	47.6	66.3	65.3	62.4	62.3	65.0	59.7
Top Speed [km/h]	63.2	67.6	67.6	64.3	64.4	66.6	64.3
Avg. Dist. to Rail [m]	4.4	1.8	1.3	1.8	1.7	4.0	7.0
Avg. Stride Freq. [Hz]	2.3	2.4	2.4	2.4	2.3	2.4	2.4
Avg. Stride Length [m]	5.6	7.4	7.6	7.4	7.4	7.3	7.0



Report Created: Wed 24 May 2023 15:07 GMT+10

[] Ranking at each section and finish

-:--- No data available at this section **NA** No data available



Page 8/16



Horse/Jockey Name Fiddler Onthe Roof Final Rank 5 Fastest Section Time (Section) 0:10.80 (1200m) Top Speed [km/h] (Section) 67.8 (1200m) Race State Finished



Doomben QLD Professional

Race 3: XXXX DRY QTIS Three-Year-Old Maiden Plate - 1350m

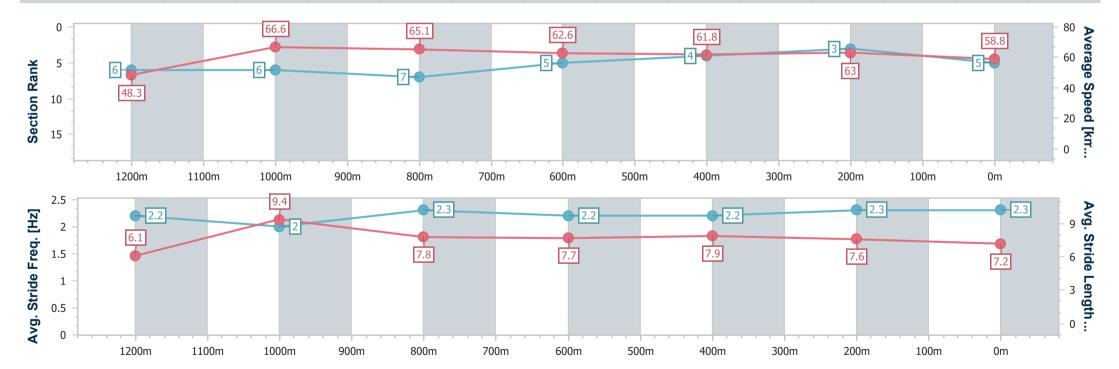


24 May 2023 - 13:45

Track Rating: Good 4, Weather: Fine, Rail Position: 6.5m Entire

В	RΙ	S	В	A	N	E
R	A C I	N	G	С	ΙIJ	B

Section	Overall	1200m	1000m	800m	600m	400m	200m
Section Times	1:19.81 [5] (0:11.19)	1:08.62 [6] (0:10.80)	0:57.82 [6] (0:11.13)	0:46.69 [7] (0:11.50)	0:35.19 [5] (0:11.55)	0:23.64 [4] (0:11.39)	0:12.25 [3] (0:12.25)
Average Speed [km/h]	48.3	66.6	65.1	62.6	61.8	63.0	58.8
Top Speed [km/h]	64.6	67.8	67.6	63.6	62.4	63.8	62.5
Avg. Dist. to Rail [m]	3.6	2.2	1.7	0.4	1.4	1.5	2.5
Avg. Stride Freq. [Hz]	2.2	2.0	2.3	2.2	2.2	2.3	2.3
Avg. Stride Length [m]	6.1	9.4	7.8	7.7	7.9	7.6	7.2



Report Created: Wed 24 May 2023 15:07 GMT+10

No data available at this section

[] Ranking at each section and finish

NA No data available

-0----



Page 9/16



Horse/Jockey Name	Ancient Mission
Final Rank	6
Fastest Section Time (Section)	0:10.67 (1200m)
Top Speed [km/h] (Section)	69.3 (1200m)
Race State	Finished



Race 3: XXXX DRY QTIS Three-Year-Old Maiden Plate - 1350m

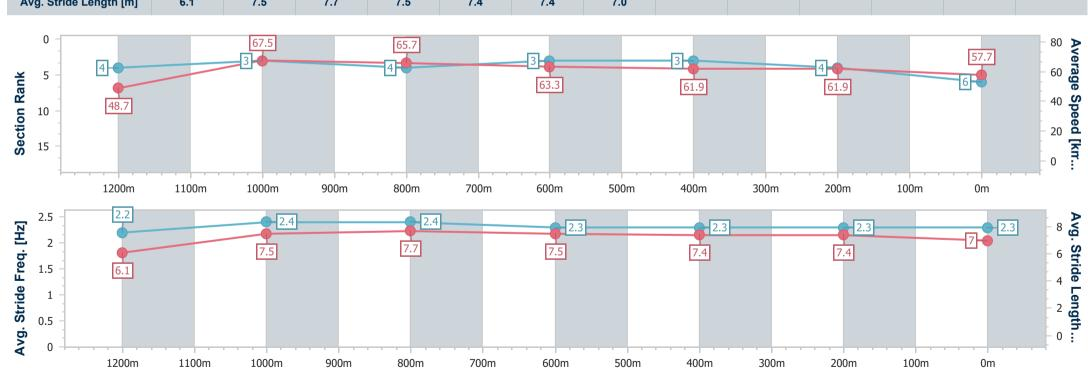


24 May 2023 - 13:45

Track Rating: Good 4, Weather: Fine, Rail Position: 6.5m Entire

В	R I	S	В	A	N	E
R	A C I	N	G	С	LU	В

Section	Overall	1200m	1000m	800m	600m	400m	200m	
Section Times	1:20.08 [6] (0:11.12)	1:08.96 [4] (0:10.67)	0:58.29 [3] (0:11.06)	0:47.23 [4] (0:11.51)	0:35.72 [3] (0:11.64)	0:24.08 [3] (0:11.61)	0:12.47 [4] (0:12.47)	
Average Speed [km/h]	48.7	67.5	65.7	63.3	61.9	61.9	57.7	
Top Speed [km/h]	63.8	69.3	67.7	65.1	62.9	63.1	60.5	
Avg. Dist. to Rail [m]	1.1	1.4	3.1	2.6	0.9	0.7	1.5	
Avg. Stride Freq. [Hz]	2.2	2.4	2.4	2.3	2.3	2.3	2.3	
Avg. Stride Length [m]	6.1	7.5	7.7	7.5	7.4	7.4	7.0	



Report Created: Wed 24 May 2023 15:07 GMT+10

[] Ranking at each section and finish

-:--- No data available at this section

NA No data available



Page 10/16



Horse/Jockey Name Hell Approaching Final Rank 7 Fastest Section Time (Section) Top Speed [km/h] (Section) 66.3 (1000m) Race State Finished



Doomben QLD Professional

Race 3: XXXX DRY QTIS Three-Year-Old Maiden Plate - 1350m

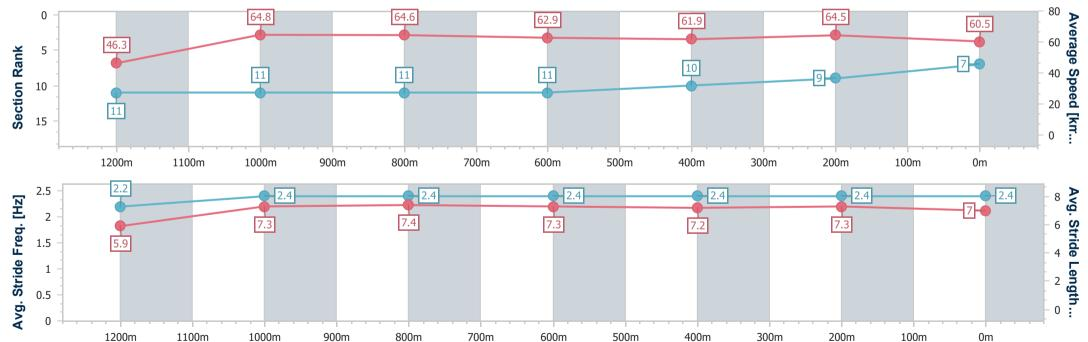


24 May 2023 - 13:45

Track Rating: Good 4, Weather: Fine, Rail Position: 6.5m Entire

BRISBANE RACING CLUB

Section	Overall	1200m	1000m	800m	600m	400m	200m				
Section Times	1:20.15 [7] (0:11.66)	1:08.49 [11] (0:11.10)	0:57.39 [11] (0:11.17)	0:46.22 [11] (0:11.48)	0:34.74 [11] (0:11.66)	0:23.08 [10] (0:11.16)	0:11.92 [9] (0:11.92)				
Average Speed [km/h]	46.3	64.8	64.6	62.9	61.9	64.5	60.5				
Top Speed [km/h]	63.3	66.0	66.3	64.3	63.7	65.3	64.1				
Avg. Dist. to Rail [m]	4.8	1.0	0.8	0.4	0.3	3.7	6.2				
Avg. Stride Freq. [Hz]	2.2	2.4	2.4	2.4	2.4	2.4	2.4				
Avg. Stride Length [m]	5.9	7.3	7.4	7.3	7.2	7.3	7.0				
0											80
0		64.8		64.6		62.9		61.9	64.5	60.5	Aver



Report Created: Wed 24 May 2023 15:07 GMT+10

[] Ranking at each section and finish

-:--- No data available at this section

NA No data available





Horse/Jockey Name Enterprise Success Final Rank 8 Fastest Section Time (Section) 0:10.70 (1200m) Top Speed [km/h] (Section) 67.7 (1000m) Race State Finished



Doomben QLD Professional

Race 3: XXXX DRY QTIS Three-Year-Old Maiden Plate - 1350m

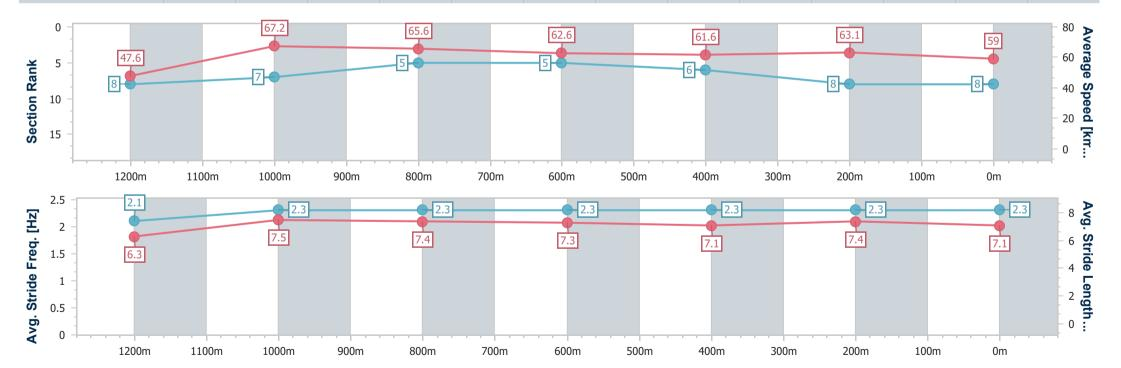


24 May 2023 - 13:45

Track Rating: Good 4, Weather: Fine, Rail Position: 6.5m Entire

BRISBANE RACING CLUB

Section	Overall	1200m	1000m	800m	600m	400m	200m	
Section Times	1:20.19 [8] (0:11.38)	1:08.81 [8] (0:10.70)	0:58.11 [7] (0:10.94)	0:47.17 [5] (0:11.60)	0:35.57 [5] (0:11.89)	0:23.68 [6] (0:11.48)	0:12.20 [8] (0:12.20)	
Average Speed [km/h]	47.6	67.2	65.6	62.6	61.6	63.1	59.0	
Top Speed [km/h]	66.1	67.6	67.7	65.4	61.8	64.0	62.8	
Avg. Dist. to Rail [m]	4.5	1.1	1.9	2.2	3.1	3.4	2.6	
Avg. Stride Freq. [Hz]	2.1	2.3	2.3	2.3	2.3	2.3	2.3	
Avg. Stride Length [m]	6.3	7.5	7.4	7.3	7.1	7.4	7.1	



Report Created: Wed 24 May 2023 15:07 GMT+10

[] Ranking at each section and finish

-:--- No data available at this section

NA No data available



Page 12/16



Horse/Jockey Name Queensway Final Rank 9 Fastest Section Time (Section) Top Speed [km/h] (Section) Race State Queensway 6:11.17 (1000m) Finished



Doomben QLD Professional

Race 3: XXXX DRY QTIS Three-Year-Old Maiden Plate - 1350m



24 May 2023 - 13:45

Track Rating: Good 4, Weather: Fine, Rail Position: 6.5m Entire

BRISBANE RACING CLUB

Section	Overall	1200m	1000m	800m	600m	400m	200m						
Section Times	1:20.27 [9] (0:11.72)	1:08.55 [12] (0:11.18)	0:57.37 [12] (0:11.17)	0:46.20 [12] (0:11.42)	0:34.78 [12] (0:11.70)	0:23.08 [11] (0:11.30)	0:11.78 [10] (0:11.78)						
rerage Speed [km/h]	46.1	64.6	64.7	63.5	62.0	63.9	61.2						
Top Speed [km/h]	63.5	66.5	66.8	64.7	63.2	65.4	64.3						
vg. Dist. to Rail [m]	6.1	2.6	1.9	1.4	1.4	3.9	4.6						
/g. Stride Freq. [Hz]	2.2	2.3	2.3	2.3	2.2	2.3	2.3						
g. Stride Length [m]	5.8	7.8	7.9	7.8	7.7	7.8	7.5						
5 - 46.1		12		12		63.5		111		10		9	- 60 - 40 - 20
1200m 2.5 2 1.5 1 0.5 -	1100m	1000m	900m	800m 2.3 7.9	700m	600m 2.3 7.8	500m	400m 2.2 7.7	300m	200m 2.3 7.8	100m	0m 2.3 7.5	- 6

600m

500m

400m

300m

200m

Report Created: Wed 24 May 2023 15:07 GMT+10

1100m

1000m

900m

800m

700m

[] Ranking at each section and finish

1200m

-:--- No data available at this section **NA** No data available



0m

100m

Page 13/16



Horse/Jockey Name	Money Bear
Final Rank	10
Fastest Section Time (Section)	0:10.37 (1200m)
Top Speed [km/h] (Section)	69.8 (1200m)
Race State	Finished



Race 3: XXXX DRY QTIS Three-Year-Old Maiden Plate - 1350m

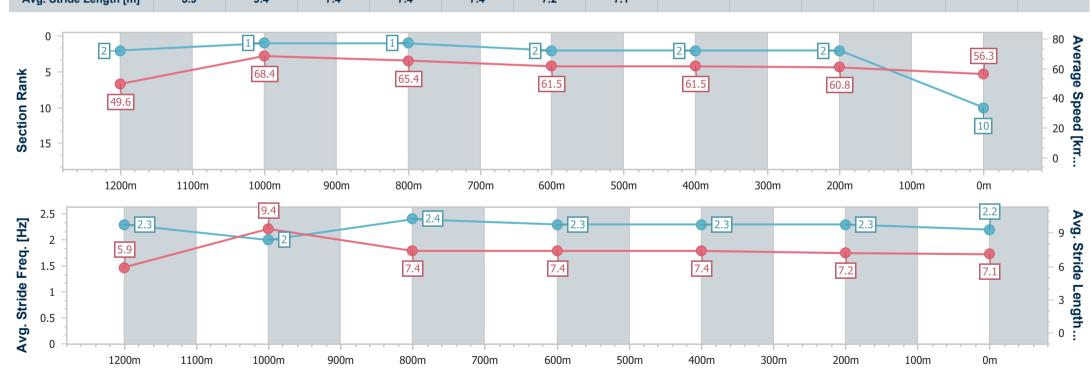


24 May 2023 - 13:45

Track Rating: Good 4, Weather: Fine, Rail Position: 6.5m Entire



Section	Overall	1200m	1000m	800m	600m	400m	200m			
Section Times	1:20.36 [10] (0:10.92)	1:09.44 [2] (0:10.37)	0:59.07 [1] (0:11.01)	0:48.06 [1] (0:11.72)	0:36.34 [2] (0:11.72)	0:24.62 [2] (0:11.81)	0:12.81 [2] (0:12.81)			
Average Speed [km/h]	49.6	68.4	65.4	61.5	61.5	60.8	56.3			
Top Speed [km/h]	68.7	69.8	68.5	63.9	62.2	64.0	59.3			
Avg. Dist. to Rail [m]	9.1	3.0	0.5	0.4	0.2	0.9	3.1			
Avg. Stride Freq. [Hz]	2.3	2.0	2.4	2.3	2.3	2.3	2.2			
Avg. Stride Length [m]	5.9	9.4	7.4	7.4	7.4	7.2	7.1			



Report Created: Wed 24 May 2023 15:07 GMT+10

[] Ranking at each section and finish

-:--- No data available at this section

NA No data available



Page 14/16



Horse/Jockey Name	Cosmic Image
Final Rank	11
Fastest Section Time (Section)	0:10.77 (1200m)
Top Speed [km/h] (Section)	68.6 (1000m)
Race State	Finished



Race 3: XXXX DRY QTIS Three-Year-Old Maiden Plate - 1350m

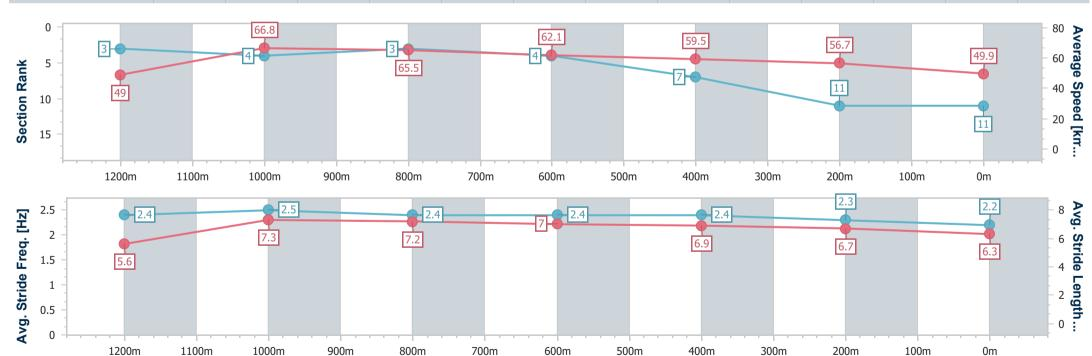


24 May 2023 - 13:45

Track Rating: Good 4, Weather: Fine, Rail Position: 6.5m Entire

В	R I	S	В	A	N	E
R	A C. I	N	G	С	LU	В

Section	Overall	1200m	1000m	800m	600m	400m	200m
Section Times	1:23.69 [11] (0:11.02)	1:12.67 [3] (0:10.77)	1:01.90 [4] (0:11.05)	0:50.85 [3] (0:11.64)	0:39.21 [4] (0:12.09)	0:27.12 [7] (0:12.71)	0:14.41 [11] (0:14.41)
Average Speed [km/h]	49.0	66.8	65.5	62.1	59.5	56.7	49.9
Top Speed [km/h]	67.4	67.9	68.6	63.4	61.0	57.9	53.9
Avg. Dist. to Rail [m]	1.9	1.1	1.7	0.9	0.3	0.7	2.0
Avg. Stride Freq. [Hz]	2.4	2.5	2.4	2.4	2.4	2.3	2.2
Avg. Stride Length [m]	5.6	7.3	7.2	7.0	6.9	6.7	6.3



Report Created: Wed 24 May 2023 15:07 GMT+10

[] Ranking at each section and finish

-:--- No data available at this section

NA No data available



Page 15/16



Horse/Jockey Name Lonhie Lass Final Rank 12 Fastest Section Time (Section) Top Speed [km/h] (Section) Race State Lonhie Lass 0:11.01 (1200m) Finished



Doomben QLD Professional

Race 3: XXXX DRY QTIS Three-Year-Old Maiden Plate - 1350m

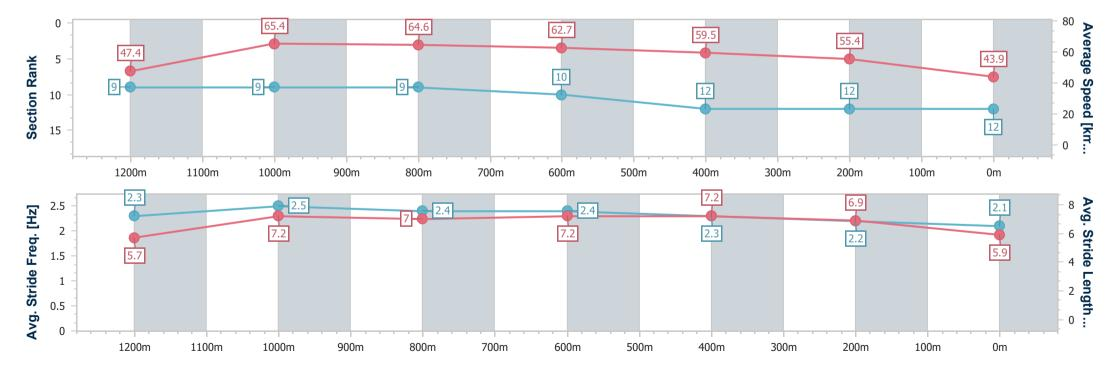


24 May 2023 - 13:45

Track Rating: Good 4, Weather: Fine, Rail Position: 6.5m Entire

В	R	S	В	A	N	E
R	A C	ΙN	G	С	LU	В

Section	Overall	1200m	1000m	800m	600m	400m	200m	
Section Times	1:26.74 [12] (0:11.40)	1:15.34 [9] (0:11.01)	1:04.33 [9] (0:11.21)	0:53.12 [9] (0:11.57)	0:41.55 [10] (0:12.16)	0:29.39 [12] (0:13.03)	0:16.36 [12] (0:16.36)	
Average Speed [km/h]	47.4	65.4	64.6	62.7	59.5	55.4	43.9	
Top Speed [km/h]	63.0	66.2	66.5	64.3	61.8	58.1	50.6	
Avg. Dist. to Rail [m]	9.6	3.2	1.9	1.2	1.3	0.6	0.9	
Avg. Stride Freq. [Hz]	2.3	2.5	2.4	2.4	2.3	2.2	2.1	
Avg. Stride Length [m]	5.7	7.2	7.0	7.2	7.2	6.9	5.9	



Report Created: Wed 24 May 2023 15:07 GMT+10

[] Ranking at each section and finish

-:--- No data available at this section

NA No data available



Page 16/16