

Race 9: MAGIC MILLIONS DANE RIPPER STAKES - 1300m





Track Rating: Good 4, Weather: Fine, Rail Position: +4m Entire Course

Section Field						Overall 1:17.73 (0:07.97)	1200m 1:09.76 (0:11.43)	1000m 0:58.33 (0:11.84)	800m 0:46.49 (0:11.97)	600m 0:34.52 (0:11.53)	400m 0:22.99 (0:11.14)	Last 600m 0:34.52	
Rank	TAB	Horse/Jockey	Barrier	Top Speed [km/h]	Fastest Section								Distance Travelled [m]
1	14	COMRADE ROSA	4	67.5	0:08.08	1:17.73 [1]	1:09.65 [4]	0:58.06 [5]	0:46.11 [4]	0:34.13 [6]	0:22.64 [4]	0:34.13	
		Ryan Maloney		400m	Overall	(0:08.08)	(0:11.59)	(0:11.95)	(0:11.98)	(0:11.49)	(0:10.91)		
2	15	OPAL RIDGE	12	66.7	0:08.32	1:17.77 [2]	1:09.45 [11]	0:58.11 [6]	0:46.18 [7]	0:34.35 [5]	0:22.84 [6]	0:34.35	+5
		Tyler Schiller		400m	Overall	(0:08.32)	(0:11.34)	(0:11.93)	(0:11.83)	(0:11.51)	(0:10.95)		
3	18	AUREUS ANGEL	18	67.7	0:08.50	1:17.86 [3]	1:09.36 [12]	0:57.58 [15]	0:45.66 [15]	0:33.83 [12]	0:22.34 [12]	0:33.83	+4
		Damien Thornton		400m	Overall	(0:08.50)	(0:11.78)	(0:11.92)	(0:11.83)	(0:11.49)	(0:10.79)		
4	12	SHE'S ALL CLASS	8	67.5	0:08.25	1:17.89 [4]	1:09.64 [8]	0:58.07 [8]	0:46.12 [8]	0:34.15 [8]	0:22.53 [9]	0:34.15	+2
		John Allen		400m	Overall	(0:08.25)	(0:11.57)	(0:11.95)	(0:11.97)	(0:11.62)	(0:10.91)		
5	5	ROOTS	2	67.5	0:08.25	1:17.93 [5]	1:09.68 [9]	0:57.95 [10]	0:45.96 [10]	0:34.03 [10]	0:22.56 [10]	0:34.03	-5
		James McDonald		400m	Overall	(0:08.25)	(0:11.73)	(0:11.99)	(0:11.93)	(0:11.47)	(0:10.85)		
6	7	MIRRA VISION	5	66.1	0:08.00	1:17.96 [6]	1:09.96 [2]	0:58.53 [2]	0:46.72 [1]	0:34.75 [1]	0:23.22 [1]	0:34.75	-4
		Sam Clipperton		400m	Overall	(0:08.00)	(0:11.43)	(0:11.81)	(0:11.97)	(0:11.53)	(0:11.21)		
7	17	EKATERINA	16	68.0	0:08.63	1:17.97 [7]	1:09.34 [14]	0:57.75 [14]	0:45.74 [14]	0:33.74 [15]	0:22.19 [15]	0:33.74	-1
		Michael Dee		400m	Overall	(0:08.63)	(0:11.59)	(0:12.01)	(0:12.00)	(0:11.55)	(0:10.74)		
8	13	SALATEEN	6	65.6	0:07.97	1:18.00 [8]	1:10.03 [1]	0:58.60 [1]	0:46.63 [2]	0:34.65 [2]	0:23.19 [2]	0:34.65	-3
		Tim Clark		400m	Overall	(0:07.97)	(0:11.43)	(0:11.97)	(0:11.98)	(0:11.46)	(0:11.17)		
9	6	REVOLUTIONARY MISS	9	66.6	0:08.18	1:18.01 [9]	1:09.83 [6]	0:58.28 [6]	0:46.35 [6]	0:34.32 [7]	0:22.67 [8]	0:34.32	+4
		Mark Zahra		400m	Overall	(0:08.18)	(0:11.55)	(0:11.93)	(0:12.03)	(0:11.65)	(0:11.00)		
10	9	JUAN DIVA	7	66.8	0:08.06	1:18.23 [10]	1:10.17 [3]	0:58.66 [3]	0:46.68 [3]	0:34.75 [3]	0:23.20 [3]	0:34.75	+2
		Jason Collett		400m	Overall	(0:08.06)	(0:11.51)	(0:11.98)	(0:11.93)	(0:11.55)	(0:11.04)		

Scratched: Electric Girl (#2), Sheeza Belter (#3), Snapped (#11)

Report Created: Sat 10 June 2023 16:50 GMT+10 (Note: Timing is based on position data)

[] Ranking at each section and finish .:-..- No data available at this section

No data available

NA

SCN Saddle cloth number

DNF Did not finishDNT Did not track



Page 1/19



Race 9: MAGIC MILLIONS DANE RIPPER STAKES - 1300m



10 June 2023 - 16:29

Track Rating: Good 4, Weather: Fine, Rail Position: +4m Entire Course

Section Field		5				Overall 1:17.73 (0:07.97)	1200m 1:09.76 (0:11.43)	1000m 0:58.33 (0:11.84)	800m 0:46.49 (0:11.97)	600m 0:34.52 (0:11.53)	400m 0:22.99 (0:11.14)	Last 600m 0:34.52	
Rank	TAB	Horse/Jockey	Barrier	Top Speed [km/h]	Fastest Section								Distance Travelled [m]
11	16	FINEPOINT	15	66.3	0:08.59	1:18.24 [11]	1:09.65 [15]	0:58.26 [11]	0:46.26 [11]	0:34.33 [11]	0:22.77 [13]	0:34.33	-4
		Craig Williams		400m	Overall	(0:08.59)	(0:11.39)	(0:12.00)	(0:11.93)	(0:11.56)	(0:11.07)		
12	4	PROMISE OF SUCCESS	13	66.3	0:08.22	1:18.27 [12]	1:10.05 [7]	0:58.33 [9]	0:46.44 [9]	0:34.52 [9]	0:23.02 [7]	0:34.52	+5
		Ben Thompson		400m	Overall	(0:08.22)	(0:11.72)	(0:11.89)	(0:11.92)	(0:11.50)	(0:11.10)		
13	8	TYCOON EVIE	1	66.0	0:08.10	1:18.29 [13]	1:10.19 [5]	0:58.70 [4]	0:46.68 [5]	0:34.78 [4]	0:23.24 [5]	0:34.78	-6
		James Orman		400m	Overall	(0:08.10)	(0:11.49)	(0:12.02)	(0:11.90)	(0:11.54)	(0:11.12)		
14	10	MORE PROPHETS	10	66.1	0:08.54	1:18.58 [14]	1:10.04 [13]	0:58.51 [13]	0:46.56 [12]	0:34.56 [14]	0:23.06 [14]	0:34.56	-7
		Kerrin McEvoy		400m	Overall	(0:08.54)	(0:11.53)	(0:11.95)	(0:12.00)	(0:11.50)	(0:11.09)		
15	1	SEPTEMBER RUN	11	65.9	0:08.27	1:19.38 [15]	1:11.11 [10]	0:59.38 [12]	0:47.34 [13]	0:35.46 [13]	0:24.03 [11]	0:35.46	+0
		Nash Rawiller		400m	Overall	(0:08.27)	(0:11.73)	(0:12.04)	(0:11.88)	(0:11.43)	(0:11.26)		

Scratched: Electric Girl (#2), Sheeza Belter (#3), Snapped (#11)



No data available

NA



Race 9: MAGIC MILLIONS DANE RIPPER STAKES - 1300m



10 June 2023 - 16:29

Track Rating: Good 4, Weather: Fine, Rail Position: +4m Entire Course

Section	n					200m			Last 600m	
Field	Times	S				0:11.85 (0:11.85)			0:34.52	
Rank	TAE	3 Horse/Jockey	Barrier	Top Speed [km/h]	Fastest Section		Margin			Distance Travelled [m]
1	14	COMRADE ROSA	4	67.5	0:08.08	0:11.73 [1]	1:17.73		0:34.13	
		Ryan Maloney		400m	Overall	(0:11.73)				
2	15	OPAL RIDGE	12	66.7	0:08.32	0:11.89 [5]	0.22L		0:34.35	+5
		Tyler Schiller		400m	Overall	(0:11.89)				
3	18	AUREUS ANGEL	18	67.7	0:08.50	0:11.55 [10]	0.79L		0:33.83	+4
		Damien Thornton		400m	Overall	(0:11.55)				
4	12	SHE'S ALL CLASS	8	67.5	0:08.25	0:11.62 [8]	0.94L		0:34.15	+2
		John Allen		400m	Overall	(0:11.62)				
5	5	ROOTS	2	67.5	0:08.25	0:11.71 [7]	1.17L		0:34.03	-5
		James McDonald		400m	Overall	(0:11.71)				
6	7	MIRRA VISION	5	66.1	0:08.00	0:12.01 [2]	1.39L		0:34.75	-4
		Sam Clipperton		400m	Overall	(0:12.01)				
7	17	EKATERINA	16	68.0	0:08.63	0:11.45 [12]	1.41L		0:33.74	-1
		Michael Dee		400m	Overall	(0:11.45)				
8	13	SALATEEN	6	65.6	0:07.97	0:12.02 [4]	1.58L		0:34.65	-3
		Tim Clark		400m	Overall	(0:12.02)				
9	6	REVOLUTIONARY MISS	9	66.6	0:08.18	0:11.67 [9]	1.68L		0:34.32	+4
		Mark Zahra		400m	Overall	(0:11.67)				

2.96L

Scratched: Electric Girl (#2), Sheeza Belter (#3), Snapped (#11)

Report Created: Sat 10 June 2023 16:50 GMT+10 (Note: Timing is based on position data)

7

66.8

400m

[] Ranking at each section and finish .:-..- No data available at this section

9 JUAN DIVA

Jason Collett

10

NA

No data available at this se

SCN Saddle cloth number
DNF Did not finish
DNT Did not track

0:12.16 [3]

(0:12.16)

0:08.06

Overall



0:34.75

Page 3/19

+2



Race 9: MAGIC MILLIONS DANE RIPPER STAKES - 1300m



10 June 2023 - 16:29

Track Rating: Good 4, Weather: Fine, Rail Position: +4m Entire Course

Section Field		s				200m 0:11.85 (0:11.85)			Last 600m 0:34.52	
Rank	TAB	3 Horse/Jockey	Barrier	Top Speed [km/h]	Fastest Section		Margin			Distance Travelled [m]
11	16	FINEPOINT	15	66.3	0:08.59	0:11.70 [13]	3.03L		0:34.33	-4
		Craig Williams		400m	Overall	(0:11.70)				
12	4	PROMISE OF SUCCESS	13	66.3	0:08.22	0:11.92 [11]	3.2L		0:34.52	+5
		Ben Thompson		400m	Overall	(0:11.92)				
13	8	TYCOON EVIE	1	66.0	0:08.10	0:12.12 [6]	3.29L		0:34.78	-6
		James Orman		400m	Overall	(0:12.12)				
14	10	MORE PROPHETS	10	66.1	0:08.54	0:11.97 [14]	5.01L		0:34.56	-7
		Kerrin McEvoy		400m	Overall	(0:11.97)				
15	1	SEPTEMBER RUN	11	65.9	0:08.27	0:12.77 [15]	9.72L		0:35.46	+0
		Nash Rawiller		400m	Overall	(0:12.77)				

Scratched: Electric Girl (#2), Sheeza Belter (#3), Snapped (#11)



NA



Horse/Jockey Name	Comrade Rosa
Final Rank	1
Fastest Section Time (Section)	0:08.08 (Overall)
Top Speed [km/h] (Section)	67.5 (400m)
Pace State	Finished



Race 9: MAGIC MILLIONS DANE RIPPER STAKES - 1300m

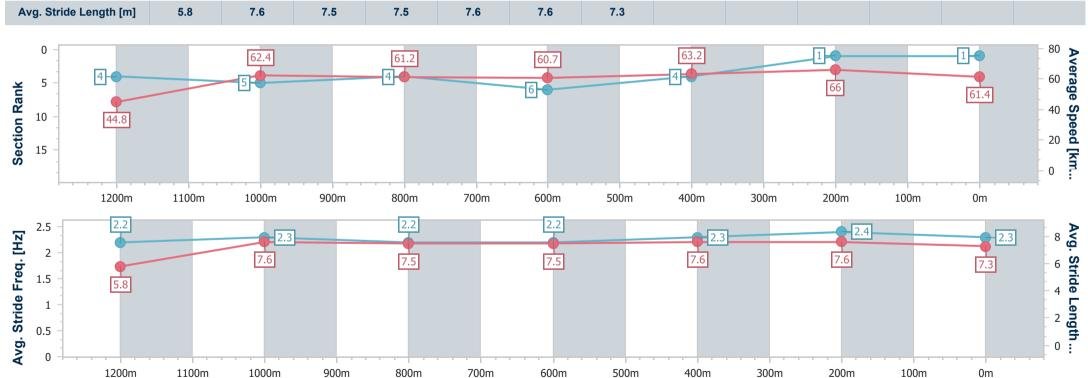


10 June 2023 - 16:29

Track Rating: Good 4, Weather: Fine, Rail Position: +4m Entire



	Section	Overall	1200m	1000m	800m	600m	400m	200m		
S	Section Times	1:17.73 [1] (0:08.08)	1:09.65 [4] (0:11.59)	0:58.06 [5] (0:11.95)	0:46.11 [4] (0:11.98)	0:34.13 [6] (0:11.49)	0:22.64 [4] (0:10.91)	0:11.73 [1] (0:11.73)		
Aver	age Speed [km/h]	44.8	62.4	61.2	60.7	63.2	66.0	61.4		
То	p Speed [km/h]	60.4	63.0	62.5	61.3	65.6	67.5	64.7		
Avg	. Dist. to Rail [m]	7.4	3.5	3.5	2.0	1.5	4.7	5.6		
Avg.	Stride Freq. [Hz]	2.2	2.3	2.2	2.2	2.3	2.4	2.3		
Avg.	Stride Length [m]	5.8	7.6	7.5	7.5	7.6	7.6	7.3		



Report Created: Sat 10 June 2023 16:50 GMT+10

[] Ranking at each section and finish

-:--- No data available at this section

NA No data available



Page 5/19



Horse/Jockey Name	Opal Ridge
Final Rank	2
Fastest Section Time (Section)	0:08.32 (Overall)
Top Speed [km/h] (Section)	66.7 (400m)
Race State	Finished



Race 9: MAGIC MILLIONS DANE RIPPER STAKES - 1300m



10 June 2023 - 16:29

Track Rating: Good 4, Weather: Fine, Rail Position: +4m Entire Course

BRISBANE RACING CLUB

Section		Overall	1200m	1000m	800m	600m	400m	200m						
Section Time	es	1:17.77 [2] (0:08.32)	1:09.45 [11] (0:11.34)	0:58.11 [6] (0:11.93)	0:46.18 [7] (0:11.83)	0:34.35 [5] (0:11.51)	0:22.84 [6] (0:10.95)	0:11.89 [5] (0:11.89)						
Average Speed [[km/h]	44.1	63.8	61.8	61.8	63.4	65.8	60.5						
Top Speed [kn	n/h]	60.4	65.3	62.4	62.5	66.0	66.7	64.2						
Avg. Dist. to Ra	il [m]	14.6	8.1	4.7	3.2	2.7	6.3	7.6						
Avg. Stride Freq	. [Hz]	2.2	2.4	2.3	2.3	2.4	2.4	2.4						
Avg. Stride Leng	th [m]	5.5	7.4	7.3	7.4	7.4	7.5	7.0						
Section Ran	44.1 11 200m	1100m	63.8 1000m	900m	61.8 7	700m	61.8 5	500m	63.4 6 400m	300m	65.8 5	100m	0m	Average Speed [km
2.5 - Lide Freq. [Hz] 2 - 1.5	5.5		7.4		7.3		7.4		7.4		7.5		7 2.4	Avg. Stride Length

600m

500m

400m

300m

200m

Report Created: Sat 10 June 2023 16:50 GMT+10

1100m

1000m

900m

800m

700m

[] Ranking at each section and finish

-:--- No data available at this section

1200m

NA No data available



0m

Page 6/19



Horse/Jockey Name	Aureus Angel
Final Rank	3
Fastest Section Time (Section)	0:08.50 (Overall)
Top Speed [km/h] (Section)	67.7 (400m)
Pace State	Finished



Race 9: MAGIC MILLIONS DANE RIPPER STAKES - 1300m



10 June 2023 - 16:29

Track Rating: Good 4, Weather: Fine, Rail Position: +4m Entire Course

BRISBANE RACING CLUB

										Course			
Section	Overall	1200m	1000m	800m	600m	400m	200m						
Section Times	1:17.86 [3] (0:08.50)	1:09.36 [12] (0:11.78)	0:57.58 [15] (0:11.92)	0:45.66 [15] (0:11.83)	0:33.83 [12] (0:11.49)	0:22.34 [12] (0:10.79)	0:11.55 [10] (0:11.55)						
Average Speed [km/h]	43.3	61.4	61.6	61.6	63.6	66.7	62.3						
Top Speed [km/h]	57.7	62.6	62.6	63.1	66.5	67.7	66.3						
Avg. Dist. to Rail [m]	18.3	6.7	3.5	2.7	2.9	10.0	11.7						
Avg. Stride Freq. [Hz]	2.0	2.3	2.3	2.3	2.3	2.5	2.4						
Avg. Stride Length [m]	6.0	7.4	7.5	7.5	7.5	7.3	7.2						
0 - 5 - 10 - 15 - 12		61.4		61.6		61.6		63.6		66.7		62.3	80 Average Speed [km
1200m	1100m	1000m	900m	800m	700m	600m	500m	400m	300m	200m	100m	0m	
2.5 2 6 2 2 1.5 0.5 0		7.4		7.5		7.5		2.3		7.3		7.2	8 6 4 2 0
0 + · · · · 1200m	1100m	1000m	900m	800m	700m	600m	500m	400m	300m	200m	100m	0m	

Report Created: Sat 10 June 2023 16:50 GMT+10

[] Ranking at each section and finish

No data available at this section No data available NA

-:----





Horse/Jockey Name	She's All Class
Final Rank	4
Fastest Section Time (Section)	0:08.25 (Overall)
Top Speed [km/h] (Section)	67.5 (400m)
Race State	Finished



Race 9: MAGIC MILLIONS DANE RIPPER STAKES - 1300m

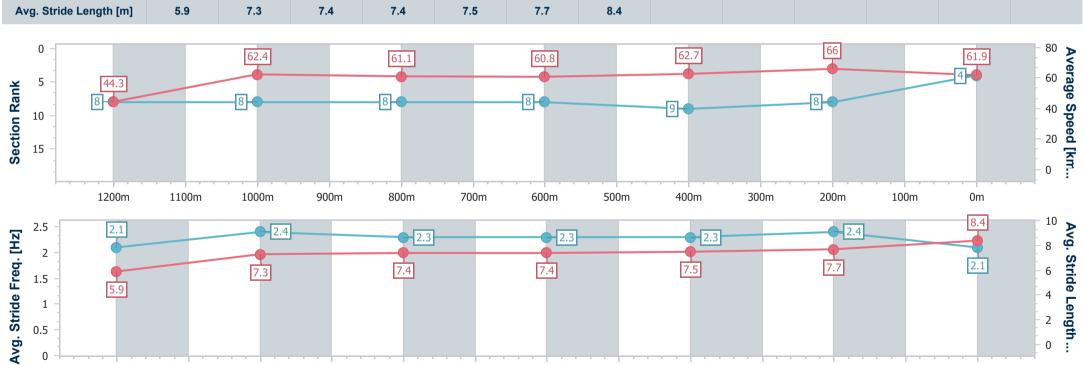


10 June 2023 - 16:29

Track Rating: Good 4, Weather: Fine, Rail Position: +4m Entire Course

BRISBANE RACING CLUB

Section	Overall	1200m	1000m	800m	600m	400m	200m				
Section Times	1:17.89 [4] (0:08.25)	1:09.64 [8] (0:11.57)	0:58.07 [8] (0:11.95)	0:46.12 [8] (0:11.97)	0:34.15 [8] (0:11.62)	0:22.53 [9] (0:10.91)	0:11.62 [8] (0:11.62)				
Average Speed [km/h]	44.3	62.4	61.1	60.8	62.7	66.0	61.9				
Top Speed [km/h]	61.1	63.5	62.5	61.4	66.4	67.5	65.6				
Avg. Dist. to Rail [m]	11.2	4.6	3.4	2.0	2.7	5.2	10.1				
Avg. Stride Freq. [Hz]	2.1	2.4	2.3	2.3	2.3	2.4	2.1				
Avg. Stride Length [m]	5.9	7.3	7.4	7.4	7.5	7.7	8.4				
0 -		62.4		61.1		60.0		62.7	66	61.9	- 80



600m

500m

400m

300m

200m

700m

Report Created: Sat 10 June 2023 16:50 GMT+10

1100m

1000m

900m

800m

[] Ranking at each section and finish No data available at this section

1200m

No data available NA

0

-0----



0m

100m

Page 8/19



Horse/Jockey Name	Roots
Final Rank	5
Fastest Section Time (Section)	0:08.25 (Overall)
Top Speed [km/h] (Section)	67.5 (400m)
Race State	Finished



Race 9: MAGIC MILLIONS DANE RIPPER STAKES - 1300m



10 June 2023 - 16:29

Track Rating: Good 4, Weather: Fine, Rail Position: +4m Entire Course

BRISBANE RACING CLUB

Section	Overall	1200m	1000m	800m	600m	400m	200m						
Section Times	1:17.93 [5] (0:08.25)	1:09.68 [9] (0:11.73)	0:57.95 [10] (0:11.99)	0:45.96 [10] (0:11.93)	0:34.03 [10] (0:11.47)	0:22.56 [10] (0:10.85)	0:11.71 [7] (0:11.71)						
verage Speed [km/h]	44.0	61.5	60.6	60.4	62.5	66.4	61.5						
Top Speed [km/h]	58.9	62.5	61.6	60.9	66.8	67.5	64.0						
vg. Dist. to Rail [m]	6.2	2.5	2.2	0.8	0.7	1.7	2.3						
vg. Stride Freq. [Hz]	2.2	2.4	2.3	2.3	2.4	2.5	2.4						
vg. Stride Length [m]	5.6	7.2	7.2	7.3	7.4	7.4	7.1						
5 - 444		10		10		60.4		62.5		7		5	- 80 - 60 - 40 .
1200m	1100m	1000m	900m	800m	700m	600m	500m	400m	300m	200m	100m	0m	
2.5 - 2.2 2 - 1.5 - 5.6 1 - 0.5 -		7.2		7.2		7.3		7.4		7.4		7.1	6 - 4 - 2
0													

Report Created: Sat 10 June 2023 16:50 GMT+10

[] Ranking at each section and finish

-:--- No data available at this section

NA No data available



Page 9/19



Horse/Jockey Name	Mirra Vision
Final Rank	6
Fastest Section Time (Section)	0:08.00 (Overall)
Top Speed [km/h] (Section)	66.1 (400m)
Race State	Finished



Race 9: MAGIC MILLIONS DANE RIPPER STAKES - 1300m

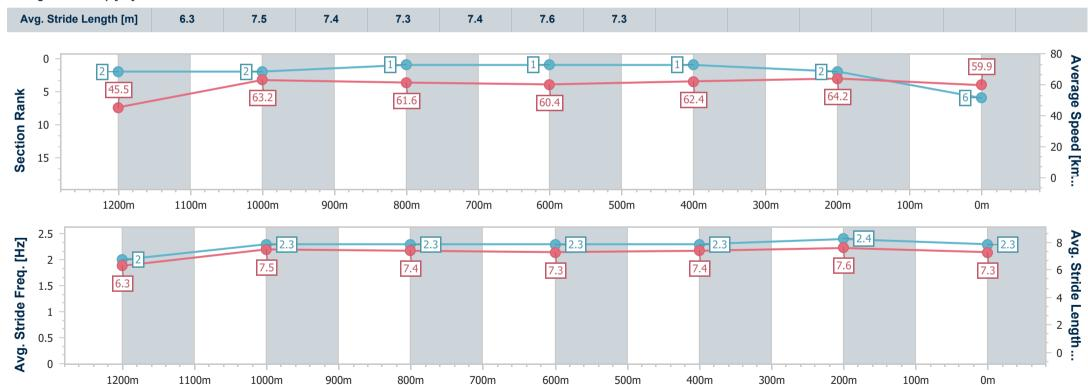


10 June 2023 - 16:29

Track Rating: Good 4, Weather: Fine, Rail Position: +4m Entire

BRISBANE RACING CLUB

Section	Overall	1200m	1000m	800m	600m	400m	200m
Section Times	1:17.96 [6] (0:08.00)	1:09.96 [2] (0:11.43)	0:58.53 [2] (0:11.81)	0:46.72 [1] (0:11.97)	0:34.75 [1] (0:11.53)	0:23.22 [1] (0:11.21)	0:12.01 [2] (0:12.01)
Average Speed [km/h]	45.5	63.2	61.6	60.4	62.4	64.2	59.9
Top Speed [km/h]	60.6	64.0	62.7	61.0	64.1	66.1	62.2
Avg. Dist. to Rail [m]	8.9	4.4	2.2	0.7	0.3	0.4	1.4
Avg. Stride Freq. [Hz]	2.0	2.3	2.3	2.3	2.3	2.4	2.3
Avg. Stride Length [m]	6.3	7.5	7.4	7.3	7.4	7.6	7.3



Report Created: Sat 10 June 2023 16:50 GMT+10

[] Ranking at each section and finish

-:--- No data available at this section

NA No data available



Page 10/19



Horse/Jockey Name	Ekaterina
Final Rank	7
Fastest Section Time (Section)	0:08.63 (Overall)
Top Speed [km/h] (Section)	68.0 (400m)
Race State	Finished



Race 9: MAGIC MILLIONS DANE RIPPER STAKES - 1300m



10 June 2023 - 16:29

Track Rating: Good 4, Weather: Fine, Rail Position: +4m Entire Course

BRISBANE RACING CLUB

Section	Overall	1200m	1000m	800m	600m	400m	200m						
Section Times	1:17.97 [7] (0:08.63)	1:09.34 [14] (0:11.59)	0:57.75 [14] (0:12.01)	0:45.74 [14] (0:12.00)	0:33.74 [15] (0:11.55)	0:22.19 [15] (0:10.74)	0:11.45 [12] (0:11.45)						
Average Speed [km/h]	42.8	62.3	60.7	60.4	62.4	67.1	62.9						
Top Speed [km/h]	59.2	64.1	61.5	61.8	65.3	68.0	66.7						
Avg. Dist. to Rail [m]	17.1	5.1	2.8	1.4	0.3	2.8	5.0						
vg. Stride Freq. [Hz]	2.2	2.5	2.4	2.4	2.4	2.6	2.5						
vg. Stride Length [m]	5.2	6.9	7.0	7.0	7.1	7.1	6.9						
0 - 5 - 42.8 10 - 15 -		62.3		14		15		15		12		7	- 81 - 61 - 41 - 21
1200m	1100m	1000m	900m	800m	700m	600m	500m	400m	300m	200m	100m	0m	
2 - 2.2		6.9		7		7		7.1		7.1		6.9	
0 1200m	1100m	1000m	900m	800m	700m	600m	500m	400m	300m	200m	100m	0m	

Report Created: Sat 10 June 2023 16:50 GMT+10

[] Ranking at each section and finish

-:--- No data available at this section

NA No data available



Page 11/19



Horse/Jockey Name	Salateen
Final Rank	8
Fastest Section Time (Section)	0:07.97 (Overall)
Top Speed [km/h] (Section)	65.6 (400m)
Race State	Finished



Race 9: MAGIC MILLIONS DANE RIPPER STAKES - 1300m

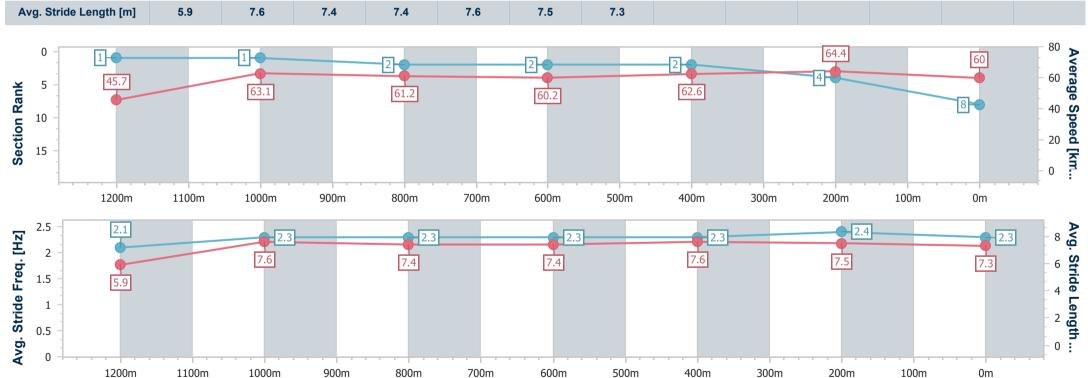


10 June 2023 - 16:29

Track Rating: Good 4, Weather: Fine, Rail Position: +4m Entire

BRISBANE RACING CLUB

Section	Overall	1200m	1000m	800m	600m	400m	200m
Section Times	1:18.00 [8] (0:07.97)	1:10.03 [1] (0:11.43)	0:58.60 [1] (0:11.97)	0:46.63 [2] (0:11.98)	0:34.65 [2] (0:11.46)	0:23.19 [2] (0:11.17)	0:12.02 [4] (0:12.02)
Average Speed [km/h]	45.7	63.1	61.2	60.2	62.6	64.4	60.0
Top Speed [km/h]	60.5	64.5	62.1	60.7	64.2	65.6	63.1
Avg. Dist. to Rail [m]	9.9	5.9	3.1	0.9	0.9	2.0	2.7
Avg. Stride Freq. [Hz]	2.1	2.3	2.3	2.3	2.3	2.4	2.3
Avg. Stride Length [m]	5.9	7.6	7.4	7.4	7.6	7.5	7.3



Report Created: Sat 10 June 2023 16:50 GMT+10

[] Ranking at each section and finish

-:--- No data available at this section

NA No data available



Page 12/19



Horse/Jockey Name	Revolutionary Miss
Final Rank	9
Fastest Section Time (Section)	0:08.18 (Overall)
Top Speed [km/h] (Section)	66.6 (400m)
Pace State	Finished



Race 9: MAGIC MILLIONS DANE RIPPER STAKES - 1300m



10 June 2023 - 16:29

Track Rating: Good 4, Weather: Fine, Rail Position: +4m Entire Course

BRISBANE RACING CLUB

Section		Overall 1:18.01 [9]	1200m 1:09.83 [6]	1000m 0:58.28 [6]	800m 0:46.35 [6]	600m 0:34.32 [7]	400m 0:22.67 [8]	200m 0:11.67 [9]						
occion	Times	(0:08.18)	(0:11.55)	(0:11.93)	(0:12.03)	(0:11.65)	(0:11.00)	(0:11.67)						
Average Sp	peed [km/h]	44.8	62.5	61.5	60.8	62.8	65.4	61.7						
Top Spee	ed [km/h]	59.1	63.5	62.7	61.8	65.9	66.6	65.3						
Avg. Dist. 1	to Rail [m]	12.7	6.1	3.8	3.2	3.3	9.1	10.3						
Avg. Stride	e Freq. [Hz]	2.2	2.4	2.3	2.3	2.4	2.5	2.4						
Avg. Stride	Length [m]	5.6	7.4	7.3	7.3	7.4	7.3	7.1						
Section Rank 10 - 10 - 15 - 15 - 15 - 15 - 15 - 15 -	44.8		62.5		61.5		7		62.8		9		9	80 Average Speed [km
	1200m	1100m	1000m	900m	800m	700m	600m	500m	400m	300m	200m	100m	0m	
2.5 - 1.5 - 0.5 -	5.6		7.4		7.3		7.3		7.4		7.3		7.1	8 6 4 Length

600m

500m

400m

300m

200m

Report Created: Sat 10 June 2023 16:50 GMT+10

1100m

1000m

900m

800m

700m

[] Ranking at each section and finish

-:--- No data available at this section

1200m

NA No data available



0m

Page 13/19



Horse/Jockey Name	Juan Diva
Final Rank	10
Fastest Section Time (Section)	0:08.06 (Overall)
Top Speed [km/h] (Section)	66.8 (400m)
Race State	Finished



Race 9: MAGIC MILLIONS DANE RIPPER STAKES - 1300m

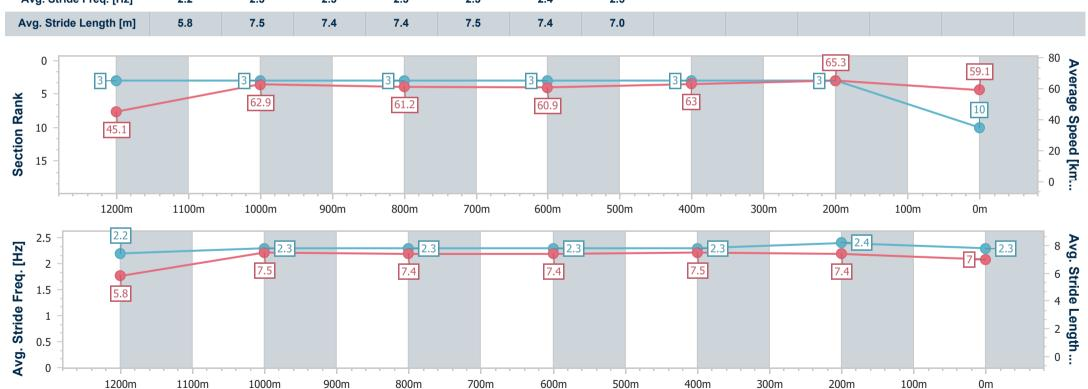


10 June 2023 - 16:29

Track Rating: Good 4, Weather: Fine, Rail Position: +4m Entire

BRISBANE RACING CLUB

Section	Overall	1200m	1000m	800m	600m	400m	200m	
Section Times	1:18.23 [10] (0:08.06)	1:10.17 [3] (0:11.51)	0:58.66 [3] (0:11.98)	0:46.68 [3] (0:11.93)	0:34.75 [3] (0:11.55)	0:23.20 [3] (0:11.04)	0:12.16 [3] (0:12.16)	
Average Speed [km/h]	45.1	62.9	61.2	60.9	63.0	65.3	59.1	
Top Speed [km/h]	61.2	64.0	61.8	61.5	66.2	66.8	63.0	
Avg. Dist. to Rail [m]	10.9	7.0	3.8	1.5	2.5	6.6	7.8	
Avg. Stride Freq. [Hz]	2.2	2.3	2.3	2.3	2.3	2.4	2.3	
Avg. Stride Length [m]	5.8	7.5	7.4	7.4	7.5	7.4	7.0	



Report Created: Sat 10 June 2023 16:50 GMT+10

[] Ranking at each section and finish

-:--- No data available at this section

NA No data available



Page 14/19



Horse/Jockey Name	Finepoint
Final Rank	11
Fastest Section Time (Section)	0:08.59 (Overall)
Top Speed [km/h] (Section)	66.3 (400m)
Race State	Finished



Race 9: MAGIC MILLIONS DANE RIPPER STAKES - 1300m



10 June 2023 - 16:29

Track Rating: Good 4, Weather: Fine, Rail Position: +4m Entire Course

300m

200m

BRISBANE RACING CLUB

Section	Overall	1200m	1000m	800m	600m	400m	200m				
Section Times	1:18.24 [11] (0:08.59)	1:09.65 [15] (0:11.39)	0:58.26 [11] (0:12.00)	0:46.26 [11] (0:11.93)	0:34.33 [11] (0:11.56)	0:22.77 [13] (0:11.07)	0:11.70 [13] (0:11.70)	·			
verage Speed [km/h]	43.1	63.2	60.6	60.4	62.0	65.1	61.5				
Top Speed [km/h]	60.9	64.3	61.8	61.1	63.7	66.3	63.9				
Avg. Dist. to Rail [m]	15.6	3.9	2.0	0.6	0.9	2.3	1.1				
vg. Stride Freq. [Hz]	2.0	2.3	2.2	2.2	2.3	2.4	2.3				
vg. Stride Length [m]	5.8	7.4	7.4	7.6	7.6	7.5	7.4				
5 - 43.1 10 - 15		111		60.6		11		13	13	11	- 40 Q
1200m 2.5 2 1.5 0.5 0	1100m	1000m	900m	800m 2.2 7.4	700m	7.6 2.2	500m	400m 2.3 7.6	300m 200m 2.4 7.5	100m 0m	8 8 8 8 8 8 10 8 10 8 10 8 10 8 10 8 10

600m

500m

400m

Report Created: Sat 10 June 2023 16:50 GMT+10

1100m

1000m

900m

800m

700m

[] Ranking at each section and finish

-:--.- No data available at this section

1200m

NA No data available



0m

Page 15/19



Horse/Jockey Name	Promise Of Success
Final Rank	12
Fastest Section Time (Section)	0:08.22 (Overall)
Top Speed [km/h] (Section)	66.3 (400m)
Paca Stata	Finished



Race 9: MAGIC MILLIONS DANE RIPPER STAKES - 1300m

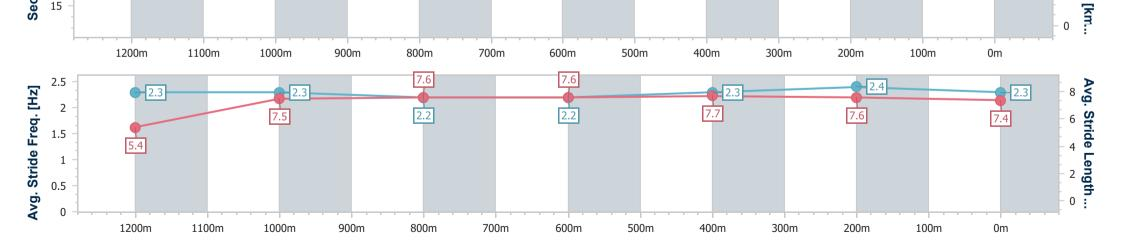


10 June 2023 - 16:29

Track Rating: Good 4, Weather: Fine, Rail Position: +4m Entire
Course

BRISBANE RACING CLUB

								Course
Section	Overall	1200m	1000m	800m	600m	400m	200m	
Section Times	1:18.27 [12] (0:08.22)	1:10.05 [7] (0:11.72)	0:58.33 [9] (0:11.89)	0:46.44 [9] (0:11.92)	0:34.52 [9] (0:11.50)	0:23.02 [7] (0:11.10)	0:11.92 [11] (0:11.92)	
Average Speed [km/h]	44.6	61.7	61.9	61.3	63.4	65.0	60.4	
Top Speed [km/h]	59.1	62.9	63.1	62.0	65.3	66.3	63.5	
Avg. Dist. to Rail [m]	15.4	9.0	4.6	3.1	2.9	8.1	10.2	
Avg. Stride Freq. [Hz]	2.3	2.3	2.2	2.2	2.3	2.4	2.3	
Avg. Stride Length [m]	5.4	7.5	7.6	7.6	7.7	7.6	7.4	
0 -		61.7		61.9		9		65 60.4 60 7 111 12 40



Report Created: Sat 10 June 2023 16:50 GMT+10

[] Ranking at each section and finish

-:--- No data available at this section

NA No data available



Page 16/19



Horse/Jockey Name	Tycoon Evie
Final Rank	13
Fastest Section Time (Section)	0:08.10 (Overall)
Top Speed [km/h] (Section)	66.0 (400m)
Race State	Finished



Race 9: MAGIC MILLIONS DANE RIPPER STAKES - 1300m

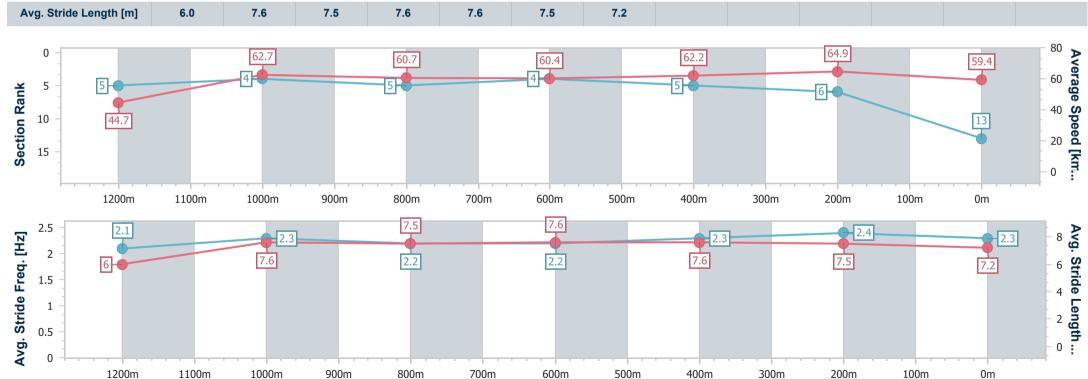


10 June 2023 - 16:29

Track Rating: Good 4, Weather: Fine, Rail Position: +4m Entire

BRISBANE RACING CLUB

Section	Overall	1200m	1000m	800m	600m	400m	200m
Section Times	1:18.29 [13] (0:08.10)	1:10.19 [5] (0:11.49)	0:58.70 [4] (0:12.02)	0:46.68 [5] (0:11.90)	0:34.78 [4] (0:11.54)	0:23.24 [5] (0:11.12)	0:12.12 [6] (0:12.12)
Average Speed [km/h]	44.7	62.7	60.7	60.4	62.2	64.9	59.4
Top Speed [km/h]	60.1	64.1	61.2	60.9	64.9	66.0	62.6
Avg. Dist. to Rail [m]	5.7	2.2	2.1	0.5	0.5	2.1	2.4
Avg. Stride Freq. [Hz]	2.1	2.3	2.2	2.2	2.3	2.4	2.3
Avg. Stride Length [m]	6.0	7.6	7.5	7.6	7.6	7.5	7.2



Report Created: Sat 10 June 2023 16:50 GMT+10

[] Ranking at each section and finish

-:--- No data available at this section

NA No data available



Page 17/19



Horse/Jockey Name	More Prophets
Final Rank	14
Fastest Section Time (Section)	0:08.54 (Overall)
Top Speed [km/h] (Section)	66.1 (400m)
Race State	Finished



Race 9: MAGIC MILLIONS DANE RIPPER STAKES - 1300m



10 June 2023 - 16:29

Track Rating: Good 4, Weather: Fine, Rail Position: +4m Entire Course

BRISBANE RACING CLUB

										Course			
Section	Overall	1200m	1000m	800m	600m	400m	200m						
Section Times	1:18.58 [14] (0:08.54)	1:10.04 [13] (0:11.53)	0:58.51 [13] (0:11.95)	0:46.56 [12] (0:12.00)	0:34.56 [14] (0:11.50)	0:23.06 [14] (0:11.09)	0:11.97 [14] (0:11.97)						
Average Speed [km/h]	42.7	62.6	60.7	59.9	62.0	65.0	60.1						
Top Speed [km/h]	59.7	63.2	61.4	60.8	64.3	66.1	63.3						
Avg. Dist. to Rail [m]	11.8	4.0	1.6	0.7	2.2	4.2	6.4						
Avg. Stride Freq. [Hz]	2.1	2.2	2.2	2.1	2.2	2.3	2.2						
Avg. Stride Length [m]	5.7	7.8	7.6	7.7	7.7	7.8	7.6						
0 - 5 - 42.7 10 - 15 -		13		12		59.9		14		14		60.1	80 - 60 - 40 - 20
1200m	1100m	1000m	900m	800m	700m	600m	500m	400m	300m	200m	100m	0m	
2.5 2 1.5 1.5 0.5		7.8		7.6		7.7		7.7		7.8		7.6	- 8 - 6 - 2 - 2
0 1200m	1100m	1000m	900m	800m	700m	600m	500m	400m	300m	200m	100m	0m	

Report Created: Sat 10 June 2023 16:50 GMT+10

[] Ranking at each section and finish

-:--- No data available at this section

NA No data available



Page 18/19



Horse/Jockey Name	September Run
Final Rank	15
Fastest Section Time (Section)	0:08.27 (Overall)
Top Speed [km/h] (Section)	65.9 (400m)
Race State	Finished



500m

400m

300m

200m

Eagle Farm QLD Professional

Race 9: MAGIC MILLIONS DANE RIPPER STAKES - 1300m



10 June 2023 - 16:29

Track Rating: Good 4, Weather: Fine, Rail Position: +4m Entire Course

BRISBANE RACING CLUB

Sec	ction	Overall	1200m	1000m	800m	600m	400m	200m						
Section	n Times	1:19.38 [15] (0:08.27)	1:11.11 [10] (0:11.73)	0:59.38 [12] (0:12.04)	0:47.34 [13] (0:11.88)	0:35.46 [13] (0:11.43)	0:24.03 [11] (0:11.26)	0:12.77 [15] (0:12.77)						
Average S	peed [km/h]	44.3	61.6	61.0	60.9	63.3	64.0	56.3						
Top Spe	ed [km/h]	59.6	63.3	62.8	61.9	65.5	65.9	61.7						
Avg. Dist.	to Rail [m]	13.7	7.3	4.0	1.1	0.9	5.7	6.7						
Avg. Stride	e Freq. [Hz]	2.2	2.5	2.4	2.4	2.4	2.5	2.3						
Avg. Stride	E Length [m]	5.4	6.9	7.0	7.0	7.1	7.0	6.7						
Section Rank 10 - 15 - 15 - 15 - 15 - 15 - 15 - 15 -	1200m	1100m	1000m	900m	61 13 800m	700m	60.9 13	500m	63.3 111 400m	300m	15 200m	100m	56.3 15	- 60 - 40 - 20
2.5 - 1.5 -	5.4		6.9		7 2.4]	7 2.4		7.1		7 2.5		6.7	- 8 - 6 - 4

600m

Report Created: Sat 10 June 2023 16:50 GMT+10

1100m

1000m

800m

900m

700m

[] Ranking at each section and finish

-:--- No data available at this section

1200m

NA No data available

0.5



0m

Page 19/19