

Toowoomba QLD Professional

Race 7: EUREKA STUD QTIS Two-Year-Old Handicap - 1000m

17 June 2023 - 20:19



Track Rating: Good 4, Weather: Fine, Rail Position: +5m Entire

Sectio Field 1		5				Overall 1:01.97 (0:14.57)	800m 0:47.40 (0:11.23)	600m 0:36.17 (0:11.92)	400m 0:24.25 (0:11.86)	200m 0:12.39 (0:12.39)		Last 600m 0:36.17	
Rank	TAB	B Horse/Jockey	Barrier	Top Speed [km/h]	Fastest Section						Margin		Distance Travelled [m]
1	2	VONCOSTENUFF	3	66.9	0:11.23	1:01.97 [1]	0:47.40 [1]	0:36.17 [1]	0:24.25 [1]	0:12.39 [1]	1:01.97	0:36.17	
		Anthony Allen		Overall	800m	(0:14.57)	(0:11.23)	(0:11.92)	(0:11.86)	(0:12.39)			
2	7	THE QUICKENING	2	65.1	0:11.38	1:02.83 [2]	0:47.98 [4]	0:36.60 [3]	0:24.68 [3]	0:12.47 [3]	5L	0:36.60	-7
		Olivia Webb		Overall	800m	(0:14.85)	(0:11.38)	(0:11.92)	(0:12.21)	(0:12.47)			
3	3	BORN TO BE ALIVE	5	65.2	0:11.36	1:02.90 [3]	0:48.12 [2]	0:36.76 [2]	0:24.89 [2]	0:12.80 [2]	5.4L	0:36.76	+1
		Adin Thompson		800m	800m	(0:14.78)	(0:11.36)	(0:11.87)	(0:12.09)	(0:12.80)			
4	5	CONTRICK	1	62.2	0:11.81	1:02.98 [4]	0:47.51 [5]	0:35.64 [5]	0:23.83 [5]	0:11.99 [5]	5.8L	0:35.64	-3
		Kenji Yoshida		Overall	600m	(0:15.47)	(0:11.87)	(0:11.81)	(0:11.84)	(0:11.99)			
5	1	CAPE CRUSADER	6	66.6	0:11.59	1:03.04 [5]	0:48.24 [3]	0:36.65 [4]	0:24.49 [4]	0:12.36 [4]	6L	0:36.65	-2
		Jaden Lloyd		800m	800m	(0:14.80)	(0:11.59)	(0:12.16)	(0:12.13)	(0:12.36)			

Scratched: Chirrup (#4), Princess Lutetia (#6)



Page 1/6

No data available



Horse/Jockey Name Voncostenuff **Final Rank Fastest Section Time (Section)** 0:11.23 (800m) Top Speed [km/h] (Section) 66.9 (Overall) Race State Finished



Toowoomba QLD Professional

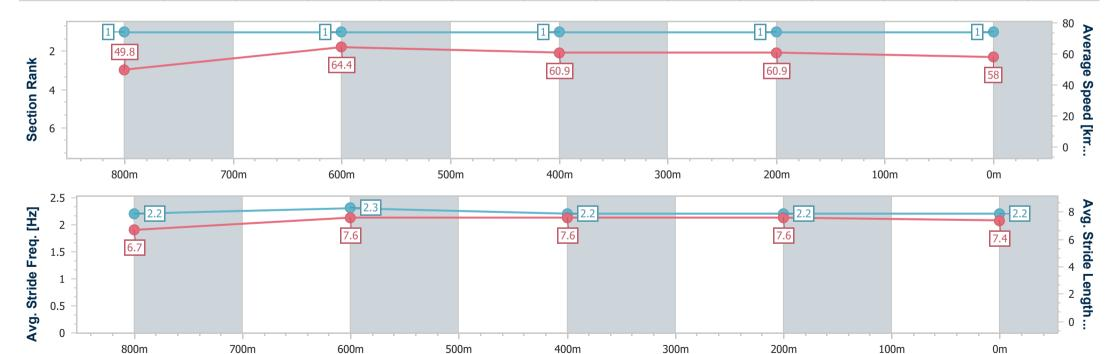
Race 7: EUREKA STUD QTIS Two-Year-Old Handicap - 1000m



17 June 2023 - 20:19

Track Rating: Good 4, Weather: Fine, Rail Position: +5m Entire

Section	Overall	800m	600m	400m	200m
Section Times	1:01.97 [1] (0:14.57)	0:47.40 [1] (0:11.23)	0:36.17 [1] (0:11.92)	0:24.25 [1] (0:11.86)	0:12.39 [1] (0:12.39)
Average Speed [km/h]	49.8	64.4	60.9	60.9	58.0
Top Speed [km/h]	66.9	66.7	62.0	61.7	60.3
Avg. Dist. to Rail [m]	3.3	2.1	1.7	0.6	0.5
Avg. Stride Freq. [Hz]	2.2	2.3	2.2	2.2	2.2
Avg. Stride Length [m]	6.7	7.6	7.6	7.6	7.4



Report Created: Sat 17 June 2023 21:10 GMT+10

[] Ranking at each section and finish No data available at this section

No data available NA

-0----





Horse/Jockey Name The Quickening 2 **Final Rank Fastest Section Time (Section)** 0:11.38 (800m) Top Speed [km/h] (Section) 65.1 (Overall) Race State Finished



Toowoomba QLD Professional

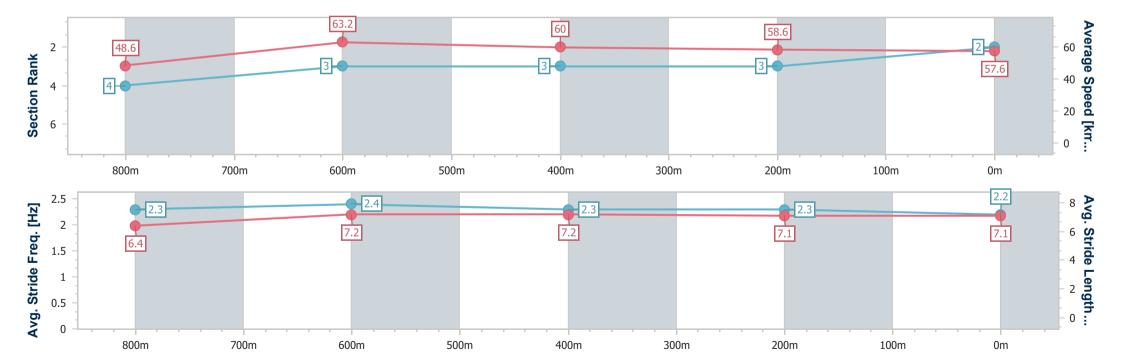
Race 7: EUREKA STUD QTIS Two-Year-Old Handicap - 1000m



17 June 2023 - 20:19

Track Rating: Good 4, Weather: Fine, Rail Position: +5m Entire

Section	Overall	800m	600m	400m	200
Section Times	1:02.83 [2] (0:14.85)	0:47.98 [4] (0:11.38)	0:36.60 [3] (0:11.92)	0:24.68 [3] (0:12.21)	0:12.47 [3] (0:12.47)
Average Speed [km/h]	48.6	63.2	60.0	58.6	57.6
Top Speed [km/h]	65.1	64.8	62.9	59.5	58.6
Avg. Dist. to Rail [m]	2.9	0.2	1.2	1.4	1.1
Avg. Stride Freq. [Hz]	2.3	2.4	2.3	2.3	2.2
Avg. Stride Length [m]	6.4	7.2	7.2	7.1	7.1



Report Created: Sat 17 June 2023 21:10 GMT+10

[] Ranking at each section and finish No data available at this section

NA No data available

-0----



Page 3/6



Horse/Jockey Name **Born To Be Alive Final Rank** 3 **Fastest Section Time (Section)** 0:11.36 (800m) Top Speed [km/h] (Section) 65.2 (800m) Race State Finished



Toowoomba QLD Professional

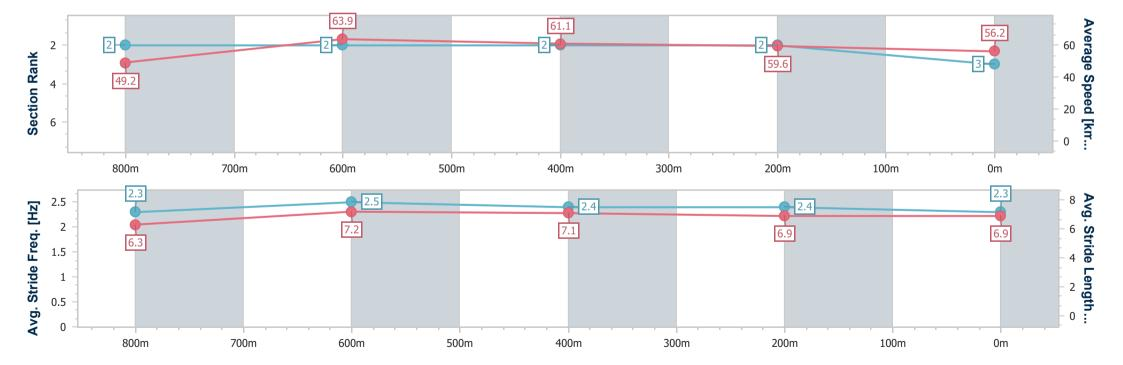
Race 7: EUREKA STUD QTIS Two-Year-Old Handicap - 1000m



17 June 2023 - 20:19

Track Rating: Good 4, Weather: Fine, Rail Position: +5m Entire

Section	Overall	800m	600m	400m	200m
Section Times	1:02.90 [3] (0:14.78)	0:48.12 [2] (0:11.36)	0:36.76 [2] (0:11.87)	0:24.89 [2] (0:12.09)	0:12.80 [2] (0:12.80)
Average Speed [km/h]	49.2	63.9	61.1	59.6	56.2
Top Speed [km/h]	64.8	65.2	61.8	61.1	57.8
Avg. Dist. to Rail [m]	3.8	2.2	1.2	0.7	2.1
Avg. Stride Freq. [Hz]	2.3	2.5	2.4	2.4	2.3
Avg. Stride Length [m]	6.3	7.2	7.1	6.9	6.9



Report Created: Sat 17 June 2023 21:10 GMT+10

[] Ranking at each section and finish No data available at this section

NA No data available

-0----





Horse/Jockey Name Contrick **Final Rank Fastest Section Time (Section)** 0:11.81 (600m) Top Speed [km/h] (Section) 62.2 (Overall) Race State Finished



Toowoomba QLD Professional

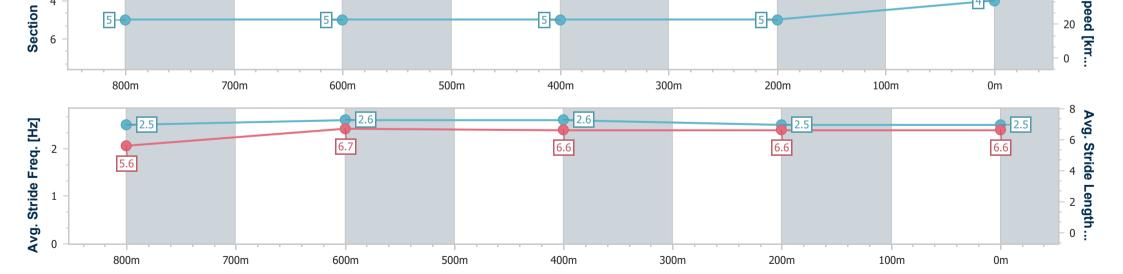
Race 7: EUREKA STUD QTIS Two-Year-Old Handicap - 1000m



17 June 2023 - 20:19

Track Rating: Good 4, Weather: Fine, Rail Position: +5m Entire

Section	Overall	800m	600m	400m	200m				
Section Times	1:02.98 [4] (0:15.47)	0:47.51 [5] (0:11.87)	0:35.64 [5] (0:11.81)	0:23.83 [5] (0:11.84)	0:11.99 [5] (0:11.99)				
Average Speed [km/h]	46.5	60.9	61.2	60.9	59.9				
Top Speed [km/h]	62.2	62.1	62.1	61.9	61.6				
Avg. Dist. to Rail [m]	3.3	1.7	1.2	1.2	2.6				
Avg. Stride Freq. [Hz]	2.5	2.6	2.6	2.5	2.5				
Avg. Stride Length [m]	5.6	6.7	6.6	6.6	6.6				



Report Created: Sat 17 June 2023 21:10 GMT+10

Ranking at each section and finish [] No data available at this section

No data available NA

-:----





Horse/Jockey Name Cape Crusader Final Rank 5 Fastest Section Time (Section) 0:11.59 (800m) Top Speed [km/h] (Section) 66.6 (800m) Race State Finished



Toowoomba QLD Professional

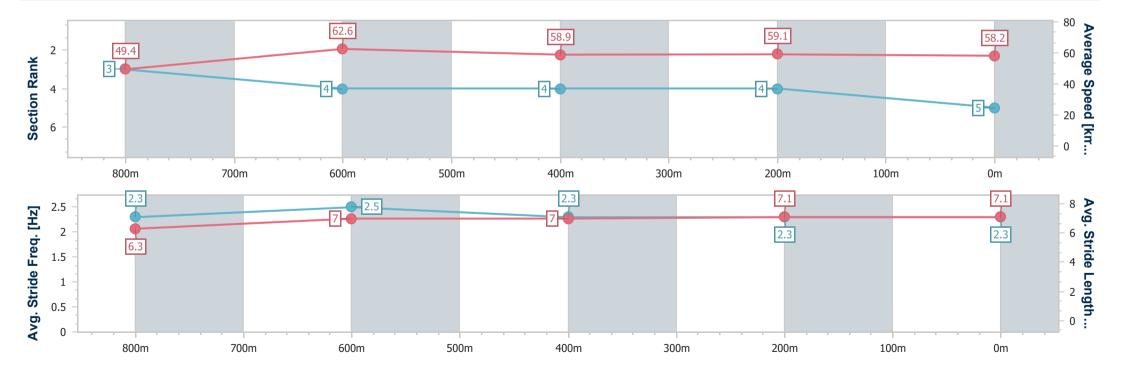
Race 7: EUREKA STUD QTIS Two-Year-Old Handicap - 1000m



17 June 2023 - 20:19

Track Rating: Good 4, Weather: Fine, Rail Position: +5m Entire

Section	Overall	800m	600m	400m	200m
Section Times	1:03.04 [5] (0:14.80)	0:48.24 [3] (0:11.59)	0:36.65 [4] (0:12.16)	0:24.49 [4] (0:12.13)	0:12.36 [4] (0:12.36)
Average Speed [km/h]	49.4	62.6	58.9	59.1	58.2
Top Speed [km/h]	66.6	66.6	60.2	60.2	58.8
Avg. Dist. to Rail [m]	3.9	2.2	0.9	1.2	1.5
Avg. Stride Freq. [Hz]	2.3	2.5	2.3	2.3	2.3
Avg. Stride Length [m]	6.3	7.0	7.0	7.1	7.1



Report Created: Sat 17 June 2023 21:10 GMT+10

[] Ranking at each section and finish

-:--- No data available at this section **NA** No data available

