

Race 8: RACECOURSE VILLAGE BENCHMARK 68 Handicap - 1200m



21 June 2023 - 16:03

Track Rating: Good 4, Weather: Fine, Rail Position: +9m Entire Course

Section Field		5				Overall 1:09.69 (0:13.80)	1000m 0:55.89 (0:10.93)	800m 0:44.96 (0:11.15)	600m 0:33.81 (0:11.36)	400m 0:22.45 (0:11.01)	200m 0:11.44 (0:11.44)		Last 600m 0:33.81	
Rank	TAE	Horse/Jockey	Barrier	Top Speed [km/h]	Fastest Section							Margin		Distance Travelled [m]
1	14	POCKET FULL	1	67.8	0:10.93	1:09.69 [1]	0:55.89 [1]	0:44.89 [2]	0:33.66 [2]	0:22.25 [4]	0:11.32 [3]	1:09.69	0:33.66	
		James Orman		400m	400m	(0:13.80)	(0:11.00)	(0:11.23)	(0:11.41)	(0:10.93)	(0:11.32)			
2	3	HOKAHEY	16	69.0	0:10.83	1:10.01 [2]	0:55.25 [11]	0:44.42 [11]	0:33.23 [11]	0:22.18 [10]	0:11.25 [7]	1.9L	0:33.23	+3
		Melea Castle		1000m	1000m	(0:14.76)	(0:10.83)	(0:11.19)	(0:11.05)	(0:10.93)	(0:11.25)			
3	16	DRAMMATICA	2	66.8	0:10.98	1:10.05 [3]	0:56.04 [6]	0:45.06 [5]	0:33.95 [3]	0:22.62 [3]	0:11.54 [6]	2.15L	0:33.95	+2
		Ben Thompson		1000m	1000m	(0:14.01)	(0:10.98)	(0:11.11)	(0:11.33)	(0:11.08)	(0:11.54)			
4	8	MISHANI FRAUDSTER	6	67.0	0:10.88	1:10.07 [4]	0:56.26 [2]	0:45.13 [3]	0:33.90 [4]	0:22.70 [2]	0:11.82 [1]	2.24L	0:33.90	+5
		Boris Thornton		400m	400m	(0:13.81)	(0:11.13)	(0:11.23)	(0:11.20)	(0:10.88)	(0:11.82)			
5	10	SUPER GORGEOUS	7	67.4	0:10.98	1:10.14 [5]	0:55.93 [8]	0:44.94 [9]	0:33.87 [6]	0:22.65 [5]	0:11.67 [4]	2.67L	0:33.87	+2
		Larry Cassidy		1000m	400m	(0:14.21)	(0:10.99)	(0:11.07)	(0:11.22)	(0:10.98)	(0:11.67)			
6	12	ALAMIRA	8	67.5	0:10.97	1:10.15 [6]	0:56.27 [4]	0:45.19 [4]	0:33.91 [5]	0:22.63 [6]	0:11.66 [5]	2.71L	0:33.91	+8
		Ryan Maloney		400m	400m	(0:13.88)	(0:11.08)	(0:11.28)	(0:11.28)	(0:10.97)	(0:11.66)			
7	7	ALLEZ ZOU	12	67.5	0:10.87	1:10.28 [7]	0:56.42 [3]	0:45.55 [1]	0:34.40 [1]	0:23.04 [1]	0:11.96 [2]	3.48L	0:34.40	+2
		Kyle Wilson-Taylor		1000m	1000m	(0:13.86)	(0:10.87)	(0:11.15)	(0:11.36)	(0:11.08)	(0:11.96)			
8	17	BAHAMUT	5	65.7	0:11.07	1:10.49 [8]	0:56.39 [7]	0:45.32 [8]	0:34.06 [9]	0:22.76 [8]	0:11.62 [8]	4.75L	0:34.06	+5
		Noriyuki Masuda		400m	1000m	(0:14.10)	(0:11.07)	(0:11.26)	(0:11.30)	(0:11.14)	(0:11.62)			
9	13	RISING STAR	10	67.7	0:10.89	1:10.68 [9]	0:56.12 [10]	0:45.15 [10]	0:33.94 [10]	0:22.66 [11]	0:11.77 [11]	5.86L	0:33.94	+5
		Tegan Harrison		400m	400m	(0:14.56)	(0:10.97)	(0:11.21)	(0:11.28)	(0:10.89)	(0:11.77)			
10	4	HOLSTEIN	9	67.9	0:10.86	1:10.84 [10]	0:56.60 [9]	0:45.74 [7]	0:34.42 [8]	0:23.07 [9]	0:11.94 [10]	6.79L	0:34.42	+11
		Damien Thornton		1000m	1000m	(0:14.24)	(0:10.86)	(0:11.32)	(0:11.35)	(0:11.13)	(0:11.94)			

Scratched: Hard Reyva (#15), Roll Up (#6), Dark Harmony (#19), Cossie (#1), Highly Ambitious (#18), Carribean King (#9), Suilven (#2), Ocean Emperor (#5)

Report Created: Wed 21 June 2023 16:17 GMT+10 (Note: Timing is based on position data)

[] Ranking at each section and finish .:-..- No data available at this section

NA No data available

SCN Saddle cloth number
DNF Did not finish
DNT Did not track





Race 8: RACECOURSE VILLAGE BENCHMARK 68 Handicap - 1200m



21 June 2023 - 16:03

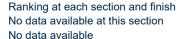
Track Rating: Good 4, Weather: Fine, Rail Position: +9m Entire Course

Section Field		3				Overall 1:09.69 (0:13.80)	1000m 0:55.89 (0:10.93)	800m 0:44.96 (0:11.15)	600m 0:33.81 (0:11.36)	400m 0:22.45 (0:11.01)	200m 0:11.44 (0:11.44)		Last 600m 0:33.81	
Rank	TAE	B Horse/Jockey	Barrier	Top Speed [km/h]	Fastest Section							Margin		Distance Travelled [m]
11	11	GOLDEEL	3	65.9	0:11.12	1:11.40 [11]	0:57.45 [5]	0:46.33 [6]	0:35.12 [7]	0:23.85 [7]	0:12.51 [9]	10.08L	0:35.12	+4
		Andrew Mallyon		Overall	1000m	(0:13.95)	(0:11.12)	(0:11.21)	(0:11.27)	(0:11.34)	(0:12.51)			

Scratched: Hard Reyva (#15), Roll Up (#6), Dark Harmony (#19), Cossie (#1), Highly Ambitious (#18), Carribean King (#9), Suilven (#2), Ocean Emperor (#5)







SCN DNF

N Saddle cloth number

F Did not finish

DNF Did not finishDNT Did not track





Horse/Jockey Name	Pocket Full
Final Rank	1
Fastest Section Time (Section)	0:10.93 (400m)
Top Speed [km/h] (Section)	67.8 (400m)
Race State	Finished

800m

700m

600m



Doomben QLD Professional

Race 8: RACECOURSE VILLAGE BENCHMARK 68 Handicap -1200m

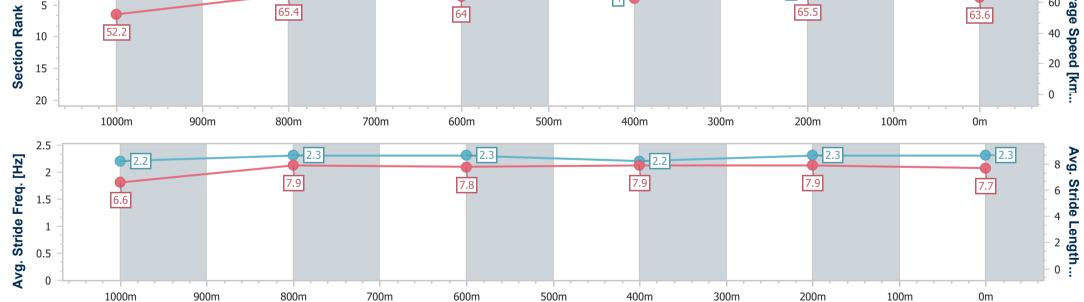


21 June 2023 - 16:03

Track Rating: Good 4, Weather: Fine, Rail Position: +9m Entire

BRISBANE RACING CLUB

									Course		
Section	Overall	1000m	800m	600m	400m	200m					
Section Times	1:09.69 [1] (0:13.80)	0:55.89 [1] (0:11.00)	0:44.89 [2] (0:11.23)	0:33.66 [2] (0:11.41)	0:22.25 [4] (0:10.93)	0:11.32 [3] (0:11.32)					
Average Speed [km/h]	52.2	65.4	64.0	62.6	65.5	63.6					
Top Speed [km/h]	65.9	66.4	65.7	63.4	67.8	67.2					
Avg. Dist. to Rail [m]	0.7	0.2	0.3	1.4	2.7	2.2					
Avg. Stride Freq. [Hz]	2.2	2.3	2.3	2.2	2.3	2.3					
Avg. Stride Length [m]	6.6	7.9	7.8	7.9	7.9	7.7					
0 1 yea 5 10 5 52.2		2 65	4		64		62.6	3	65.5	63.6	Average Spe 40



500m

400m

300m

Report Created: Wed 21 June 2023 16:17 GMT+10

Ranking at each section and finish []

No data available at this section -:----

No data available NA



0m



Horse/Jockey Name	Hokahey
Final Rank	2
Fastest Section Time (Section)	0:10.83 (1000m)
Top Speed [km/h] (Section)	69.0 (1000m)
Pace State	Finished



Race 8: RACECOURSE VILLAGE BENCHMARK 68 Handicap -1200m



Track Course

21 June 2023 - 16:03	DRISDANE
Rating: Good 4, Weather: Fine, Rail Position: +9m Entire	RACING CLUB

									Course			
Section	Overall	1000m	800m	600m	400m	200m						
Section Times	1:10.01 [2] (0:14.76)	0:55.25 [11] (0:10.83)	0:44.42 [11] (0:11.19)	0:33.23 [11] (0:11.05)	0:22.18 [10] (0:10.93)	0:11.25 [7] (0:11.25)	'					
Average Speed [km/h]	49.0	67.0	64.6	64.5	65.6	64.0						
Top Speed [km/h]	67.0	69.0	64.9	65.9	66.5	66.3						
Avg. Dist. to Rail [m]	8.1	2.7	0.7	1.6	1.5	2.2						
Avg. Stride Freq. [Hz]	2.2	2.4	2.4	2.4	2.5	2.4						
vg. Stride Length [m]	6.0	7.6	7.6	7.5	7.4	7.3						
5 - 49 10 - 15 - 20 - 1000m	900m	800		700m	64.6 11 600m	500m	10 400m	300m	200m	100m	64 0m	80 Average Speed [km
2.5 - 2.2 2 - 6 1.5 - 0.5 - 0		7	.6		7.6		7.5		7.4		7.3	Avg. Stride Length
1000m	900m	80	0m	700m	600m	500m	400m	300m	200m	100m	0m	

Report Created: Wed 21 June 2023 16:17 GMT+10

[] Ranking at each section and finish

No data available at this section -:----

No data available NA



Page 4/13



Horse/Jockey Name	Drammatica
Final Rank	3
Fastest Section Time (Section)	0:10.98 (1000m)
Top Speed [km/h] (Section)	66.8 (1000m)
Race State	Finished



Race 8: RACECOURSE VILLAGE BENCHMARK 68 Handicap - 1200m

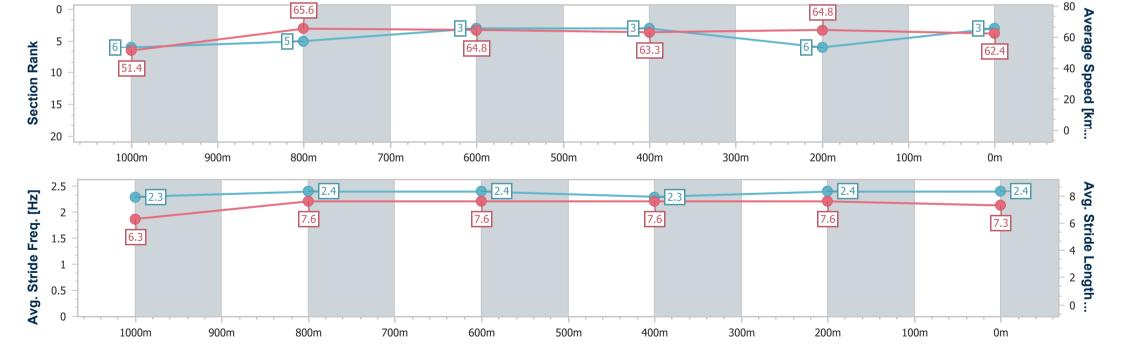


21 June 2023 - 16:03

Track Rating: Good 4, Weather: Fine, Rail Position: +9m Entire Course

RACING CLUB

Section	Overall	1000m	800m	600m	400m	200m
Section Times	1:10.05 [3] (0:14.01)	0:56.04 [6] (0:10.98)	0:45.06 [5] (0:11.11)	0:33.95 [3] (0:11.33)	0:22.62 [3] (0:11.08)	0:11.54 [6] (0:11.54)
Average Speed [km/h]	51.4	65.6	64.8	63.3	64.8	62.4
Top Speed [km/h]	66.3	66.8	65.7	64.1	66.1	65.3
Avg. Dist. to Rail [m]	1.1	0.3	0.1	0.7	1.1	1.3
Avg. Stride Freq. [Hz]	2.3	2.4	2.4	2.3	2.4	2.4
Avg. Stride Length [m]	6.3	7.6	7.6	7.6	7.6	7.3



Report Created: Wed 21 June 2023 16:17 GMT+10

[] Ranking at each section and finish

-:--- No data available at this section

NA No data available



Page 5/13



Horse/Jockey Name	Mishani Fraudster
Final Rank	4
Fastest Section Time (Section)	0:10.88 (400m)
Top Speed [km/h] (Section)	67.0 (400m)
Race State	Finished



Race 8: RACECOURSE VILLAGE BENCHMARK 68 Handicap -1200m



21 June 2023 - 16:03

Track Rating: Good 4, Weather: Fine, Rail Position: +9m Entire Course

B R	I S B	ΑN	E
\overline{R} A C	ING	CLU	В

									Course			
Section	Overall	1000m	800m	600m	400m	200m						
Section Times	1:10.07 [4] (0:13.81)	0:56.26 [2] (0:11.13)	0:45.13 [3] (0:11.23)	0:33.90 [4] (0:11.20)	0:22.70 [2] (0:10.88)	0:11.82 [1] (0:11.82)	'					
Average Speed [km/h]	52.2	64.9	64.3	64.3	66.2	60.9						
Top Speed [km/h]	66.1	66.2	65.6	65.4	67.0	65.3						
Avg. Dist. to Rail [m]	4.4	1.3	0.8	0.4	0.5	0.7						
Avg. Stride Freq. [Hz]	2.1	2.3	2.2	2.2	2.3	2.2						
vg. Stride Length [m]	6.8	7.8	7.9	7.9	7.9	7.5						
0 5 10 15 20		64.			4 9		64.3		66.2		60.9	80 Average Speed [km
1000m	900m	800	lm	700m	600m	500m	400m	300m	200m	100m	0m	
2.5 2 1.5 0.5 0		7	.8		7.9		7.9		7.9		7.5	Avg. Stride Length
1000m	900m	80	0m	700m	600m	500m	400m	300m	200m	100m	0m	

Report Created: Wed 21 June 2023 16:17 GMT+10

Ranking at each section and finish []

No data available at this section -:----

No data available NA



Page 6/13



Horse/Jockey Name	Super Gorgeous
Final Rank	5
Fastest Section Time (Section)	0:10.98 (400m)
Top Speed [km/h] (Section)	67.4 (1000m)
Pace State	Finished



Race 8: RACECOURSE VILLAGE BENCHMARK 68 Handicap -1200m



Track Course

21 June 2023 - 16:03	DKISDKINE
k Rating: Good 4, Weather: Fine, Rail Position: +9m Entire	RACING CLUB

									Course			
Section	Overall	1000m	800m	600m	400m	200m						
Section Times	1:10.14 [5] (0:14.21)	0:55.93 [8] (0:10.99)	0:44.94 [9] (0:11.07)	0:33.87 [6] (0:11.22)	0:22.65 [5] (0:10.98)	0:11.67 [4] (0:11.67)						
Average Speed [km/h]	50.7	65.5	64.9	63.9	65.5	61.7						
Top Speed [km/h]	67.3	67.4	65.1	64.4	66.3	65.6				'		
Avg. Dist. to Rail [m]	3.4	0.5	0.4	0.6	1.0	3.4						
Avg. Stride Freq. [Hz]	2.2	2.4	2.4	2.4	2.5	2.4	'					
Avg. Stride Length [m]	6.3	7.6	7.6	7.5	7.4	7.0						
5 - 8 - 50.7 8 - 10 - 10 - 15 - 20 - 20		9			6		5		4		5	- 40 OCC
2.5 - 2.2 2.2 1.5 - 6.3 6.3	900m		2.4 7.6	700m	600m	500m	400m 2.4 7.5	300m	200m	100m	0m	8 9 Stride Leng 4 2

500m

400m

300m

200m

Report Created: Wed 21 June 2023 16:17 GMT+10

900m

800m

700m

600m

Ranking at each section and finish []

No data available at this section -:----

1000m

No data available NA



0m



Horse/Jockey Name	Alamira
Final Rank	6
Fastest Section Time (Section)	0:10.97 (400m)
Top Speed [km/h] (Section)	67.5 (400m)
Race State	Finished

800m

700m

600m



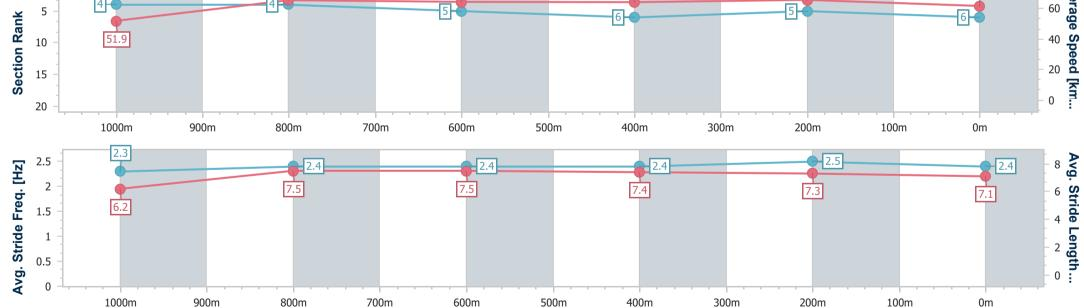
Doomben QLD Professional

Race 8: RACECOURSE VILLAGE BENCHMARK 68 Handicap -1200m



BRISBANE 21 June 2023 - 16:03 RACING CLUB Track Rating: Good 4, Weather: Fine, Rail Position: +9m Entire

									Course		
Section	Overall	1000m	800m	600m	400m	200m					
Section Times	1:10.15 [6] (0:13.88)	0:56.27 [4] (0:11.08)	0:45.19 [4] (0:11.28)	0:33.91 [5] (0:11.28)	0:22.63 [6] (0:10.97)	0:11.66 [5] (0:11.66)					
Average Speed [km/h]	51.9	65.5	64.4	64.2	65.7	61.7					
Top Speed [km/h]	67.0	66.3	65.9	65.1	67.5	65.9					
Avg. Dist. to Rail [m]	5.1	2.4	2.0	0.9	1.7	3.8					
Avg. Stride Freq. [Hz]	2.3	2.4	2.4	2.4	2.5	2.4					
Avg. Stride Length [m]	6.2	7.5	7.5	7.4	7.3	7.1					
0 -		65.	.5		64.4		64.2	6	55.7	61.7	80
Yus 5 - 4 - 4 - 51.9		4			5		6	5		6	- 60 verage



500m

400m

300m

200m

Report Created: Wed 21 June 2023 16:17 GMT+10

Ranking at each section and finish []

No data available at this section -:----

No data available NA



0m



Horse/Jockey Name	Allez Zou
Final Rank	7
Fastest Section Time (Section)	0:10.87 (1000m)
Top Speed [km/h] (Section)	67.5 (1000m)
Race State	Finished



Race 8: RACECOURSE VILLAGE BENCHMARK 68 Handicap - 1200m

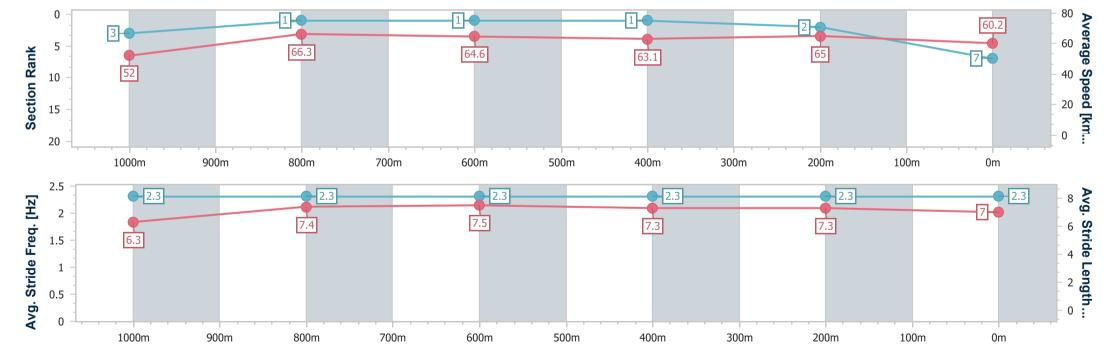


21 June 2023 - 16:03

Track Rating: Good 4, Weather: Fine, Rail Position: +9m Entire Course

BRISBANE RACING CLUB

Section	Overall	1000m	800m	600m	400m	200m
Section Times	1:10.28 [7] (0:13.86)	0:56.42 [3] (0:10.87)	0:45.55 [1] (0:11.15)	0:34.40 [1] (0:11.36)	0:23.04 [1] (0:11.08)	0:11.96 [2] (0:11.96)
Average Speed [km/h]	52.0	66.3	64.6	63.1	65.0	60.2
Top Speed [km/h]	66.9	67.5	65.7	63.6	66.3	64.3
Avg. Dist. to Rail [m]	6.4	1.8	0.5	0.8	0.5	0.8
Avg. Stride Freq. [Hz]	2.3	2.3	2.3	2.3	2.3	2.3
Avg. Stride Length [m]	6.3	7.4	7.5	7.3	7.3	7.0



Report Created: Wed 21 June 2023 16:17 GMT+10

[] Ranking at each section and finish

-:--- No data available at this section

NA No data available



Page 9/13



Horse/Jockey Name	Bahamut
Final Rank	8
Fastest Section Time (Section)	0:11.07 (1000m)
Top Speed [km/h] (Section)	65.7 (400m)
Race State	Finished



Race 8: RACECOURSE VILLAGE BENCHMARK 68 Handicap -1200m



Track Rating: Good 4, Weather: Fine, Rail Position: +9m Entire Course

BRISBANE 21 June 2023 - 16:03 RACING CLUB

Section	Overall	1000m	800m	600m	400m	200m						
Section Times	1:10.49 [8] (0:14.10)	0:56.39 [7] (0:11.07)	0:45.32 [8] (0:11.26)	0:34.06 [9] (0:11.30)	0:22.76 [8] (0:11.14)	0:11.62 [8] (0:11.62)						
Average Speed [km/h	51.0	65.2	64.3	63.9	64.7	62.0						
Top Speed [km/h]	65.4	65.6	64.7	64.9	65.7	64.9						
Avg. Dist. to Rail [m]		0.6	1.2	0.6	1.8	3.5						
Avg. Stride Freq. [Hz Avg. Stride Length [m		2.2 8.3	2.2 8.1	2.2 8.2	2.2 8.0	7.8						
Avg. Stride Length [ii	0.0	0.3	0.1	0.2	0.0	7.0						
0 - Control Rank 5 - 7 - 7 - 7 - 7 - 7 - 7 - 7 - 7 - 7 -		8	.2		9		8		8		8	80 60 40 20 0
1000n	900m	800)m	700m	600m	500m	400m	300m	200m	100m	0m	
7 Stride Freq. [9.8]	2.1	8	.3		2.2		8.2		2.2		7.8	10 8 6 4 2 0
1000r	n 900m	n 80	0m	700m	600m	500m	400m	300m	200m	100m	0m	

Report Created: Wed 21 June 2023 16:17 GMT+10

[] Ranking at each section and finish

No data available at this section -:----

No data available NA



Page 10/13



Horse/Jockey Name	Rising Star
Final Rank	9
Fastest Section Time (Section)	0:10.89 (400m)
Top Speed [km/h] (Section)	67.7 (400m)
Race State	Finished



Race 8: RACECOURSE VILLAGE BENCHMARK 68 Handicap - 1200m



21 June 2023 - 16:03

Track Rating: Good 4, Weather: Fine, Rail Position: +9m Entire Course

osition: +9m Entire

BRISBANE
RACING CLUB

Section Section Times	Overall 1:10.68 [9]	1000m 0:56.12 [10]	800m 0:45.15 [10]	600m 0:33.94 [10]	400m 0:22.66 [11]	200m 0:11.77 [11]						
Average Speed [km/h	(0:14.56)	(0:10.97) 65.9	(0:11.21) 64.3	(0:11.28) 64.1	(0:10.89) 66.2	(0:11.77) 61.2						
Top Speed [km/h]	65.0	67.1	64.7	64.9	67.7	64.6						
Avg. Dist. to Rail [m]		1.3	0.5	0.5	3.2	6.5						
Avg. Stride Freq. [Hz]		2.3	2.3	2.3	2.3	2.2						
Avg. Stride Length [m		8.0	7.8	7.8	7.8	7.6						
0 - Ction Rank 10 - 10 - 10 - 10 - 10 - 10 - 10 - 10	900m	800		700m	64.3 10 600m	500m	64.1 11 400m	300m	66.2 111 200m	100m	9 0m	Average Speed [km
2.5 2.1		8	2.3		7.8		7.8	.3	7.8		7.6	Avg. Stride Length
1000r	n 900n	n 80)0m	700m	600m	500m	400m	300m	200m	100m	0m	

Report Created: Wed 21 June 2023 16:17 GMT+10

[] Ranking at each section and finish

-:--- No data available at this section

NA No data available



Page 11/13



Horse/Jockey Name	Holstein
Final Rank	10
Fastest Section Time (Section)	0:10.86 (1000m)
Top Speed [km/h] (Section)	67.9 (1000m)
Race State	Finished



Race 8: RACECOURSE VILLAGE BENCHMARK 68 Handicap - 1200m



21 June 2023 - 16:03

Track Rating: Good 4, Weather: Fine, Rail Position: +9m Entire Course

BRISBANE RACING CLUB

									Course			
Section	Overall	1000m	800m	600m	400m	200m						
Section Times	1:10.84 [10] (0:14.24)	0:56.60 [9] (0:10.86)	0:45.74 [7] (0:11.32)	0:34.42 [8] (0:11.35)	0:23.07 [9] (0:11.13)	0:11.94 [10] (0:11.94)		'				
verage Speed [km/h]	50.5	66.9	64.4	64.2	65.2	60.3						
Top Speed [km/h]	66.5	67.9	65.5	65.3	66.1	64.2						
vg. Dist. to Rail [m]	6.0	2.9	2.9	2.3	4.0	5.7						
vg. Stride Freq. [Hz]	2.3	2.4	2.4	2.4	2.5	2.4						
vg. Stride Length [m]	6.2	7.5	7.5	7.4	7.3	6.9						
5 - 50.5		7			8	500	9	200	10		10	- 80 - 60 - 40 - 20 - 0
1000m	900m	800	ım	700m	600m	500m	400m	300m	200m	100m	0m	
2.5 2.3 2.3 2.3 2.3 2.3 2.3 2.5 2.3 2.5 2.5 2.5 2.5 2.5 2.5 2.5 2.5 2.5 2.5		7	.5		7.5		7.4		7.3		6.9	- 8 - 6 - 4 - 2
0 1000m	900m	80	0m	700m	600m	500m	400m	300m	200m	100m	0m	

Report Created: Wed 21 June 2023 16:17 GMT+10

[] Ranking at each section and finish

-:--- No data available at this section

NA No data available





Horse/Jockey Name	Goldeel						
Final Rank	11						
Fastest Section Time (Section)	0:11.12 (1000m)						
Top Speed [km/h] (Section)	65.9 (Overall)						
Race State	Finished						



Race 8: RACECOURSE VILLAGE BENCHMARK 68 Handicap -1200m



21 June 2023 - 16:03

Track Rating: Good 4, Weather: Fine, Rail Position: +9m Entire

RACING CLUB

									Course			
Section	Overall	1000m	800m	600m	400m	200m						
Section Times	1:11.40 [11] (0:13.95)	0:57.45 [5] (0:11.12)	0:46.33 [6] (0:11.21)	0:35.12 [7] (0:11.27)	0:23.85 [7] (0:11.34)	0:12.51 [9] (0:12.51)						
verage Speed [km/h]	51.6	65.1	64.2	63.9	63.5	57.5						
Top Speed [km/h]	65.9	65.9	65.3	65.0	64.6	62.8			·			
vg. Dist. to Rail [m]	2.6	1.8	0.4	0.1	0.6	0.3						
/g. Stride Freq. [Hz]	2.4	2.5	2.4	2.4	2.4	2.3						
g. Stride Length [m]	6.1	7.2	7.3	7.3	7.3	7.0						
5 - 5 - 5 - 5 - 5 - 5 - 5 - 5 - 5 - 5 -	000	6		700	7	F00m	7	70000	9	10000	11	- 6
1000m	900m	800)m	700m	600m	500m	400m	300m	200m	100m	0m	
2.5 - 2.4 2 - 1.5 - 6.1 1 - 0.5 -		7	.2		7.3		7.3		7.3		7	
2.5 - 2.4 2 - 1.5 - 6.1 0.5 - 0	900m		10m	700m	600m	500m	400m	300m	200m	100m	0m	-

500m

400m

300m

200m

Report Created: Wed 21 June 2023 16:17 GMT+10

900m

800m

700m

600m

Ranking at each section and finish []

No data available at this section -:----

1000m

No data available NA



0m