

Race 1: WIMMERS PREMIUM SOFT DRINKS QTIS Three-Year-Old BENCHMARK 65 Handicap - 1000m

29 September 2023 - 17:27



Track Rating: Good 4, Weather: Fine, Rail Position: +4m

Section Field	on Times	5				Overall 0:58.48 (0:13.47)	800m 0:45.01 (0:10.96)	600m 0:34.05 (0:11.30)	400m 0:22.75 (0:10.89)	200m 0:11.86 (0:11.86)		Last 600m 0:34.05	
Rank	TAE	B Horse/Jockey	Barrier	Top Speed [km/h]	Fastest Section						Margin		Distance Travelled [m]
1	5	OBEROI PRINCESS	1	67.3	0:10.88	0:58.48 [1]	0:44.93 [2]	0:33.90 [2]	0:22.74 [2]	0:11.86 [1]	0:58.48	0:33.90	
		Samantha Collett		800m	400m	(0:13.55)	(0:11.03)	(0:11.16)	(0:10.88)	(0:11.86)			
2	4	DOYLE	6	68.8	0:10.96	0:58.60 [2]	0:45.13 [1]	0:34.17 [1]	0:22.87 [1]	0:11.89 [2]	0.5L	0:34.17	+2
		Damien Thornton		800m	800m	(0:13.47)	(0:10.96)	(0:11.30)	(0:10.98)	(0:11.89)			
3	6	FROZEN MISS	3	67.3	0:10.99	0:58.74 [3]	0:45.14 [3]	0:34.09 [4]	0:22.76 [3]	0:11.77 [3]	1.3L	0:34.09	+6
		Taylor Marshall		800m	400m	(0:13.60)	(0:11.05)	(0:11.33)	(0:10.99)	(0:11.77)			
4	1	TOP FUN	4	67.6	0:11.02	0:58.93 [4]	0:45.08 [6]	0:34.06 [6]	0:22.79 [5]	0:11.71 [5]	2.3L	0:34.06	+7
		Emily Lang		800m	800m	(0:13.85)	(0:11.02)	(0:11.27)	(0:11.08)	(0:11.71)			
5	8	REVITUP CHARLIE	8	68.6	0:10.96	0:59.08 [5]	0:45.25 [5]	0:34.29 [5]	0:23.10 [4]	0:11.88 [4]	3.1L	0:34.29	+2
		Mark Du Plessis		800m	800m	(0:13.83)	(0:10.96)	(0:11.19)	(0:11.22)	(0:11.88)			
6	7	ONYABIKE CHARLIE	5	67.7	0:10.89	1:00.49 [6]	0:46.74 [4]	0:35.85 [3]	0:24.34 [6]	0:12.82 [6]	11.4L	0:35.85	+8
		Cejay Graham		800m	800m	(0:13.75)	(0:10.89)	(0:11.51)	(0:11.52)	(0:12.82)			

Scratched: Shot Of Whiskey (#2), Heartoni (#3)



[] Ranking at each section and finish .:-.- No data available at this section

No data available

NA





Race 2: 91.1 HOT FM OPEN Handicap - 1000m

29 September 2023 - 18:00



Track Rating: Good 4, Weather: Fine, Rail Position: +4m

Section Field						Overall 0:57.72 (0:12.98)	800m 0:44.74 (0:10.76)	600m 0:33.98 (0:11.28)	400m 0:22.70 (0:11.21)	200m 0:11.49 (0:11.49)		Last 600m 0:33.98	
Rank	TAB	Horse/Jockey	Barrier	Top Speed [km/h]	Fastest Section						Margin		Distance Travelled [m]
1	5	YOU'LL BE MIST	7	70.1	0:10.42	0:57.72 [1]	0:44.09 [7]	0:33.22 [7]	0:21.88 [7]	0:11.46 [3]	0:57.72	0:33.22	
		Luke Tarrant		400m	400m	(0:13.63)	(0:10.87)	(0:11.34)	(0:10.42)	(0:11.46)			
2	8	LIME SODA	6	68.0	0:10.80	0:57.86 [2]	0:44.56 [4]	0:33.57 [5]	0:22.41 [4]	0:11.61 [2]	0.8L	0:33.57	+0
		Ashley Morgan		Overall	400m	(0:13.30)	(0:10.99)	(0:11.16)	(0:10.80)	(0:11.61)			
3	2	KINGSTON'S HERE	3	69.6	0:10.74	0:57.94 [3]	0:44.54 [5]	0:33.80 [4]	0:22.39 [5]	0:11.43 [6]	1.2L	0:33.80	+1
		James Orman		800m	800m	(0:13.40)	(0:10.74)	(0:11.41)	(0:10.96)	(0:11.43)			
4	3	OVIDIUS	4	68.3	0:10.84	0:58.00 [4]	0:44.56 [6]	0:33.70 [6]	0:22.44 [6]	0:11.60 [5]	1.4L	0:33.70	+1
		Montanna Savva		800m	400m	(0:13.44)	(0:10.86)	(0:11.26)	(0:10.84)	(0:11.60)			
5	7	MORT DOYLE	2	70.1	0:10.76	0:58.08 [5]	0:45.10 [1]	0:34.34 [1]	0:23.06 [1]	0:11.85 [1]	1.7L	0:34.34	-1
		Georgina Cartwright		800m	800m	(0:12.98)	(0:10.76)	(0:11.28)	(0:11.21)	(0:11.85)			
6	1	EASY SINGLE	1	69.4	0:10.94	0:58.28 [6]	0:45.20 [2]	0:34.24 [3]	0:22.90 [2]	0:11.96 [4]	2.7L	0:34.24	+0
		Damien Thornton		Overall	400m	(0:13.08)	(0:10.96)	(0:11.34)	(0:10.94)	(0:11.96)			
7	4	KAVAK	8	69.0	0:10.89	0:58.46 [7]	0:45.33 [3]	0:34.44 [2]	0:23.06 [3]	0:11.93 [7]	3.7L	0:34.44	+2
		Bailey Wheeler		800m	800m	(0:13.13)	(0:10.89)	(0:11.38)	(0:11.13)	(0:11.93)			

Scratched: Maximum Output (#6)

Report Created: Fri 29 September 2023 21:27 GMT (Note: Timing is based on position data)

[] Ranking at each section and finish No data available at this section No data available

NA





Race 3: CHAPS MENSWEAR BENCHMARK 62 Handicap - 1000m



29 September 2023 - 18:30

Track Rating: Good 4, Weather: Fine, Rail Position: +4m

Michael Murphy 800m 800m (0:1	58.02 [1] 0:44.19 [6] 0:13.83) (0:10.85) 58.04 [2] 0:44.58 [3] 0:13.46) (0:10.72)	0:33.34 [5] 0:22.44 [5 (0:10.90) (0:10.88) 0:33.86 [2] 0:22.96 [2	(0:11.56)	Travelled [m] 02 0:33.34
Michael Murphy 800m 800m (0:1	0:13.83) (0:10.85) 58.04 [2] 0:44.58 [3]	(0:10.90) (0:10.88) 0:33.86 [2] 0:22.96 [2	(0:11.56)	
	58.04 [2] 0:44.58 [3]	0:33.86 [2] 0:22.96 [2		0.22.96
2 8 EVERLASTING STARS 4 69.1 0:10.72 0:58			2] 0:12.00 [2] 0.1	0.22.06 4
2 CEVERLASTING STARS 4 CONT.):13.46) (0:10.72)	(0-40-00) (0-40-00)		_ 0:33.00 -4
Jai Williams 800m 800m (0:1		(0:10.90) (0:10.96)	(0:12.00)	
3 5 ALERT STATE 2 67.4 0:10.82 0:58	58.24 [3] 0:44.51 [5]	0:33.50 [6] 0:22.66 [6	6] 0:11.84 [3] 1.1	L 0:33.50 -5
Boris Thornton 400m 400m (0:1):13.73) (0:11.01)	(0:10.84) (0:10.82)	(0:11.84)	
4 6 RUSTIC BOOM 3 68.3 0:10.72 0:58	58.28 [4] 0:44.06 [8]	0:33.34 [7] 0:22.56 [7	7] 0:11.74 [5] 1.3	L 0:33.34 -2
Bailey Wheeler 800m 800m (0:1):14.22) (0:10.72)	(0:10.78) (0:10.82)	(0:11.74)	
5 4 GOLLY HUTT 7 67.8 0:10.84 0:58	58.70 [5] 0:44.71 [7]	0:33.74 [8] 0:22.70 [8	3.6 0:11.86 [8]	L 0:33.74 -1
Jaden Lloyd 400m 400m (0:1):13.99) (0:10.97)	(0:11.04) (0:10.84)	(0:11.86)	
6 7 STEEL MY THUNDER 6 69.0 0:10.62 0:58	58.75 [6] 0:45.60 [1]	0:34.98 [1] 0:24.19 [1	1] 0:12.83 [1] 3.8	L 0:34.98 -2
Emily Lang 800m 800m (0:1):13.15) (0:10.62)	(0:10.79) (0:11.36)	(0:12.83)	
7 9 ICY ISEA 1 67.9 0:10.90 0:58	58.88 [7] 0:45.50 [2]	0:34.60 [3] 0:23.43 [4	4] 0:12.21 [6] 4.6	L 0:34.60 -2
Tiffani Brooker Overall 800m (0:1):13.38) (0:10.90)	(0:11.17) (0:11.22)	(0:12.21)	
8 2 THETOYBOY 11 68.3 0:10.77 0:59	59.25 [8] 0:45.66 [4]	0:34.89 [4] 0:23.81 [3	B] 0:12.56 [7] 6.6	L 0:34.89 -1
Justin Huxtable 800m 800m (0:1):13.59) (0:10.77)	(0:11.08) (0:11.25)	(0:12.56)	
9 3 DON'T DOUBT KATIE 10 68.2 0:10.88 0:59	59.42 [9] 0:45.17 [9]	0:34.26 [9] 0:23.38 [9	9] 0:12.29 [9] 7.4	L 0:34.26 +0
Minonette Kennedy 800m 600m (0:1	0:14.25) (0:10.91)	(0:10.88) (0:11.09)	(0:12.29)	

Scratched: Better Than Roses (#11), Romanova (#10)

Report Created: Fri 29 September 2023 21:27 GMT (Note: Timing is based on position data)

[] Ranking at each section and finish .:-..- No data available at this section

NA

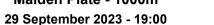
No data available at this





Race 4: CMBM FACILITY SERVICES PTY LTD QTIS Three-Year-Old

Maiden Plate - 1000m





Track Rating: Good 4, Weather: Fine, Rail Position: +4m

Section Field		;				Overall 0:58.46 (0:13.17)	800m 0:45.29 (0:10.90)	600m 0:34.39 (0:11.35)	400m 0:23.04 (0:11.05)	200m 0:11.99 (0:11.99)		Last 600m 0:34.39	
Rank	TAE	Horse/Jockey	Barrier	Top Speed [km/h]	Fastest Section						Margin		Distance Travelled [m]
1	7	KING OF THE JUNGLE	5	68.4	0:10.86	0:58.46 [1]	0:45.18 [2]	0:34.32 [2]	0:22.96 [3]	0:11.95 [2]	0:58.46	0:34.32	
		Jaden Lloyd		800m	800m	(0:13.28)	(0:10.86)	(0:11.36)	(0:11.01)	(0:11.95)			
2	13	HEAVENLY CHOICES	8	67.0	0:10.89	0:58.54 [2]	0:44.77 [10]	0:33.88 [10]	0:22.62 [9]	0:11.62 [7]	0.3L	0:33.88	+2
		Samantha Collett		800m	800m	(0:13.77)	(0:10.89)	(0:11.26)	(0:11.00)	(0:11.62)			
3	9	ALLUMEUR	1	68.2	0:10.93	0:58.63 [3]	0:45.21 [5]	0:34.28 [4]	0:22.93 [6]	0:11.82 [5]	0.7L	0:34.28	+3
		Blake Spriggs		Overall	800m	(0:13.42)	(0:10.93)	(0:11.35)	(0:11.11)	(0:11.82)			
4	8	SOBUTE	18	67.6	0:10.90	0:58.68 [4]	0:44.65 [13]	0:33.45 [13]	0:22.22 [13]	0:11.32 [12]	0.9L	0:33.45	-1
		James Orman		Overall	400m	(0:14.03)	(0:11.20)	(0:11.23)	(0:10.90)	(0:11.32)			
5	6	I'LLTELLYOUWHEN	7	68.6	0:10.90	0:58.76 [5]	0:45.59 [1]	0:34.69 [1]	0:23.34 [1]	0:12.29 [1]	1.3L	0:34.69	+2
		Mark Du Plessis		800m	800m	(0:13.17)	(0:10.90)	(0:11.35)	(0:11.05)	(0:12.29)			
6	12	GUCHI DIVA	6	68.0	0:11.04	0:58.85 [6]	0:45.53 [3]	0:34.49 [5]	0:23.22 [4]	0:12.07 [3]	1.7L	0:34.49	+7
		Kirk Matheson		800m	800m	(0:13.32)	(0:11.04)	(0:11.27)	(0:11.15)	(0:12.07)			
7	1	BECAMO	13	69.5	0:11.03	0:58.97 [7]	0:45.50 [6]	0:34.42 [8]	0:23.15 [8]	0:12.12 [6]	2.2L	0:34.42	+9
		Matthew Powell		Overall	400m	(0:13.47)	(0:11.08)	(0:11.27)	(0:11.03)	(0:12.12)			
8	14	HOLY CROWN	21	67.4	0:10.96	0:59.23 [8]	0:45.31 [12]	0:34.35 [12]	0:23.27 [11]	0:12.17 [9]	3.7L	0:34.35	+2
		Anthony Allen		800m	800m	(0:13.92)	(0:10.96)	(0:11.08)	(0:11.10)	(0:12.17)			
9	10	BRIGHT BLONDE	10	68.7	0:10.94	0:59.30 [9]	0:45.92 [4]	0:34.98 [3]	0:23.84 [2]	0:12.50 [4]	4L	0:34.98	+4
		Tiffani Brooker		Overall	800m	(0:13.38)	(0:10.94)	(0:11.14)	(0:11.34)	(0:12.50)			
10	20	BOOM BOOM BELLA	2	67.8	0:10.83	0:59.38 [10]	0:45.82 [7]	0:34.99 [6]	0:23.70 [5]	0:12.35 [8]	4.3L	0:34.99	+3
		Ben Thompson		800m	800m	(0:13.56)	(0:10.83)	(0:11.29)	(0:11.35)	(0:12.35)			

Scratched: Revitup Charlie (#19), Bonded Affair (#3), Better Be Brief (#2), Drang A Tang (#5), Miss Sha Blue (#15), The Last Flash (#16), Onyabike Charlie (#21), Chaboom (#4), Little Show (#18)

Report Created: Fri 29 September 2023 21:27 GMT (Note: Timing is based on position data)

[] Ranking at each section and finish No data available at this section

NA No data available SCN Saddle cloth number

DNF Did not finish DNT Did not track





Race 4: CMBM FACILITY SERVICES PTY LTD QTIS Three-Year-Old

Maiden Plate - 1000m 29 September 2023 - 19:00



Track Rating: Good 4, Weather: Fine, Rail Position: +4m

Section Field		5				Overall 0:58.46 (0:13.17)	800m 0:45.29 (0:10.90)	600m 0:34.39 (0:11.35)	400m 0:23.04 (0:11.05)	200m 0:11.99 (0:11.99)		Last 600m 0:34.39	
Rank	TAB	Horse/Jockey	Barrier	Top Speed [km/h]	Fastest Section						Margin		Distance Travelled [m]
11	22	BOOGA RAY	3	67.3	0:10.93	0:59.42 [11]	0:45.54 [11]	0:34.61 [11]	0:23.34 [12]	0:11.87 [13]	4.5L	0:34.61	-3
		Damien Thornton		800m	800m	(0:13.88)	(0:10.93)	(0:11.27)	(0:11.47)	(0:11.87)			
12	17	PHARMA BOOM	9	68.8	0:10.89	0:59.45 [12]	0:45.85 [8]	0:34.96 [7]	0:23.66 [7]	0:12.28 [10]	4.6L	0:34.96	+4
		Taylor Marshall		800m	800m	(0:13.60)	(0:10.89)	(0:11.30)	(0:11.38)	(0:12.28)			
13	11	CERARED	12	66.8	0:10.96	0:59.63 [13]	0:45.94 [9]	0:34.98 [9]	0:23.69 [10]	0:12.41 [11]	5.6L	0:34.98	+4
		Cejay Graham		Overall	800m	(0:13.69)	(0:10.96)	(0:11.29)	(0:11.28)	(0:12.41)			

Scratched: Revitup Charlie (#19), Bonded Affair (#3), Better Be Brief (#2), Drang A Tang (#5), Miss Sha Blue (#15), The Last Flash (#16), Onyabike Charlie (#21), Chaboom (#4), Little Show (#18)

Report Created: Fri 29 September 2023 21:27 GMT (Note: Timing is based on position data)

[] Ranking at each section and finish .:-..- No data available at this section





Race 5: COASTLINE BMW BENCHMARK 62 Handicap - 1600m



29 September 2023 - 19:30

Track Rating: Good 4, Weather: Fine, Rail Position: +4m

Section Field		5				Overall 1:37.86 (0:13.73)	1400m 1:24.13 (0:11.63)	1200m 1:12.50 (0:12.18)	1000m 1:00.32 (0:12.67)	800m 0:47.65 (0:12.48)	600m 0:35.17 (0:11.82)	400m 0:23.35 (0:11.45)	Last 600m 0:35.17	
Rank	TAB	3 Horse/Jockey	Barrier	Top Speed [km/h]	Fastest Section									Distance Travelled [m]
1	10	DECEMBER DIAMOND	2	65.2	0:11.25	1:37.86 [1]	1:23.91 [4]	1:11.94 [5]	0:59.89 [4]	0:47.28 [4]	0:34.84 [4]	0:23.12 [3]	0:34.84	
		Jaden Lloyd		400m	400m	(0:13.95)	(0:11.97)	(0:12.05)	(0:12.61)	(0:12.44)	(0:11.72)	(0:11.25)		
2	13	THE LOVE ROCKET	9	65.7	0:11.11	1:37.88 [2]	1:23.51 [9]	1:11.31 [9]	0:59.25 [9]	0:46.56 [9]	0:34.38 [8]	0:22.68 [7]	0:34.38	-4
		Ben Thompson		400m	400m	(0:14.37)	(0:12.20)	(0:12.06)	(0:12.69)	(0:12.18)	(0:11.70)	(0:11.11)		
3	1	MIDNIGHT RAMBLER	4	64.7	0:11.22	1:37.96 [3]	1:24.23 [1]	1:12.33 [2]	1:00.13 [3]	0:47.46 [3]	0:35.03 [3]	0:23.22 [4]	0:35.03	-5
		Jai Williams		400m	400m	(0:13.73)	(0:11.90)	(0:12.20)	(0:12.67)	(0:12.43)	(0:11.81)	(0:11.22)		
4	6	NORTHERN PRIDE	5	65.2	0:11.21	1:38.00 [4]	1:23.77 [7]	1:11.80 [6]	0:59.70 [6]	0:47.00 [6]	0:34.76 [6]	0:23.09 [5]	0:34.76	-3
		James Orman		400m	400m	(0:14.23)	(0:11.97)	(0:12.10)	(0:12.70)	(0:12.24)	(0:11.67)	(0:11.21)		
5	11	WICKED'N' LOVIN'IT	15	64.4	0:11.45	1:38.03 [5]	1:24.28 [2]	1:12.67 [1]	1:00.49 [1]	0:47.82 [1]	0:35.34 [1]	0:23.52 [1]	0:35.34	-5
		Samantha Collett		Overall	400m	(0:13.75)	(0:11.61)	(0:12.18)	(0:12.67)	(0:12.48)	(0:11.82)	(0:11.45)		
6	4	SOARHI	6	64.8	0:11.39	1:38.13 [6]	1:24.30 [3]	1:12.40 [3]	1:00.33 [2]	0:47.72 [2]	0:35.27 [2]	0:23.52 [2]	0:35.27	-1
		Justin Huxtable		400m	400m	(0:13.83)	(0:11.90)	(0:12.07)	(0:12.61)	(0:12.45)	(0:11.75)	(0:11.39)		
7	16	TONI TOO	10	65.6	0:11.18	1:38.52 [7]	1:23.93 [11]	1:11.62 [12]	0:59.58 [12]	0:46.79 [12]	0:34.62 [12]	0:23.15 [9]	0:34.62	-5
		Cejay Graham		400m	400m	(0:14.59)	(0:12.31)	(0:12.04)	(0:12.79)	(0:12.17)	(0:11.47)	(0:11.18)		
8	14	LEAN IN	8	65.4	0:11.21	1:38.76 [8]	1:24.55 [6]	1:12.37 [7]	1:00.30 [7]	0:47.70 [7]	0:35.29 [7]	0:23.40 [8]	0:35.29	+1
		Emily Lang		400m	400m	(0:14.21)	(0:12.18)	(0:12.07)	(0:12.60)	(0:12.41)	(0:11.89)	(0:11.21)		
9	8	MOOLOOLABA	1	63.9	0:11.55	1:38.95 [9]	1:24.99 [5]	1:13.03 [4]	1:00.93 [5]	0:48.29 [5]	0:35.86 [5]	0:24.01 [6]	0:35.86	-5
		Mark Du Plessis		400m	400m	(0:13.96)	(0:11.96)	(0:12.10)	(0:12.64)	(0:12.43)	(0:11.85)	(0:11.55)		
10	3	ENDLESS MYSTERY	16	64.5	0:11.37	1:39.09 [10]	1:24.43 [12]	1:12.26 [11]	1:00.21 [11]	0:47.56 [11]	0:35.26 [11]	0:23.70 [10]	0:35.26	+0
		Luke Tarrant		400m	400m	(0:14.66)	(0:12.17)	(0:12.05)	(0:12.65)	(0:12.30)	(0:11.56)	(0:11.37)		

Scratched: Boom Gate (#9), Hard Offer (#15), Star Chance (#12), Canny Be Better (#7)

Report Created: Fri 29 September 2023 21:27 GMT (Note: Timing is based on position data)

[] Ranking at each section and finish .:-..- No data available at this section

NA No data available





Race 5: COASTLINE BMW BENCHMARK 62 Handicap - 1600m



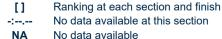
29 September 2023 - 19:30

Track Rating: Good 4, Weather: Fine, Rail Position: +4m

Section Field		5				Overall 1:37.86 (0:13.73)	1400m 1:24.13 (0:11.63)	1200m 1:12.50 (0:12.18)	1000m 1:00.32 (0:12.67)	800m 0:47.65 (0:12.48)	600m 0:35.17 (0:11.82)	400m 0:23.35 (0:11.45)	Last 600m 0:35.17	
Rank	TAB	B Horse/Jockey	Barrier	Top Speed [km/h]	Fastest Section									Distance Travelled [m]
11	5	GRAND SHANGHAI	12	62.8	0:11.57	1:39.13 [11]	1:24.80 [8]	1:12.59 [8]	1:00.60 [8]	0:47.96 [8]	0:35.36 [10]	0:23.46 [12]	0:35.36	+1
		Sean Cormack		400m	400m	(0:14.33)	(0:12.21)	(0:11.99)	(0:12.64)	(0:12.60)	(0:11.90)	(0:11.57)		
12	2	BUON ACQUISTO	13	64.1	0:11.66	1:39.93 [12]	1:25.53 [10]	1:13.21 [10]	1:01.16 [10]	0:48.54 [10]	0:36.18 [9]	0:24.32 [11]	0:36.18	+5
		Damien Thornton		400m	400m	(0:14.40)	(0:12.32)	(0:12.05)	(0:12.62)	(0:12.36)	(0:11.86)	(0:11.66)		

Scratched: Boom Gate (#9), Hard Offer (#15), Star Chance (#12), Canny Be Better (#7)









Race 5: COASTLINE BMW BENCHMARK 62 Handicap - 1600m



29 September 2023 - 19:30

Track Rating: Good 4, Weather: Fine, Rail Position: +4m

 Section
 200m
 Last 600m

 Field Times
 0:11.90 (0:11.90)
 0:35.17

						(0.11.30)			
Rank	TAB	B Horse/Jockey	Barrier	Top Speed [km/h]	Fastest Section		Margin		Distan Travelled
1	10	DECEMBER DIAMOND	2	65.2	0:11.25	0:11.87 [3]	1:37.86	0:34.84	
		Jaden Lloyd		400m	400m	(0:11.87)			
2	13	THE LOVE ROCKET	9	65.7	0:11.11	0:11.57 [6]	0.1L	0:34.38	-4
		Ben Thompson		400m	400m	(0:11.57)			
3	1	MIDNIGHT RAMBLER	4	64.7	0:11.22	0:12.00 [1]	0.4L	0:35.03	-5
		Jai Williams		400m	400m	(0:12.00)			
4	6	NORTHERN PRIDE	5	65.2	0:11.21	0:11.88 [5]	0.6L	0:34.76	-3
		James Orman		400m	400m	(0:11.88)			
5	11	WICKED'N' LOVIN'IT	15	64.4	0:11.45	0:12.07 [2]	0.7L	0:35.34	-5
		Samantha Collett		Overall	400m	(0:12.07)			
6	4	SOARHI	6	64.8	0:11.39	0:12.13 [4]	1.2L	0:35.27	-1
		Justin Huxtable		400m	400m	(0:12.13)			
7	16	TONI TOO	10	65.6	0:11.18	0:11.97 [8]	3.5L	0:34.62	-5
		Cejay Graham		400m	400m	(0:11.97)			
8	14	LEAN IN	8	65.4	0:11.21	0:12.19 [9]	4.8L	0:35.29	+1
		Emily Lang		400m	400m	(0:12.19)			
9	8	MOOLOOLABA	1	63.9	0:11.55	0:12.46 [7]	5.8L	0:35.86	-5
		Mark Du Plessis		400m	400m	(0:12.46)			
10	3	ENDLESS MYSTERY	16	64.5	0:11.37	0:12.33 [10]	6.6L	0:35.26	+0
		Luke Tarrant		400m	400m	(0:12.33)			

Scratched: Boom Gate (#9), Hard Offer (#15), Star Chance (#12), Canny Be Better (#7)

Report Created: Fri 29 September 2023 21:27 GMT (Note: Timing is based on position data)

[] Ranking at each section and finish .:-..- No data available at this section

NA No data available

SCN Saddle cloth number
DNF Did not finish
DNT Did not track



Page 8/17



Damien Thornton

Sunshine Coast QLD Professional

Race 5: COASTLINE BMW BENCHMARK 62 Handicap - 1600m



29 September 2023 - 19:30

Track Rating: Good 4, Weather: Fine, Rail Position: +4m

S	ectio	n					200m		La	ast 600m	
Fi	ield T	imes	•				0:11.90 (0:11.90)		(0:35.17	
R	ank	TAB	B Horse/Jockey	Barrier	Top Speed [km/h]	Fastest Section		Margin			Distance Travelled [m]
	11	5	GRAND SHANGHAI	12	62.8	0:11.57	0:11.89 [11]	6.8L		0:35.36	+1
			Sean Cormack		400m	400m	(0:11.89)				
	12	2	BUON ACQUISTO	13	64.1	0:11.66	0:12.66 [12]	11.3L		0:36.18	+5

Scratched: Boom Gate (#9), Hard Offer (#15), Star Chance (#12), Canny Be Better (#7)

400m

400m

Report Created: Fri 29 September 2023 21:27 GMT (Note: Timing is based on position data)

[] Ranking at each section and finish:---- No data available at this sectionNo data available

SCN Saddle cloth number
DNF Did not finish
DNT Did not track

(0:12.66)





Race 6: TAB 100'S & 1000'S Class 1 Plate - 1000m





Track Rating: Good 4, Weather: Fine, Rail Position: +4m

Section Field						Overall 0:58.30 (0:13.22)	800m 0:45.08 (0:10.71)	600m 0:34.37 (0:11.27)	400m 0:23.10 (0:11.25)	200m 0:11.85 (0:11.85)		Last 600m 0:34.37	
Rank	TAB	Horse/Jockey	Barrier	Top Speed [km/h]	Fastest Section						Margin		Distance Travelled [m]
1	4	THELWELL	15	69.0	0:10.91	0:58.30 [1]	0:44.93 [6]	0:34.02 [8]	0:22.74 [9]	0:11.82 [3]	0:58.30	0:34.02	
		Justin Stanley		800m	800m	(0:13.37)	(0:10.91)	(0:11.28)	(0:10.92)	(0:11.82)			
2	5	TRIBECA STAR	13	69.7	0:10.70	0:58.34 [2]	0:44.81 [10]	0:34.11 [7]	0:22.94 [7]	0:11.88 [2]	0.2L	0:34.11	-2
		Ben Thompson		800m	800m	(0:13.53)	(0:10.70)	(0:11.17)	(0:11.06)	(0:11.88)			
3	7	HEROIC MISS	19	69.0	0:10.75	0:58.48 [3]	0:44.74 [12]	0:33.99 [11]	0:22.80 [11]	0:11.70 [9]	1L	0:33.99	-4
		Justin Huxtable		800m	800m	(0:13.74)	(0:10.75)	(0:11.19)	(0:11.10)	(0:11.70)			
4	1	HURTS SO GOOD	14	68.6	0:10.79	0:58.58 [4]	0:44.81 [13]	0:34.02 [13]	0:22.86 [12]	0:11.80 [10]	1.5L	0:34.02	-4
		Damien Thornton		800m	800m	(0:13.77)	(0:10.79)	(0:11.16)	(0:11.06)	(0:11.80)			
5	15	HEARTONI	7	69.9	0:10.74	0:58.66 [5]	0:45.41 [5]	0:34.67 [3]	0:23.43 [2]	0:12.11 [5]	1.9L	0:34.67	-5
		Bailey Wheeler		800m	800m	(0:13.25)	(0:10.74)	(0:11.24)	(0:11.32)	(0:12.11)			
5	2	SIR CARTER	17	69.0	0:10.76	0:58.66 [5]	0:45.44 [1]	0:34.68 [2]	0:23.46 [1]	0:12.21 [1]	1.9L	0:34.68	-4
		Mark Du Plessis		Overall	800m	(0:13.22)	(0:10.76)	(0:11.22)	(0:11.25)	(0:12.21)			
7	23	OUR DRUMMER	18	68.4	0:10.80	0:58.74 [7]	0:44.87 [14]	0:34.07 [14]	0:22.98 [13]	0:11.92 [11]	2.2L	0:34.07	-1
		Sean Cormack		800m	800m	(0:13.87)	(0:10.80)	(0:11.09)	(0:11.06)	(0:11.92)			
8	9	OCEAN ENDEAVOUR	1	70.3	0:10.64	0:58.81 [8]	0:45.30 [9]	0:34.66 [6]	0:23.45 [5]	0:12.29 [4]	2.5L	0:34.66	-8
		Jaden Lloyd		Overall	800m	(0:13.51)	(0:10.64)	(0:11.21)	(0:11.16)	(0:12.29)			
9	10	ROMANOVA	12	69.0	0:10.78	0:59.15 [9]	0:45.93 [3]	0:35.15 [4]	0:23.87 [4]	0:12.43 [7]	4.3L	0:35.15	-2
		Boris Thornton		Overall	800m	(0:13.22)	(0:10.78)	(0:11.28)	(0:11.44)	(0:12.43)			
10	13	BORRELLI	3	70.0	0:10.70	0:59.22 [10]	0:45.99 [4]	0:35.29 [1]	0:23.97 [3]	0:12.59 [6]	4.6L	0:35.29	-11
		James Orman		Overall	800m	(0:13.23)	(0:10.70)	(0:11.32)	(0:11.38)	(0:12.59)			

Scratched: Wish I Had (#21), Everlasting Stars (#18), Icy Isea (#8), Thankful Heart (#3), Action King (#12), Fastheartbeat (#14), Noble Style (#16), Tantrums (#24), Rustic Boom (#17), Foggy Dew (#20)

Report Created: Fri 29 September 2023 21:27 GMT (Note: Timing is based on position data)

[] Ranking at each section and finish No data available at this section

NA No data available SCN Saddle cloth number DNF Did not finish Did not track

DNT



Page 10/17



Race 6: TAB 100'S & 1000'S Class 1 Plate - 1000m



29 September 2023 - 20:02

Track Rating: Good 4, Weather: Fine, Rail Position: +4m

Section Field						Overall 0:58.30 (0:13.22)	800m 0:45.08 (0:10.71)	600m 0:34.37 (0:11.27)	400m 0:23.10 (0:11.25)	200m 0:11.85 (0:11.85)		Last 600m 0:34.37	
Rank	TAB	Horse/Jockey	Barrier	Top Speed [km/h]	Fastest Section						Margin		Distance Travelled [m]
11	6	BOLD AND SMOOTH	21	69.2	0:11.06	0:59.28 [11]	0:45.79 [8]	0:34.73 [12]	0:23.44 [14]	0:12.28 [14]	4.8L	0:34.73	+2
		Taylor Marshall		800m	800m	(0:13.49)	(0:11.06)	(0:11.29)	(0:11.16)	(0:12.28)			
12	22	ANNAKURI	20	68.9	0:10.88	0:59.40 [12]	0:46.18 [2]	0:35.30 [5]	0:24.03 [6]	0:12.68 [8]	5.3L	0:35.30	+1
		Jai Williams		Overall	800m	(0:13.22)	(0:10.88)	(0:11.27)	(0:11.35)	(0:12.68)			
13	11	VERGE	2	69.8	0:10.76	0:59.46 [13]	0:45.91 [11]	0:35.15 [10]	0:23.91 [8]	0:12.47 [13]	5.5L	0:35.15	-4
		Emily Lang		800m	800m	(0:13.55)	(0:10.76)	(0:11.24)	(0:11.44)	(0:12.47)			
14	19	COODARADY	10	70.4	0:10.85	0:59.71 [14]	0:46.26 [7]	0:35.41 [9]	0:24.10 [10]	0:12.80 [12]	6.8L	0:35.41	+0
		Luke Tarrant		Overall	800m	(0:13.45)	(0:10.85)	(0:11.31)	(0:11.30)	(0:12.80)			

Scratched: Wish I Had (#21), Everlasting Stars (#18), Icy Isea (#8), Thankful Heart (#3), Action King (#12), Fastheartbeat (#14), Noble Style (#16), Tantrums (#24), Rustic Boom (#17), Foggy Dew (#20)

Report Created: Fri 29 September 2023 21:27 GMT (Note: Timing is based on position data)

[] Ranking at each section and finish .:-.- No data available at this section

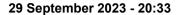
No data available

NA





Race 7: CREATIVE STONE Class 1 Handicap - 1400m





Track Rating: Good 4, Weather: Fine, Rail Position: +4m

						•							
Sectio Field 1		5				Overall 1:24.84 (0:13.53)	1200m 1:11.31 (0:10.76)	1000m 1:00.55 (0:11.73)	800m 0:48.82 (0:12.51)	600m 0:36.31 (0:12.31)	400m 0:24.00 (0:11.61)	Last 600m 0:36.31	
Rank	TAB	B Horse/Jockey	Barrier	Top Speed [km/h]	Fastest Section								Distance Travelled [m]
1	2	GOLDEELUCK	7	67.1	0:11.06	1:24.84 [1]	1:10.90 [8]	0:59.84 [8]	0:48.16 [7]	0:35.75 [8]	0:23.45 [7]	0:35.75	
		Emily Lang		1200m	1200m	(0:13.94)	(0:11.06)	(0:11.68)	(0:12.41)	(0:12.30)	(0:11.41)		
2	7	RIDEAU	10	68.1	0:10.75	1:24.84 [2]	1:11.19 [6]	1:00.44 [3]	0:48.74 [2]	0:36.26 [2]	0:24.00 [1]	0:36.26	-5
		Justin Huxtable		1200m	1200m	(0:13.65)	(0:10.75)	(0:11.70)	(0:12.48)	(0:12.26)	(0:11.61)		
3	5	MILIARENSE	2	66.6	0:11.04	1:24.95 [3]	1:11.33 [3]	1:00.29 [5]	0:48.52 [5]	0:36.09 [5]	0:23.80 [5]	0:36.09	-3
		Samantha Collett		1200m	1200m	(0:13.62)	(0:11.04)	(0:11.77)	(0:12.43)	(0:12.29)	(0:11.54)		
4	10	KWIK AZ HELL	6	68.9	0:10.65	1:25.11 [4]	1:11.46 [5]	1:00.81 [2]	0:48.98 [3]	0:36.46 [3]	0:24.13 [3]	0:36.46	-2
		Bailey Wheeler		1200m	1200m	(0:13.65)	(0:10.65)	(0:11.83)	(0:12.52)	(0:12.33)	(0:11.62)		
5	8	ECHO HUNTER	11	65.4	0:11.18	1:25.17 [5]	1:10.84 [12]	0:59.66 [11]	0:48.01 [10]	0:35.62 [11]	0:23.47 [12]	0:35.62	+2
		Jaden Lloyd		1200m	1200m	(0:14.33)	(0:11.18)	(0:11.65)	(0:12.39)	(0:12.15)	(0:11.41)		
6	13	MOTTRAM	13	65.5	0:11.32	1:25.59 [6]	1:11.34 [11]	1:00.02 [12]	0:48.38 [11]	0:35.99 [12]	0:24.10 [9]	0:35.99	+6
		Taylor Marshall		1200m	1200m	(0:14.25)	(0:11.32)	(0:11.64)	(0:12.39)	(0:11.89)	(0:11.86)		
7	3	NEOCLASSICISM	12	67.9	0:10.76	1:25.66 [7]	1:12.13 [1]	1:01.37 [1]	0:49.64 [1]	0:37.13 [1]	0:24.69 [2]	0:37.13	+4
		James Orman		1200m	1200m	(0:13.53)	(0:10.76)	(0:11.73)	(0:12.51)	(0:12.44)	(0:11.85)		
8	1	CAPTAIN HOOK	3	68.2	0:10.97	1:25.78 [8]	1:12.17 [2]	1:01.20 [4]	0:49.45 [4]	0:36.98 [4]	0:24.64 [4]	0:36.98	+4
		Les Tilley		1200m	1200m	(0:13.61)	(0:10.97)	(0:11.75)	(0:12.47)	(0:12.34)	(0:11.86)		
9	6	RALLY	5	66.1	0:11.11	1:26.03 [9]	1:12.30 [7]	1:01.19 [7]	0:49.29 [8]	0:36.98 [7]	0:24.82 [6]	0:36.98	+6
		Kirk Matheson		1200m	1200m	(0:13.73)	(0:11.11)	(0:11.90)	(0:12.31)	(0:12.16)	(0:11.94)		
10	4	ASTERN VILLA	8	67.4	0:11.06	1:26.11 [10]	1:12.49 [4]	1:01.43 [6]	0:49.54 [6]	0:37.08 [6]	0:24.67 [8]	0:37.08	+2
		Luke Tarrant		1200m	1200m	(0:13.62)	(0:11.06)	(0:11.89)	(0:12.46)	(0:12.41)	(0:11.71)		

Scratched: Granny's Reward (#9)

Report Created: Fri 29 September 2023 21:27 GMT (Note: Timing is based on position data)

[] Ranking at each section and finish No data available at this section

No data available NA

SCN Saddle cloth number DNF Did not finish Did not track

DNT

Page 12/17



Race 7: CREATIVE STONE Class 1 Handicap - 1400m



29 September 2023 - 20:33

Track Rating: Good 4, Weather: Fine, Rail Position: +4m

Section Field		5				Overall 1:24.84 (0:13.53)	1200m 1:11.31 (0:10.76)	1000m 1:00.55 (0:11.73)	800m 0:48.82 (0:12.51)	600m 0:36.31 (0:12.31)	400m 0:24.00 (0:11.61)	Last 600m 0:36.31	
Rank	TAE	B Horse/Jockey	Barrier	Top Speed [km/h]	Fastest Section								Distance Travelled [m]
11	11	DAULAT MACHTIGNAGA	1	65.1	0:11.26	1:26.38 [11]	1:12.37 [9]	1:01.11 [9]	0:49.33 [9]	0:37.08 [9]	0:24.76 [11]	0:37.08	-1
		Jai Williams		1200m	1200m	(0:14.01)	(0:11.26)	(0:11.78)	(0:12.25)	(0:12.32)	(0:11.91)		
12	12	MASTER DRUMER	4	64.7	0:11.40	1:26.99 [12]	1:12.91 [10]	1:01.51 [10]	0:49.77 [12]	0:37.56 [10]	0:25.39 [10]	0:37.56	+0
		Adam Sewell		1200m	1200m	(0:14.08)	(0:11.40)	(0:11.74)	(0:12.21)	(0:12.17)	(0:12.07)		

Scratched: Granny's Reward (#9)

Report Created: Fri 29 September 2023 21:27 GMT (Note: Timing is based on position data)

[] Ranking at each section and finish:---- No data available at this sectionNo data available





Race 7: CREATIVE STONE Class 1 Handicap - 1400m



29 September 2023 - 20:33

Track Rating: Good 4, Weather: Fine, Rail Position: +4m

 Section
 200m
 Last 600m

 Field Times
 0:12.39 (0:12.39)
 0:36.31

						(01.12.00)			
Rank	TAB	Horse/Jockey	Barrier	Top Speed [km/h]	Fastest Section		Margin		Distance Travelled [m
1	2	GOLDEELUCK	7	67.1	0:11.06	0:12.04 [4]	1:24.84	0:35.75	
		Emily Lang		1200m	1200m	(0:12.04)			
2	7	RIDEAU	10	68.1	0:10.75	0:12.39 [1]	0.1L	0:36.26	-5
		Justin Huxtable		1200m	1200m	(0:12.39)			
3	5	MILIARENSE	2	66.6	0:11.04	0:12.26 [3]	0.6L	0:36.09	-3
		Samantha Collett		1200m	1200m	(0:12.26)			
4	10	KWIK AZ HELL	6	68.9	0:10.65	0:12.51 [2]	1.4L	0:36.46	-2
		Bailey Wheeler		1200m	1200m	(0:12.51)			
5	8	ECHO HUNTER	11	65.4	0:11.18	0:12.06 [7]	1.7L	0:35.62	+2
		Jaden Lloyd		1200m	1200m	(0:12.06)			
6	13	MOTTRAM	13	65.5	0:11.32	0:12.24 [10]	4L	0:35.99	+6
		Taylor Marshall		1200m	1200m	(0:12.24)			
7	3	NEOCLASSICISM	12	67.9	0:10.76	0:12.84 [5]	4.3L	0:37.13	+4
		James Orman		1200m	1200m	(0:12.84)			
8	1	CAPTAIN HOOK	3	68.2	0:10.97	0:12.78 [6]	4.8L	0:36.98	+4
		Les Tilley		1200m	1200m	(0:12.78)			
9	6	RALLY	5	66.1	0:11.11	0:12.88 [9]	6.1L	0:36.98	+6
		Kirk Matheson		1200m	1200m	(0:12.88)			
10	4	ASTERN VILLA	8	67.4	0:11.06	0:12.96 [8]	6.5L	0:37.08	+2
		Luke Tarrant		1200m	1200m	(0:12.96)			

Scratched: Granny's Reward (#9)

Report Created: Fri 29 September 2023 21:27 GMT (Note: Timing is based on position data)

[] Ranking at each section and finish .:-.-- No data available at this section

NA No data available

SCN Saddle cloth number
DNF Did not finish
DNT Did not track



Page 14/17



Race 7: CREATIVE STONE Class 1 Handicap - 1400m



29 September 2023 - 20:33

Track Rating: Good 4, Weather: Fine, Rail Position: +4m

 Section
 200m
 Last 600m

 Field Times
 0:12.39 (0:12.39)
 0:36.31

						` '			
Rank	TAB	Horse/Jockey	Barrier	Top Speed [km/h]	Fastest Section		Margin		Distance Travelled [m]
11	11	DAULAT MACHTIGNAGA	1	65.1	0:11.26	0:12.85 [11]	8L	0:37.08	-1
		Jai Williams		1200m	1200m	(0:12.85)			
12	12	MASTER DRUMER	4	64.7	0:11.40	0:13.32 [12]	11.5L	0:37.56	+0
		Adam Sewell		1200m	1200m	(0:13.32)			

Scratched: Granny's Reward (#9)

Report Created: Fri 29 September 2023 21:27 GMT (Note: Timing is based on position data)

[] Ranking at each section and finish:---- No data available at this sectionNo data available





Race 8: HIGGINS COATINGS PTY LTD QTIS Three-Year-Old Maiden Plate - 1400m



29 September 2023 - 21:00

Track Rating: Good 4, Weather: Fine, Rail Position: +4m

Section Field		5				Overall 1:25.07 (0:13.86)	1200m 1:11.21 (0:11.13)	1000m 1:00.08 (0:11.99)	800m 0:48.09 (0:12.14)	600m 0:35.95 (0:11.83)	400m 0:24.12 (0:11.72)	Last 600m 0:35.95	
Rank	TAE	B Horse/Jockey	Barrier	Top Speed [km/h]	Fastest Section								Distance Travelled [m]
1	1	ENCUBIERTO	2	64.8	0:11.30	1:25.07 [1]	1:11.21 [1]	0:59.91 [2]	0:47.91 [2]	0:35.73 [3]	0:23.88 [3]	0:35.73	
		Matthew Powell		1200m	1200m	(0:13.86)	(0:11.30)	(0:12.00)	(0:12.18)	(0:11.85)	(0:11.60)		
2	4	DIBBA DOBBA	3	64.3	0:11.50	1:25.22 [2]	1:11.21 [4]	0:59.71 [5]	0:48.01 [3]	0:35.91 [2]	0:24.17 [2]	0:35.91	+0
		Jaden Lloyd		Overall	1200m	(0:14.01)	(0:11.50)	(0:11.70)	(0:12.10)	(0:11.74)	(0:11.62)		
3	9	ROYLYN LASS	10	63.3	0:11.54	1:25.99 [3]	1:11.65 [8]	1:00.11 [8]	0:48.17 [8]	0:35.91 [8]	0:23.95 [8]	0:35.91	+7
		Damien Thornton		1200m	1200m	(0:14.34)	(0:11.54)	(0:11.94)	(0:12.26)	(0:11.96)	(0:11.73)		
4	7	JUST A HERO	5	64.7	0:11.44	1:26.28 [4]	1:12.02 [7]	1:00.58 [7]	0:48.49 [7]	0:36.25 [7]	0:24.34 [7]	0:36.25	+3
		Emily Lang		1200m	1200m	(0:14.26)	(0:11.44)	(0:12.09)	(0:12.24)	(0:11.91)	(0:11.93)		
5	8	NIC'S DREAM	1	66.0	0:11.37	1:26.39 [5]	1:12.27 [5]	1:00.90 [4]	0:48.86 [5]	0:36.59 [5]	0:24.68 [5]	0:36.59	-1
		Luke Tarrant		Overall	1200m	(0:14.12)	(0:11.37)	(0:12.04)	(0:12.27)	(0:11.91)	(0:11.85)		
6	5	DOONA	7	65.4	0:11.11	1:26.45 [6]	1:12.57 [2]	1:01.46 [1]	0:49.47 [1]	0:37.33 [1]	0:25.50 [1]	0:37.33	+0
		Samantha Collett		1200m	1200m	(0:13.88)	(0:11.11)	(0:11.99)	(0:12.14)	(0:11.83)	(0:12.15)		
7	6	IMPENDING ROSE	6	64.9	0:11.33	1:26.84 [7]	1:12.91 [3]	1:01.58 [3]	0:49.55 [4]	0:37.39 [4]	0:25.34 [4]	0:37.39	+6
		Georgina Cartwright		1200m	1200m	(0:13.93)	(0:11.33)	(0:12.03)	(0:12.16)	(0:12.05)	(0:12.08)		
8	10	ZONTO WILBERFORCE	9	64.0	0:11.41	1:27.60 [8]	1:13.37 [6]	1:01.96 [6]	0:49.95 [6]	0:37.75 [6]	0:25.75 [6]	0:37.75	+2
		Taylor Marshall		1200m	1200m	(0:14.23)	(0:11.41)	(0:12.01)	(0:12.20)	(0:12.00)	(0:12.25)		

Scratched: Javaja (#2), Shadow Cruiser (#3)

Report Created: Fri 29 September 2023 21:27 GMT (Note: Timing is based on position data)

[] Ranking at each section and finish .:-..- No data available at this section

NA

No data available at this sect





Race 8: HIGGINS COATINGS PTY LTD QTIS Three-Year-Old Maiden Plate - 1400m



29 September 2023 - 21:00

Track Rating: Good 4, Weather: Fine, Rail Position: +4m

Section	200m	Last 600m
Field Times	0:12.40	0:35.95
	(0:12.40)	
D TAD		

Rank	TAB	B Horse/Jockey	Barrier	Top Speed [km/h]	Fastest Section		Margin		Distance Travelled [m]
1	1	ENCUBIERTO	2	64.8	0:11.30	0:12.28 [2]	1:25.07	0:35.73	
		Matthew Powell		1200m	1200m	(0:12.28)			
2	4	DIBBA DOBBA	3	64.3	0:11.50	0:12.55 [1]	0.8L	0:35.91	+0
		Jaden Lloyd		Overall	1200m	(0:12.55)			
3	9	ROYLYN LASS	10	63.3	0:11.54	0:12.22 [6]	5.3L	0:35.91	+7
		Damien Thornton		1200m	1200m	(0:12.22)			
4	7	JUST A HERO	5	64.7	0:11.44	0:12.41 [7]	6.8L	0:36.25	+3
		Emily Lang		1200m	1200m	(0:12.41)			
5	8	NIC'S DREAM	1	66.0	0:11.37	0:12.83 [4]	7.3L	0:36.59	-1
		Luke Tarrant		Overall	1200m	(0:12.83)			
6	5	DOONA	7	65.4	0:11.11	0:13.35 [3]	7.5L	0:37.33	+0
		Samantha Collett		1200m	1200m	(0:13.35)			
7	6	IMPENDING ROSE	6	64.9	0:11.33	0:13.26 [5]	9.8L	0:37.39	+6
		Georgina Cartwright		1200m	1200m	(0:13.26)			
8	10	ZONTO WILBERFORCE	9	64.0	0:11.41	0:13.50 [8]	14.1L	0:37.75	+2
		Taylor Marshall		1200m	1200m	(0:13.50)			

Scratched: Javaja (#2), Shadow Cruiser (#3)

Report Created: Fri 29 September 2023 21:27 GMT (Note: Timing is based on position data)

[] Ranking at each section and finish:---- No data available at this sectionNo data available

