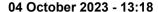


#### Race 1: THE SHED COMPANY Class 1 Plate - 2170m





Track Rating: Good 4, Weather: Overcast, Rail Position: +4.0m Entire

Section Field		5				Overall 2:16.43 (0:13.71)	2000m 2:02.72 (0:12.22)	1800m 1:50.50 (0:12.46)	1600m 1:38.04 (0:12.97)	1400m 1:25.07 (0:12.86)	1200m 1:12.21 (0:12.58)	1000m 0:59.63 (0:12.55)	Last 600m 0:34.98	
Rank	TAB	B Horse/Jockey	Barrier	Top Speed [km/h]	Fastest Section									Distance Travelled [m]
1	5	HIGHLAND CATHEDRAL	2	63.7	0:11.45	2:16.43 [1]	2:02.72 [1]	1:50.42 [2]	1:37.85 [2]	1:24.93 [2]	1:12.05 [2]	0:59.50 [2]	0:34.90	
		Bailey Wheeler		600m	600m	(0:13.71)	(0:12.30)	(0:12.57)	(0:12.92)	(0:12.88)	(0:12.55)	(0:12.56)		
2	4	TUKI TWELVE	1	63.5	0:11.36	2:16.45 [2]	2:02.36 [4]	1:49.98 [4]	1:37.37 [4]	1:24.42 [4]	1:11.51 [4]	0:58.94 [4]	0:34.47	-5
		Casey Waddell		600m	600m	(0:14.09)	(0:12.38)	(0:12.61)	(0:12.95)	(0:12.91)	(0:12.57)	(0:12.34)		
3	3	SOOBPURB DANCER	5	64.7	0:11.26	2:16.72 [3]	2:02.48 [5]	1:50.01 [5]	1:37.47 [5]	1:24.40 [5]	1:11.48 [5]	0:58.89 [5]	0:34.56	+3
		Jake Bayliss		600m	600m	(0:14.24)	(0:12.47)	(0:12.54)	(0:13.07)	(0:12.92)	(0:12.59)	(0:12.31)		
4	7	WILLNOTQUIT	3	63.5	0:11.46	2:16.80 [4]	2:02.93 [2]	1:50.87 [1]	1:38.41 [1]	1:25.44 [1]	1:12.58 [1]	1:00.00 [1]	0:35.35	-8
		Jaden Lloyd		400m	400m	(0:13.87)	(0:12.06)	(0:12.46)	(0:12.97)	(0:12.86)	(0:12.58)	(0:12.55)		
5	1	ENUNCIATION	7	63.8	0:11.29	2:16.87 [5]	2:02.37 [7]	1:49.84 [7]	1:37.40 [6]	1:24.31 [7]	1:11.50 [6]	0:59.01 [6]	0:34.55	-4
		Cejay Graham		600m	600m	(0:14.50)	(0:12.53)	(0:12.44)	(0:13.09)	(0:12.81)	(0:12.49)	(0:12.30)		
6	2	SKYLON	6	65.8	0:11.22	2:17.16 [6]	2:02.73 [6]	1:50.29 [6]	1:37.66 [7]	1:24.62 [6]	1:11.71 [7]	0:59.13 [7]	0:34.82	+6
		James Orman		600m	600m	(0:14.43)	(0:12.44)	(0:12.63)	(0:13.04)	(0:12.91)	(0:12.58)	(0:12.30)		
7	6	MISHANI SUPREME	4	62.8	0:11.59	2:19.11 [7]	2:05.09 [3]	1:52.77 [3]	1:40.17 [3]	1:27.20 [3]	1:14.32 [3]	1:01.67 [3]	0:37.22	+2
		Damien Thornton		600m	600m	(0:14.02)	(0:12.32)	(0:12.60)	(0:12.97)	(0:12.88)	(0:12.65)	(0:12.38)		

Report Created: Wed 4 October 2023 18:02 GMT+1 (Note: Timing is based on position data)

[] Ranking at each section and finish .:-.- No data available at this section

No data available

NA





#### Race 1: THE SHED COMPANY Class 1 Plate - 2170m



04 October 2023 - 13:18

Track Rating: Good 4, Weather: Overcast, Rail Position: +4.0m Entire

Section Field		3				800m 0:47.08 (0:12.10)	600m 0:34.98 (0:11.53)	400m 0:23.45 (0:11.46)	200m 0:11.99 (0:11.99)		Last 600m 0:34.98	
Rank	TAB	Horse/Jockey	Barrier	Top Speed [km/h]	Fastest Section					Margin		Distance Travelled [m]
1	5	HIGHLAND CATHEDRAL	2	63.7	0:11.45	0:46.94 [2]	0:34.90 [2]	0:23.45 [1]	0:11.92 [2]	2:16.43	0:34.90	
		Bailey Wheeler		600m	600m	(0:12.04)	(0:11.45)	(0:11.53)	(0:11.92)			
2	4	TUKI TWELVE	1	63.5	0:11.36	0:46.60 [4]	0:34.47 [4]	0:23.11 [3]	0:11.68 [3]	0.1L	0:34.47	-5
		Casey Waddell		600m	600m	(0:12.13)	(0:11.36)	(0:11.43)	(0:11.68)			
3	3	SOOBPURB DANCER	5	64.7	0:11.26	0:46.58 [5]	0:34.56 [5]	0:23.30 [4]	0:11.75 [4]	1.6L	0:34.56	+3
		Jake Bayliss		600m	600m	(0:12.02)	(0:11.26)	(0:11.55)	(0:11.75)			
4	7	WILLNOTQUIT	3	63.5	0:11.46	0:47.45 [1]	0:35.35 [1]	0:23.82 [2]	0:12.36 [1]	2.1L	0:35.35	-8
		Jaden Lloyd		400m	400m	(0:12.10)	(0:11.53)	(0:11.46)	(0:12.36)			
5	1	ENUNCIATION	7	63.8	0:11.29	0:46.71 [6]	0:34.55 [6]	0:23.26 [7]	0:11.82 [5]	2.4L	0:34.55	-4
		Cejay Graham		600m	600m	(0:12.16)	(0:11.29)	(0:11.44)	(0:11.82)			
6	2	SKYLON	6	65.8	0:11.22	0:46.83 [7]	0:34.82 [7]	0:23.60 [6]	0:12.02 [6]	4.2L	0:34.82	+6
		James Orman		600m	600m	(0:12.01)	(0:11.22)	(0:11.58)	(0:12.02)			
7	6	MISHANI SUPREME	4	62.8	0:11.59	0:49.29 [3]	0:37.22 [3]	0:25.63 [5]	0:13.45 [7]	15.5L	0:37.22	+2
		Damien Thornton		600m	600m	(0:12.07)	(0:11.59)	(0:12.18)	(0:13.45)			

Report Created: Wed 4 October 2023 18:02 GMT+1 (Note: Timing is based on position data)

[] Ranking at each section and finish

NA

No data available at this section No data available





## Race 2: BNB COMMERCIAL PROPERTY DEVELOPMENT QTIS Three-Year-Old Maiden Plate - 1680m

04 October 2023 - 13:53



Track Rating: Good 4, Weather: Fine, Rail Position: +4.0m Entire

Section Field		5				Overall 1:42.70 (0:18.97)	1400m 1:23.73 (0:11.73)	1200m 1:12.00 (0:11.76)	1000m 1:00.24 (0:12.09)	800m 0:48.15 (0:11.84)	600m 0:36.31 (0:11.74)	400m 0:24.57 (0:12.08)	Last 600m 0:36.31	
Rank	TAB	3 Horse/Jockey	Barrier	Top Speed [km/h]	Fastest Section									Distance Travelled [m]
1	3	ENCODER	7	65.5	0:11.18	1:42.70 [1]	1:23.24 [5]	1:11.02 [5]	0:59.07 [5]	0:47.13 [5]	0:35.38 [5]	0:24.20 [5]	0:35.38	
		Damien Thornton		600m	600m	(0:19.46)	(0:12.22)	(0:11.95)	(0:11.94)	(0:11.75)	(0:11.18)	(0:11.71)		
2	5	LISSARO	3	63.8	0:11.38	1:42.86 [2]	1:23.49 [4]	1:11.46 [4]	0:59.51 [4]	0:47.53 [4]	0:35.79 [4]	0:24.41 [4]	0:35.79	-5
		Rikki Jamieson		600m	600m	(0:19.37)	(0:12.03)	(0:11.95)	(0:11.98)	(0:11.74)	(0:11.38)	(0:12.03)		
3	2	CONQUISTADORES	5	64.3	0:11.30	1:42.99 [3]	1:23.82 [2]	1:11.89 [2]	0:59.99 [2]	0:47.89 [2]	0:36.14 [2]	0:24.84 [2]	0:36.14	-4
		Adin Thompson		600m	600m	(0:19.17)	(0:11.93)	(0:11.90)	(0:12.10)	(0:11.75)	(0:11.30)	(0:12.16)		
4	7	POWER PACK	1	63.4	0:11.45	1:43.42 [4]	1:24.22 [3]	1:12.26 [3]	1:00.38 [3]	0:48.23 [3]	0:36.42 [3]	0:24.97 [3]	0:36.42	-8
		Cejay Graham		600m	600m	(0:19.20)	(0:11.96)	(0:11.88)	(0:12.15)	(0:11.81)	(0:11.45)	(0:12.20)		
5	6	MAGIC OF MILLO	2	65.0	0:11.73	1:43.84 [5]	1:24.87 [1]	1:13.14 [1]	1:01.38 [1]	0:49.29 [1]	0:37.45 [1]	0:25.71 [1]	0:37.45	-7
		Girish Goomany		Overall	1400m	(0:18.97)	(0:11.73)	(0:11.76)	(0:12.09)	(0:11.84)	(0:11.74)	(0:12.36)		
6	8	BUTTERFLY WINGS	4	62.6	0:11.82	1:44.14 [6]	1:24.43 [7]	1:12.29 [6]	1:00.34 [6]	0:48.37 [6]	0:36.55 [6]	0:24.73 [7]	0:36.55	-8
		Robbie Dolan		Overall	800m	(0:19.71)	(0:12.14)	(0:11.95)	(0:11.97)	(0:11.82)	(0:11.82)	(0:12.10)		
7	4	FAMILY BONDING	8	62.4	0:11.66	1:44.80 [7]	1:25.17 [6]	1:12.57 [8]	1:00.64 [8]	0:48.76 [8]	0:37.01 [8]	0:25.35 [8]	0:37.01	+2
		Micheal Hellyer		600m	600m	(0:19.63)	(0:12.60)	(0:11.93)	(0:11.88)	(0:11.75)	(0:11.66)	(0:12.28)		
8	1	AUTUMN SHOW	6	62.9	0:11.68	1:44.82 [8]	1:25.04 [8]	1:12.76 [7]	1:00.89 [7]	0:49.03 [7]	0:37.10 [7]	0:25.42 [6]	0:37.10	-4
		Bailey Wheeler		600m	600m	(0:19.78)	(0:12.28)	(0:11.87)	(0:11.86)	(0:11.93)	(0:11.68)	(0:12.31)		

Report Created: Wed 4 October 2023 18:02 GMT+1 (Note: Timing is based on position data)

[]

NA

Ranking at each section and finish No data available at this section

No data available

SCN Saddle cloth number DNF Did not finish Did not track

DNT





## Race 2: BNB COMMERCIAL PROPERTY DEVELOPMENT QTIS Three-Year-Old Maiden Plate - 1680m

04 October 2023 - 13:53



Track Rating: Good 4, Weather: Fine, Rail Position: +4.0m Entire

 
 Section
 200m
 Last 600m

 Field Times
 0:12.49 (0:12.49)
 0:36.31

						,			
Rank	TAB	Horse/Jockey	Barrier	Top Speed [km/h]	Fastest Section		Margin		Distance Travelled [m]
1	3	ENCODER	7	65.5	0:11.18	0:12.49 [1]	1:42.70	0:38	.38
		Damien Thornton		600m	600m	(0:12.49)			
2	5	LISSARO	3	63.8	0:11.38	0:12.38 [3]	0.8L	0:3	5.79 -5
		Rikki Jamieson		600m	600m	(0:12.38)			
3	2	CONQUISTADORES	5	64.3	0:11.30	0:12.68 [2]	1.3L	0:30	6.14 -4
		Adin Thompson		600m	600m	(0:12.68)			
4	7	POWER PACK	1	63.4	0:11.45	0:12.77 [5]	3.8L	0:30	6.42 -8
		Cejay Graham		600m	600m	(0:12.77)			
5	6	MAGIC OF MILLO	2	65.0	0:11.73	0:13.35 [4]	6.3L	0:33	7.45 -7
		Girish Goomany		Overall	1400m	(0:13.35)			
6	8	BUTTERFLY WINGS	4	62.6	0:11.82	0:12.63 [6]	8.1L	0:30	6.55 -8
		Robbie Dolan		Overall	800m	(0:12.63)			
7	4	FAMILY BONDING	8	62.4	0:11.66	0:13.07 [8]	11.9L	0:33	7.01 +2
		Micheal Hellyer		600m	600m	(0:13.07)			
8	1	AUTUMN SHOW	6	62.9	0:11.68	0:13.11 [7]	12L	0:3	7.10 -4
		Bailey Wheeler		600m	600m	(0:13.11)			

Report Created: Wed 4 October 2023 18:02 GMT+1 (Note: Timing is based on position data)

[] Ranking at each section and finish .:-..- No data available at this section

SCN DNF DNT





### Race 3: BOQ WINSTON GLADES Class 5 Handicap - 1680m

04 October 2023 - 14:28



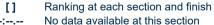
Track Rating: Good 4, Weather: Overcast, Rail Position: +4.0m Entire

Sectio Field T		5				Overall 1:41.80 (0:18.91)	1400m 1:22.89 (0:11.54)	1200m 1:11.35 (0:12.07)	1000m 0:59.28 (0:12.27)	800m 0:47.01 (0:11.63)	600m 0:35.38 (0:11.35)	400m 0:24.03 (0:11.61)	Last 600m 0:35.38	
Rank	TAB	Horse/Jockey	Barrier	Top Speed [km/h]	Fastest Section									Distance Travelled [m]
1	4	KIPLING'S JOURNEY	6	65.1	0:11.35	1:41.80 [1]	1:22.89 [1]	1:11.35 [1]	0:59.28 [1]	0:47.01 [1]	0:35.38 [1]	0:24.03 [1]	0:35.38	
		Adin Thompson		Overall	600m	(0:18.91)	(0:11.54)	(0:12.07)	(0:12.27)	(0:11.63)	(0:11.35)	(0:11.61)		
2	2	MONTABOT	1	64.0	0:11.54	1:42.11 [2]	1:22.79 [6]	1:11.16 [6]	0:59.04 [5]	0:46.65 [5]	0:35.07 [6]	0:23.53 [6]	0:35.07	+2
		James Orman		400m	600m	(0:19.32)	(0:11.63)	(0:12.12)	(0:12.39)	(0:11.58)	(0:11.54)	(0:11.55)		
3	3	ALWAYS ON SHOW	8	65.7	0:11.45	1:42.38 [3]	1:23.35 [3]	1:11.90 [2]	0:59.79 [2]	0:47.45 [2]	0:35.78 [2]	0:24.31 [2]	0:35.78	+4
		Andrew Mallyon		1400m	1400m	(0:19.03)	(0:11.45)	(0:12.11)	(0:12.34)	(0:11.67)	(0:11.47)	(0:11.85)		
4	5	COOL ENCOUNTER	7	64.1	0:11.38	1:42.41 [4]	1:22.92 [7]	1:11.21 [7]	0:59.05 [7]	0:46.70 [7]	0:35.14 [7]	0:23.76 [7]	0:35.14	+4
		Damien Thornton		Overall	600m	(0:19.49)	(0:11.71)	(0:12.16)	(0:12.35)	(0:11.56)	(0:11.38)	(0:11.68)		
5	1	LUCKY DECISION	3	66.7	0:11.50	1:42.46 [5]	1:23.42 [4]	1:11.77 [4]	0:59.61 [4]	0:47.28 [4]	0:35.63 [4]	0:24.13 [3]	0:35.63	+5
		Cejay Graham		Overall	600m	(0:19.04)	(0:11.65)	(0:12.16)	(0:12.33)	(0:11.65)	(0:11.50)	(0:11.88)		
6	8	SHEPPEY	2	65.3	0:11.52	1:42.55 [6]	1:23.40 [5]	1:11.67 [5]	0:59.46 [6]	0:47.07 [6]	0:35.53 [5]	0:24.01 [5]	0:35.53	+7
		Taylor Marshall		Overall	600m	(0:19.15)	(0:11.73)	(0:12.21)	(0:12.39)	(0:11.54)	(0:11.52)	(0:11.80)		
7	7	TELEPHONE BOOTH	4	63.3	0:11.55	1:42.56 [7]	1:23.55 [2]	1:12.00 [3]	0:59.83 [3]	0:47.46 [3]	0:35.82 [3]	0:24.21 [4]	0:35.82	+1
		Angela Jones		Overall	1400m	(0:19.01)	(0:11.55)	(0:12.17)	(0:12.37)	(0:11.64)	(0:11.61)	(0:11.83)		

Scratched: Early Thoughts (#6)

NA





No data available





#### Race 3: BOQ WINSTON GLADES Class 5 Handicap - 1680m



04 October 2023 - 14:28

Track Rating: Good 4, Weather: Overcast, Rail Position: +4.0m Entire

Section	200m	Last 600m
Field Times	0:12.42 (0:12.42)	0:35.38
	,	

Rank	TAB	Horse/Jockey	Barrier	Top Speed [km/h]	Fastest Section		Margin		Distance Travelled [m]
1	4	KIPLING'S JOURNEY	6	65.1	0:11.35	0:12.42 [1]	1:41.80	0:35.38	
		Adin Thompson		Overall	600m	(0:12.42)			
2	2	MONTABOT	1	64.0	0:11.54	0:11.98 [3]	1.8L	0:35.07	+2
		James Orman		400m	600m	(0:11.98)			
3	3	ALWAYS ON SHOW	8	65.7	0:11.45	0:12.46 [2]	3.3L	0:35.78	+4
		Andrew Mallyon		1400m	1400m	(0:12.46)			
4	5	COOL ENCOUNTER	7	64.1	0:11.38	0:12.08 [6]	3.5L	0:35.14	+4
		Damien Thornton		Overall	600m	(0:12.08)			
5	1	LUCKY DECISION	3	66.7	0:11.50	0:12.25 [5]	3.7L	0:35.63	+5
		Cejay Graham		Overall	600m	(0:12.25)			
6	8	SHEPPEY	2	65.3	0:11.52	0:12.21 [7]	4.2L	0:35.53	+7
		Taylor Marshall		Overall	600m	(0:12.21)			
7	7	TELEPHONE BOOTH	4	63.3	0:11.55	0:12.38 [4]	4.3L	0:35.82	+1
		Angela Jones		Overall	1400m	(0:12.38)			

Scratched: Early Thoughts (#6)

Report Created: Wed 4 October 2023 18:02 GMT+1 (Note: Timing is based on position data)

[] Ranking at each section and finish-:--- No data available at this sectionNo data available





# Race 4: PENNYWISE QTIS Three-Year-Old Colts and Geldings Maiden Plate - 1200m

04 October 2023 - 15:04



Track Rating: Good 4, Weather: Fine, Rail Position: +4.0m Entire

Section Field		5				Overall 1:11.11 (0:13.85)	1000m 0:57.26 (0:10.83)	800m 0:46.43 (0:11.48)	600m 0:34.95 (0:12.04)	400m 0:22.91 (0:11.50)	200m 0:11.41 (0:11.41)		Last 600m 0:34.95	
Rank	TAE	B Horse/Jockey	Barrier	Top Speed [km/h]	Fastest Section							Margin		Distance Travelled [m]
1	6	CUNNAMULLA FELLA	2	65.7	0:11.05	1:11.11 [1]	0:57.24 [1]	0:46.19 [2]	0:34.72 [2]	0:22.75 [2]	0:11.41 [1]	1:11.11	0:34.72	
		Damien Thornton		1000m	1000m	(0:13.87)	(0:11.05)	(0:11.47)	(0:11.97)	(0:11.34)	(0:11.41)			
2	11	ZIN ZAN READY	9	67.9	0:10.79	1:11.15 [2]	0:57.26 [4]	0:46.47 [1]	0:34.99 [1]	0:22.95 [1]	0:11.42 [2]	0.2L	0:34.99	+3
		Kirk Matheson		1000m	1000m	(0:13.89)	(0:10.79)	(0:11.48)	(0:12.04)	(0:11.53)	(0:11.42)			
3	4	BETTER BE SLICK	1	66.4	0:11.14	1:11.38 [3]	0:57.24 [7]	0:46.10 [6]	0:34.63 [6]	0:22.65 [7]	0:11.25 [4]	1.5L	0:34.63	+0
		Justin Huxtable		200m	1000m	(0:14.14)	(0:11.14)	(0:11.47)	(0:11.98)	(0:11.40)	(0:11.25)			
4	9	MYSTIC MAC	5	65.2	0:11.36	1:11.76 [4]	0:57.65 [6]	0:46.29 [7]	0:34.82 [7]	0:23.04 [6]	0:11.43 [6]	3.5L	0:34.82	+6
		Robbie Dolan		1000m	1000m	(0:14.11)	(0:11.36)	(0:11.47)	(0:11.78)	(0:11.61)	(0:11.43)			
5	1	ASHIGARU	4	64.4	0:11.28	1:11.93 [5]	0:58.08 [3]	0:46.80 [4]	0:35.31 [3]	0:23.42 [5]	0:11.74 [5]	4.5L	0:35.31	+6
		Samantha Collett		1000m	1000m	(0:13.85)	(0:11.28)	(0:11.49)	(0:11.89)	(0:11.68)	(0:11.74)			
6	10	NOBLE INTENT	6	66.4	0:11.25	1:12.15 [6]	0:58.18 [5]	0:46.93 [5]	0:35.42 [5]	0:23.69 [4]	0:11.70 [7]	5.8L	0:35.42	+7
		Casey Waddell		Overall	1000m	(0:13.97)	(0:11.25)	(0:11.51)	(0:11.73)	(0:11.99)	(0:11.70)			
7	8	MEANASENKO	7	66.2	0:11.72	1:12.17 [7]	0:58.29 [2]	0:46.71 [3]	0:35.46 [4]	0:23.27 [3]	0:11.95 [3]	5.9L	0:35.57	+5
		Andrew Mallyon		Overall	400m	(0:13.88)	(0:12.15)	(0:11.85)	(0:11.80)	(0:11.72)	(0:12.05)			
8	2	BEAULINE	10	65.3	0:11.32	1:12.39 [8]	0:58.03 [10]	0:46.71 [10]	0:35.24 [10]	0:23.51 [8]	0:11.92 [8]	7.2L	0:35.24	+8
		James Orman		Overall	1000m	(0:14.36)	(0:11.32)	(0:11.47)	(0:11.73)	(0:11.59)	(0:11.92)			
9	5	CAPE CRUSADER	8	66.7	0:11.20	1:12.81 [9]	0:58.05 [11]	0:46.85 [11]	0:35.44 [11]	0:23.66 [11]	0:11.94 [9]	9.5L	0:35.44	+1
		Angela Jones		1000m	1000m	(0:14.76)	(0:11.20)	(0:11.41)	(0:11.78)	(0:11.72)	(0:11.94)			
10	3	BETTER BE BRIEF	3	65.3	0:11.28	1:12.90 [10]	0:58.56 [9]	0:47.28 [9]	0:35.86 [9]	0:23.95 [10]	0:11.99 [10]	10L	0:35.86	+0
		Bailey Wheeler		1000m	1000m	(0:14.34)	(0:11.28)	(0:11.42)	(0:11.91)	(0:11.96)	(0:11.99)			

Report Created: Wed 4 October 2023 18:02 GMT+1 (Note: Timing is based on position data)

[] Ranking at each section and finish
No data available at this section

NA

No data available at this section No data available





# Race 4: PENNYWISE QTIS Three-Year-Old Colts and Geldings Maiden Plate - 1200m

Ipswichturfclu

04 October 2023 - 15:04

Track Rating: Good 4, Weather: Fine, Rail Position: +4.0m Entire

	ction ld Tir						Overall 1:11.11 (0:13.85)	1000m 0:57.26 (0:10.83)	800m 0:46.43 (0:11.48)	600m 0:34.95 (0:12.04)	400m 0:22.91 (0:11.50)	200m 0:11.41 (0:11.41)		Last 600m 0:34.95	
Ra	nk 1	ГАВ	Horse/Jockey	Barrier	Top Speed [km/h]	Fastest Section							Margin		Distance Travelled [m]
1	1	7	LEMON SUPREME	11	65.5	0:11.29	1:14.27 [11]	0:59.99 [8]	0:48.70 [8]	0:37.27 [8]	0:25.34 [9]	0:12.96 [11]	18L	0:37.27	+8
			Jake Bayliss		Overall	1000m	(0:14.28)	(0:11.29)	(0:11.43)	(0:11.93)	(0:12.38)	(0:12.96)			





Ranking at each section and finish No data available at this section

No data available

**SCN** Saddle cloth number

DNF DNT Did not finish Did not track



Page 8/19



# Race 5: BLONDIES POWDER COATING QTIS Three-Year-Old Fillies Maiden Plate - 1200m

04 October 2023 - 15:39



Track Rating: Good 4, Weather: Fine, Rail Position: +4.0m Entire

Section Field		S				Overall 1:11.06 (0:13.44)	1000m 0:57.62 (0:10.59)	800m 0:47.03 (0:11.43)	600m 0:35.60 (0:11.92)	400m 0:23.68 (0:11.73)	200m 0:11.95 (0:11.95)		Last 600m 0:35.60	
Rank	TAE	B Horse/Jockey	Barrier	Top Speed [km/h]	Fastest Section							Margin		Distance Travelled [m]
1	11	TRY EVERYTHING	6	70.0	0:10.86	1:11.06 [1]	0:57.35 [5]	0:46.49 [4]	0:34.87 [4]	0:23.14 [4]	0:11.65 [4]	1:11.06	0:34.87	
		James Orman		1000m	1000m	(0:13.71)	(0:10.86)	(0:11.62)	(0:11.73)	(0:11.49)	(0:11.65)			
2	8	MISSILE ONE	5	71.0	0:10.59	1:11.23 [2]	0:57.79 [1]	0:47.20 [1]	0:35.77 [1]	0:23.85 [1]	0:12.12 [1]	1L	0:35.77	-4
		Cejay Graham		1000m	1000m	(0:13.44)	(0:10.59)	(0:11.43)	(0:11.92)	(0:11.73)	(0:12.12)			
3	9	O'POLLY	2	69.9	0:10.71	1:11.28 [3]	0:57.77 [2]	0:47.06 [2]	0:35.47 [2]	0:23.66 [2]	0:11.94 [3]	1.2L	0:35.47	-1
		Luke Tarrant		Overall	1000m	(0:13.51)	(0:10.71)	(0:11.59)	(0:11.81)	(0:11.72)	(0:11.94)			
4	5	LADY SHOTGUN	13	68.0	0:10.84	1:11.31 [4]	0:57.16 [10]	0:46.32 [10]	0:34.67 [10]	0:23.13 [8]	0:11.67 [6]	1.4L	0:34.67	+2
		Michael Cahill		1000m	1000m	(0:14.15)	(0:10.84)	(0:11.65)	(0:11.54)	(0:11.46)	(0:11.67)			
5	1	BETATHANEVA	14	69.1	0:10.87	1:11.33 [5]	0:57.37 [8]	0:46.50 [7]	0:34.89 [7]	0:23.34 [5]	0:11.71 [5]	1.5L	0:34.89	+4
		Bailey Wheeler		1000m	1000m	(0:13.96)	(0:10.87)	(0:11.61)	(0:11.55)	(0:11.63)	(0:11.71)			
6	12	WHISKEY DANCER	8	68.8	0:10.80	1:11.36 [6]	0:57.65 [4]	0:46.85 [3]	0:35.35 [3]	0:23.68 [3]	0:12.05 [2]	1.7L	0:35.35	-4
		Taylor Marshall		Overall	1000m	(0:13.71)	(0:10.80)	(0:11.50)	(0:11.67)	(0:11.63)	(0:12.05)			
7	7	MISS SHA BLUE	10	69.2	0:10.98	1:11.58 [7]	0:57.87 [3]	0:46.89 [5]	0:35.30 [5]	0:23.58 [7]	0:11.82 [8]	3L	0:35.30	-1
		Damien Thornton		Overall	1000m	(0:13.71)	(0:10.98)	(0:11.59)	(0:11.72)	(0:11.76)	(0:11.82)			
8	14	BALLROOM BLITZ	4	68.6	0:10.95	1:11.77 [8]	0:57.87 [6]	0:46.92 [8]	0:35.23 [8]	0:23.49 [10]	0:11.91 [9]	4L	0:35.23	-1
		Jake Bayliss		1000m	1000m	(0:13.90)	(0:10.95)	(0:11.69)	(0:11.74)	(0:11.58)	(0:11.91)			
9	10	THE LAST FLASH	1	69.6	0:10.82	1:11.87 [9]	0:57.93 [7]	0:47.11 [6]	0:35.58 [6]	0:23.88 [6]	0:12.21 [7]	4.5L	0:35.58	-2
		Jag Guthmann-Chester		1000m	1000m	(0:13.94)	(0:10.82)	(0:11.53)	(0:11.70)	(0:11.67)	(0:12.21)			
10	13	YOU'LL NEVER GUESS	7	67.9	0:11.00	1:11.98 [10]	0:57.71 [11]	0:46.71 [11]	0:35.13 [11]	0:23.45 [11]	0:11.87 [11]	5L	0:35.13	-2
		Les Tilley		Overall	1000m	(0:14.27)	(0:11.00)	(0:11.58)	(0:11.68)	(0:11.58)	(0:11.87)			

Scratched: Cool Music (#2), Heroic Sophie (#4), Deep Tiara (#3)

Report Created: Wed 4 October 2023 18:02 GMT+1 (Note: Timing is based on position data)

[] Ranking at each section and finish .:-..- No data available at this section

NA No data available

SCN Saddle cloth number

DNF Did not finishDNT Did not track



Page 9/19



## Race 5: BLONDIES POWDER COATING QTIS Three-Year-Old Fillies Maiden Plate - 1200m

04 October 2023 - 15:39



Track Rating: Good 4, Weather: Fine, Rail Position: +4.0m Entire

Section Field		5				Overall 1:11.06 (0:13.44)	1000m 0:57.62 (0:10.59)	800m 0:47.03 (0:11.43)	600m 0:35.60 (0:11.92)	400m 0:23.68 (0:11.73)	200m 0:11.95 (0:11.95)		Last 600m 0:35.60	
Rank	TAE	B Horse/Jockey	Barrier	Top Speed [km/h]	Fastest Section							Margin		Distance Travelled [m]
11	6	MAGIC IN PARIS	3	67.6	0:10.85	1:12.40 [11]	0:58.30 [9]	0:47.45 [9]	0:35.82 [9]	0:24.18 [9]	0:12.32 [10]	7.3L	0:35.82	-4
		Rikki Jamieson		1000m	1000m	(0:14.10)	(0:10.85)	(0:11.63)	(0:11.64)	(0:11.86)	(0:12.32)			

Scratched: Cool Music (#2), Heroic Sophie (#4), Deep Tiara (#3)

Report Created: Wed 4 October 2023 18:02 GMT+1 (Note: Timing is based on position data)

[] Ranking at each section and finish No data available at this section No data available

NA





#### Race 6: ROSE JENSEN KENT LAWYERS Maiden Plate - 1350m



04 October 2023 - 16:14

Track Rating: Good 4, Weather: Fine, Rail Position: +4.0m Entire

Section Field		5				Overall 1:20.46 (0:10.86)	1200m 1:09.60 (0:10.70)	1000m 0:58.90 (0:11.27)	800m 0:47.63 (0:11.90)	600m 0:35.73 (0:11.81)	400m 0:23.92 (0:11.81)	Last 600m 0:35.73	
Rank	TAE	B Horse/Jockey	Barrier	Top Speed [km/h]	Fastest Section								Distance Travelled [m]
1	8	RUSSIAN SUB	12	68.0	0:10.76	1:20.46 [1]	1:09.60 [1]	0:58.84 [2]	0:47.47 [2]	0:35.53 [3]	0:23.69 [4]	0:35.53	
		Justin Stanley		1200m	1200m	(0:10.86)	(0:10.76)	(0:11.37)	(0:11.94)	(0:11.84)	(0:11.58)		
2	7	PRIVATE MESSAGE	4	68.0	0:10.82	1:20.63 [2]	1:09.34 [8]	0:58.52 [6]	0:47.22 [6]	0:35.32 [8]	0:23.67 [7]	0:35.32	+3
		Jaden Lloyd		1200m	1200m	(0:11.29)	(0:10.82)	(0:11.30)	(0:11.90)	(0:11.65)	(0:11.54)		
3	4	JOHNNY UTAH	10	67.5	0:10.77	1:20.71 [3]	1:09.74 [3]	0:58.97 [3]	0:47.70 [3]	0:35.89 [2]	0:24.17 [1]	0:35.89	+1
		Justin Huxtable		1200m	1200m	(0:10.97)	(0:10.77)	(0:11.27)	(0:11.81)	(0:11.72)	(0:11.82)		
4	14	A CERTAIN MAYBE	3	66.7	0:11.07	1:20.76 [4]	1:09.28 [9]	0:58.21 [9]	0:47.02 [9]	0:35.15 [10]	0:23.45 [10]	0:35.15	+0
		Robbie Dolan		1200m	1200m	(0:11.48)	(0:11.07)	(0:11.19)	(0:11.87)	(0:11.70)	(0:11.72)		
5	2	HOLY TROJAN	6	66.4	0:11.10	1:21.04 [5]	1:09.78 [7]	0:58.68 [8]	0:47.48 [8]	0:36.10 [4]	0:24.38 [3]	0:36.10	+5
		Bailey Wheeler		1200m	1200m	(0:11.26)	(0:11.10)	(0:11.20)	(0:11.38)	(0:11.72)	(0:11.98)		
6	11	MADAME PEARL'S	2	67.2	0:10.92	1:21.26 [6]	1:10.18 [4]	0:59.26 [5]	0:48.02 [4]	0:36.27 [5]	0:24.31 [6]	0:36.27	+3
		Sean Cormack		1200m	1200m	(0:11.08)	(0:10.92)	(0:11.24)	(0:11.75)	(0:11.96)	(0:11.90)		
7	13	RASHFORD	8	67.1	0:11.01	1:21.35 [7]	1:09.40 [12]	0:58.39 [12]	0:47.20 [12]	0:35.53 [12]	0:23.74 [12]	0:35.53	+3
		Samantha Collett		1200m	1200m	(0:11.95)	(0:11.01)	(0:11.19)	(0:11.67)	(0:11.79)	(0:11.74)		
8	16	CAPITAL MEG	5	66.6	0:11.07	1:21.52 [8]	1:10.37 [6]	0:59.30 [7]	0:47.99 [7]	0:36.30 [7]	0:24.69 [5]	0:36.30	+4
		Jake Bayliss		1200m	1200m	(0:11.15)	(0:11.07)	(0:11.31)	(0:11.69)	(0:11.61)	(0:11.87)		
9	6	PRIDE OF PASSION	7	66.0	0:11.14	1:21.56 [9]	1:09.90 [11]	0:58.76 [11]	0:47.51 [11]	0:35.75 [11]	0:24.02 [11]	0:35.75	+0
		Luke Tarrant		1200m	1200m	(0:11.66)	(0:11.14)	(0:11.25)	(0:11.76)	(0:11.73)	(0:11.82)		
10	1	CAPTURED IN TIME	9	66.5	0:11.01	1:21.60 [10]	1:10.01 [10]	0:59.00 [10]	0:47.81 [10]	0:36.09 [9]	0:24.34 [9]	0:36.09	+5
		Rikki Jamieson		1200m	1200m	(0:11.59)	(0:11.01)	(0:11.19)	(0:11.72)	(0:11.75)	(0:11.95)		

Scratched: Better Believe It (#10), Huracanevo (#3), Amazing Journey (#9), Thegirlsgotthis (#12)

Report Created: Wed 4 October 2023 18:02 GMT+1 (Note: Timing is based on position data)

[] Ranking at each section and finish .:-..- No data available at this section

NA No data available

SCN Saddle cloth number
DNF Did not finish

DNT Did not track



Page 11/19



#### Race 6: ROSE JENSEN KENT LAWYERS Maiden Plate - 1350m



04 October 2023 - 16:14

Track Rating: Good 4, Weather: Fine, Rail Position: +4.0m Entire

Section Field		s				Overall 1:20.46 (0:10.86)	1200m 1:09.60 (0:10.70)	1000m 0:58.90 (0:11.27)	800m 0:47.63 (0:11.90)	600m 0:35.73 (0:11.81)	400m 0:23.92 (0:11.81)	Last 600m 0:35.73	
Rank	TAE	B Horse/Jockey	Barrier	Top Speed [km/h]	Fastest Section								Distance Travelled [m]
11	5	KHANT QUIT	11	69.0	0:10.62	1:21.98 [11]	1:11.04 [2]	1:00.42 [1]	0:49.15 [1]	0:37.25 [1]	0:25.41 [2]	0:37.25	+1
		Trudy Thornton		1200m	1200m	(0:10.94)	(0:10.62)	(0:11.27)	(0:11.90)	(0:11.84)	(0:12.31)		
12	15	DEEP TIARA	1	68.6	0:10.79	1:21.99 [12]	1:10.87 [5]	1:00.08 [4]	0:48.73 [5]	0:36.77 [6]	0:24.97 [8]	0:36.77	-2
		Damien Thornton		1200m	1200m	(0:11.12)	(0:10.79)	(0:11.35)	(0:11.96)	(0:11.80)	(0:12.00)		

Scratched: Better Believe It (#10), Huracanevo (#3), Amazing Journey (#9), Thegirlsgotthis (#12)









#### Race 6: ROSE JENSEN KENT LAWYERS Maiden Plate - 1350m



04 October 2023 - 16:14

Track Rating: Good 4, Weather: Fine, Rail Position: +4.0m Entire

Section	200m	Last 600m
Field Times	0:12.11 (0:12.11)	0:35.73
	(0.12.11)	

						(0:12.11)			
Rank	TAB	3 Horse/Jockey	Barrier	Top Speed [km/h]	Fastest Section		Margin		Distance Travelled [m]
1	8	RUSSIAN SUB	12	68.0	0:10.76	0:12.11 [1]	1:20.46	0:35.53	
		Justin Stanley		1200m	1200m	(0:12.11)			
2	7	PRIVATE MESSAGE	4	68.0	0:10.82	0:12.13 [3]	1L	0:35.32	+3
		Jaden Lloyd		1200m	1200m	(0:12.13)			
3	4	JOHNNY UTAH	10	67.5	0:10.77	0:12.35 [2]	1.4L	0:35.89	+1
		Justin Huxtable		1200m	1200m	(0:12.35)			
4	14	A CERTAIN MAYBE	3	66.7	0:11.07	0:11.73 [9]	1.6L	0:35.15	+0
		Robbie Dolan		1200m	1200m	(0:11.73)			
5	2	HOLY TROJAN	6	66.4	0:11.10	0:12.40 [4]	3.1L	0:36.10	+5
		Bailey Wheeler		1200m	1200m	(0:12.40)			
6	11	MADAME PEARL'S	2	67.2	0:10.92	0:12.41 [6]	4.4L	0:36.27	+3
		Sean Cormack		1200m	1200m	(0:12.41)			
7	13	RASHFORD	8	67.1	0:11.01	0:12.00 [11]	4.9L	0:35.53	+3
		Samantha Collett		1200m	1200m	(0:12.00)			
8	16	CAPITAL MEG	5	66.6	0:11.07	0:12.82 [5]	5.9L	0:36.30	+4
		Jake Bayliss		1200m	1200m	(0:12.82)			
9	6	PRIDE OF PASSION	7	66.0	0:11.14	0:12.20 [12]	6.1L	0:35.75	+0
		Luke Tarrant		1200m	1200m	(0:12.20)			
10	1	CAPTURED IN TIME	9	66.5	0:11.01	0:12.39 [10]	6.3L	0:36.09	+5
		Rikki Jamieson		1200m	1200m	(0:12.39)			

Scratched: Better Believe It (#10), Huracanevo (#3), Amazing Journey (#9), Thegirlsgotthis (#12)

Report Created: Wed 4 October 2023 18:02 GMT+1 (Note: Timing is based on position data)

[] Ranking at each section and finish .:-..- No data available at this section

NA No data available





Damien Thornton

## **Ipswich QLD Professional**

#### Race 6: ROSE JENSEN KENT LAWYERS Maiden Plate - 1350m



04 October 2023 - 16:14

Track Rating: Good 4, Weather: Fine, Rail Position: +4.0m Entire

Sec	Section						200m		La	Last 600m		
Field	Field Times						0:12.11 (0:12.11)		0	):35.73		
Ran	ık	TAB	Horse/Jockey	Barrier	Top Speed [km/h]	Fastest Section		Margin			Distance Travelled [m]	
11		5	KHANT QUIT	11	69.0	0:10.62	0:13.10 [7]	8.3L	0	:37.25	+1	
			Trudy Thornton		1200m	1200m	(0:13.10)					
12	2	15	DEEP TIARA	1	68.6	0:10.79	0:12.97 [8]	8.4L	0	:36.77	-2	

Scratched: Better Believe It (#10), Huracanevo (#3), Amazing Journey (#9), Thegirlsgotthis (#12)

1200m

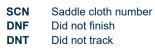
1200m



Ranking at each section and finish

Report Created: Wed 4 October 2023 18:02 GMT+1 (Note: Timing is based on position data)





(0:12.97)





## Race 7: VINCE INSURANCE RATINGS BAND 0 - 65 Handicap - 1100m



04 October 2023 - 16:51

Track Rating: Good 4, Weather: Fine, Rail Position: +4.0m Entire

Section Field		s				Overall 1:03.98 (0:08.47)	1000m 0:55.51 (0:10.67)	800m 0:44.84 (0:11.00)	600m 0:33.84 (0:11.33)	400m 0:22.51 (0:11.15)	200m 0:11.36 (0:11.36)		Last 600m 0:33.84	
Rank	TAE	B Horse/Jockey	Barrier	Top Speed [km/h]	Fastest Section							Margin		Distance Travelled [m]
1	8	THANKFUL HEART	4	67.8	0:08.47	1:03.98 [1]	0:55.51 [1]	0:44.84 [1]	0:33.84 [1]	0:22.51 [1]	0:11.36 [1]	1:03.98	0:33.84	
		Jag Guthmann-Chester		1000m	Overall	(0:08.47)	(0:10.67)	(0:11.00)	(0:11.33)	(0:11.15)	(0:11.36)			
2	3	RADIANT REMI	3	68.2	0:08.63	1:04.17 [2]	0:55.54 [6]	0:44.35 [6]	0:33.39 [5]	0:22.08 [5]	0:11.15 [5]	1L	0:33.39	+2
		James Orman		400m	Overall	(0:08.63)	(0:11.19)	(0:10.96)	(0:11.31)	(0:10.93)	(0:11.15)			
3	7	SHAPIN POWER	1	67.1	0:08.59	1:04.24 [3]	0:55.65 [4]	0:44.79 [3]	0:33.74 [3]	0:22.45 [3]	0:11.35 [2]	1.3L	0:33.74	+2
		Damien Thornton		1000m	Overall	(0:08.59)	(0:10.86)	(0:11.05)	(0:11.29)	(0:11.10)	(0:11.35)			
4	2	GROOVIN' THE MOO	2	67.1	0:08.55	1:04.61 [4]	0:56.06 [3]	0:45.14 [4]	0:34.05 [4]	0:22.79 [4]	0:11.69 [3]	3.3L	0:34.05	+3
		Jake Bayliss		1000m	Overall	(0:08.55)	(0:10.92)	(0:11.09)	(0:11.26)	(0:11.10)	(0:11.69)			
5	6	SET TO SHINE	9	67.5	0:08.50	1:04.74 [5]	0:56.24 [2]	0:45.46 [2]	0:34.46 [2]	0:23.05 [2]	0:11.74 [4]	4.1L	0:34.46	+4
		Angela Jones		1000m	Overall	(0:08.50)	(0:10.78)	(0:11.00)	(0:11.41)	(0:11.31)	(0:11.74)			
6	1	SADDLE BOY	5	66.4	0:08.61	1:04.85 [6]	0:56.24 [5]	0:45.14 [5]	0:34.06 [6]	0:22.75 [6]	0:11.46 [6]	4.6L	0:34.06	+6
		Jake Molloy		1000m	Overall	(0:08.61)	(0:11.10)	(0:11.08)	(0:11.31)	(0:11.29)	(0:11.46)			

Scratched: Sip It Slow (#5), Helikedempretty (#10), Tawfiq Star (#11), Sugarpiehoneybunch (#9), Rose By Design (#4)



No data available

NA



Page 15/19



#### Race 8: PRECINCT PLANNING BENCHMARK 65 Handicap - 1350m



04 October 2023 - 17:25

Track Rating: Good 4, Weather: Fine, Rail Position: +4.0m Entire

Section Field						Overall 1:19.87 (0:11.17)	1200m 1:08.70 (0:10.80)	1000m 0:57.90 (0:10.91)	800m 0:46.99 (0:11.65)	600m 0:35.34 (0:11.45)	400m 0:23.89 (0:11.78)	Last 600m 0:35.34	
Rank	TAB	Horse/Jockey	Barrier	Top Speed [km/h]	Fastest Section								Distance Travelled [m]
1	11	ARCARIUS	4	67.3	0:10.92	1:19.87 [1]	1:08.36 [6]	0:57.44 [6]	0:46.26 [6]	0:34.54 [7]	0:23.04 [7]	0:34.54	
		Jaden Lloyd		1200m	1200m	(0:11.51)	(0:10.92)	(0:11.18)	(0:11.72)	(0:11.50)	(0:11.34)		
2	14	I AM TAKINGTHELOT	2	67.3	0:10.82	1:19.92 [2]	1:08.50 [5]	0:57.68 [5]	0:46.66 [3]	0:35.07 [3]	0:23.54 [3]	0:35.07	-7
		Angela Jones		1200m	1200m	(0:11.42)	(0:10.82)	(0:11.02)	(0:11.59)	(0:11.53)	(0:11.59)		
3	5	AMMAND	7	68.7	0:10.78	1:20.02 [3]	1:08.70 [3]	0:57.92 [2]	0:46.95 [2]	0:35.28 [2]	0:23.83 [2]	0:35.28	-3
		Bailey Wheeler		1200m	1200m	(0:11.32)	(0:10.78)	(0:10.97)	(0:11.67)	(0:11.45)	(0:11.61)		
4	7	A BIG CHANCE	14	65.8	0:11.08	1:20.31 [4]	1:08.27 [10]	0:56.74 [12]	0:45.66 [12]	0:34.39 [12]	0:22.81 [12]	0:34.39	-4
		Robbie Dolan		1000m	1000m	(0:12.04)	(0:11.53)	(0:11.08)	(0:11.27)	(0:11.58)	(0:11.36)		
5	12	FIGHTING IDOL	3	67.4	0:10.91	1:20.32 [5]	1:09.02 [2]	0:58.11 [4]	0:46.84 [5]	0:35.13 [6]	0:23.69 [6]	0:35.13	+0
		Justin Stanley		1200m	1200m	(0:11.30)	(0:10.91)	(0:11.27)	(0:11.71)	(0:11.44)	(0:11.62)		
6	3	EXPECTANT	12	67.0	0:10.95	1:20.46 [6]	1:08.39 [11]	0:57.24 [10]	0:46.29 [10]	0:35.00 [8]	0:23.55 [8]	0:35.00	-2
		Jake Molloy		1000m	1000m	(0:12.07)	(0:11.15)	(0:10.95)	(0:11.29)	(0:11.45)	(0:11.59)		
7	10	OUR RED PLANET	10	68.4	0:10.80	1:20.59 [7]	1:09.42 [1]	0:58.62 [1]	0:47.71 [1]	0:36.06 [1]	0:24.61 [1]	0:36.06	-6
		Samantha Collett		1000m	1200m	(0:11.17)	(0:10.80)	(0:10.91)	(0:11.65)	(0:11.45)	(0:11.78)		
8	15	TIME TO TESTIFY	8	66.5	0:11.09	1:20.60 [8]	1:08.88 [7]	0:57.69 [8]	0:46.60 [8]	0:35.03 [10]	0:23.41 [10]	0:35.03	-2
		Damien Thornton		1000m	1000m	(0:11.72)	(0:11.19)	(0:11.09)	(0:11.57)	(0:11.62)	(0:11.54)		
9	2	VANTAN EXPRESS	1	67.6	0:10.84	1:20.80 [9]	1:09.05 [8]	0:58.21 [7]	0:47.19 [7]	0:35.69 [5]	0:24.18 [5]	0:35.69	-9
		Boris Thornton		1200m	1200m	(0:11.75)	(0:10.84)	(0:11.02)	(0:11.50)	(0:11.51)	(0:11.77)		
10	4	MOKTAFFY	13	66.8	0:10.90	1:20.91 [10]	1:08.64 [12]	0:57.41 [11]	0:46.51 [11]	0:35.18 [11]	0:23.58 [11]	0:35.18	-6
		Jake Bayliss		1000m	1000m	(0:12.27)	(0:11.23)	(0:10.90)	(0:11.33)	(0:11.60)	(0:11.38)		

Scratched: Selling Sunset (#8), Doomani (#13), Alberich (#6)

Report Created: Wed 4 October 2023 18:02 GMT+1 (Note: Timing is based on position data)

[] Ranking at each section and finish .:-..- No data available at this section

No data available

NA

SCN Saddle cloth number

DNF Did not finishDNT Did not track



Page 16/19



#### Race 8: PRECINCT PLANNING BENCHMARK 65 Handicap - 1350m



04 October 2023 - 17:25

Track Rating: Good 4, Weather: Fine, Rail Position: +4.0m Entire

Section Field Times				Overall 1:19.87 (0:11.17)	1200m 1:08.70 (0:10.80)	1000m 0:57.90 (0:10.91)	800m 0:46.99 (0:11.65)	600m 0:35.34 (0:11.45)	400m 0:23.89 (0:11.78)	Last 600m 0:35.34			
Rank	TAB	Horse/Jockey	Barrier	Top Speed [km/h]	Fastest Section								Distance Travelled [m]
11	9	BRASCO	5	67.7	0:10.77	1:21.14 [11]	1:09.74 [4]	0:58.97 [3]	0:47.83 [4]	0:36.18 [4]	0:24.63 [4]	0:36.18	-3
		James Orman		1200m	1200m	(0:11.40)	(0:10.77)	(0:11.14)	(0:11.65)	(0:11.55)	(0:11.94)		
12	1	AYTOBE	6	67.0	0:10.93	1:21.31 [12]	1:09.29 [9]	0:58.16 [9]	0:47.23 [9]	0:35.82 [9]	0:24.25 [9]	0:35.82	-7
		Cejay Graham		1200m	1000m	(0:12.02)	(0:11.13)	(0:10.93)	(0:11.41)	(0:11.57)	(0:11.62)		

Scratched: Selling Sunset (#8), Doomani (#13), Alberich (#6)

Report Created: Wed 4 October 2023 18:02 GMT+1 (Note: Timing is based on position data)

[] Ranking at each section and finish:---- No data available at this sectionNA No data available





#### Race 8: PRECINCT PLANNING BENCHMARK 65 Handicap - 1350m



04 October 2023 - 17:25

Track Rating: Good 4, Weather: Fine, Rail Position: +4.0m Entire

 
 Section
 200m
 Last 600m

 Field Times
 0:12.11 (0:12.11)
 0:35.34

						(0.12.11)			
Rank	TAB	Horse/Jockey	Barrier	Top Speed [km/h]	Fastest Section		Margin		Distance Travelled [m]
1	11	ARCARIUS	4	67.3	0:10.92	0:11.70 [4]	1:19.87	0:34.54	
		Jaden Lloyd		1200m	1200m	(0:11.70)			
2	14	I AM TAKINGTHELOT	2	67.3	0:10.82	0:11.95 [3]	0.2L	0:35.07	-7
		Angela Jones		1200m	1200m	(0:11.95)			
3	5	AMMAND	7	68.7	0:10.78	0:12.22 [2]	0.7L	0:35.28	-3
		Bailey Wheeler		1200m	1200m	(0:12.22)			
4	7	A BIG CHANCE	14	65.8	0:11.08	0:11.45 [12]	2.2L	0:34.39	-4
		Robbie Dolan		1000m	1000m	(0:11.45)			
5	12	FIGHTING IDOL	3	67.4	0:10.91	0:12.07 [5]	2.3L	0:35.13	+0
		Justin Stanley		1200m	1200m	(0:12.07)			
6	3	EXPECTANT	12	67.0	0:10.95	0:11.96 [8]	3.1L	0:35.00	-2
		Jake Molloy		1000m	1000m	(0:11.96)			
7	10	OUR RED PLANET	10	68.4	0:10.80	0:12.83 [1]	3.9L	0:36.06	-6
		Samantha Collett		1000m	1200m	(0:12.83)			
8	15	TIME TO TESTIFY	8	66.5	0:11.09	0:11.87 [11]	4L	0:35.03	-2
		Damien Thornton		1000m	1000m	(0:11.87)			
9	2	VANTAN EXPRESS	1	67.6	0:10.84	0:12.41 [6]	5L	0:35.69	-9
		Boris Thornton		1200m	1200m	(0:12.41)			
10	4	MOKTAFFY	13	66.8	0:10.90	0:12.20 [10]	5.5L	0:35.18	-6
		Jake Bayliss		1000m	1000m	(0:12.20)			

Scratched: Selling Sunset (#8), Doomani (#13), Alberich (#6)

Report Created: Wed 4 October 2023 18:02 GMT+1 (Note: Timing is based on position data)

[] Ranking at each section and finish .:-..- No data available at this section

NA

No data available at this sect No data available

SCN Saddle cloth number
DNF Did not finish
DNT Did not track



Page 18/19



1 AYTOBE

Cejay Graham

## **Ipswich QLD Professional**

#### Race 8: PRECINCT PLANNING BENCHMARK 65 Handicap - 1350m



0:35.82

04 October 2023 - 17:25

Track Rating: Good 4, Weather: Fine, Rail Position: +4.0m Entire

Sec	Section						200m		Last 600m		
Fiel	Field Times				0:12.11 (0:12.11)			0:35.34			
Rai	Rank TAB Horse/Jockey			Barrier	Top Speed [km/h]	Fastest Section		Margin			Distance Travelled [m]
11	1	9	BRASCO	5	67.7	0:10.77	0:12.69 [7]	6.8L		0:36.18	-3
			James Orman		1200m	1200m	(0:12.69)				

7.8L

Scratched: Selling Sunset (#8), Doomani (#13), Alberich (#6)



0:10.93

1000m

67.0

1200m

0:12.63 [9]

(0:12.63)

