

# Race 1: MARSH ADVANTAGE INSURANCE QTIS Three-Year-Old BENCHMARK 60 Handicap - 1000m

06 October 2023 - 17:55



Track Rating: Good 4, Weather: Fine, Rail Position: +6m

Section Field 1						Overall 0:57.83 (0:13.22)	800m 0:44.61 (0:10.91)	600m 0:33.70 (0:11.21)	400m 0:22.49 (0:10.93)	200m 0:11.56 (0:11.56)		Last 600m 0:33.70	
Rank	TAB	Horse/Jockey	Barrier	Top Speed [km/h]	Fastest Section						Margin		Distance Travelled [m]
1	2	HEARTONI	4	68.7	0:10.83	0:57.83 [1]	0:44.31 [4]	0:33.46 [4]	0:22.26 [3]	0:11.43 [2]	0:57.83	0:33.46	
		Jasper Franklin		800m	400m	(0:13.52)	(0:10.85)	(0:11.20)	(0:10.83)	(0:11.43)			
2	1	SHOT OF WHISKEY	7	69.0	0:10.91	0:57.96 [2]	0:44.74 [1]	0:33.83 [1]	0:22.62 [1]	0:11.69 [1]	0.5L	0:33.83	+0
		Emily Lang		Overall	800m	(0:13.22)	(0:10.91)	(0:11.21)	(0:10.93)	(0:11.69)			
3	3	IT'SMEMARIO	3	69.0	0:10.84	0:58.00 [3]	0:44.26 [5]	0:33.42 [5]	0:22.24 [5]	0:11.39 [4]	0.7L	0:33.42	+3
		Gary Geran		800m	800m	(0:13.74)	(0:10.84)	(0:11.18)	(0:10.85)	(0:11.39)			
4	5	TAWFIQ STAR	5	68.6	0:10.89	0:58.21 [4]	0:44.96 [2]	0:34.07 [2]	0:22.87 [2]	0:11.79 [3]	1.7L	0:34.07	-1
		Bailey Wheeler		Overall	800m	(0:13.25)	(0:10.89)	(0:11.20)	(0:11.08)	(0:11.79)			
5	6	GOLD REVOLUTION	2	67.9	0:10.86	0:58.53 [5]	0:44.50 [7]	0:33.64 [7]	0:22.68 [6]	0:11.80 [6]	3.5L	0:33.64	-1
		Luke Tarrant		Overall	800m	(0:14.03)	(0:10.86)	(0:10.96)	(0:10.88)	(0:11.80)			
5	4	SPEEDY MACHO	1	68.4	0:10.91	0:58.53 [5]	0:45.08 [3]	0:34.17 [3]	0:22.91 [4]	0:11.86 [5]	3.5L	0:34.17	-1
		Ben Thompson		Overall	800m	(0:13.45)	(0:10.91)	(0:11.26)	(0:11.05)	(0:11.86)			
7	8	REVITUP CHARLIE	8	68.5	0:10.79	0:58.87 [7]	0:44.90 [6]	0:34.11 [6]	0:23.01 [7]	0:11.92 [7]	5.3L	0:34.11	+2
		Sariah Champkin		800m	800m	(0:13.97)	(0:10.79)	(0:11.10)	(0:11.09)	(0:11.92)			

Scratched: Onyabike Charlie (#7)

Report Created: Fri 6 October 2023 21:33 GMT+10 (Note: Timing is based on position data)

[] Ranking at each section and finish:---- No data available at this sectionNo data available





# Race 2: STRATA COMPLIANCE SOLUTIONS Class 4 Handicap - 1000m



06 October 2023 - 18:25

Track Rating: Good 4, Weather: Fine, Rail Position: +6m

Section Field		S				Overall 0:57.23 (0:13.12)	800m 0:44.11 (0:10.66)	600m 0:33.45 (0:10.92)	400m 0:22.53 (0:10.96)	200m 0:11.57 (0:11.57)		Last 600m 0:33.45	
Rank	TAE	3 Horse/Jockey	Barrier	Top Speed [km/h]	Fastest Section						Margin		Distance Travelled [m]
1	3	THATFEELSBETTER	6	69.4	0:10.63	0:57.23 [1]	0:43.44 [6]	0:32.78 [6]	0:22.09 [6]	0:11.46 [4]	0:57.23	0:32.78	
		Boris Thornton		800m	400m	(0:13.79)	(0:10.66)	(0:10.69)	(0:10.63)	(0:11.46)			
2	2	HARDWARE LANE	3	68.8	0:10.75	0:57.25 [2]	0:43.94 [3]	0:33.19 [4]	0:22.38 [4]	0:11.45 [5]	0.1L	0:33.19	-4
		Andrew Mallyon		Overall	800m	(0:13.31)	(0:10.75)	(0:10.81)	(0:10.93)	(0:11.45)			
3	5	SHALAA'S MOMENT	5	70.2	0:10.55	0:57.35 [3]	0:43.31 [8]	0:32.62 [7]	0:22.07 [7]	0:11.43 [7]	0.6L	0:32.62	-1
		Emily Lang		600m	600m	(0:14.04)	(0:10.69)	(0:10.55)	(0:10.64)	(0:11.43)			
4	6	TITANS	1	69.2	0:10.66	0:57.44 [4]	0:44.32 [1]	0:33.66 [1]	0:22.74 [1]	0:11.78 [1]	1L	0:33.66	-3
		Matthew Powell		800m	800m	(0:13.12)	(0:10.66)	(0:10.92)	(0:10.96)	(0:11.78)			
5	1	AMERICAN PRESIDENT	2	70.0	0:10.52	0:57.68 [5]	0:44.09 [5]	0:33.57 [5]	0:22.80 [5]	0:11.79 [6]	2.3L	0:33.57	-5
		Craig Robertson		800m	800m	(0:13.59)	(0:10.52)	(0:10.77)	(0:11.01)	(0:11.79)			
6	7	DELYTH	8	70.0	0:10.66	0:57.69 [6]	0:44.49 [2]	0:33.83 [2]	0:22.90 [2]	0:11.92 [3]	2.4L	0:33.83	+0
		Damien Thornton		800m	800m	(0:13.20)	(0:10.66)	(0:10.93)	(0:10.98)	(0:11.92)			
7	4	KEETA	7	70.2	0:10.49	0:57.70 [7]	0:44.24 [4]	0:33.75 [3]	0:22.84 [3]	0:11.93 [2]	2.5L	0:33.75	+3
		Nathan Thomas		800m	800m	(0:13.46)	(0:10.49)	(0:10.91)	(0:10.91)	(0:11.93)			
8	8	THETOYBOY	4	67.1	0:10.85	0:58.35 [8]	0:44.47 [7]	0:33.62 [8]	0:22.74 [8]	0:11.84 [8]	6.3L	0:33.62	-3
		Sariah Champkin		800m	800m	(0:13.88)	(0:10.85)	(0:10.88)	(0:10.90)	(0:11.84)			

Report Created: Fri 6 October 2023 21:33 GMT+10 (Note: Timing is based on position data)

[] Ranking at each section and finish .:-..- No data available at this section

No data available

NA





# Race 3: BOSS BUILDING MAINTENANCE Fillies and Mares Maiden Handicap - 1000m

06 October 2023 - 18:56



Track Rating: Good 4, Weather: Fine, Rail Position: +6m

Section Field		s				Overall 0:57.64 (0:13.27)	800m 0:44.37 (0:10.76)	600m 0:33.61 (0:11.10)	400m 0:22.51 (0:10.85)	200m 0:11.66 (0:11.66)		Last 600m 0:33.61	
Rank	TAE	3 Horse/Jockey	Barrier	Top Speed [km/h]	Fastest Section						Margin		Distance Travelled [m]
1	6	OUTWEIGHED	6	69.4	0:10.76	0:57.64 [1]	0:44.37 [1]	0:33.61 [1]	0:22.51 [1]	0:11.66 [1]	0:57.64	0:33.61	
		Sean Cormack		800m	800m	(0:13.27)	(0:10.76)	(0:11.10)	(0:10.85)	(0:11.66)			
2	2	ASHILLA	7	68.8	0:10.77	0:58.13 [2]	0:44.79 [2]	0:34.02 [2]	0:22.99 [2]	0:11.87 [2]	2.8L	0:34.02	+0
		Nathan Thomas		800m	800m	(0:13.34)	(0:10.77)	(0:11.03)	(0:11.12)	(0:11.87)			
3	5	KISSED BY EVIE	3	67.9	0:10.86	0:58.50 [3]	0:44.68 [7]	0:33.82 [5]	0:22.69 [5]	0:11.67 [5]	4.8L	0:33.82	+2
		Damien Thornton		Overall	800m	(0:13.82)	(0:10.86)	(0:11.13)	(0:11.02)	(0:11.67)			
4	9	JACKIEDOWNTHELINE	4	67.8	0:10.89	0:58.78 [4]	0:45.17 [4]	0:34.28 [4]	0:23.22 [4]	0:12.11 [3]	6.3L	0:34.28	-1
		Bailey Wheeler		800m	800m	(0:13.61)	(0:10.89)	(0:11.06)	(0:11.11)	(0:12.11)			
5	3	EMILY NINETYNINE	10	68.4	0:10.87	0:59.31 [5]	0:45.77 [3]	0:34.90 [3]	0:23.80 [3]	0:12.53 [4]	9.3L	0:34.90	+2
		Tiffani Brooker		Overall	800m	(0:13.54)	(0:10.87)	(0:11.10)	(0:11.27)	(0:12.53)			
6	1	MIDNIGHT SEAS	2	66.4	0:11.08	0:59.43 [6]	0:45.47 [8]	0:34.39 [8]	0:23.06 [7]	0:11.85 [6]	9.8L	0:34.39	-2
		Emily Lang		800m	800m	(0:13.96)	(0:11.08)	(0:11.33)	(0:11.21)	(0:11.85)			
7	7	SASSY TAP	8	66.6	0:11.07	0:59.56 [7]	0:45.49 [9]	0:34.40 [9]	0:22.97 [9]	0:11.90 [9]	10.6L	0:34.40	+2
		Todd Banks		400m	400m	(0:14.07)	(0:11.09)	(0:11.43)	(0:11.07)	(0:11.90)			
8	8	NATIVE BEAUTY	1	66.6	0:11.11	0:59.58 [8]	0:45.82 [6]	0:34.71 [6]	0:23.37 [6]	0:11.94 [8]	10.7L	0:34.71	-2
		Samantha Collett		800m	800m	(0:13.76)	(0:11.11)	(0:11.34)	(0:11.43)	(0:11.94)			
9	10	ROAR HIDE	5	66.6	0:11.17	1:00.17 [9]	0:46.45 [5]	0:35.27 [7]	0:23.70 [8]	0:12.53 [7]	14L	0:35.27	+3
		Rikki Jamieson		800m	400m	(0:13.72)	(0:11.18)	(0:11.57)	(0:11.17)	(0:12.53)			

Scratched: Cool Music (#4)

Report Created: Fri 6 October 2023 21:33 GMT+10 (Note: Timing is based on position data)

[] Ranking at each section and finish .:-..- No data available at this section

NA No data available





# Race 4: HIGGINS COATINGS Colts, Geldings and Entires Maiden Handicap - 1000m

06 October 2023 - 19:30



Track Rating: Good 4, Weather: Fine, Rail Position: +6m

Section Field		5				Overall 0:57.79 (0:13.47)	800m 0:44.32 (0:10.76)	600m 0:33.56 (0:11.05)	400m 0:22.51 (0:10.98)	200m 0:11.53 (0:11.53)		Last 600m 0:33.56	
Rank	TAE	B Horse/Jockey	Barrier	Top Speed [km/h]	Fastest Section						Margin		Distance Travelled [m]
1	5	CRYPTOSHARE	2	67.8	0:10.76	0:57.79 [1]	0:44.32 [1]	0:33.56 [1]	0:22.51 [1]	0:11.53 [1]	0:57.79	0:33.56	
		Justin Huxtable		Overall	800m	(0:13.47)	(0:10.76)	(0:11.05)	(0:10.98)	(0:11.53)			
2	11	SQUEAK	9	68.4	0:10.83	0:58.56 [2]	0:44.76 [4]	0:33.93 [3]	0:22.91 [3]	0:11.86 [2]	4.5L	0:33.93	+3
		Ben Thompson		800m	800m	(0:13.80)	(0:10.83)	(0:11.02)	(0:11.05)	(0:11.86)			
3	4	OUR DRUMMER	3	67.0	0:11.00	0:58.90 [3]	0:44.84 [5]	0:33.84 [5]	0:22.82 [5]	0:11.82 [4]	6.3L	0:33.84	+4
		Sean Cormack		600m	800m	(0:14.06)	(0:11.00)	(0:11.02)	(0:11.00)	(0:11.82)			
4	10	JAFUBOY	13	69.5	0:10.83	0:59.18 [4]	0:45.53 [3]	0:34.70 [2]	0:23.59 [2]	0:12.39 [3]	7.8L	0:34.70	+4
		Luke Tarrant		800m	800m	(0:13.65)	(0:10.83)	(0:11.11)	(0:11.20)	(0:12.39)			
5	12	LOVEZELADYS	8	66.9	0:10.96	0:59.34 [5]	0:45.10 [7]	0:33.93 [8]	0:22.97 [6]	0:11.93 [6]	8.6L	0:33.93	+1
		Jaden Lloyd		800m	600m	(0:14.24)	(0:11.17)	(0:10.96)	(0:11.04)	(0:11.93)			
6	7	SAXON SLAYER	4	67.1	0:11.03	0:59.41 [6]	0:45.14 [8]	0:34.02 [7]	0:22.99 [7]	0:11.95 [7]	8.9L	0:34.02	+1
		Rikki Jamieson		600m	600m	(0:14.27)	(0:11.12)	(0:11.03)	(0:11.04)	(0:11.95)			
7	8	FIT AND PROPER	5	66.0	0:11.08	0:59.44 [7]	0:45.80 [2]	0:34.72 [4]	0:23.54 [4]	0:12.15 [5]	9L	0:34.72	-3
		Boris Thornton		800m	800m	(0:13.64)	(0:11.08)	(0:11.18)	(0:11.39)	(0:12.15)			
8	2	PAPER COWBOY	10	66.0	0:11.21	0:59.80 [8]	0:45.67 [6]	0:34.44 [6]	0:23.07 [8]	0:11.86 [8]	11L	0:34.44	+3
		Matthew Powell		800m	400m	(0:14.13)	(0:11.23)	(0:11.37)	(0:11.21)	(0:11.86)			
9	9	MISSILE AWAY	7	65.9	0:11.03	1:00.05 [9]	0:45.59 [11]	0:34.16 [11]	0:22.92 [11]	0:11.89 [9]	12.3L	0:34.16	+3
		Tiffani Brooker		400m	400m	(0:14.46)	(0:11.43)	(0:11.24)	(0:11.03)	(0:11.89)			
10	14	ZESTY BOY	12	66.1	0:11.18	1:00.16 [10]	0:45.80 [9]	0:34.42 [10]	0:23.17 [10]	0:11.99 [10]	12.8L	0:34.42	+3
		Karl Zechner		800m	400m	(0:14.36)	(0:11.38)	(0:11.25)	(0:11.18)	(0:11.99)			

Scratched: Confirm Nor Deny (#13), Robust Boy (#6), Taking Flight (#3)

Report Created: Fri 6 October 2023 21:33 GMT+10 (Note: Timing is based on position data)

[] Ranking at each section and finish No data available at this section

NA

No data available

SCN Saddle cloth number DNF Did not finish

DNT Did not track



Page 4/15



# Race 4: HIGGINS COATINGS Colts, Geldings and Entires Maiden Handicap - 1000m



06 October 2023 - 19:30

Track Rating: Good 4, Weather: Fine, Rail Position: +6m

Section Field Times				Overall 0:57.79 (0:13.47)	800m 0:44.32 (0:10.76)	600m 0:33.56 (0:11.05)	400m 0:22.51 (0:10.98)	200m 0:11.53 (0:11.53)		Last 600m 0:33.56	
Rank TAB Horse/Jockey	Barrie	r Top Speed [km/h]	Fastest Section						Margin		Distance Travelled [m]
11 1 INQUISITION	1	65.4	0:11.22	1:00.77 [11]	0:46.33 [10]	0:35.06 [9]	0:23.84 [9]	0:12.45 [11]	16.3L	0:35.06	-1
Robbie Dolan		600m	600m	(0:14.44)	(0:11.27)	(0:11.22)	(0:11.39)	(0:12.45)			

Scratched: Confirm Nor Deny (#13), Robust Boy (#6), Taking Flight (#3)



NA





#### Race 5: HWL EBSWORTH LAWYERS Maiden Handicap - 1400m



06 October 2023 - 19:59

Track Rating: Good 4, Weather: Fine, Rail Position: +6m

Section Field		5				Overall 1:24.53 (0:13.40)	1200m 1:11.13 (0:10.74)	1000m 1:00.39 (0:11.56)	800m 0:48.83 (0:12.13)	600m 0:36.70 (0:12.47)	400m 0:24.23 (0:11.99)	Last 600m 0:36.70	
Rank	TAB	Horse/Jockey	Barrier	Top Speed [km/h]	Fastest Section								Distance Travelled [m]
1	4	KARAOKE AL	9	66.1	0:11.44	1:24.53 [1]	1:10.89 [7]	0:59.45 [8]	0:47.77 [7]	0:35.77 [7]	0:23.62 [7]	0:35.77	
		Matthew McGillivray		Overall	1200m	(0:13.64)	(0:11.44)	(0:11.68)	(0:12.00)	(0:12.15)	(0:11.61)		
2	1	OCTAVIO	2	67.9	0:11.09	1:24.59 [2]	1:11.00 [6]	0:59.91 [6]	0:48.26 [5]	0:36.09 [6]	0:23.94 [5]	0:36.09	+0
		James Orman		Overall	1200m	(0:13.59)	(0:11.09)	(0:11.65)	(0:12.17)	(0:12.15)	(0:11.76)		
3	9	DAWN PARTY	3	66.1	0:11.14	1:24.68 [3]	1:10.84 [9]	0:59.70 [7]	0:47.91 [8]	0:35.73 [9]	0:23.73 [8]	0:35.73	-5
		Justin Huxtable		1200m	1200m	(0:13.84)	(0:11.14)	(0:11.79)	(0:12.18)	(0:12.00)	(0:11.57)		
4	6	NEARA REWARD	14	67.5	0:10.94	1:24.75 [4]	1:11.30 [2]	1:00.36 [3]	0:48.66 [3]	0:36.54 [4]	0:24.27 [3]	0:36.54	+0
		Ben Thompson		1200m	1200m	(0:13.45)	(0:10.94)	(0:11.70)	(0:12.12)	(0:12.27)	(0:11.81)		
5	2	DEFERENTIAL	13	66.3	0:11.29	1:24.87 [5]	1:10.46 [13]	0:59.17 [13]	0:47.50 [12]	0:35.81 [10]	0:23.57 [12]	0:35.81	+2
		Blake Spriggs		1200m	1200m	(0:14.41)	(0:11.29)	(0:11.67)	(0:11.69)	(0:12.24)	(0:11.58)		
6	14	DIVINE CHARM	11	66.0	0:11.13	1:24.90 [6]	1:10.74 [10]	0:59.61 [10]	0:47.91 [10]	0:35.83 [11]	0:23.72 [11]	0:35.83	+6
		Karl Zechner		1200m	1200m	(0:14.16)	(0:11.13)	(0:11.70)	(0:12.08)	(0:12.11)	(0:11.48)		
7	3	HOW YA BEEN ANYWAY	16	66.0	0:11.26	1:24.94 [7]	1:10.74 [11]	0:59.48 [11]	0:47.72 [11]	0:35.86 [12]	0:23.87 [9]	0:35.86	-1
		Trudy Thornton		1200m	1200m	(0:14.20)	(0:11.26)	(0:11.76)	(0:11.86)	(0:11.99)	(0:11.54)		
8	18	CRYSTALLIZATION	5	67.6	0:10.95	1:25.28 [8]	1:11.81 [4]	1:00.86 [4]	0:49.15 [4]	0:37.10 [3]	0:24.73 [4]	0:37.10	-5
		Rikki Jamieson		1200m	1200m	(0:13.47)	(0:10.95)	(0:11.71)	(0:12.05)	(0:12.37)	(0:12.04)		
9	7	SON OF SATONO	15	68.4	0:10.78	1:25.38 [9]	1:11.92 [3]	1:01.14 [2]	0:49.52 [2]	0:37.36 [2]	0:25.08 [1]	0:37.36	-1
		Todd Banks		1200m	1200m	(0:13.46)	(0:10.78)	(0:11.62)	(0:12.16)	(0:12.28)	(0:12.22)		
10	10	ROMEUS	4	66.5	0:11.36	1:26.38 [10]	1:12.56 [8]	1:01.20 [9]	0:49.45 [9]	0:37.50 [8]	0:25.22 [10]	0:37.50	+4
		Samantha Collett		1200m	1200m	(0:13.82)	(0:11.36)	(0:11.75)	(0:11.95)	(0:12.28)	(0:12.21)		

Scratched: Aces Up (#8), Champagne Bender (#12), My Mischka (#16), Mooloolaba Magic (#5), Pride Of Passion (#11)

Report Created: Fri 6 October 2023 21:33 GMT+10 (Note: Timing is based on position data)

[] Ranking at each section and finish .:-..- No data available at this section

NA No data available





#### Race 5: HWL EBSWORTH LAWYERS Maiden Handicap - 1400m



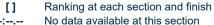
06 October 2023 - 19:59

Track Rating: Good 4, Weather: Fine, Rail Position: +6m

Section Field		s				Overall 1:24.53 (0:13.40)	1200m 1:11.13 (0:10.74)	1000m 1:00.39 (0:11.56)	800m 0:48.83 (0:12.13)	600m 0:36.70 (0:12.47)	400m 0:24.23 (0:11.99)	Last 600m 0:36.70	
Rank	TAE	3 Horse/Jockey	Barrier	Top Speed [km/h]	Fastest Section								Distance Travelled [m]
11	13	CHRISTMAS TIME	1	67.9	0:11.05	1:26.73 [11]	1:13.21 [5]	1:02.16 [5]	0:50.32 [6]	0:38.34 [5]	0:25.90 [6]	0:38.34	-7
		Olivia Webb		Overall	1200m	(0:13.52)	(0:11.05)	(0:11.84)	(0:11.98)	(0:12.44)	(0:12.31)		
12	17	ON THE MANTLE	12	65.4	0:11.25	1:27.91 [12]	1:13.63 [12]	1:02.38 [12]	0:50.48 [13]	0:38.55 [13]	0:26.52 [13]	0:38.55	+0
		Nathan Thomas		1200m	1200m	(0:14.28)	(0:11.25)	(0:11.90)	(0:11.93)	(0:12.03)	(0:12.12)		
13	15	MIZMCKEON	7	68.9	0:10.74	1:28.60 [13]	1:15.20 [1]	1:04.46 [1]	0:52.90 [1]	0:40.77 [1]	0:28.20 [2]	0:40.77	-3
		Cejay Graham		1200m	1200m	(0:13.40)	(0:10.74)	(0:11.56)	(0:12.13)	(0:12.57)	(0:13.13)		

Scratched: Aces Up (#8), Champagne Bender (#12), My Mischka (#16), Mooloolaba Magic (#5), Pride Of Passion (#11)





SCN Saddle cloth number
DNF Did not finish

DNF Did not finishDNT Did not track





#### Race 5: HWL EBSWORTH LAWYERS Maiden Handicap - 1400m



06 October 2023 - 19:59

Track Rating: Good 4, Weather: Fine, Rail Position: +6m

 
 Section
 200m
 Last 600m

 Field Times
 0:12.24 (0:12.24)
 0:36.70

						(0::=:=:)				
Rank	TAB	Horse/Jockey	Barrier	Top Speed [km/h]	Fastest Section		Margin			Distance Travelled [m]
1	4	KARAOKE AL	9	66.1	0:11.44	0:12.01 [3]	1:24.53		0:35.77	
		Matthew McGillivray		Overall	1200m	(0:12.01)				
2	1	OCTAVIO	2	67.9	0:11.09	0:12.18 [2]	0.3L		0:36.09	+0
		James Orman		Overall	1200m	(0:12.18)				
3	9	DAWN PARTY	3	66.1	0:11.14	0:12.16 [5]	0.7L		0:35.73	-5
		Justin Huxtable		1200m	1200m	(0:12.16)				
4	6	NEARA REWARD	14	67.5	0:10.94	0:12.46 [1]	1L		0:36.54	+0
		Ben Thompson		1200m	1200m	(0:12.46)				
5	2	DEFERENTIAL	13	66.3	0:11.29	0:11.99 [9]	1.5L		0:35.81	+2
		Blake Spriggs		1200m	1200m	(0:11.99)				
6	14	DIVINE CHARM	11	66.0	0:11.13	0:12.24 [8]	1.6L		0:35.83	+6
		Karl Zechner		1200m	1200m	(0:12.24)				
7	3	HOW YA BEEN ANYWAY	16	66.0	0:11.26	0:12.33 [7]	1.8L		0:35.86	-1
		Trudy Thornton		1200m	1200m	(0:12.33)				
8	18	CRYSTALLIZATION	5	67.6	0:10.95	0:12.69 [6]	3.8L		0:37.10	-5
		Rikki Jamieson		1200m	1200m	(0:12.69)				
9	7	SON OF SATONO	15	68.4	0:10.78	0:12.86 [3]	4.2L		0:37.36	-1
		Todd Banks		1200m	1200m	(0:12.86)				
10	10	ROMEUS	4	66.5	0:11.36	0:13.01 [11]	10L		0:37.50	+4
		Samantha Collett		1200m	1200m	(0:13.01)				

Scratched: Aces Up (#8), Champagne Bender (#12), My Mischka (#16), Mooloolaba Magic (#5), Pride Of Passion (#11)

Report Created: Fri 6 October 2023 21:33 GMT+10 (Note: Timing is based on position data)

[] Ranking at each section and finish .:-.-- No data available at this section

NA

No data available at this sect

No data available

SCN Saddle cloth number
DNF Did not finish
DNT Did not track



Page 8/15



# Race 5: HWL EBSWORTH LAWYERS Maiden Handicap - 1400m



06 October 2023 - 19:59

Track Rating: Good 4, Weather: Fine, Rail Position: +6m

Sec Field	tion d Tim	nes					200m 0:12.24 (0:12.24)			Last 600m 0:36.70	
Ran	ık T	AB	Horse/Jockey	Barrier	Top Speed [km/h]	Fastest Section		Margin			Distance Travelled [m]
11	1	13	CHRISTMAS TIME	1	67.9	0:11.05	0:13.59 [10]	12L		0:38.34	-7
			Olivia Webb		Overall	1200m	(0:13.59)				
12	•	17	ON THE MANTLE	12	65.4	0:11.25	0:14.40 [12]	18.8L		0:38.55	+0
			Nathan Thomas		1200m	1200m	(0:14.40)				
13	1	15	MIZMCKEON	7	68.9	0:10.74	0:15.07 [13]	22.8L		0:40.77	-3
			Cejay Graham		1200m	1200m	(0:15.07)				

Scratched: Aces Up (#8), Champagne Bender (#12), My Mischka (#16), Mooloolaba Magic (#5), Pride Of Passion (#11)





Page 9/15



# Sunshine Coast QLD Professional Race 6: ARCHERS THE STRATA PROFESSIONALS BENCHMARK 68

Handicap - 1800m



06 October 2023 - 20:25

Track Rating: Good 4, Weather: Fine, Rail Position: +6m

Section Field						Overall 1:49.99 (0:13.47)	1600m 1:36.52 (0:10.94)	1400m 1:25.58 (0:11.81)	1200m 1:13.77 (0:12.26)	1000m 1:01.51 (0:12.61)	800m 0:48.90 (0:12.52)	600m 0:36.38 (0:11.99)	Last 600m 0:36.38	
Rank	TAB	Horse/Jockey	Barrier	Top Speed [km/h]	Fastest Section									Distance Travelled [m]
1	8	SET ME UP	6	65.5	0:11.29	1:49.99 [1]	1:35.58 [10]	1:24.29 [10]	1:12.61 [9]	1:00.24 [9]	0:47.73 [9]	0:35.44 [9]	0:35.44	
		Jaden Lloyd		1600m	1600m	(0:14.41)	(0:11.29)	(0:11.68)	(0:12.37)	(0:12.51)	(0:12.29)	(0:11.99)		
2	7	DHAKURI	4	66.1	0:11.21	1:50.06 [2]	1:35.68 [9]	1:24.47 [9]	1:12.62 [10]	1:00.23 [10]	0:47.74 [10]	0:35.40 [10]	0:35.40	+11
		Justin Huxtable		1600m	1600m	(0:14.38)	(0:11.21)	(0:11.85)	(0:12.39)	(0:12.49)	(0:12.34)	(0:11.67)		
3	1	APPLICATIONS	1	67.0	0:10.94	1:50.28 [3]	1:36.81 [1]	1:25.87 [1]	1:14.06 [1]	1:01.80 [1]	0:49.19 [1]	0:36.67 [1]	0:36.67	+5
		Boris Thornton		1600m	1600m	(0:13.47)	(0:10.94)	(0:11.81)	(0:12.26)	(0:12.61)	(0:12.52)	(0:11.99)		
4	9	ENDLESS MYSTERY	5	66.1	0:11.24	1:50.29 [4]	1:36.23 [7]	1:24.99 [7]	1:13.15 [7]	1:00.90 [7]	0:48.38 [7]	0:35.93 [7]	0:35.93	+13
		Luke Tarrant		1600m	1600m	(0:14.06)	(0:11.24)	(0:11.84)	(0:12.25)	(0:12.52)	(0:12.45)	(0:12.02)		
5	4	EARLY THOUGHTS	9	66.4	0:11.14	1:50.31 [5]	1:36.77 [3]	1:25.63 [2]	1:13.73 [2]	1:01.49 [2]	0:48.90 [2]	0:36.41 [2]	0:36.41	+2
		Jasper Franklin		1600m	1600m	(0:13.54)	(0:11.14)	(0:11.90)	(0:12.24)	(0:12.59)	(0:12.49)	(0:12.03)		
6	14	ZELSON	7	67.3	0:11.04	1:50.35 [6]	1:36.35 [6]	1:25.31 [6]	1:13.44 [6]	1:01.00 [6]	0:48.52 [6]	0:36.08 [6]	0:36.08	+0
		Adin Thompson		1600m	1600m	(0:14.00)	(0:11.04)	(0:11.87)	(0:12.44)	(0:12.48)	(0:12.44)	(0:11.92)		
7	6	COUP DE TONNERRE	3	68.1	0:10.99	1:50.52 [7]	1:36.72 [4]	1:25.73 [4]	1:13.90 [3]	1:01.68 [3]	0:49.06 [3]	0:36.57 [3]	0:36.57	+9
		Ben Thompson		1600m	1600m	(0:13.80)	(0:10.99)	(0:11.83)	(0:12.22)	(0:12.62)	(0:12.49)	(0:12.00)		
8	2	EIGER	10	66.6	0:11.26	1:50.60 [8]	1:37.09 [2]	1:25.83 [3]	1:13.94 [4]	1:01.62 [4]	0:49.07 [4]	0:36.58 [4]	0:36.58	+11
		Jake Bayliss		1600m	1600m	(0:13.51)	(0:11.26)	(0:11.89)	(0:12.32)	(0:12.55)	(0:12.49)	(0:11.94)		
9	11	GULF OF SAROS	12	66.6	0:11.19	1:50.63 [9]	1:36.81 [5]	1:25.62 [5]	1:13.75 [5]	1:01.44 [5]	0:48.91 [5]	0:36.37 [5]	0:36.37	+12
		Matthew Powell		Overall	1600m	(0:13.82)	(0:11.19)	(0:11.87)	(0:12.31)	(0:12.53)	(0:12.54)	(0:11.96)		
10	5	LUCKY EXCHANGE	2	65.5	0:11.24	1:50.65 [10]	1:36.42 [8]	1:25.18 [8]	1:13.50 [8]	1:01.17 [8]	0:48.71 [8]	0:36.27 [8]	0:36.27	+2
		Damien Thornton		1600m	1600m	(0:14.23)	(0:11.24)	(0:11.68)	(0:12.33)	(0:12.46)	(0:12.44)	(0:12.00)		

Scratched: Daulat Tai Panaziz (#12), Roman Heir (#13), Hollywood Park (#10), Better Not Bitter (#3)

Report Created: Fri 6 October 2023 21:33 GMT+10 (Note: Timing is based on position data)

[] Ranking at each section and finish .:-..- No data available at this section

NA No data available

SCN Saddle cloth number
DNF Did not finish

**DNT** Did not linish



Page 10/15



# Sunshine Coast QLD Professional Race 6: ARCHERS THE STRATA PROFESSIONALS BENCHMARK 68

Handicap - 1800m

06 October 2023 - 20:25



Track Rating: Good 4, Weather: Fine, Rail Position: +6m

Section		400m	200m		Last 600m
Field Times		0:24.39 (0:11.89)	0:12.50 (0:12.50)		0:36.38
Dank TAD Haras/Jackey	Parrier Tan Chard E	Contract		Morgin	

						(0.11.03)	(0.12.50)			
Rank	TAB	B Horse/Jockey	Barrier	Top Speed [km/h]	Fastest Section			Margin		Distance Travelled [m]
1	8	SET ME UP	6	65.5	0:11.29	0:23.45 [10]	0:12.07 [7]	1:49.99	0:35.44	
		Jaden Lloyd		1600m	1600m	(0:11.38)	(0:12.07)			
2	7	DHAKURI	4	66.1	0:11.21	0:23.73 [7]	0:12.36 [2]	0.3L	0:35.40	+11
		Justin Huxtable		1600m	1600m	(0:11.37)	(0:12.36)			
3	1	APPLICATIONS	1	67.0	0:10.94	0:24.68 [1]	0:12.79 [1]	1.6L	0:36.67	+5
		Boris Thornton		1600m	1600m	(0:11.89)	(0:12.79)			
4	9	ENDLESS MYSTERY	5	66.1	0:11.24	0:23.91 [8]	0:12.40 [6]	1.7L	0:35.93	+13
		Luke Tarrant		1600m	1600m	(0:11.51)	(0:12.40)			
5	4	EARLY THOUGHTS	9	66.4	0:11.14	0:24.38 [2]	0:12.57 [3]	1.8L	0:36.41	+2
		Jasper Franklin		1600m	1600m	(0:11.81)	(0:12.57)			
6	14	ZELSON	7	67.3	0:11.04	0:24.16 [5]	0:12.42 [8]	2L	0:36.08	+0
		Adin Thompson		1600m	1600m	(0:11.74)	(0:12.42)			
7	6	COUP DE TONNERRE	3	68.1	0:10.99	0:24.57 [3]	0:12.75 [4]	3L	0:36.57	+9
		Ben Thompson		1600m	1600m	(0:11.82)	(0:12.75)			
8	2	EIGER	10	66.6	0:11.26	0:24.64 [4]	0:12.74 [5]	3.3L	0:36.58	+11
		Jake Bayliss		1600m	1600m	(0:11.90)	(0:12.74)			
9	11	GULF OF SAROS	12	66.6	0:11.19	0:24.41 [6]	0:12.57 [10]	3.5L	0:36.37	+12
		Matthew Powell		Overall	1600m	(0:11.84)	(0:12.57)			
10	5	LUCKY EXCHANGE	2	65.5	0:11.24	0:24.27 [9]	0:12.66 [9]	3.6L	0:36.27	+2
		Damien Thornton		1600m	1600m	(0:11.61)	(0:12.66)			

Scratched: Daulat Tai Panaziz (#12), Roman Heir (#13), Hollywood Park (#10), Better Not Bitter (#3)

Report Created: Fri 6 October 2023 21:33 GMT+10 (Note: Timing is based on position data)

[] Ranking at each section and finish
-:--- No data available at this section

NA No data available

SCN Saddle cloth number
DNF Did not finish
DNT Did not track



Page 11/15



Race 7: HUMENERGY Class 1 Handicap - 1600m

06 October 2023 - 20:56



Track Rating: Good 4, Weather: Fine, Rail Position: +6m

Section Field						Overall 1:36.69 (0:13.33)	1400m 1:23.36 (0:11.11)	1200m 1:12.25 (0:11.35)	1000m 1:00.90 (0:11.95)	800m 0:48.95 (0:12.33)	600m 0:36.62 (0:12.39)	400m 0:24.23 (0:12.09)	Last 600m 0:36.62	
Rank	TAB	Horse/Jockey	Barrier	Top Speed [km/h]	Fastest Section									Distance Travelled [m]
1	13	WILLNOTQUIT	4	65.5	0:11.38	1:36.69 [1]	1:22.99 [5]	1:11.61 [7]	0:59.87 [7]	0:47.94 [7]	0:35.83 [6]	0:23.70 [5]	0:35.83	
		Ben Thompson		1400m	1400m	(0:13.70)	(0:11.38)	(0:11.74)	(0:11.93)	(0:12.11)	(0:12.13)	(0:11.56)		
2	2	VALANTINO ROC	13	66.7	0:11.20	1:37.04 [2]	1:23.50 [4]	1:12.30 [5]	1:00.58 [5]	0:48.56 [5]	0:36.22 [5]	0:24.20 [3]	0:36.22	+6
		Jake Bayliss		1400m	1400m	(0:13.54)	(0:11.20)	(0:11.72)	(0:12.02)	(0:12.34)	(0:12.02)	(0:11.77)		
3	12	PROSPETTIVA	11	66.2	0:11.17	1:37.25 [3]	1:22.94 [10]	1:11.77 [10]	1:00.05 [10]	0:47.98 [10]	0:35.93 [10]	0:23.91 [10]	0:35.93	+4
		Jaden Lloyd		1400m	1400m	(0:14.31)	(0:11.17)	(0:11.72)	(0:12.07)	(0:12.05)	(0:12.02)	(0:11.65)		
4	1	MONEY MAN	6	67.1	0:11.13	1:37.45 [4]	1:24.06 [3]	1:12.93 [3]	1:01.26 [4]	0:49.20 [4]	0:36.82 [4]	0:24.58 [4]	0:36.82	+3
		Bailey Wheeler		1400m	1400m	(0:13.39)	(0:11.13)	(0:11.67)	(0:12.06)	(0:12.38)	(0:12.24)	(0:11.95)		
5	3	SUBSTANCE	12	65.5	0:11.26	1:37.62 [5]	1:23.08 [11]	1:11.82 [11]	1:00.20 [11]	0:48.18 [11]	0:36.17 [11]	0:24.14 [11]	0:36.17	+1
		Justin Huxtable		1400m	1400m	(0:14.54)	(0:11.26)	(0:11.62)	(0:12.02)	(0:12.01)	(0:12.03)	(0:11.85)		
6	11	ANATINI	5	68.0	0:11.17	1:37.75 [6]	1:24.02 [7]	1:12.85 [6]	1:01.14 [6]	0:49.11 [6]	0:36.76 [7]	0:24.72 [7]	0:36.76	+10
		Samantha Collett		Overall	1400m	(0:13.73)	(0:11.17)	(0:11.71)	(0:12.03)	(0:12.35)	(0:12.04)	(0:11.94)		
7	8	SIGNITA	8	65.8	0:11.15	1:37.85 [7]	1:23.72 [9]	1:12.57 [9]	1:00.88 [8]	0:48.82 [9]	0:36.72 [9]	0:24.52 [9]	0:36.72	+4
		Cejay Graham		1400m	1400m	(0:14.13)	(0:11.15)	(0:11.69)	(0:12.06)	(0:12.10)	(0:12.20)	(0:12.12)		
8	9	ON HARGRAVE	10	66.5	0:11.17	1:38.38 [8]	1:24.30 [8]	1:13.13 [8]	1:01.34 [9]	0:49.37 [8]	0:37.26 [8]	0:25.16 [8]	0:37.26	+1
		Boris Thornton		1400m	1400m	(0:14.08)	(0:11.17)	(0:11.79)	(0:11.97)	(0:12.11)	(0:12.10)	(0:11.90)		
9	7	GLENGARRY	1	66.4	0:11.11	1:38.40 [9]	1:25.07 [1]	1:13.96 [1]	1:02.33 [3]	0:50.42 [2]	0:38.06 [2]	0:25.73 [2]	0:38.06	+1
		Luke Tarrant		1400m	1400m	(0:13.33)	(0:11.11)	(0:11.63)	(0:11.91)	(0:12.36)	(0:12.33)	(0:12.40)		
10	14	RICHUNCLEMONEYBAGS	7	67.9	0:10.93	1:38.92 [10]	1:25.20 [6]	1:14.27 [4]	1:03.13 [1]	0:51.18 [1]	0:38.85 [1]	0:26.46 [1]	0:38.85	+2
		Adin Thompson		1400m	1400m	(0:13.72)	(0:10.93)	(0:11.14)	(0:11.95)	(0:12.33)	(0:12.39)	(0:12.53)		

Scratched: Social Star (#10), Naughty Harry (#5), Summer Star (#15), Cue To Conquer (#6)

Report Created: Fri 6 October 2023 21:33 GMT+10 (Note: Timing is based on position data)

[] Ranking at each section and finish .:-..- No data available at this section

NA No data available

SCN Saddle cloth number
DNF Did not finish

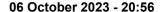
DNT Did not track



Page 12/15



Race 7: HUMENERGY Class 1 Handicap - 1600m






Track Rating: Good 4, Weather: Fine, Rail Position: +6m

Section Field Times						Overall 1:36.69 (0:13.33)	1400m 1:23.36 (0:11.11)	1200m 1:12.25 (0:11.35)	1000m 1:00.90 (0:11.95)	800m 0:48.95 (0:12.33)	600m 0:36.62 (0:12.39)	400m 0:24.23 (0:12.09)	Last 600m 0:36.62	
Rank TAB Horse/Jockey B			Barrier	Top Speed [km/h]	Fastest Section									Distance Travelled [m]
11	4	BLUE SWIMMER	3	66.2	0:11.11	1:38.95 [11]	1:25.59 [2]	1:14.48 [2]	1:02.90 [2]	0:50.77 [3]	0:38.36 [3]	0:25.96 [6]	0:38.36	+3
		Emily Lang		1400m	1400m	(0:13.36)	(0:11.11)	(0:11.58)	(0:12.13)	(0:12.41)	(0:12.40)	(0:12.25)		

Scratched: Social Star (#10), Naughty Harry (#5), Summer Star (#15), Cue To Conquer (#6)









Race 7: HUMENERGY Class 1 Handicap - 1600m



06 October 2023 - 20:56

Track Rating: Good 4, Weather: Fine, Rail Position: +6m

 
 Section
 200m
 Last 600m

 Field Times
 0:12.14 (0:12.14)
 0:36.62

						(0.12.14)				
Rank	TAB	Horse/Jockey	Barrier	Top Speed [km/h]	Fastest Section		Margin			Distance Travelled [m]
1	13	WILLNOTQUIT	4	65.5	0:11.38	0:12.14 [1]	1:36.69		0:35.83	
		Ben Thompson		1400m	1400m	(0:12.14)				
2	2	VALANTINO ROC	13	66.7	0:11.20	0:12.43 [2]	2L		0:36.22	+6
		Jake Bayliss		1400m	1400m	(0:12.43)				
3	12	PROSPETTIVA	11	66.2	0:11.17	0:12.26 [6]	3L		0:35.93	+4
		Jaden Lloyd		1400m	1400m	(0:12.26)				
4	1	MONEY MAN	6	67.1	0:11.13	0:12.63 [3]	4L		0:36.82	+3
		Bailey Wheeler		1400m	1400m	(0:12.63)				
5	3	SUBSTANCE	12	65.5	0:11.26	0:12.29 [10]	4.8L		0:36.17	+1
		Justin Huxtable		1400m	1400m	(0:12.29)				
6	11	ANATINI	5	68.0	0:11.17	0:12.78 [4]	5.3L		0:36.76	+10
		Samantha Collett		Overall	1400m	(0:12.78)				
7	8	SIGNITA	8	65.8	0:11.15	0:12.40 [11]	5.7L		0:36.72	+4
		Cejay Graham		1400m	1400m	(0:12.40)				
8	9	ON HARGRAVE	10	66.5	0:11.17	0:13.26 [8]	8.7L		0:37.26	+1
		Boris Thornton		1400m	1400m	(0:13.26)				
9	7	GLENGARRY	1	66.4	0:11.11	0:13.33 [7]	8.8L		0:38.06	+1
		Luke Tarrant		1400m	1400m	(0:13.33)				
10	14	RICHUNCLEMONEYBAGS	7	67.9	0:10.93	0:13.93 [5]	11.8L		0:38.85	+2
		Adin Thompson		1400m	1400m	(0:13.93)				

Scratched: Social Star (#10), Naughty Harry (#5), Summer Star (#15), Cue To Conquer (#6)

Report Created: Fri 6 October 2023 21:33 GMT+10 (Note: Timing is based on position data)

[] Ranking at each section and finish .:-..- No data available at this section

NA No data available

SCN Saddle cloth number
DNF Did not finish
DNT Did not track



Page 14/15



Race 7: HUMENERGY Class 1 Handicap - 1600m



06 October 2023 - 20:56

Track Rating: Good 4, Weather: Fine, Rail Position: +6m

 Section
 200m
 Last 600m

 Field Times
 0:12.14
 0:36.62

 (0:12.14)
 0:36.62

R	ank	TAB	Horse/Jockey	Barrier	Top Speed [km/h]	Fastest Section	, ,	Margin		Distance Travelled [m]
	11	4	BLUE SWIMMER	3	66.2	0:11.11	0:13.71 [9]	11.9L	0:38.36	+3
			Emily Lang		1400m	1400m	(0:13.71)			

Scratched: Social Star (#10), Naughty Harry (#5), Summer Star (#15), Cue To Conquer (#6)



