

Race 1: TIACS RACES 3 NOVEMBER BUY TICKETS QTIS Three-Year-Old BENCHMARK 65 Handicap - 1200m

11 October 2023 - 13:18



Track Rating: Good 4, Weather: Fine, Rail Position: +6.0m Entire

Section Field		5				Overall 1:09.84 (0:13.61)	1000m 0:56.23 (0:10.97)	800m 0:45.26 (0:11.25)	600m 0:34.01 (0:11.46)	400m 0:22.55 (0:11.41)	200m 0:11.14 (0:11.14)		Last 600m 0:34.01	
Rank	TAB	B Horse/Jockey	Barrier	Top Speed [km/h]	Fastest Section							Margin		Distance Travelled [m]
1	5	WEIGALL TIGER	3	67.6	0:11.00	1:09.84 [1]	0:55.94 [5]	0:44.94 [4]	0:33.71 [4]	0:22.31 [3]	0:11.14 [1]	1:09.84	0:33.71	
		Cejay Graham		1000m	1000m	(0:13.90)	(0:11.00)	(0:11.23)	(0:11.40)	(0:11.17)	(0:11.14)			
2	6	WINSOME STAR	2	66.9	0:10.97	1:10.08 [2]	0:55.81 [8]	0:44.84 [7]	0:33.41 [7]	0:22.15 [7]	0:11.07 [6]	1.3L	0:33.41	-1
		Jaden Lloyd		1000m	1000m	(0:14.27)	(0:10.97)	(0:11.43)	(0:11.26)	(0:11.08)	(0:11.07)			
3	8	SOO SWEET	8	67.9	0:11.04	1:10.19 [3]	0:56.54 [2]	0:45.50 [3]	0:34.08 [3]	0:22.64 [4]	0:11.33 [2]	1.8L	0:34.08	+3
		Martin Harley		Overall	1000m	(0:13.65)	(0:11.04)	(0:11.42)	(0:11.44)	(0:11.31)	(0:11.33)			
4	3	BANDASHA	7	65.8	0:11.09	1:10.41 [4]	0:56.22 [7]	0:45.13 [8]	0:33.61 [8]	0:22.32 [8]	0:11.19 [8]	3.1L	0:33.61	+3
		Ben Thompson		400m	1000m	(0:14.19)	(0:11.09)	(0:11.52)	(0:11.29)	(0:11.13)	(0:11.19)			
5	1	TOP FUN	5	66.1	0:11.19	1:10.64 [5]	0:56.64 [6]	0:45.45 [6]	0:34.02 [6]	0:22.75 [6]	0:11.48 [7]	4.4L	0:34.02	+2
		Angela Jones		Overall	1000m	(0:14.00)	(0:11.19)	(0:11.43)	(0:11.27)	(0:11.27)	(0:11.48)			
6	4	OBEROI PRINCESS	6	67.9	0:10.76	1:10.85 [6]	0:57.03 [4]	0:46.27 [1]	0:34.95 [2]	0:23.48 [2]	0:11.97 [4]	5.4L	0:34.95	+2
		Samantha Collett		1000m	1000m	(0:13.82)	(0:10.76)	(0:11.32)	(0:11.47)	(0:11.51)	(0:11.97)			
7	7	MASTERPLAN	4	67.3	0:11.14	1:10.97 [7]	0:57.16 [3]	0:46.02 [5]	0:34.63 [5]	0:23.39 [5]	0:11.98 [5]	5.9L	0:34.63	+4
		Justin Stanley		1000m	1000m	(0:13.81)	(0:11.14)	(0:11.39)	(0:11.24)	(0:11.41)	(0:11.98)			
8	2	GALWAY HUSSLER	1	67.2	0:11.02	1:10.98 [8]	0:57.37 [1]	0:46.35 [2]	0:35.15 [1]	0:23.69 [1]	0:12.10 [3]	6L	0:35.15	-2
		Jake Molloy		1000m	1000m	(0:13.61)	(0:11.02)	(0:11.20)	(0:11.46)	(0:11.59)	(0:12.10)			

Report Created: Wed 11 October 2023 18:04 GMT+ (Note: Timing is based on position data)

[] Ranking at each section and finish .:-..- No data available at this section

NA

No data available at this se





Race 2: TAB Maiden Plate - 1690m





Track Rating: Good 4, Weather: Fine, Rail Position: +6.0m Entire

Section Field		5				Overall 1:43.08 (0:18.94)	1400m 1:24.14 (0:11.12)	1200m 1:13.02 (0:11.91)	1000m 1:01.11 (0:12.70)	800m 0:48.41 (0:12.40)	600m 0:36.01 (0:12.14)	400m 0:23.87 (0:11.94)	Last 600m 0:36.01	
Rank	TAB	B Horse/Jockey	Barrier	Top Speed [km/h]	Fastest Section									Distance Travelled [m]
1	12	SHY GUY	8	66.8	0:11.44	1:43.08 [1]	1:23.87 [3]	1:12.43 [3]	1:00.48 [3]	0:47.94 [4]	0:35.53 [3]	0:23.68 [3]	0:35.53	
		James Orman		1400m	1400m	(0:19.21)	(0:11.44)	(0:11.95)	(0:12.54)	(0:12.41)	(0:11.85)	(0:11.79)		
2	8	UNITED FRONT	11	64.0	0:11.37	1:43.26 [2]	1:22.72 [13]	1:11.35 [13]	0:59.39 [13]	0:47.05 [13]	0:35.06 [12]	0:23.19 [10]	0:35.06	+2
		Martin Harley		400m	1400m	(0:20.54)	(0:11.37)	(0:11.96)	(0:12.34)	(0:11.99)	(0:11.87)	(0:11.65)		
3	7	SPACE JOURNEY	7	65.6	0:11.53	1:43.28 [3]	1:23.89 [5]	1:12.36 [5]	1:00.49 [6]	0:47.94 [5]	0:35.62 [6]	0:23.71 [5]	0:35.62	-4
		Jag Guthmann-Chester		Overall	1400m	(0:19.39)	(0:11.53)	(0:11.87)	(0:12.55)	(0:12.32)	(0:11.91)	(0:11.91)		
4	13	VICTORY ROLL	5	63.6	0:11.46	1:43.29 [4]	1:23.13 [11]	1:11.67 [11]	0:59.74 [11]	0:47.52 [10]	0:35.29 [9]	0:23.43 [7]	0:35.29	+3
		Ben Thompson		1400m	1400m	(0:20.16)	(0:11.46)	(0:11.93)	(0:12.22)	(0:12.23)	(0:11.86)	(0:11.81)		
5	1	A DIME APPROACH	9	65.7	0:11.20	1:43.54 [5]	1:23.76 [7]	1:12.56 [6]	1:00.78 [5]	0:48.20 [6]	0:35.88 [5]	0:24.07 [4]	0:35.88	+3
		Blake Spriggs		1400m	1400m	(0:19.78)	(0:11.20)	(0:11.78)	(0:12.58)	(0:12.32)	(0:11.81)	(0:12.05)		
6	10	DUMA	12	66.6	0:11.17	1:43.55 [6]	1:24.45 [2]	1:13.28 [2]	1:01.26 [2]	0:48.74 [2]	0:36.40 [2]	0:24.33 [2]	0:36.40	-4
		Samantha Collett		1400m	1400m	(0:19.10)	(0:11.17)	(0:12.02)	(0:12.52)	(0:12.34)	(0:12.07)	(0:11.93)		
7	9	BOLD SPLENDOR	1	64.4	0:11.41	1:43.72 [7]	1:23.92 [8]	1:12.51 [8]	1:00.75 [7]	0:48.35 [7]	0:35.98 [7]	0:23.84 [9]	0:35.98	-9
		Taylor Marshall		Overall	1400m	(0:19.80)	(0:11.41)	(0:11.76)	(0:12.40)	(0:12.37)	(0:12.14)	(0:11.91)		
8	11	EXTREME STATE	4	64.6	0:11.42	1:43.96 [8]	1:23.98 [10]	1:12.56 [10]	1:00.73 [9]	0:48.21 [9]	0:35.88 [10]	0:23.81 [11]	0:35.88	-3
		Jake Bayliss		Overall	1400m	(0:19.98)	(0:11.42)	(0:11.83)	(0:12.52)	(0:12.33)	(0:12.07)	(0:11.83)		
9	6	ROYAL COURT	2	64.6	0:11.38	1:44.09 [9]	1:24.35 [6]	1:12.97 [7]	1:01.04 [8]	0:48.47 [8]	0:36.10 [8]	0:24.23 [6]	0:36.10	-2
		Dale Smith		1400m	1400m	(0:19.74)	(0:11.38)	(0:11.93)	(0:12.57)	(0:12.37)	(0:11.87)	(0:11.98)		
10	3	LICENCE TO THRILL	13	63.8	0:11.49	1:44.35 [10]	1:23.98 [12]	1:12.49 [12]	1:00.65 [12]	0:48.28 [12]	0:35.95 [13]	0:24.01 [12]	0:35.95	-5
		Nozi Tomizawa		Overall	1400m	(0:20.37)	(0:11.49)	(0:11.84)	(0:12.37)	(0:12.33)	(0:11.94)	(0:11.91)		

Report Created: Wed 11 October 2023 18:04 GMT+ (Note: Timing is based on position data)

[] Ranking at each section and finish .:-..- No data available at this section

NA

No data available at this section No data available





Race 2: TAB Maiden Plate - 1690m





Track Rating: Good 4, Weather: Fine, Rail Position: +6.0m Entire

Section Field		S				Overall 1:43.08 (0:18.94)	1400m 1:24.14 (0:11.12)	1200m 1:13.02 (0:11.91)	1000m 1:01.11 (0:12.70)	800m 0:48.41 (0:12.40)	600m 0:36.01 (0:12.14)	400m 0:23.87 (0:11.94)	Last 600m 0:36.01	
Rank	TAE	3 Horse/Jockey	Barrier	Top Speed [km/h]	Fastest Section									Distance Travelled [m]
11	5	MAGNATIC	10	66.2	0:11.12	1:44.65 [11]	1:25.71 [1]	1:14.59 [1]	1:02.68 [1]	0:49.98 [1]	0:37.58 [1]	0:25.44 [1]	0:37.58	-8
		Cejay Graham		1400m	1400m	(0:18.94)	(0:11.12)	(0:11.91)	(0:12.70)	(0:12.40)	(0:12.14)	(0:12.41)		
12	2	GOLD SAMURAI	3	63.7	0:11.41	1:45.37 [12]	1:25.47 [9]	1:14.06 [9]	1:02.10 [10]	0:49.54 [11]	0:37.19 [11]	0:25.02 [13]	0:37.19	+0
		Montanna Savva		1400m	1400m	(0:19.90)	(0:11.41)	(0:11.96)	(0:12.56)	(0:12.35)	(0:12.17)	(0:12.32)		
13	4	LUCIFER THE CAT	6	65.4	0:11.39	1:45.37 [13]	1:26.03 [4]	1:14.64 [4]	1:02.74 [4]	0:50.30 [3]	0:37.79 [4]	0:25.50 [8]	0:37.79	-8
		Luke Tarrant		Overall	1400m	(0:19.34)	(0:11.39)	(0:11.90)	(0:12.44)	(0:12.51)	(0:12.29)	(0:12.52)		





Ranking at each section and finish No data available at this section No data available





Race 2: TAB Maiden Plate - 1690m





Track Rating: Good 4, Weather: Fine, Rail Position: +6.0m Entire

Section 200m Last 600m **Field Times** 0:11.93 0:36.01 (0:11.93)

						(-			
Rank	TAB	Horse/Jockey	Barrier	Top Speed [km/h]	Fastest Section		Margin		Distance Travelled [m]
1	12	SHY GUY	8	66.8	0:11.44	0:11.89 [2]	1:43.08	0:35.53	
		James Orman		1400m	1400m	(0:11.89)			
2	8	UNITED FRONT	11	64.0	0:11.37	0:11.54 [7]	1L	0:35.06	+2
		Martin Harley		400m	1400m	(0:11.54)			
3	7	SPACE JOURNEY	7	65.6	0:11.53	0:11.80 [3]	1.1L	0:35.62	-4
		Jag Guthmann-Chester		Overall	1400m	(0:11.80)			
4	13	VICTORY ROLL	5	63.6	0:11.46	0:11.62 [6]	1.2L	0:35.29	+3
		Ben Thompson		1400m	1400m	(0:11.62)			
5	1	A DIME APPROACH	9	65.7	0:11.20	0:12.02 [4]	2.5L	0:35.88	+3
		Blake Spriggs		1400m	1400m	(0:12.02)			
6	10	DUMA	12	66.6	0:11.17	0:12.40 [1]	2.6L	0:36.40	-4
		Samantha Collett		1400m	1400m	(0:12.40)			
7	9	BOLD SPLENDOR	1	64.4	0:11.41	0:11.93 [8]	3.4L	0:35.98	-9
		Taylor Marshall		Overall	1400m	(0:11.93)			
8	11	EXTREME STATE	4	64.6	0:11.42	0:11.98 [10]	4.7L	0:35.88	-3
		Jake Bayliss		Overall	1400m	(0:11.98)			
9	6	ROYAL COURT	2	64.6	0:11.38	0:12.25 [9]	5.5L	0:36.10	-2
		Dale Smith		1400m	1400m	(0:12.25)			
10	3	LICENCE TO THRILL	13	63.8	0:11.49	0:12.10 [11]	7L	0:35.95	-5
		Nozi Tomizawa		Overall	1400m	(0:12.10)			

Report Created: Wed 11 October 2023 18:04 GMT+ (Note: Timing is based on position data)

[] Ranking at each section and finish No data available at this section

NA

No data available





Race 2: TAB Maiden Plate - 1690m





11 October 2023 - 13:54

Track Rating: Good 4, Weather: Fine, Rail Position: +6.0m Entire

 Section
 200m
 Last 600m

 Field Times
 0:11.93 (0:11.93)
 0:36.01

						(0.11.93)			
Rank	TAB	Horse/Jockey	Barrier	Top Speed [km/h]	Fastest Section		Margin		Distance Travelled [m]
11	5	MAGNATIC	10	66.2	0:11.12	0:13.03 [5]	8.8L	0:37.58	-8
		Cejay Graham		1400m	1400m	(0:13.03)			
12	2	GOLD SAMURAI	3	63.7	0:11.41	0:12.70 [13]	12.8L	0:37.19	+0
		Montanna Savva		1400m	1400m	(0:12.70)			
13	4	LUCIFER THE CAT	6	65.4	0:11.39	0:12.98 [12]	12.9L	0:37.79	-8
		Luke Tarrant		Overall	1400m	(0:12.98)			





Ranking at each section and finish No data available at this section

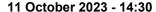
No data available







Race 3: BASE METAL FABRICATION Class 1 Handicap - 1200m





Track Rating: Good 4, Weather: Fine, Rail Position: +6.0m Entire

Section Field		5				Overall 1:10.56 (0:13.66)	1000m 0:56.90 (0:11.64)	800m 0:45.26 (0:11.62)	600m 0:33.64 (0:11.50)	400m 0:22.14 (0:11.12)	200m 0:11.02 (0:11.02)		Last 600m 0:33.64	
Rank	TAB	B Horse/Jockey	Barrier	Top Speed [km/h]	Fastest Section							Margin		Distance Travelled [m]
1	10	WISH I HAD	11	67.0	0:11.02	1:10.56 [1]	0:56.82 [2]	0:45.01 [2]	0:33.44 [2]	0:22.06 [2]	0:11.02 [1]	1:10.56	0:33.44	
		Samantha Collett		200m	200m	(0:13.74)	(0:11.81)	(0:11.57)	(0:11.38)	(0:11.04)	(0:11.02)			
2	1	A LOT OF BOOTY	1	67.8	0:10.90	1:10.80 [2]	0:56.87 [4]	0:45.06 [4]	0:33.56 [4]	0:22.04 [4]	0:11.14 [3]	1.3L	0:33.56	-2
		James Orman		400m	400m	(0:13.93)	(0:11.81)	(0:11.50)	(0:11.52)	(0:10.90)	(0:11.14)			
3	6	JOVITA	9	67.2	0:10.97	1:10.90 [3]	0:57.05 [3]	0:45.18 [3]	0:33.61 [5]	0:22.08 [6]	0:10.97 [7]	1.8L	0:33.61	+1
		Taylor Marshall		200m	200m	(0:13.85)	(0:11.87)	(0:11.57)	(0:11.53)	(0:11.11)	(0:10.97)			
4	2	DEALING'S DONE	3	66.7	0:10.93	1:10.92 [4]	0:56.74 [6]	0:44.96 [6]	0:33.37 [7]	0:21.95 [7]	0:11.02 [6]	1.9L	0:33.37	+2
		Jaden Lloyd		200m	400m	(0:14.18)	(0:11.78)	(0:11.59)	(0:11.42)	(0:10.93)	(0:11.02)			
5	7	JUMP'N FLY	8	65.6	0:11.06	1:11.00 [5]	0:56.94 [5]	0:45.26 [5]	0:33.80 [3]	0:22.35 [3]	0:11.29 [4]	2.3L	0:33.80	+2
		Angela Jones		400m	400m	(0:14.06)	(0:11.68)	(0:11.46)	(0:11.45)	(0:11.06)	(0:11.29)			
6	5	HELIKEDEMPRETTY	10	65.9	0:11.21	1:11.01 [6]	0:57.35 [1]	0:45.71 [1]	0:34.09 [1]	0:22.59 [1]	0:11.38 [2]	2.4L	0:34.09	-1
		Mark Du Plessis		Overall	400m	(0:13.66)	(0:11.64)	(0:11.62)	(0:11.50)	(0:11.21)	(0:11.38)			
7	3	HEADLOCK	6	65.3	0:11.11	1:11.09 [7]	0:56.77 [8]	0:45.10 [7]	0:33.69 [6]	0:22.31 [5]	0:11.20 [5]	2.8L	0:33.69	+4
		Ben Thompson		400m	400m	(0:14.32)	(0:11.67)	(0:11.41)	(0:11.38)	(0:11.11)	(0:11.20)			
8	8	MORE THAN SUBTLE	2	65.4	0:11.29	1:11.62 [8]	0:57.39 [7]	0:45.58 [8]	0:34.07 [8]	0:22.61 [8]	0:11.32 [8]	5.8L	0:34.07	-3
		Luke Tarrant		Overall	400m	(0:14.23)	(0:11.81)	(0:11.51)	(0:11.46)	(0:11.29)	(0:11.32)			

Scratched: Weigall Tiger (#9), Rustic Boom (#4), Blue Smartie (#11)

Report Created: Wed 11 October 2023 18:04 GMT+ (Note: Timing is based on position data)

[] Ranking at each section and finish .:-..- No data available at this section

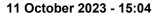
NA

No data available





Race 4: GREAT NORTHERN Maiden Plate - 1200m





Track Rating: Good 3, Weather: Fine, Rail Position: +6.0m Entire

Section Field		5				Overall 1:10.45 (0:13.77)	1000m 0:56.68 (0:10.74)	800m 0:45.94 (0:11.03)	600m 0:34.91 (0:11.59)	400m 0:23.32 (0:11.62)	200m 0:11.70 (0:11.70)		Last 600m 0:34.91	
Rank	TAB	B Horse/Jockey	Barrier	Top Speed [km/h]	Fastest Section							Margin		Distance Travelled [m]
1	15	FENTON	10	69.3	0:10.72	1:10.45 [1]	0:56.46 [5]	0:45.74 [4]	0:34.57 [4]	0:23.18 [2]	0:11.70 [1]	1:10.45	0:34.57	
		Jag Guthmann-Chester		1000m	1000m	(0:13.99)	(0:10.72)	(0:11.17)	(0:11.39)	(0:11.48)	(0:11.70)			
2	5	PRINCE OF PLENTY	1	67.5	0:10.75	1:10.52 [2]	0:56.44 [6]	0:45.69 [5]	0:34.52 [5]	0:23.04 [5]	0:11.51 [4]	0.3L	0:34.52	-7
		Ben Thompson		1000m	1000m	(0:14.08)	(0:10.75)	(0:11.17)	(0:11.48)	(0:11.53)	(0:11.51)			
3	11	PROLIFIC MELODY	4	67.4	0:10.86	1:10.69 [3]	0:56.45 [9]	0:45.59 [8]	0:34.41 [8]	0:22.95 [7]	0:11.50 [7]	1.3L	0:34.41	-6
		Mark Du Plessis		1000m	1000m	(0:14.24)	(0:10.86)	(0:11.18)	(0:11.46)	(0:11.45)	(0:11.50)			
4	2	FREAKSHAKE	2	67.8	0:10.74	1:10.74 [4]	0:56.97 [1]	0:46.23 [1]	0:35.20 [1]	0:23.61 [1]	0:11.89 [2]	1.5L	0:35.20	-6
		Jake Bayliss		1000m	1000m	(0:13.77)	(0:10.74)	(0:11.03)	(0:11.59)	(0:11.72)	(0:11.89)			
5	8	ARDERN	7	68.2	0:10.74	1:10.82 [5]	0:56.95 [3]	0:46.21 [2]	0:35.07 [2]	0:23.49 [4]	0:11.87 [3]	1.9L	0:35.07	-2
		Blake Spriggs		1000m	1000m	(0:13.87)	(0:10.74)	(0:11.14)	(0:11.58)	(0:11.62)	(0:11.87)			
6	13	STRONG MARTINI	9	66.6	0:11.00	1:10.86 [6]	0:56.45 [11]	0:45.45 [10]	0:34.25 [10]	0:22.78 [10]	0:11.42 [8]	2.1L	0:34.25	-5
		Martin Harley		1000m	1000m	(0:14.41)	(0:11.00)	(0:11.20)	(0:11.47)	(0:11.36)	(0:11.42)			
7	4	KITEMA	12	65.8	0:11.17	1:10.90 [7]	0:56.51 [10]	0:45.34 [11]	0:34.17 [11]	0:22.67 [11]	0:11.19 [11]	2.3L	0:34.17	-1
		James Orman		1000m	1000m	(0:14.39)	(0:11.17)	(0:11.17)	(0:11.50)	(0:11.48)	(0:11.19)			
8	6	PUSH TURBO	8	66.4	0:10.97	1:10.93 [8]	0:56.96 [4]	0:45.99 [6]	0:34.80 [6]	0:23.33 [6]	0:11.77 [6]	2.4L	0:34.80	+1
		Samantha Collett		1000m	1000m	(0:13.97)	(0:10.97)	(0:11.19)	(0:11.47)	(0:11.56)	(0:11.77)			
9	14	COOL MUSIC	14	66.4	0:11.07	1:11.19 [9]	0:57.02 [8]	0:45.95 [9]	0:34.73 [9]	0:23.13 [9]	0:11.65 [9]	3.9L	0:34.73	-1
		Angela Jones		1000m	1000m	(0:14.17)	(0:11.07)	(0:11.22)	(0:11.60)	(0:11.48)	(0:11.65)			
10	12	SILVANNA'S SONG	6	67.3	0:10.77	1:11.25 [10]	0:57.40 [2]	0:46.63 [3]	0:35.50 [3]	0:23.95 [3]	0:12.19 [5]	4.2L	0:35.50	-5
		Les Tilley		1000m	1000m	(0:13.85)	(0:10.77)	(0:11.13)	(0:11.55)	(0:11.76)	(0:12.19)			

Scratched: Own Tomorrow (#9), Squeak (#7)

Report Created: Wed 11 October 2023 18:04 GMT+ (Note: Timing is based on position data)

[] Ranking at each section and finish .:-..- No data available at this section

No data available

NA

SCN Saddle cloth number
DNF Did not finish

DNF Did not finish

DNT Did not track





Race 4: GREAT NORTHERN Maiden Plate - 1200m



11 October 2023 - 15:04

Track Rating: Good 3, Weather: Fine, Rail Position: +6.0m Entire

Section Field		S				Overall 1:10.45 (0:13.77)	1000m 0:56.68 (0:10.74)	800m 0:45.94 (0:11.03)	600m 0:34.91 (0:11.59)	400m 0:23.32 (0:11.62)	200m 0:11.70 (0:11.70)		Last 600m 0:34.91	
Rank	TAB	B Horse/Jockey	Barrier	Top Speed [km/h]	Fastest Section							Margin		Distance Travelled [m]
11	10	PRIDE AN' JOY	11	67.1	0:11.06	1:11.36 [11]	0:56.57 [13]	0:45.50 [13]	0:34.44 [13]	0:22.94 [13]	0:11.59 [13]	4.7L	0:34.44	-2
		Sean Cormack		1000m	800m	(0:14.79)	(0:11.07)	(0:11.06)	(0:11.50)	(0:11.35)	(0:11.59)			
12	3	HURACANEVO	5	65.9	0:11.06	1:11.42 [12]	0:56.88 [12]	0:45.57 [12]	0:34.51 [12]	0:23.10 [12]	0:11.65 [12]	5L	0:34.51	-5
		Cejay Graham		800m	800m	(0:14.54)	(0:11.31)	(0:11.06)	(0:11.41)	(0:11.45)	(0:11.65)			
13	1	FOREBEARS	3	67.3	0:10.84	1:11.60 [13]	0:57.48 [7]	0:46.64 [7]	0:35.41 [7]	0:23.83 [8]	0:12.05 [10]	6L	0:35.41	-2
		Michael Cahill		1000m	1000m	(0:14.12)	(0:10.84)	(0:11.23)	(0:11.58)	(0:11.78)	(0:12.05)			

Scratched: Own Tomorrow (#9), Squeak (#7)

Report Created: Wed 11 October 2023 18:04 GMT+ (Note: Timing is based on position data)







Race 5: THISISACONVERSATIONSTARTER BENCHMARK 68 Handicap - 2180m



11 October 2023 - 15:38

Track Rating: Good 3, Weather: Fine, Rail Position: +6.0m Entire

Section Field		5				Overall 2:15.19 (0:13.37)	2000m 2:01.82 (0:11.39)	1800m 1:50.43 (0:11.81)	1600m 1:38.62 (0:12.57)	1400m 1:26.05 (0:13.02)	1200m 1:13.03 (0:12.87)	1000m 1:00.16 (0:12.71)	Last 600m 0:35.35	
Rank	TAB	B Horse/Jockey	Barrier	Top Speed [km/h]	Fastest Section									Distance Travelled [m]
1	11	SKYLON	5	64.0	0:11.40	2:15.19 [1]	2:01.70 [2]	1:50.30 [2]	1:38.56 [2]	1:25.70 [3]	1:12.76 [3]	0:59.88 [3]	0:35.09	
		Jake Bayliss		2000m	2000m	(0:13.49)	(0:11.40)	(0:11.74)	(0:12.86)	(0:12.94)	(0:12.88)	(0:12.70)		
2	8	KUREDER	4	66.3	0:11.47	2:15.23 [2]	2:01.63 [5]	1:50.16 [6]	1:38.08 [6]	1:25.25 [7]	1:12.34 [7]	0:59.58 [7]	0:34.94	+12
		Damien Thornton		Overall	2000m	(0:13.60)	(0:11.47)	(0:12.08)	(0:12.83)	(0:12.91)	(0:12.76)	(0:12.59)		
3	10	TUKI TWELVE	8	64.9	0:11.42	2:15.59 [3]	2:01.64 [11]	1:50.22 [10]	1:38.08 [9]	1:25.23 [8]	1:12.37 [9]	0:59.62 [9]	0:35.16	+12
		Casey Waddell		2000m	2000m	(0:13.95)	(0:11.42)	(0:12.14)	(0:12.85)	(0:12.86)	(0:12.75)	(0:12.50)		
4	5	LATELY	1	64.7	0:11.40	2:15.74 [4]	2:02.11 [8]	1:50.71 [4]	1:38.82 [5]	1:25.87 [6]	1:13.06 [6]	1:00.16 [6]	0:35.41	+1
		Taylor Marshall		2000m	2000m	(0:13.63)	(0:11.40)	(0:11.89)	(0:12.95)	(0:12.81)	(0:12.90)	(0:12.73)		
5	2	LEATHER JACKET LEW	7	63.5	0:11.39	2:16.05 [5]	2:02.68 [1]	1:51.29 [1]	1:39.48 [1]	1:26.91 [1]	1:13.89 [1]	1:01.02 [1]	0:36.21	+5
		Boris Thornton		2000m	2000m	(0:13.37)	(0:11.39)	(0:11.81)	(0:12.57)	(0:13.02)	(0:12.87)	(0:12.71)		
6	3	A DEEL OF HUMOUR	6	64.5	0:11.41	2:16.08 [6]	2:02.46 [7]	1:51.05 [5]	1:39.21 [4]	1:26.39 [4]	1:13.54 [4]	1:00.73 [4]	0:35.83	+5
		Michael Cahill		2000m	2000m	(0:13.62)	(0:11.41)	(0:11.84)	(0:12.82)	(0:12.85)	(0:12.81)	(0:12.73)		
7	6	GRAND SHANGHAI	3	62.5	0:11.71	2:16.25 [7]	2:02.31 [10]	1:50.60 [11]	1:38.33 [11]	1:25.57 [11]	1:12.80 [10]	1:00.10 [10]	0:35.45	+7
		Sean Cormack		2000m	2000m	(0:13.94)	(0:11.71)	(0:12.27)	(0:12.76)	(0:12.77)	(0:12.70)	(0:12.66)		
8	4	NO MORE RED	9	63.4	0:11.46	2:16.35 [8]	2:02.79 [4]	1:51.33 [3]	1:39.54 [3]	1:27.02 [2]	1:14.05 [2]	1:01.24 [2]	0:36.41	+8
		Ben Thompson		2000m	2000m	(0:13.56)	(0:11.46)	(0:11.79)	(0:12.52)	(0:12.97)	(0:12.81)	(0:12.74)		
9	9	UNZAGA	11	63.1	0:11.60	2:16.38 [9]	2:02.83 [3]	1:51.23 [7]	1:39.10 [7]	1:26.53 [5]	1:13.84 [4]	1:01.02 [5]	0:36.29	+17
		Martin Harley		600m	2000m	(0:13.55)	(0:11.60)	(0:12.13)	(0:12.57)	(0:12.69)	(0:12.82)	(0:12.63)		
10	1	RAGING POLE	2	62.9	0:11.67	2:16.40 [10]	2:02.78 [6]	1:51.11 [8]	1:39.07 [8]	1:26.01 [9]	1:13.36 [8]	1:00.50 [8]	0:35.81	+1
		Cejay Graham		2000m	2000m	(0:13.62)	(0:11.67)	(0:12.04)	(0:13.06)	(0:12.65)	(0:12.86)	(0:12.71)		

Report Created: Wed 11 October 2023 18:04 GMT+ (Note: Timing is based on position data)

[] Ranking at each section and finish .:-..- No data available at this section

NA

No data available at this sectio No data available





Race 5: THISISACONVERSATIONSTARTER BENCHMARK 68 Handicap - 2180m



11 October 2023 - 15:38

Track Rating: Good 3, Weather: Fine, Rail Position: +6.0m Entire

Secti Field	on Times	5				Overall 2:15.19 (0:13.37)	2000m 2:01.82 (0:11.39)	1800m 1:50.43 (0:11.81)	1600m 1:38.62 (0:12.57)	1400m 1:26.05 (0:13.02)	1200m 1:13.03 (0:12.87)	1000m 1:00.16 (0:12.71)	Last 600m 0:35.35	
Rani	TAE	B Horse/Jockey	Barrier	Top Speed [km/h]	Fastest Section									Distance Travelled [m]
11	7	COPPLESON	10	65.4	0:11.43	2:16.59 [11]	2:02.66 [9]	1:51.23 [9]	1:38.73 [10]	1:25.94 [10]	1:13.10 [11]	1:00.29 [11]	0:36.05	+18
		James Orman		2000m	2000m	(0:13.93)	(0:11.43)	(0:12.50)	(0:12.79)	(0:12.84)	(0:12.81)	(0:12.49)		









Race 5: THISISACONVERSATIONSTARTER BENCHMARK 68 Handicap - 2180m



11 October 2023 - 15:38

Track Rating: Good 3, Weather: Fine, Rail Position: +6.0m Entire

Section Field		3				800m 0:47.45 (0:12.10)	600m 0:35.35 (0:11.77)	400m 0:23.58 (0:11.77)	200m 0:11.81 (0:11.81)		Last 600m 0:35.35	
Rank	TAB	B Horse/Jockey	Barrier	Top Speed [km/h]	Fastest Section					Margin		Distance Travelled [m]
1	11	SKYLON	5	64.0	0:11.40	0:47.18 [4]	0:35.09 [4]	0:23.40 [4]	0:11.81 [1]	2:15.19	0:35.09	
		Jake Bayliss		2000m	2000m	(0:12.09)	(0:11.69)	(0:11.59)	(0:11.81)			
2	8	KUREDER	4	66.3	0:11.47	0:46.99 [6]	0:34.94 [6]	0:23.35 [5]	0:11.66 [2]	0.2L	0:34.94	+12
		Damien Thornton		Overall	2000m	(0:12.05)	(0:11.59)	(0:11.69)	(0:11.66)			
3	10	TUKI TWELVE	8	64.9	0:11.42	0:47.12 [8]	0:35.16 [8]	0:23.45 [8]	0:11.76 [5]	2.2L	0:35.16	+12
		Casey Waddell		2000m	2000m	(0:11.96)	(0:11.71)	(0:11.69)	(0:11.76)			
4	5	LATELY	1	64.7	0:11.40	0:47.43 [7]	0:35.41 [7]	0:23.68 [7]	0:11.91 [6]	3L	0:35.41	+1
		Taylor Marshall		2000m	2000m	(0:12.02)	(0:11.73)	(0:11.77)	(0:11.91)			
5	2	LEATHER JACKET LEW	7	63.5	0:11.39	0:48.31 [1]	0:36.21 [1]	0:24.44 [1]	0:12.44 [3]	4.8L	0:36.21	+5
		Boris Thornton		2000m	2000m	(0:12.10)	(0:11.77)	(0:12.00)	(0:12.44)			
6	3	A DEEL OF HUMOUR	6	64.5	0:11.41	0:48.00 [5]	0:35.83 [5]	0:24.07 [6]	0:12.09 [8]	5L	0:35.83	+5
		Michael Cahill		2000m	2000m	(0:12.17)	(0:11.76)	(0:11.98)	(0:12.09)			
7	6	GRAND SHANGHAI	3	62.5	0:11.71	0:47.44 [11]	0:35.45 [11]	0:23.70 [11]	0:11.73 [11]	5.8L	0:35.45	+7
		Sean Cormack		2000m	2000m	(0:11.99)	(0:11.75)	(0:11.97)	(0:11.73)			
8	4	NO MORE RED	9	63.4	0:11.46	0:48.50 [2]	0:36.41 [2]	0:24.60 [3]	0:12.53 [4]	6.3L	0:36.41	+8
		Ben Thompson		2000m	2000m	(0:12.09)	(0:11.81)	(0:12.07)	(0:12.53)			
9	9	UNZAGA	11	63.1	0:11.60	0:48.39 [3]	0:36.29 [3]	0:24.68 [2]	0:12.55 [6]	6.5L	0:36.29	+17
		Martin Harley		600m	2000m	(0:12.10)	(0:11.61)	(0:12.13)	(0:12.55)			
10	1	RAGING POLE	2	62.9	0:11.67	0:47.79 [9]	0:35.81 [10]	0:24.12 [10]	0:12.26 [9]	6.6L	0:35.81	+1
		Cejay Graham		2000m	2000m	(0:11.98)	(0:11.69)	(0:11.86)	(0:12.26)			

Report Created: Wed 11 October 2023 18:04 GMT+ (Note: Timing is based on position data)

[] Ranking at each section and finish .:-..- No data available at this section

No data available

NA





Race 5: THISISACONVERSATIONSTARTER BENCHMARK 68 Handicap - 2180m



11 October 2023 - 15:38

Track Rating: Good 3, Weather: Fine, Rail Position: +6.0m Entire

Section Field		5				800m 0:47.45 (0:12.10)	600m 0:35.35 (0:11.77)	400m 0:23.58 (0:11.77)	200m 0:11.81 (0:11.81)		Last 600m 0:35.35	
Rank	TAE	3 Horse/Jockey	Barrier	Top Speed [km/h]	Fastest Section					Margin		Distance Travelled [m]
11	7	COPPLESON	10	65.4	0:11.43	0:47.80 [10]	0:36.05 [9]	0:24.36 [9]	0:12.24 [10]	7.6L	0:36.05	+18
		James Orman		2000m	2000m	(0:11.75)	(0:11.69)	(0:12.12)	(0:12.24)			









Race 6: STROUD HOMES IPSWICH BENCHMARK 65 Handicap - 800m



11 October 2023 - 16:14

Track Rating: Good 3, Weather: Fine, Rail Position: +6.0m Entire

Section Field		s				Overall 0:44.93 (0:13.08)	600m 0:31.85 (0:10.14)	400m 0:21.71 (0:10.70)	200m 0:11.01 (0:11.01)		Last 600m 0:31.85	
Rank	TAB	B Horse/Jockey	Barrier	Top Speed [km/h]	Fastest Section					Margin		Distance Travelled [m]
1	10	PIANIST	4	72.4	0:10.07	0:44.93 [1]	0:31.33 [9]	0:21.26 [9]	0:10.82 [3]	0:44.93	0:31.33	
		Martin Harley		600m	600m	(0:13.60)	(0:10.07)	(0:10.44)	(0:10.82)			
2	1	I AM FEARLESS	10	71.8	0:10.15	0:45.16 [2]	0:32.08 [1]	0:21.93 [2]	0:11.24 [1]	1.3L	0:32.08	+6
		Karl Zechner		600m	600m	(0:13.08)	(0:10.15)	(0:10.69)	(0:11.24)			
3	4	MR BROSE	6	71.9	0:10.23	0:45.43 [3]	0:32.19 [4]	0:21.96 [5]	0:11.29 [5]	2.8L	0:32.19	+4
		Les Tilley		600m	600m	(0:13.24)	(0:10.23)	(0:10.67)	(0:11.29)			
4	14	BOLD RANSOM	13	71.4	0:10.14	0:45.44 [4]	0:31.77 [11]	0:21.63 [11]	0:11.15 [6]	2.9L	0:31.77	+6
		Sean Cormack		600m	600m	(0:13.67)	(0:10.14)	(0:10.48)	(0:11.15)			
5	2	CAMPAI	3	72.0	0:10.02	0:45.57 [5]	0:32.37 [2]	0:22.35 [1]	0:11.56 [2]	3.7L	0:32.37	+3
		Jake Molloy		Overall	600m	(0:13.20)	(0:10.02)	(0:10.79)	(0:11.56)			
6	7	MAGURO	14	71.8	0:10.29	0:45.73 [6]	0:32.51 [3]	0:22.22 [6]	0:11.44 [6]	4.5L	0:32.51	+7
		Jag Guthmann-Chester		600m	600m	(0:13.22)	(0:10.29)	(0:10.78)	(0:11.44)			
7	11	STEEL MY THUNDER	1	72.0	0:10.06	0:45.76 [7]	0:32.43 [7]	0:22.37 [3]	0:11.62 [4]	4.6L	0:32.43	+0
		Cejay Graham		600m	600m	(0:13.33)	(0:10.06)	(0:10.75)	(0:11.62)			
8	5	THE ROCKWELL SCALE	7	71.9	0:10.21	0:45.83 [8]	0:32.37 [8]	0:22.16 [8]	0:11.53 [8]	4.9L	0:32.37	+5
		James Orman		600m	600m	(0:13.46)	(0:10.21)	(0:10.63)	(0:11.53)			
9	8	MOONAN JOYCE	8	71.6	0:10.12	0:46.30 [9]	0:32.69 [10]	0:22.57 [10]	0:11.75 [9]	7.7L	0:32.69	+1
		Luke Tarrant		600m	600m	(0:13.61)	(0:10.12)	(0:10.82)	(0:11.75)			
10	9	TECOMA STREET	5	70.2	0:10.35	0:46.42 [10]	0:33.14 [5]	0:22.79 [7]	0:11.74 [11]	8.2L	0:33.14	+4
		Adam Spinks		600m	600m	(0:13.28)	(0:10.35)	(0:11.05)	(0:11.74)			

Scratched: Sequesay (#3), Artie Pantz (#12), Logan's Blade (#6)

Report Created: Wed 11 October 2023 18:04 GMT+ (Note: Timing is based on position data)

[] Ranking at each section and finish No data available at this section

No data available

NA

SCN Saddle cloth number DNF Did not finish Did not track

DNT



Page 13/19



Race 6: STROUD HOMES IPSWICH BENCHMARK 65 Handicap - 800m



11 October 2023 - 16:14

Track Rating: Good 3, Weather: Fine, Rail Position: +6.0m Entire

Section Field		5				Overall 0:44.93 (0:13.08)	600m 0:31.85 (0:10.14)	400m 0:21.71 (0:10.70)	200m 0:11.01 (0:11.01)		Last 600m 0:31.85	
Rank	TAB	B Horse/Jockey	Barrier	Top Speed [km/h]	Fastest Section					Margin		Distance Travelled [m]
11	13	DEECE SCENT KISS	2	71.3	0:10.10	0:47.13 [11]	0:33.83 [6]	0:23.73 [4]	0:12.52 [10]	12.2L	0:33.83	+2
		Angela Jones		600m	600m	(0:13.30)	(0:10.10)	(0:11.21)	(0:12.52)			

Scratched: Sequesay (#3), Artie Pantz (#12), Logan's Blade (#6)

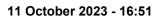
Report Created: Wed 11 October 2023 18:04 GMT+ (Note: Timing is based on position data)

[] Ranking at each section and finish:---- No data available at this sectionNo data available





Race 7: THE LAWN SHED BENCHMARK 70 Handicap - 1350m





Track Rating: Good 3, Weather: Fine, Rail Position: +6.0m Entire

Section Field		;				Overall 1:19.85 (0:11.26)	1200m 1:08.59 (0:11.03)	1000m 0:57.56 (0:11.55)	800m 0:46.01 (0:11.48)	600m 0:34.53 (0:11.10)	400m 0:23.43 (0:11.49)	Last 600m 0:34.53	
Rank	TAB	Horse/Jockey	Barrier	Top Speed [km/h]	Fastest Section								Distance Travelled [m]
1	8	TOO HARD TO REFUSE	8	67.1	0:11.03	1:19.85 [1]	1:08.59 [1]	0:57.56 [1]	0:46.01 [1]	0:34.53 [1]	0:23.43 [1]	0:34.53	
		Kirk Matheson		1200m	1200m	(0:11.26)	(0:11.03)	(0:11.55)	(0:11.48)	(0:11.10)	(0:11.49)		
2	6	CRANKY HARRY	5	65.5	0:11.19	1:19.95 [2]	1:08.51 [3]	0:57.23 [4]	0:45.68 [4]	0:34.18 [4]	0:22.99 [4]	0:34.18	+5
		James Orman		600m	600m	(0:11.44)	(0:11.28)	(0:11.55)	(0:11.50)	(0:11.19)	(0:11.27)		
3	10	ORIGINAL GLAZE	1	65.4	0:11.04	1:19.96 [3]	1:08.45 [5]	0:57.36 [3]	0:45.82 [3]	0:34.32 [3]	0:23.28 [3]	0:34.32	+0
		Jag Guthmann-Chester		600m	600m	(0:11.51)	(0:11.09)	(0:11.54)	(0:11.50)	(0:11.04)	(0:11.33)		
4	15	ALBERICH	2	65.5	0:11.09	1:20.10 [4]	1:08.61 [4]	0:57.27 [5]	0:45.66 [5]	0:34.17 [6]	0:23.08 [6]	0:34.17	+6
		Damien Thornton		600m	600m	(0:11.49)	(0:11.34)	(0:11.61)	(0:11.49)	(0:11.09)	(0:11.37)		
5	2	COUNT THE COIN	15	66.3	0:10.92	1:20.15 [5]	1:08.32 [7]	0:57.06 [7]	0:45.38 [7]	0:33.92 [7]	0:23.00 [7]	0:33.92	+3
		Ronald Simpson		600m	600m	(0:11.83)	(0:11.26)	(0:11.68)	(0:11.46)	(0:10.92)	(0:11.15)		
6	12	SELLING SUNSET	13	67.0	0:11.04	1:20.23 [6]	1:08.91 [2]	0:57.87 [2]	0:46.32 [2]	0:34.81 [2]	0:23.63 [2]	0:34.81	+4
		Rikki Jamieson		1200m	1200m	(0:11.32)	(0:11.04)	(0:11.55)	(0:11.51)	(0:11.18)	(0:11.44)		
7	11	MERSEYSIDE	3	66.1	0:11.07	1:20.36 [7]	1:08.61 [6]	0:57.49 [6]	0:45.90 [6]	0:34.43 [5]	0:23.36 [5]	0:34.43	+0
		Ben Thompson		1200m	600m	(0:11.75)	(0:11.12)	(0:11.59)	(0:11.47)	(0:11.07)	(0:11.50)		
8	3	HE KNOWS	11	65.8	0:10.99	1:20.40 [8]	1:08.57 [7]	0:57.29 [8]	0:45.58 [8]	0:34.09 [8]	0:23.10 [8]	0:34.09	+1
		Boris Thornton		600m	600m	(0:11.83)	(0:11.28)	(0:11.71)	(0:11.49)	(0:10.99)	(0:11.37)		
9	17	DIVINE COURAGE	16	66.0	0:10.99	1:20.41 [9]	1:08.03 [12]	0:56.69 [12]	0:45.07 [11]	0:33.48 [11]	0:22.49 [11]	0:33.48	+6
		Cejay Graham		600m	600m	(0:12.38)	(0:11.34)	(0:11.62)	(0:11.59)	(0:10.99)	(0:11.03)		
10	9	ROSOVO	12	65.4	0:11.08	1:20.45 [10]	1:08.31 [10]	0:57.04 [10]	0:45.37 [9]	0:33.84 [9]	0:22.76 [9]	0:33.84	+5
		Jake Bayliss		600m	600m	(0:12.14)	(0:11.27)	(0:11.67)	(0:11.53)	(0:11.08)	(0:11.21)		

Scratched: Hollywood Park (#16), Vetta Velocita (#5), Belle Tycoon (#14), Kudu (#7), Winter Rain (#13), Iring (#4)

Report Created: Wed 11 October 2023 18:04 GMT+ (Note: Timing is based on position data)

[] Ranking at each section and finish .:-..- No data available at this section

NA No data available





Race 7: THE LAWN SHED BENCHMARK 70 Handicap - 1350m



11 October 2023 - 16:51

Track Rating: Good 3, Weather: Fine, Rail Position: +6.0m Entire

Section Field		es				Overall 1:19.85 (0:11.26)	1200m 1:08.59 (0:11.03)	1000m 0:57.56 (0:11.55)	800m 0:46.01 (0:11.48)	600m 0:34.53 (0:11.10)	400m 0:23.43 (0:11.49)	Last 600m 0:34.53	
Rank	T.A	B Horse/Jockey	Barrier	Top Speed [km/h]	Fastest Section								Distance Travelled [m]
11	1	MOTOMISS	10	65.0	0:11.08	1:20.66 [11]	1:08.35 [11]	0:57.01 [11]	0:45.23 [12]	0:33.71 [12]	0:22.63 [12]	0:33.71	+2
		Jake Molloy		1200m	600m	(0:12.31)	(0:11.34)	(0:11.78)	(0:11.52)	(0:11.08)	(0:11.20)		
12	18	B LESMURDIE	4	65.7	0:11.09	1:21.05 [12]	1:08.98 [9]	0:57.71 [9]	0:45.94 [10]	0:34.40 [10]	0:23.31 [10]	0:34.40	+2
		Mark Du Plessis		1200m	600m	(0:12.07)	(0:11.27)	(0:11.77)	(0:11.54)	(0:11.09)	(0:11.41)		

Scratched: Hollywood Park (#16), Vetta Velocita (#5), Belle Tycoon (#14), Kudu (#7), Winter Rain (#13), Iring (#4)



Ranking at each section and finish





Page 16/19

No data available



Section

Ipswich QLD Professional

Race 7: THE LAWN SHED BENCHMARK 70 Handicap - 1350m



Last 600m

11 October 2023 - 16:51

Track Rating: Good 3, Weather: Fine, Rail Position: +6.0m Entire

200m

Field	Times					0:11.94 (0:11.94)			0:34.5	3
Rank	TAB	Horse/Jockey	Barrier	Top Speed [km/h]	Fastest Section		Margin			Distance Travelled [m]
1	8	TOO HARD TO REFUSE	8	67.1	0:11.03	0:11.94 [1]	1:19.85		0:34.5	3
		Kirk Matheson		1200m	1200m	(0:11.94)				
2	6	CRANKY HARRY	5	65.5	0:11.19	0:11.72 [4]	0.5L		0:34.18	3 +5
		James Orman		600m	600m	(0:11.72)				
3	10	ORIGINAL GLAZE	1	65.4	0:11.04	0:11.95 [2]	0.6L		0:34.3	2 +0
		Jag Guthmann-Chester		600m	600m	(0:11.95)				
4	15	ALBERICH	2	65.5	0:11.09	0:11.71 [6]	1.4L		0:34.1	+6
		Damien Thornton		600m	600m	(0:11.71)				
5	2	COUNT THE COIN	15	66.3	0:10.92	0:11.85 [5]	1.6L		0:33.9	2 +3
		Ronald Simpson		600m	600m	(0:11.85)				
6	12	SELLING SUNSET	13	67.0	0:11.04	0:12.19 [3]	2.1L		0:34.8	+4
		Rikki Jamieson		1200m	1200m	(0:12.19)				
7	11	MERSEYSIDE	3	66.1	0:11.07	0:11.86 [7]	2.9L		0:34.4	3 +0
		Ben Thompson		1200m	600m	(0:11.86)				

3.1L

3.2L

3.4L

Scratched: Hollywood Park (#16), Vetta Velocita (#5), Belle Tycoon (#14), Kudu (#7), Winter Rain (#13), Iring (#4)

65.8

600m

66.0

600m

65.4

600m

0:10.99

600m

0:10.99

600m

0:11.08

600m

Report Created: Wed 11 October 2023 18:04 GMT+ (Note: Timing is based on position data)

11

16

12

[] Ranking at each section and finish .:-..- No data available at this section

NA No data available

3 HE KNOWS

9 ROSOVO

Boris Thornton

17 DIVINE COURAGE

Cejay Graham

Jake Bayliss

8

10

SCN Saddle cloth number
DNF Did not finish
DNT Did not track

0:11.73 [8]

(0:11.73)

0:11.46 [10]

(0:11.46)

0:11.55 [9]

(0:11.55)



0:34.09

0:33.48

0:33.84

+1

+6

+5



Race 7: THE LAWN SHED BENCHMARK 70 Handicap - 1350m



11 October 2023 - 16:51

Track Rating: Good 3, Weather: Fine, Rail Position: +6.0m Entire

Section Field		s				200m 0:11.94 (0:11.94)		Last 600m 0:34.53	
Rank	TA	B Horse/Jockey	Barrier	Top Speed [km/h]	Fastest Section		Margin	7	Distance Fravelled [m]
11	1	MOTOMISS	10	65.0	0:11.08	0:11.43 [12]	4.4L	0:33.71	+2
		Jake Molloy		1200m	600m	(0:11.43)			
12	18	LESMURDIE	4	65.7	0:11.09	0:11.90 [11]	6.7L	0:34.40	+2
		Mark Du Plessis		1200m	600m	(0:11.90)			

Scratched: Hollywood Park (#16), Vetta Velocita (#5), Belle Tycoon (#14), Kudu (#7), Winter Rain (#13), Iring (#4)



Page 18/19

NA



Race 8: SIRROMET BENCHMARK 65 Handicap - 1200m

11 October 2023 - 17:25



Track Rating: Good 3, Weather: Fine, Rail Position: +6.0m Entire

Section Field						Overall 1:10.33 (0:13.92)	1000m 0:56.41 (0:11.07)	800m 0:45.34 (0:10.97)	600m 0:34.37 (0:11.14)	400m 0:23.23 (0:11.47)	200m 0:11.76 (0:11.76)		Last 600m 0:34.37	
Rank	TAB	Horse/Jockey	Barrier	Top Speed [km/h]	Fastest Section							Margin		Distance Travelled [m]
1	17	ADMONISH	6	66.8	0:10.97	1:10.33 [1]	0:55.81 [8]	0:44.66 [9]	0:33.61 [9]	0:22.64 [9]	0:11.28 [10]	1:10.33	0:33.61	
		Mark Du Plessis		Overall	600m	(0:14.52)	(0:11.15)	(0:11.05)	(0:10.97)	(0:11.36)	(0:11.28)			
2	8	HUSSON'S REVENGE	2	66.0	0:10.96	1:10.38 [2]	0:56.25 [3]	0:45.20 [3]	0:34.24 [3]	0:23.18 [2]	0:11.80 [2]	0.2L	0:34.24	+5
		Gary Geran		800m	800m	(0:14.13)	(0:11.05)	(0:10.96)	(0:11.06)	(0:11.38)	(0:11.80)			
3	6	MORETON BAY	8	66.0	0:10.95	1:10.44 [3]	0:56.38 [2]	0:45.27 [2]	0:34.32 [2]	0:23.23 [3]	0:11.87 [1]	0.4L	0:34.32	+6
		Ronald Simpson		800m	800m	(0:14.06)	(0:11.11)	(0:10.95)	(0:11.09)	(0:11.36)	(0:11.87)			
4	19	SUGARPIEHONEYBUNCH	7	66.4	0:10.95	1:10.49 [4]	0:55.68 [10]	0:44.63 [10]	0:33.66 [10]	0:22.71 [10]	0:11.50 [9]	0.6L	0:33.66	+6
		Damien Thornton		600m	600m	(0:14.81)	(0:11.05)	(0:10.97)	(0:10.95)	(0:11.21)	(0:11.50)			
5	12	WINTER RAIN	4	66.1	0:10.90	1:10.56 [5]	0:56.25 [6]	0:45.21 [5]	0:34.31 [4]	0:23.28 [4]	0:11.79 [4]	0.9L	0:34.31	+5
		Jaden Lloyd		800m	800m	(0:14.31)	(0:11.04)	(0:10.90)	(0:11.03)	(0:11.49)	(0:11.79)			
6	10	BEFANA	15	67.0	0:10.97	1:10.59 [6]	0:56.19 [7]	0:44.97 [7]	0:34.00 [7]	0:23.02 [7]	0:11.72 [7]	1.1L	0:34.00	+7
		Jake Molloy		600m	800m	(0:14.40)	(0:11.22)	(0:10.97)	(0:10.98)	(0:11.30)	(0:11.72)			
7	15	MY ODDETTE	1	65.8	0:10.97	1:10.76 [7]	0:56.84 [1]	0:45.77 [1]	0:34.80 [1]	0:23.66 [1]	0:12.12 [3]	2.1L	0:34.80	+2
		Ben Thompson		1000m	800m	(0:13.92)	(0:11.07)	(0:10.97)	(0:11.14)	(0:11.54)	(0:12.12)			
8	21	BRAVE ENOUGH	3	65.8	0:11.01	1:10.76 [8]	0:56.58 [4]	0:45.45 [4]	0:34.44 [5]	0:23.37 [5]	0:11.97 [5]	2.2L	0:34.44	+2
		Les Tilley		1000m	800m	(0:14.18)	(0:11.13)	(0:11.01)	(0:11.07)	(0:11.40)	(0:11.97)			
9	13	ROSE BY DESIGN	20	66.5	0:10.97	1:10.84 [9]	0:56.63 [5]	0:45.46 [6]	0:34.49 [6]	0:23.44 [6]	0:12.05 [6]	2.7L	0:34.49	+8
		Sean Cormack		800m	800m	(0:14.21)	(0:11.17)	(0:10.97)	(0:11.05)	(0:11.39)	(0:12.05)			
10	7	SILVER WARRIOR	9	66.4	0:10.97	1:10.91 [10]	0:56.38 [9]	0:45.26 [8]	0:34.29 [8]	0:23.29 [8]	0:12.02 [8]	3L	0:34.29	+5
		Andrew Mallyon		600m	800m	(0:14.53)	(0:11.12)	(0:10.97)	(0:11.00)	(0:11.27)	(0:12.02)			

Scratched: Little Vista (#3), Uncle Bud (#16), The Billionaire (#1), Magnitudo (#5), Fun Sponge (#2), Helikedempretty (#20), Lesmurdie (#18), Bold Hoi Ho (#4), Our Top Shelf (#9), Caesaris (#11), Piece Of Turf

Report Created: Wed 11 October 2023 18:04 GMT+ (Note: Timing is based on position data)

[] Ranking at each section and finish .:-..- No data available at this section

NA No data available

