

Race 1: Alder Constructions Maiden Plate - 1900m



14 October 2023 - 13:08

Track Rating: Synthetic, Weather: Fine, Rail Position: True

Section Field		5				Overall 2:01.75 (0:08.14)	1800m 1:53.61 (0:12.33)	1600m 1:41.28 (0:13.01)	1400m 1:28.27 (0:13.61)	1200m 1:14.66 (0:13.29)	1000m 1:01.37 (0:12.79)	800m 0:48.58 (0:12.16)	Last 600m 0:36.42	
Rank	TAB	B Horse/Jockey	Barrier	Top Speed [km/h]	Fastest Section									Distance Travelled [m]
1	1	DOUBLE QUICK	4	62.5	0:08.14	2:01.75 [1]	1:53.61 [1]	1:41.28 [1]	1:28.27 [1]	1:14.66 [1]	1:01.37 [1]	0:48.58 [1]	0:36.42	
		Jai Williams		600m	Overall	(0:08.14)	(0:12.33)	(0:13.01)	(0:13.61)	(0:13.29)	(0:12.79)	(0:12.16)		
2	8	TOOTSIE	8	62.0	0:08.49	2:01.92 [2]	1:53.43 [3]	1:41.13 [2]	1:28.19 [2]	1:14.63 [2]	1:01.34 [2]	0:48.67 [2]	0:36.53	+3
		Michael Cahill		600m	Overall	(0:08.49)	(0:12.30)	(0:12.94)	(0:13.56)	(0:13.29)	(0:12.67)	(0:12.14)		
3	2	ROCHEAUX	6	62.6	0:08.57	2:01.93 [3]	1:53.36 [4]	1:40.79 [4]	1:27.84 [4]	1:14.32 [4]	1:01.09 [4]	0:48.46 [4]	0:36.47	+8
		Emily Lang		600m	Overall	(0:08.57)	(0:12.57)	(0:12.95)	(0:13.52)	(0:13.23)	(0:12.63)	(0:11.99)		
4	7	RED VEGAS	5	61.8	0:09.06	2:02.30 [4]	1:53.24 [5]	1:40.75 [5]	1:27.83 [5]	1:14.52 [5]	1:01.26 [5]	0:48.58 [5]	0:36.48	+1
		Stacey Callow		600m	Overall	(0:09.06)	(0:12.49)	(0:12.92)	(0:13.31)	(0:13.26)	(0:12.68)	(0:12.10)		
5	5	LOVE LOCH	1	62.6	0:08.44	2:02.37 [5]	1:53.93 [2]	1:41.45 [3]	1:28.58 [3]	1:14.98 [3]	1:01.68 [3]	0:49.00 [3]	0:36.84	-1
		Wanderson D'Avila		600m	Overall	(0:08.44)	(0:12.48)	(0:12.87)	(0:13.60)	(0:13.30)	(0:12.68)	(0:12.16)		

Scratched: Word From Above (#4), Lovely Leigh (#6), Slava Omniawondain (#3)









Race 1: Alder Constructions Maiden Plate - 1900m



14 October 2023 - 13:08

Track Rating: Synthetic, Weather: Fine, Rail Position: True

Section Field		S				600m 0:36.42 (0:11.85)	400m 0:24.57 (0:12.17)	200m 0:12.40 (0:12.40)		Last 6 0:36	
Rank	TAE	B Horse/Jockey	Barrier	Top Speed [km/h]	Fastest Section				Margin		Distance Travelled [m]
1	1	DOUBLE QUICK	4	62.5	0:08.14	0:36.42 [1]	0:24.57 [1]	0:12.40 [1]	2:01.75	0:36	.42
		Jai Williams		600m	Overall	(0:11.85)	(0:12.17)	(0:12.40)			
2	8	TOOTSIE	8	62.0	0:08.49	0:36.53 [2]	0:24.58 [2]	0:12.39 [3]	0.8L	0:36	.53 +3
		Michael Cahill		600m	Overall	(0:11.95)	(0:12.19)	(0:12.39)			
3	2	ROCHEAUX	6	62.6	0:08.57	0:36.47 [3]	0:24.55 [3]	0:12.42 [2]	0.9L	0:36	.47 +8
		Emily Lang		600m	Overall	(0:11.92)	(0:12.13)	(0:12.42)			
4	7	RED VEGAS	5	61.8	0:09.06	0:36.48 [5]	0:24.55 [5]	0:12.37 [5]	2.9L	0:36	.48 +1
		Stacey Callow		600m	Overall	(0:11.93)	(0:12.18)	(0:12.37)			
5	5	LOVE LOCH	1	62.6	0:08.44	0:36.84 [4]	0:24.89 [4]	0:12.62 [4]	3.2L	0:36	.84 -1
		Wanderson D'Avila		600m	Overall	(0:11.95)	(0:12.27)	(0:12.62)			

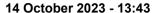
Scratched: Word From Above (#4), Lovely Leigh (#6), Slava Omniawondain (#3)



NA



Race 2: Air Control Pty Ltd Class 1 Handicap - 1050m





Track Rating: Synthetic, Weather: Fine, Rail Position: True

Section Field		S				Overall 1:01.16 (0:04.91)	1000m 0:56.25 (0:10.80)	800m 0:45.45 (0:10.62)	600m 0:34.83 (0:11.08)	400m 0:23.75 (0:11.65)	200m 0:12.10 (0:12.10)		Last 600m 0:34.83	
Rank	TAB	B Horse/Jockey	Barrier	Top Speed [km/h]	Fastest Section							Margin		Distance Travelled [m]
1	3	AFFINITY FLYER	3	68.9	0:04.99	1:01.16 [1]	0:56.17 [6]	0:45.20 [4]	0:34.48 [4]	0:23.35 [3]	0:11.89 [3]	1:01.16	0:34.48	
		Jag Guthmann-Chester		1000m	Overall	(0:04.99)	(0:10.97)	(0:10.72)	(0:11.13)	(0:11.46)	(0:11.89)			
2	1	HAMAKI	1	69.4	0:05.00	1:01.26 [2]	0:56.26 [7]	0:45.52 [2]	0:34.77 [2]	0:23.82 [2]	0:12.20 [1]	0.5L	0:34.77	+0
		Jai Williams		1000m	Overall	(0:05.00)	(0:10.74)	(0:10.75)	(0:10.95)	(0:11.62)	(0:12.20)			
3	7	RUSSIAN PINS	7	70.3	0:04.95	1:01.51 [3]	0:56.56 [4]	0:45.80 [1]	0:35.18 [1]	0:24.10 [1]	0:12.44 [2]	1.8L	0:35.18	-4
		Michael Cahill		1000m	Overall	(0:04.95)	(0:10.76)	(0:10.62)	(0:11.08)	(0:11.66)	(0:12.44)			
4	8	SWANIC BOOM	6	69.0	0:04.94	1:01.68 [4]	0:56.74 [3]	0:45.51 [7]	0:34.77 [6]	0:23.57 [6]	0:12.14 [4]	2.8L	0:34.77	+9
		Wanderson D'Avila		800m	Overall	(0:04.94)	(0:11.23)	(0:10.74)	(0:11.20)	(0:11.43)	(0:12.14)			
5	6	HOT SUNDAE	9	68.6	0:04.98	1:01.98 [5]	0:57.00 [5]	0:45.63 [8]	0:34.83 [8]	0:23.71 [7]	0:12.14 [6]	4.3L	0:34.83	+4
		Emily Lang		800m	Overall	(0:04.98)	(0:11.37)	(0:10.80)	(0:11.12)	(0:11.57)	(0:12.14)			
6	5	BUNNAMAGOO	2	68.1	0:05.09	1:02.22 [6]	0:57.13 [8]	0:46.14 [6]	0:35.38 [5]	0:24.24 [4]	0:12.44 [5]	5.6L	0:35.38	+1
		Noriyuki Masuda		1000m	Overall	(0:05.09)	(0:10.99)	(0:10.76)	(0:11.14)	(0:11.80)	(0:12.44)			
7	2	COODARADY	4	68.1	0:04.93	1:03.42 [7]	0:58.49 [2]	0:47.36 [5]	0:36.45 [7]	0:25.10 [8]	0:12.89 [8]	12.6L	0:36.45	+2
		Jason Taylor		800m	Overall	(0:04.93)	(0:11.13)	(0:10.91)	(0:11.35)	(0:12.21)	(0:12.89)			
8	9	SHE'S SO VAIN	8	69.4	0:04.91	1:03.46 [8]	0:58.55 [1]	0:47.61 [3]	0:36.80 [3]	0:25.37 [5]	0:13.02 [7]	12.8L	0:36.80	+5
		Cecily Eaton		1000m	Overall	(0:04.91)	(0:10.94)	(0:10.81)	(0:11.43)	(0:12.35)	(0:13.02)			

Scratched: Badgers Nuts (#4)

NA

Report Created: Sat 14 October 2023 17:32 GMT+1 (Note: Timing is based on position data)

[] Ranking at each section and finish .:-..- No data available at this section

No data available





Race 3: BEAM Concreting Maiden Handicap - 1540m



14 October 2023 - 14:19

Track Rating: Synthetic, Weather: Fine, Rail Position: True

Section Field		3				Overall 1:35.67 (0:10.22)	1400m 1:25.45 (0:11.29)	1200m 1:14.16 (0:11.13)	1000m 1:03.03 (0:11.91)	800m 0:51.12 (0:12.17)	600m 0:38.95 (0:12.17)	400m 0:26.78 (0:13.07)	Last 600m 0:38.95	
Rank	TAB	B Horse/Jockey	Barrier	Top Speed [km/h]	Fastest Section									Distance Travelled [m]
1	6	NGOZI	2	63.3	0:10.68	1:35.67 [1]	1:24.99 [4]	1:12.99 [4]	1:01.47 [4]	0:49.93 [4]	0:38.15 [4]	0:26.00 [4]	0:38.15	
		Stacey Callow		1200m	Overall	(0:10.68)	(0:12.00)	(0:11.52)	(0:11.54)	(0:11.78)	(0:12.15)	(0:12.73)		
2	2	CARDIATIC	5	62.3	0:11.06	1:35.93 [2]	1:24.87 [6]	1:12.57 [6]	1:00.73 [6]	0:48.92 [6]	0:36.95 [6]	0:24.89 [5]	0:36.95	+6
		Noriyuki Masuda		600m	Overall	(0:11.06)	(0:12.30)	(0:11.84)	(0:11.81)	(0:11.97)	(0:12.06)	(0:12.30)		
3	4	PABALLO	1	66.4	0:10.22	1:35.94 [3]	1:25.72 [2]	1:14.26 [2]	1:03.10 [2]	0:51.26 [2]	0:39.21 [2]	0:27.05 [1]	0:39.21	-2
		Jai Williams		1200m	Overall	(0:10.22)	(0:11.46)	(0:11.16)	(0:11.84)	(0:12.05)	(0:12.16)	(0:13.07)		
4	5	ANOTHERLOVELYDAY	3	65.8	0:10.25	1:36.28 [4]	1:26.03 [3]	1:14.40 [3]	1:03.17 [3]	0:51.45 [3]	0:39.28 [3]	0:26.94 [3]	0:39.28	+3
		Wanderson D'Avila		1200m	Overall	(0:10.25)	(0:11.63)	(0:11.23)	(0:11.72)	(0:12.17)	(0:12.34)	(0:13.18)		
5	1	THE BRONX BULL	4	67.1	0:10.22	1:36.65 [5]	1:26.43 [1]	1:15.14 [1]	1:04.01 [1]	0:52.10 [1]	0:39.93 [1]	0:27.70 [2]	0:39.93	+2
		Jasper Franklin		1200m	Overall	(0:10.22)	(0:11.29)	(0:11.13)	(0:11.91)	(0:12.17)	(0:12.23)	(0:13.13)		
6	10	ORACLE'S DRUMMER	10	62.4	0:10.81	1:38.28 [6]	1:27.47 [5]	1:15.18 [5]	1:03.52 [5]	0:51.53 [5]	0:39.41 [5]	0:27.21 [6]	0:39.41	+2
		Nathan Thomas		1200m	Overall	(0:10.81)	(0:12.29)	(0:11.66)	(0:11.99)	(0:12.12)	(0:12.20)	(0:12.85)		

Scratched: Amazing Journey (#3), Shotgun Sixtyfour (#7), Magic Of Millo (#9), Red Vegas (#11), Giselle's Gamble (#8)



[] Ranking at each section and finish No data available at this section

No data available

NA

DNF Did not finish DNT Did not track

Saddle cloth number

SCN





Race 3: BEAM Concreting Maiden Handicap - 1540m



14 October 2023 - 14:19

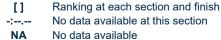
Track Rating: Synthetic, Weather: Fine, Rail Position: True

Section	200m	Last 600m
Field Times	0:13.71	0:38.95
	(0:13.71)	

Rank	TAB	Horse/Jockey	Barrier	Top Speed [km/h]	Fastest Section		Margin		Distance Travelled [m]
1	6	NGOZI	2	63.3	0:10.68	0:13.27 [3]	1:35.67	0:38	.15
		Stacey Callow		1200m	Overall	(0:13.27)			
2	2	CARDIATIC	5	62.3	0:11.06	0:12.59 [5]	1.5L	0:36	.95 +6
		Noriyuki Masuda		600m	Overall	(0:12.59)			
3	4	PABALLO	1	66.4	0:10.22	0:13.98 [1]	1.6L	0:39	.21 -2
		Jai Williams		1200m	Overall	(0:13.98)			
4	5	ANOTHERLOVELYDAY	3	65.8	0:10.25	0:13.76 [4]	3.4L	0:39	.28 +3
		Wanderson D'Avila		1200m	Overall	(0:13.76)			
5	1	THE BRONX BULL	4	67.1	0:10.22	0:14.57 [2]	5.4L	0:39	.93 +2
		Jasper Franklin		1200m	Overall	(0:14.57)			
6	10	ORACLE'S DRUMMER	10	62.4	0:10.81	0:14.36 [6]	14.9L	0:39	.41 +2
		Nathan Thomas		1200m	Overall	(0:14.36)			

Scratched: Amazing Journey (#3), Shotgun Sixtyfour (#7), Magic Of Millo (#9), Red Vegas (#11), Giselle's Gamble (#8)









Race 4: Alder Constructions BenchMark 58 Handicap - 1200m



14 October 2023 - 14:55

Track Rating: Synthetic, Weather: Fine, Rail Position: True

Section Field						Overall 1:10.62 (0:13.42)	1000m 0:57.20 (0:11.10)	800m 0:46.10 (0:11.09)	600m 0:35.01 (0:11.19)	400m 0:23.82 (0:11.53)	200m 0:12.29 (0:12.29)		Last 600m 0:35.01	
Rank	TAB	Horse/Jockey	Barrier	Top Speed [km/h]	Fastest Section							Margin		Distance Travelled [m]
1	2	DATA PATCH	10	66.8	0:11.09	1:10.62 [1]	0:57.20 [1]	0:46.10 [1]	0:35.01 [1]	0:23.82 [1]	0:12.29 [1]	1:10.62	0:35.01	
		Emily Lang		1000m	800m	(0:13.42)	(0:11.10)	(0:11.09)	(0:11.19)	(0:11.53)	(0:12.29)			
2	4	ALMIGHTY RISING	4	67.4	0:10.96	1:11.26 [2]	0:57.14 [8]	0:46.18 [8]	0:35.14 [6]	0:23.85 [7]	0:12.23 [4]	3.8L	0:35.14	+1
		Michael Cahill		1000m	1000m	(0:14.12)	(0:10.96)	(0:11.04)	(0:11.29)	(0:11.62)	(0:12.23)			
3	10	SHOTGUN DIVA	2	66.4	0:11.14	1:11.38 [3]	0:57.91 [2]	0:46.77 [2]	0:35.54 [4]	0:24.36 [2]	0:12.49 [2]	4.3L	0:35.54	-3
		Girish Goomany		Overall	1000m	(0:13.47)	(0:11.14)	(0:11.23)	(0:11.18)	(0:11.87)	(0:12.49)			
4	1	ASTERN MAGIC	6	67.0	0:11.01	1:11.42 [4]	0:57.76 [3]	0:46.75 [4]	0:35.63 [3]	0:24.35 [3]	0:12.48 [3]	4.5L	0:35.63	+4
		Jasper Franklin		1000m	1000m	(0:13.66)	(0:11.01)	(0:11.12)	(0:11.28)	(0:11.87)	(0:12.48)			
5	9	MILLIFFE	5	66.6	0:11.10	1:11.72 [5]	0:57.88 [6]	0:46.78 [6]	0:35.59 [7]	0:24.29 [8]	0:12.61 [6]	6.3L	0:35.59	+7
		Stacey Callow		Overall	1000m	(0:13.84)	(0:11.10)	(0:11.19)	(0:11.30)	(0:11.68)	(0:12.61)			
6	3	SHINSHINTO	8	67.1	0:10.90	1:11.75 [6]	0:58.04 [4]	0:47.14 [3]	0:35.99 [2]	0:24.63 [4]	0:12.72 [5]	6.4L	0:35.99	+6
		Jag Guthmann-Chester		1000m	1000m	(0:13.71)	(0:10.90)	(0:11.15)	(0:11.36)	(0:11.91)	(0:12.72)			
7	7	ARCHER'S GAME	3	67.4	0:11.03	1:11.87 [7]	0:58.09 [5]	0:47.06 [5]	0:35.93 [5]	0:24.51 [5]	0:12.48 [8]	6.9L	0:35.93	-3
		Jai Williams		1000m	1000m	(0:13.78)	(0:11.03)	(0:11.13)	(0:11.42)	(0:12.03)	(0:12.48)			
8	8	GHOST HUNTER	9	68.0	0:11.02	1:12.31 [8]	0:58.36 [7]	0:47.34 [7]	0:36.14 [8]	0:24.92 [6]	0:13.05 [7]	9.4L	0:36.14	+10
		Wanderson D'Avila		600m	1000m	(0:13.95)	(0:11.02)	(0:11.20)	(0:11.22)	(0:11.87)	(0:13.05)			

Scratched: Freedom Avenue (#5), Affinity Flyer (#6)

Report Created: Sat 14 October 2023 17:32 GMT+1 (Note: Timing is based on position data)

[] Ranking at each section and finish .:-..- No data available at this section

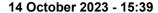
No data available

NA





Race 5: Airlie Summit Maiden Plate - 1200m





Track Rating: Synthetic, Weather: Fine, Rail Position: True

Section Field		:				Overall 1:11.20 (0:13.53)	1000m 0:57.67 (0:10.73)	800m 0:46.94 (0:11.37)	600m 0:35.57 (0:11.58)	400m 0:23.99 (0:11.88)	200m 0:12.11 (0:12.11)		Last 600m 0:35.57	
Rank	TAB	Horse/Jockey	Barrier	Top Speed [km/h]	Fastest Section							Margin		Distance Travelled [m]
1	9	REPHRASE	2	67.2	0:10.88	1:11.20 [1]	0:57.25 [7]	0:46.37 [7]	0:35.08 [7]	0:23.62 [6]	0:12.11 [1]	1:11.20	0:35.08	
		Michael Cahill		1000m	1000m	(0:13.95)	(0:10.88)	(0:11.29)	(0:11.46)	(0:11.51)	(0:12.11)			
2	7	SEVENTIES HIT	6	68.0	0:10.86	1:11.37 [2]	0:57.57 [5]	0:46.71 [6]	0:35.41 [5]	0:23.94 [2]	0:12.23 [2]	0.8L	0:35.41	+1
		Jag Guthmann-Chester		1000m	1000m	(0:13.80)	(0:10.86)	(0:11.30)	(0:11.47)	(0:11.71)	(0:12.23)			
3	4	HULKAMANIA	8	68.5	0:10.85	1:11.57 [3]	0:57.95 [3]	0:47.10 [3]	0:35.62 [4]	0:23.99 [5]	0:12.17 [5]	1.8L	0:35.62	+8
		Emily Lang		1000m	1000m	(0:13.62)	(0:10.85)	(0:11.48)	(0:11.63)	(0:11.82)	(0:12.17)			
4	12	LUCKY JESS	4	67.1	0:10.98	1:11.62 [4]	0:57.64 [8]	0:46.66 [8]	0:35.31 [8]	0:23.87 [7]	0:12.16 [7]	2L	0:35.31	+0
		Melea Castle		1000m	1000m	(0:13.98)	(0:10.98)	(0:11.35)	(0:11.44)	(0:11.71)	(0:12.16)			
5	1	CONFIRM NOR DENY	9	68.3	0:10.73	1:11.81 [5]	0:58.28 [1]	0:47.55 [1]	0:36.10 [2]	0:24.38 [3]	0:12.59 [4]	3L	0:36.10	+13
		Girish Goomany		1000m	1000m	(0:13.53)	(0:10.73)	(0:11.45)	(0:11.72)	(0:11.79)	(0:12.59)			
6	8	SQUEAK	7	69.0	0:10.73	1:11.82 [6]	0:58.20 [2]	0:47.47 [2]	0:36.19 [1]	0:24.61 [1]	0:12.63 [3]	3.1L	0:36.19	+3
		Scott Galloway		1000m	1000m	(0:13.62)	(0:10.73)	(0:11.28)	(0:11.58)	(0:11.98)	(0:12.63)			
7	10	SHALAA SPIRIT	10	69.4	0:10.69	1:12.17 [7]	0:58.29 [6]	0:47.60 [4]	0:36.23 [3]	0:24.70 [4]	0:12.72 [6]	5.1L	0:36.23	+7
		Jai Williams		1000m	1000m	(0:13.88)	(0:10.69)	(0:11.37)	(0:11.53)	(0:11.98)	(0:12.72)			
8	2	FULL SCREEN	15	66.7	0:10.93	1:12.26 [8]	0:57.88 [12]	0:46.95 [12]	0:35.47 [12]	0:24.00 [11]	0:12.10 [11]	5.6L	0:35.47	+1
		Josh Adams		1000m	1000m	(0:14.38)	(0:10.93)	(0:11.48)	(0:11.47)	(0:11.90)	(0:12.10)			
9	5	KOTONI	5	66.9	0:11.03	1:12.32 [9]	0:58.31 [9]	0:47.28 [9]	0:35.77 [9]	0:24.27 [10]	0:12.36 [9]	5.8L	0:35.77	+5
		Jasper Franklin		1000m	1000m	(0:14.01)	(0:11.03)	(0:11.51)	(0:11.50)	(0:11.91)	(0:12.36)			
10	11	ADELAIDE'S LACE	13	67.2	0:11.03	1:12.63 [10]	0:58.43 [11]	0:47.40 [10]	0:35.93 [10]	0:24.60 [9]	0:12.70 [8]	7.6L	0:35.93	+3
		Wanderson D'Avila		1000m	1000m	(0:14.20)	(0:11.03)	(0:11.47)	(0:11.33)	(0:11.90)	(0:12.70)			

Scratched: Bankstown (#14), Paballo (#6), Spanish Way (#13)

Report Created: Sat 14 October 2023 17:32 GMT+1 (Note: Timing is based on position data)

[] Ranking at each section and finish .:-.-- No data available at this section

No data available

NA

SCN Saddle cloth number

DNF Did not finishDNT Did not track





Race 5: Airlie Summit Maiden Plate - 1200m



14 October 2023 - 15:39

Track Rating: Synthetic, Weather: Fine, Rail Position: True

Section Field		S				Overall 1:11.20 (0:13.53)	1000m 0:57.67 (0:10.73)	800m 0:46.94 (0:11.37)	600m 0:35.57 (0:11.58)	400m 0:23.99 (0:11.88)	200m 0:12.11 (0:12.11)		Last 600m 0:35.57	
Rank	TAE	3 Horse/Jockey	Barrier	Top Speed [km/h]	Fastest Section							Margin		Distance Travelled [m]
11	15	ZESTY BOY	3	65.7	0:11.11	1:13.06 [11]	0:58.86 [10]	0:47.75 [11]	0:36.33 [11]	0:24.75 [12]	0:12.60 [12]	9.9L	0:36.33	+1
		Morgan Butler		1000m	1000m	(0:14.20)	(0:11.11)	(0:11.42)	(0:11.58)	(0:12.15)	(0:12.60)			
12	3	GUS THE BUS	11	67.9	0:10.86	1:13.32 [12]	0:59.54 [4]	0:48.68 [5]	0:37.25 [6]	0:25.46 [8]	0:13.23 [10]	11.4L	0:37.25	+13
		Jason Taylor		1000m	1000m	(0:13.78)	(0:10.86)	(0:11.43)	(0:11.79)	(0:12.23)	(0:13.23)			

Scratched: Bankstown (#14), Paballo (#6), Spanish Way (#13)



NA





Race 6: Done Right Constructions BenchMark 58 Handicap - 2000m



14 October 2023 - 16:20

Track Rating: Synthetic, Weather: Fine, Rail Position: True

Section Field						Overall 2:06.46 (0:14.29)	1800m 1:52.17 (0:11.75)	1600m 1:40.42 (0:12.13)	1400m 1:28.29 (0:12.77)	1200m 1:15.52 (0:12.82)	1000m 1:02.70 (0:12.84)	800m 0:49.86 (0:12.94)	Last 600m 0:36.92	
Rank	TAB	Horse/Jockey	Barrier	Top Speed [km/h]	Fastest Section									Distance Travelled [m]
1	1	TROPIC SANDS	8	63.6	0:11.75	2:06.46 [1]	1:52.17 [1]	1:40.42 [1]	1:28.29 [1]	1:15.52 [1]	1:02.70 [1]	0:49.86 [1]	0:36.92	
		Craig Robertson		1800m	1800m	(0:14.29)	(0:11.75)	(0:12.13)	(0:12.77)	(0:12.82)	(0:12.84)	(0:12.94)		
2	10	OSAKA MISS	12	63.4	0:11.54	2:06.63 [2]	1:51.35 [7]	1:39.81 [7]	1:27.50 [6]	1:15.06 [6]	1:02.18 [6]	0:49.20 [6]	0:36.67	-5
		Stacey Callow		1800m	1800m	(0:15.28)	(0:11.54)	(0:12.31)	(0:12.44)	(0:12.88)	(0:12.98)	(0:12.53)		
3	7	SIR ZINO	6	61.8	0:11.82	2:07.19 [3]	1:52.56 [4]	1:40.74 [5]	1:28.46 [5]	1:15.81 [5]	1:03.08 [5]	0:50.11 [5]	0:37.40	+3
		Jag Guthmann-Chester		1800m	1800m	(0:14.63)	(0:11.82)	(0:12.28)	(0:12.65)	(0:12.73)	(0:12.97)	(0:12.71)		
4	11	THE LOVE OF MARY	5	62.4	0:11.71	2:07.25 [4]	1:52.58 [5]	1:40.87 [4]	1:28.64 [4]	1:15.95 [4]	1:03.20 [4]	0:50.28 [4]	0:37.50	-3
		Wanderson D'Avila		1800m	1800m	(0:14.67)	(0:11.71)	(0:12.23)	(0:12.69)	(0:12.75)	(0:12.92)	(0:12.78)		
5	2	NITROGLYCERINE	9	62.2	0:11.77	2:07.30 [5]	1:52.32 [6]	1:40.55 [6]	1:28.15 [7]	1:15.61 [7]	1:02.84 [7]	0:49.81 [7]	0:37.53	+6
		Emily Lang		1800m	1800m	(0:14.98)	(0:11.77)	(0:12.40)	(0:12.54)	(0:12.77)	(0:13.03)	(0:12.28)		
6	6	LUCAMOUR	3	63.5	0:11.72	2:08.82 [6]	1:54.36 [2]	1:42.64 [3]	1:30.38 [3]	1:17.66 [3]	1:04.88 [3]	0:51.93 [3]	0:39.13	-1
		Josh Adams		1800m	1800m	(0:14.46)	(0:11.72)	(0:12.26)	(0:12.72)	(0:12.78)	(0:12.95)	(0:12.80)		
7	5	GREEN ESSENCE	2	67.9	0:11.56	2:08.92 [7]	1:54.42 [3]	1:42.86 [2]	1:30.62 [2]	1:17.92 [2]	1:04.99 [2]	0:52.03 [2]	0:39.34	-7
		Jai Williams		1800m	1800m	(0:14.50)	(0:11.56)	(0:12.24)	(0:12.70)	(0:12.93)	(0:12.96)	(0:12.69)		

Scratched: Cassowary (#12), Awesome Moon (#8), Not A Fat Boy (#13), Soobpurb Dancer (#3), Isometric (#9), Wonforwazza (#4)

Report Created: Sat 14 October 2023 17:32 GMT+1 (Note: Timing is based on position data)

[] Ranking at each section and finish .:-..- No data available at this section

NA

No data available at this section No data available





Race 6: Done Right Constructions BenchMark 58 Handicap - 2000m



14 October 2023 - 16:20

Track Rating: Synthetic, Weather: Fine, Rail Position: True

Section Field 1						600m 0:36.92 (0:12.40)	400m 0:24.52 (0:12.27)	200m 0:12.25 (0:12.25)		Last 600r 0:36.92	n
Rank	TAB	Horse/Jockey	Barrier	Top Speed [km/h]	Fastest Section				Margin		Distance Travelled [m]
1	1	TROPIC SANDS	8	63.6	0:11.75	0:36.92 [1]	0:24.52 [1]	0:12.25 [1]	2:06.46	0:36.92	
		Craig Robertson		1800m	1800m	(0:12.40)	(0:12.27)	(0:12.25)			
2	10	OSAKA MISS	12	63.4	0:11.54	0:36.67 [7]	0:24.39 [6]	0:12.25 [2]	0.8L	0:36.67	-5
		Stacey Callow		1800m	1800m	(0:12.28)	(0:12.14)	(0:12.25)			
3	7	SIR ZINO	6	61.8	0:11.82	0:37.40 [6]	0:25.06 [5]	0:12.63 [5]	4.1L	0:37.40	+3
		Jag Guthmann-Chester		1800m	1800m	(0:12.34)	(0:12.43)	(0:12.63)			
4	11	THE LOVE OF MARY	5	62.4	0:11.71	0:37.50 [4]	0:25.17 [4]	0:12.85 [3]	4.3L	0:37.50	-3
		Wanderson D'Avila		1800m	1800m	(0:12.33)	(0:12.32)	(0:12.85)			
5	2	NITROGLYCERINE	9	62.2	0:11.77	0:37.53 [5]	0:25.25 [2]	0:12.83 [4]	4.5L	0:37.53	+6
		Emily Lang		1800m	1800m	(0:12.28)	(0:12.42)	(0:12.83)			
6	6	LUCAMOUR	3	63.5	0:11.72	0:39.13 [3]	0:26.75 [3]	0:13.87 [6]	13.3L	0:39.13	-1
		Josh Adams		1800m	1800m	(0:12.38)	(0:12.88)	(0:13.87)			
7	5	GREEN ESSENCE	2	67.9	0:11.56	0:39.34 [2]	0:26.58 [7]	0:13.41 [7]	13.8L	0:39.34	-7
		Jai Williams		1800m	1800m	(0:12.76)	(0:13.17)	(0:13.41)			

Scratched: Cassowary (#12), Awesome Moon (#8), Not A Fat Boy (#13), Soobpurb Dancer (#3), Isometric (#9), Wonforwazza (#4)

Report Created: Sat 14 October 2023 17:32 GMT+1 (Note: Timing is based on position data)

[] Ranking at each section and finish
---- No data available at this section

NA

No data available at this section No data available





Race 7: Electract Energy Pty Ltd Class 1 Handicap - 1540m



AQUIS PARK

14 October 2023 - 17:00

Track Rating: Synthetic, Weather: Fine, Rail Position: True

Section Field		S				Overall 1:34.02 (0:10.47)	1400m 1:23.55 (0:11.16)	1200m 1:12.39 (0:11.61)	1000m 1:00.78 (0:12.00)	800m 0:48.78 (0:12.01)	600m 0:36.77 (0:11.75)	400m 0:25.02 (0:12.20)	Last 600m 0:36.77	
Rank	TAE	3 Horse/Jockey	Barrier	Top Speed [km/h]	Fastest Section									Distance Travelled [m]
1	8	SHE MINE	4	65.7	0:10.51	1:34.02 [1]	1:23.51 [3]	1:12.39 [1]	1:00.78 [1]	0:48.78 [1]	0:36.77 [1]	0:25.02 [1]	0:36.77	
		Michael Cahill		1400m	Overall	(0:10.51)	(0:11.12)	(0:11.61)	(0:12.00)	(0:12.01)	(0:11.75)	(0:12.20)		
2	4	HAPPISBURGH	10	64.7	0:10.47	1:34.19 [2]	1:23.72 [2]	1:12.05 [5]	1:00.40 [5]	0:48.38 [5]	0:36.46 [5]	0:24.65 [3]	0:36.46	+9
		Emily Lang		1400m	Overall	(0:10.47)	(0:11.67)	(0:11.65)	(0:12.02)	(0:11.92)	(0:11.81)	(0:12.06)		
3	7	SEA OF QI	3	63.9	0:10.57	1:34.24 [3]	1:23.67 [5]	1:12.33 [4]	1:00.77 [3]	0:48.81 [2]	0:36.97 [2]	0:24.91 [2]	0:36.97	+4
		Nathan Thomas		1400m	Overall	(0:10.57)	(0:11.34)	(0:11.56)	(0:11.96)	(0:11.84)	(0:12.06)	(0:12.35)		
4	1	TOOLATEMATE	2	64.2	0:10.89	1:34.29 [4]	1:23.40 [9]	1:11.68 [9]	1:00.04 [10]	0:48.09 [10]	0:36.30 [9]	0:24.60 [4]	0:36.30	+7
		Jag Guthmann-Chester		600m	Overall	(0:10.89)	(0:11.72)	(0:11.64)	(0:11.95)	(0:11.79)	(0:11.70)	(0:12.04)		
5	11	WANDILLA	7	63.7	0:10.65	1:35.51 [5]	1:24.86 [7]	1:13.17 [6]	1:01.51 [7]	0:49.57 [7]	0:37.58 [6]	0:25.59 [7]	0:37.58	+10
		Jason Taylor		1200m	Overall	(0:10.65)	(0:11.69)	(0:11.66)	(0:11.94)	(0:11.99)	(0:11.99)	(0:12.55)		
6	2	NAUGHTY HARRY	12	64.6	0:11.01	1:35.77 [6]	1:24.76 [11]	1:12.95 [11]	1:01.41 [11]	0:49.35 [11]	0:37.42 [11]	0:25.54 [10]	0:37.42	+16
		Craig Robertson		1200m	Overall	(0:11.01)	(0:11.81)	(0:11.54)	(0:12.06)	(0:11.93)	(0:11.88)	(0:12.77)		
7	3	CUE TO CONQUER	11	64.5	0:10.57	1:36.14 [7]	1:25.57 [6]	1:13.75 [7]	1:02.21 [6]	0:50.29 [6]	0:38.21 [7]	0:26.06 [9]	0:38.21	+8
		Michael Murphy		1200m	Overall	(0:10.57)	(0:11.82)	(0:11.54)	(0:11.92)	(0:12.08)	(0:12.15)	(0:12.79)		
8	5	TERMITE	9	66.0	0:10.47	1:36.47 [8]	1:26.00 [1]	1:14.57 [3]	1:02.87 [4]	0:50.87 [4]	0:38.81 [4]	0:26.56 [6]	0:38.81	+16
		Morgan Butler		1400m	Overall	(0:10.47)	(0:11.43)	(0:11.70)	(0:12.00)	(0:12.06)	(0:12.25)	(0:13.06)		
9	6	ISOMETRIC	6	64.0	0:10.77	1:36.57 [9]	1:25.80 [8]	1:14.10 [8]	1:02.48 [9]	0:50.57 [8]	0:38.56 [10]	0:26.27 [11]	0:38.56	+1
		Cecily Eaton		1400m	Overall	(0:10.77)	(0:11.70)	(0:11.62)	(0:11.91)	(0:12.01)	(0:12.29)	(0:12.88)		
10	10	JESTER STATEMENT	5	65.3	0:10.94	1:36.67 [10]	1:25.73 [10]	1:14.01 [10]	1:02.59 [8]	0:50.59 [9]	0:38.70 [8]	0:26.67 [8]	0:38.70	+18
		Stacey Callow		1200m	Overall	(0:10.94)	(0:11.72)	(0:11.42)	(0:12.00)	(0:11.89)	(0:12.03)	(0:13.00)		

Scratched: Desert Flame (#12)

NA

Report Created: Sat 14 October 2023 17:32 GMT+1 (Note: Timing is based on position data)

[] Ranking at each section and finish No data available at this section

No data available

SCN Saddle cloth number DNF Did not finish

DNT Did not track



Page 11/14



Race 7: Electract Energy Pty Ltd Class 1 Handicap - 1540m



14 October 2023 - 17:00

Track Rating: Synthetic, Weather: Fine, Rail Position: True

Section Field Times						Overall 1:34.02 (0:10.47)	1400m 1:23.55 (0:11.16)	1200m 1:12.39 (0:11.61)	1000m 1:00.78 (0:12.00)	800m 0:48.78 (0:12.01)	600m 0:36.77 (0:11.75)	400m 0:25.02 (0:12.20)	Last 600m 0:36.77	
Rank	TAI	3 Horse/Jockey	Barrier	Top Speed [km/h]	Fastest Section									Distance Travelled [m]
11	9	REAL MINT	8	65.4	0:10.55	1:36.78 [11]	1:26.23 [4]	1:14.95 [2]	1:03.34 [2]	0:51.28 [3]	0:39.23 [3]	0:27.05 [5]	0:39.23	+8
		Jai Williams		1400m	Overall	(0:10.55)	(0:11.28)	(0:11.61)	(0:12.06)	(0:12.05)	(0:12.18)	(0:13.08)		

Scratched: Desert Flame (#12)

Report Created: Sat 14 October 2023 17:32 GMT+1 (Note: Timing is based on position data)

[] Ranking at each section and finish:---- No data available at this sectionNo data available





Race 7: Electract Energy Pty Ltd Class 1 Handicap - 1540m



14 October 2023 - 17:00

Track Rating: Synthetic, Weather: Fine, Rail Position: True

 Section
 200m
 Last 600m

 Field Times
 0:12.82 (0:12.82)
 0:36.77

Rank	TAB	Horse/Jockey	Barrier	Top Speed [km/h]	Fastest Section		Margin		Distance Travelled [m]
1	8	SHE MINE	4	65.7	0:10.51	0:12.82 [1]	1:34.02	0:36.77	
		Michael Cahill		1400m	Overall	(0:12.82)			
2	4	HAPPISBURGH	10	64.7	0:10.47	0:12.59 [2]	0.8L	0:36.46	+9
		Emily Lang		1400m	Overall	(0:12.59)			
3	7	SEA OF QI	3	63.9	0:10.57	0:12.56 [3]	1L	0:36.97	+4
		Nathan Thomas		1400m	Overall	(0:12.56)			
4	1	TOOLATEMATE	2	64.2	0:10.89	0:12.56 [4]	1.2L	0:36.30	+7
		Jag Guthmann-Chester		600m	Overall	(0:12.56)			
5	11	WANDILLA	7	63.7	0:10.65	0:13.04 [5]	8.2L	0:37.58	+10
		Jason Taylor		1200m	Overall	(0:13.04)			
6	2	NAUGHTY HARRY	12	64.6	0:11.01	0:12.77 [9]	9.7L	0:37.42	+16
		Craig Robertson		1200m	Overall	(0:12.77)			
7	3	CUE TO CONQUER	11	64.5	0:10.57	0:13.27 [7]	11.7L	0:38.21	+8
		Michael Murphy		1200m	Overall	(0:13.27)			
8	5	TERMITE	9	66.0	0:10.47	0:13.50 [8]	13.5L	0:38.81	+16
		Morgan Butler		1400m	Overall	(0:13.50)			
9	6	ISOMETRIC	6	64.0	0:10.77	0:13.39 [11]	14L	0:38.56	+1
		Cecily Eaton		1400m	Overall	(0:13.39)			
10	10	JESTER STATEMENT	5	65.3	0:10.94	0:13.67 [10]	14.5L	0:38.70	+18
		Stacey Callow		1200m	Overall	(0:13.67)			

Scratched: Desert Flame (#12)

Report Created: Sat 14 October 2023 17:32 GMT+1 (Note: Timing is based on position data)

[] Ranking at each section and finish .:-.-- No data available at this section

NA No data available at tris se

SCN Saddle cloth number
DNF Did not finish
DNT Did not track



Page 13/14



Race 7: Electract Energy Pty Ltd Class 1 Handicap - 1540m



14 October 2023 - 17:00

Track Rating: Synthetic, Weather: Fine, Rail Position: True

 Section
 200m
 Last 600m

 Field Times
 0:12.82 (0:12.82)
 0:36.77

R	ank	TAB	Horse/Jockey	Barrier	Top Speed [km/h]	Fastest Section		Margin		Distance Travelled [m]
	11	9	REAL MINT	8	65.4	0:10.55	0:13.97 [6]	15L	0:39.23	+8
			Jai Williams		1400m	Overall	(0:13.97)			

Scratched: Desert Flame (#12)

Report Created: Sat 14 October 2023 17:32 GMT+1 (Note: Timing is based on position data)

[] Ranking at each section and finish:---- No data available at this sectionNo data available

