

# Race 7: KEN PICKARD BENCHMARK 62 Handicap - 1100m

17 November 2023 - 16:05



#### Track Rating: Good 3, Weather: Fine, Rail Position: +4.0m Entire Course

Sectio Field		\$				Overall 1:04.09 (0:08.07)	1000m 0:56.02 (0:10.51)	800m 0:45.51 (0:10.92)	600m 0:34.59 (0:11.44)	400m 0:23.15 (0:11.48)	200m 0:11.67 (0:11.67)		Last 600m 0:34.59	
Rank	TAE	Horse/Jockey	Barrier	Top Speed [km/h]	Fastest Section							Margin		Distance Travelled [m]
1	6	JUMP'N FLY	5	67.5	0:08.20	1:04.09 [1]	0:55.89 [2]	0:45.07 [4]	0:34.17 [4]	0:22.89 [3]	0:11.52 [2]	1:04.09	0:34.17	
		Angela Jones		800m	Overall	(0:08.20)	(0:10.82)	(0:10.90)	(0:11.28)	(0:11.37)	(0:11.52)			
2	4	LAST CHANCE SALOON	7	67.5	0:08.59	1:04.11 [2]	0:55.52 [7]	0:44.43 [7]	0:33.59 [7]	0:22.39 [7]	0:11.32 [5]	0.1L	0:33.59	-2
		Ryan Maloney		800m	Overall	(0:08.59)	(0:11.09)	(0:10.84)	(0:11.20)	(0:11.07)	(0:11.32)			
3	7	ORSETTO	1	68.4	0:08.47	1:04.13 [3]	0:55.66 [6]	0:44.79 [6]	0:33.95 [5]	0:22.69 [5]	0:11.34 [4]	0.2L	0:33.95	-1
		Olivia Kendal		1000m	Overall	(0:08.47)	(0:10.87)	(0:10.84)	(0:11.26)	(0:11.35)	(0:11.34)			
4	11	RUBAAHY	2	67.7	0:08.31	1:04.28 [4]	0:55.97 [4]	0:44.95 [5]	0:34.07 [6]	0:22.82 [6]	0:11.45 [7]	1L	0:34.07	+2
		Emily Lang		800m	Overall	(0:08.31)	(0:11.02)	(0:10.88)	(0:11.25)	(0:11.37)	(0:11.45)			
5	12	OCEAN ENDEAVOUR	8	68.5	0:08.07	1:04.53 [5]	0:56.46 [1]	0:45.72 [2]	0:34.80 [2]	0:23.48 [2]	0:12.11 [1]	2.3L	0:34.80	-1
		Boris Thornton		1000m	Overall	(0:08.07)	(0:10.74)	(0:10.92)	(0:11.32)	(0:11.37)	(0:12.11)			
6	1	DRATINI	4	68.4	0:08.31	1:04.89 [6]	0:56.58 [5]	0:45.95 [3]	0:35.05 [3]	0:23.69 [4]	0:12.08 [6]	4.3L	0:35.05	-3
		Tiffani Brooker		1000m	Overall	(0:08.31)	(0:10.63)	(0:10.90)	(0:11.36)	(0:11.61)	(0:12.08)			
7	14	TIKKA READY	6	69.8	0:08.20	1:05.17 [7]	0:56.97 [3]	0:46.59 [1]	0:35.67 [1]	0:24.23 [1]	0:12.45 [3]	5.8L	0:35.67	-4
		Justin Huxtable		1000m	Overall	(0:08.20)	(0:10.38)	(0:10.92)	(0:11.44)	(0:11.78)	(0:12.45)			

Scratched: Kwami (#2), Barbary Royale (#5), Smashingplates (#8), Swiss Babe (#9), Traitors' Gate (#10), Gregarious (#13), Bulsara (#3)

Report Created: Fri 17 November 2023 20:13 GMT (Note: Timing is based on position data)

[] Ranking at each section and finish

-:--- No data available at this section

NA No data available

SCN Saddle cloth number DNF Did not finish

**DNT** Did not track



Page 1/8

Horse/Jockey Name	Jump'n Fly
Final Rank	1
Fastest Section Time (Section)	0:08.20 (Overall)
Top Speed [km/h] (Section)	67.5 (800m)
Race State	Finished

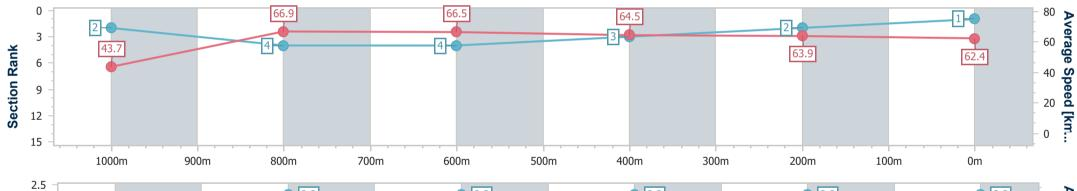
Race 7: KEN PICKARD BENCHMARK 62 Handicap - 1100m 17 November 2023 - 16:05

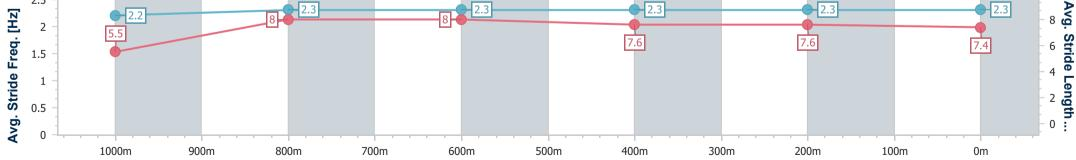


Track Rating: Good 3, Weather: Fine, Rail Position: +4.0m Entire Course

Section	Overall	1000m	800m	600m	400m	200m			
Section Times	1:04.09 [1] (0:08.20)	0:55.89 [2] (0:10.82)	0:45.07 [4] (0:10.90)	0:34.17 [4] (0:11.28)	0:22.89 [3] (0:11.37)	0:11.52 [2] (0:11.52)			
Average Speed [km/h]	43.7	66.9	66.5	64.5	63.9	62.4			
Top Speed [km/h]	65.3	67.2	67.5	65.3	64.6	64.4			
Avg. Dist. to Rail [m]	6.3	2.1	1.9	2.3	3.1	1.8			
Avg. Stride Freq. [Hz]	2.2	2.3	2.3	2.3	2.3	2.3			
Avg. Stride Length [m]	5.5	8.0	8.0	7.6	7.6	7.4			

RACING





Report Created: Fri 17 November 2023 20:13 GMT+10

[] Ranking at each section and finish

-:--- No data available at this section

NA No data available



Page 2/8

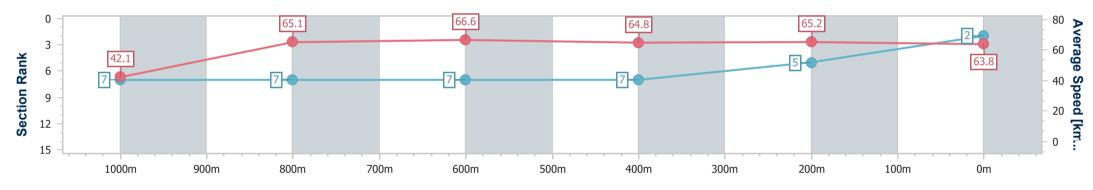
Horse/Jockey Name	Last Chance Saloon
Final Rank	2
Fastest Section Time (Section)	0:08.59 (Overall)
Top Speed [km/h] (Section)	67.5 (800m)
Race State	Finished

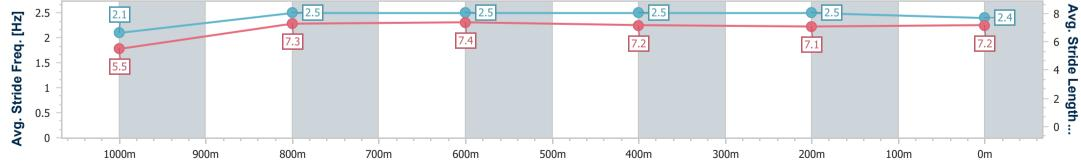
Race 7: KEN PICKARD BENCHMARK 62 Handicap - 1100m 17 November 2023 - 16:05



Track Rating: Good 3, Weather: Fine, Rail Position: +4.0m Entire Course

Section	Overall	1000m	800m	600m	400m	200m				
Section Times	1:04.11 [2] (0:08.59)	0:55.52 [7] (0:11.09)	0:44.43 [7] (0:10.84)	0:33.59 [7] (0:11.20)	0:22.39 [7] (0:11.07)	0:11.32 [5] (0:11.32)				
Average Speed [km/h]	42.1	65.1	66.6	64.8	65.2	63.8				
Top Speed [km/h]	62.2	67.5	67.5	65.9	66.3	66.3				
Avg. Dist. to Rail [m]	7.5	1.4	1.4	1.6	2.3	4.0				
Avg. Stride Freq. [Hz]	2.1	2.5	2.5	2.5	2.5	2.4				
Avg. Stride Length [m]	5.5	7.3	7.4	7.2	7.1	7.2				





Report Created: Fri 17 November 2023 20:13 GMT+10

[] Ranking at each section and finish

-:--- No data available at this section

NA No data available



Page 3/8

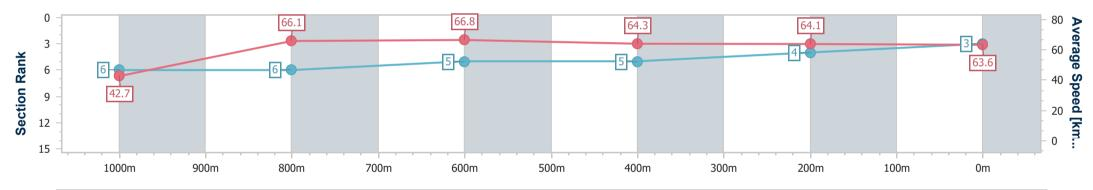
Horse/Jockey Name	Orsetto
Final Rank	3
Fastest Section Time (Section)	0:08.47 (Overall)
Top Speed [km/h] (Section)	68.4 (1000m)
Race State	Finished

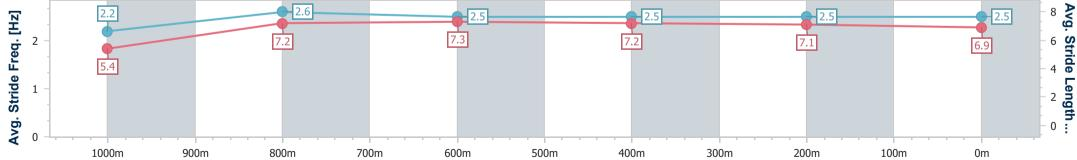
Race 7: KEN PICKARD BENCHMARK 62 Handicap - 1100m



17 November 2023 - 16:05 Track Rating: Good 3, Weather: Fine, Rail Position: +4.0m Entire Course

Section	Overall	1000m	800m	600m	400m	200m			
Section Times	1:04.13 [3] (0:08.47)	0:55.66 [6] (0:10.87)	0:44.79 [6] (0:10.84)	0:33.95 [5] (0:11.26)	0:22.69 [5] (0:11.35)	0:11.34 [4] (0:11.34)			
Average Speed [km/h]	42.7	66.1	66.8	64.3	64.1	63.6			
Top Speed [km/h]	62.1	68.4	67.7	65.3	64.9	65.0			
Avg. Dist. to Rail [m]	2.7	0.5	1.4	1.3	3.6	4.7			
Avg. Stride Freq. [Hz]	2.2	2.6	2.5	2.5	2.5	2.5			
Avg. Stride Length [m]	5.4	7.2	7.3	7.2	7.1	6.9			





Report Created: Fri 17 November 2023 20:13 GMT+10

[] Ranking at each section and finish

-:--- No data available at this section

NA No data available



Page 4/8

Horse/Jockey Name	Rubaahy
Final Rank	4
Fastest Section Time (Section)	0:08.31 (Overall)
Top Speed [km/h] (Section)	67.7 (800m)
Race State	Finished

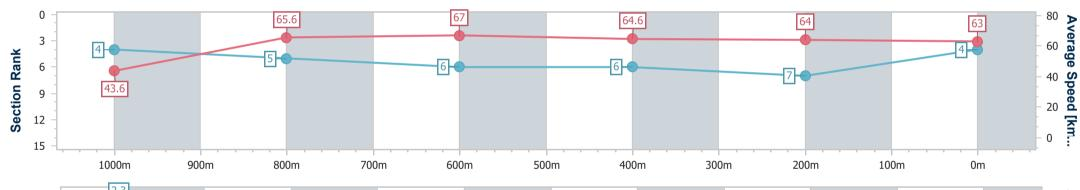
Race 7: KEN PICKARD BENCHMARK 62 Handicap - 1100m 17 November 2023 - 16:05

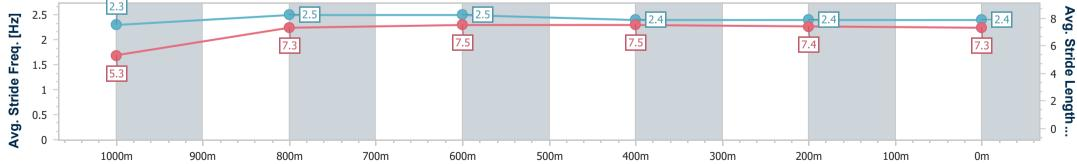


Track Rating: Good 3, Weather: Fine, Rail Position: +4.0m Entire Course

Section	Overall	1000m	800m	600m	400m	200m				
Section Times	1:04.28 [4] (0:08.31)	0:55.97 [4] (0:11.02)	0:44.95 [5] (0:10.88)	0:34.07 [6] (0:11.25)	0:22.82 [6] (0:11.37)	0:11.45 [7] (0:11.45)				
Average Speed [km/h]	43.6	65.6	67.0	64.6	64.0	63.0				
Top Speed [km/h]	62.2	67.6	67.7	66.2	64.5	63.9				
Avg. Dist. to Rail [m]	3.9	2.1	2.8	2.6	4.1	5.8				
Avg. Stride Freq. [Hz]	2.3	2.5	2.5	2.4	2.4	2.4				
Avg. Stride Length [m]	5.3	7.3	7.5	7.5	7.4	7.3				

RACING





Report Created: Fri 17 November 2023 20:13 GMT+10

[] Ranking at each section and finish

-:--- No data available at this section

NA No data available



Page 5/8

7	

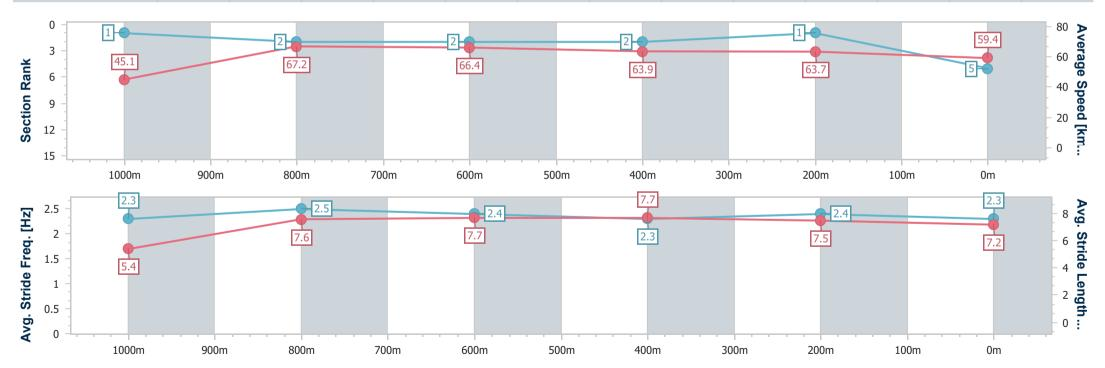
Horse/Jockey Name	Ocean Endeavour
Final Rank	5
Fastest Section Time (Section)	0:08.07 (Overall)
Top Speed [km/h] (Section)	68.5 (1000m)
Race State	Finished

Race 7: KEN PICKARD BENCHMARK 62 Handicap - 1100m 17 November 2023 - 16:05



Track Rating: Good 3, Weather: Fine, Rail Position: +4.0m Entire Course

Section	Overall	1000m	800m	600m	400m	200m				
Section Times	1:04.53 [5] (0:08.07)	0:56.46 [1] (0:10.74)	0:45.72 [2] (0:10.92)	0:34.80 [2] (0:11.32)	0:23.48 [2] (0:11.37)	0:12.11 [1] (0:12.11)				
Average Speed [km/h]	45.1	67.2	66.4	63.9	63.7	59.4				
Top Speed [km/h]	66.0	68.5	67.5	65.5	64.6	62.4				
Avg. Dist. to Rail [m]	11.2	4.4	2.0	1.2	1.5	0.9				
Avg. Stride Freq. [Hz]	2.3	2.5	2.4	2.3	2.4	2.3				
Avg. Stride Length [m]	5.4	7.6	7.7	7.7	7.5	7.2				



Report Created: Fri 17 November 2023 20:13 GMT+10

[] Ranking at each section and finish

-:--- No data available at this section

NA No data available



Page 6/8

Horse/Jockey Name	Dratini
Final Rank	6
Fastest Section Time (Section)	0:08.31 (Overall)
Top Speed [km/h] (Section)	68.4 (1000m)
Race State	Finished

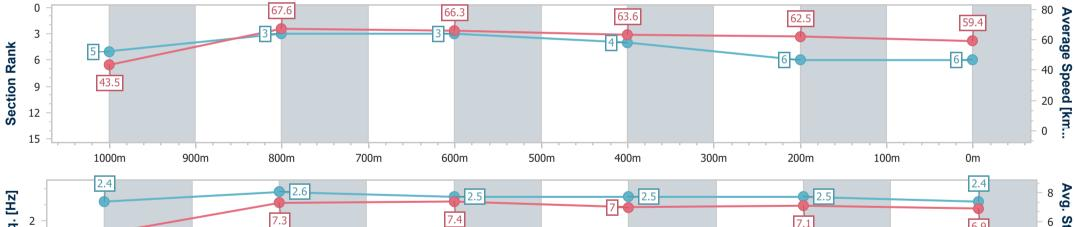
Race 7: KEN PICKARD BENCHMARK 62 Handicap - 1100m 17 November 2023 - 16:05

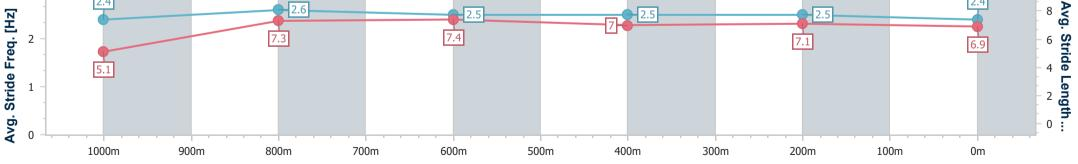


Track Rating: Good 3, Weather: Fine, Rail Position: +4.0m Entire Course

Section	Overall	1000m	800m	600m	400m	200m				
Section Times	1:04.89 [6] (0:08.31)	0:56.58 [5] (0:10.63)	0:45.95 [3] (0:10.90)	0:35.05 [3] (0:11.36)	0:23.69 [4] (0:11.61)	0:12.08 [6] (0:12.08)				
Average Speed [km/h]	43.5	67.6	66.3	63.6	62.5	59.4				
Top Speed [km/h]	65.7	68.4	67.1	64.7	62.9	61.7				
Avg. Dist. to Rail [m]	5.3	1.3	1.0	1.2	1.7	1.4				
Avg. Stride Freq. [Hz]	2.4	2.6	2.5	2.5	2.5	2.4				
Avg. Stride Length [m]	5.1	7.3	7.4	7.0	7.1	6.9				

RACING





Report Created: Fri 17 November 2023 20:13 GMT+10

[] Ranking at each section and finish

-:--- No data available at this section

NA No data available



Page 7/8

Horse/Jockey Name	Tikka Ready
Final Rank	7
Fastest Section Time (Section)	0:08.20 (Overall)
Top Speed [km/h] (Section)	69.8 (1000m)
Race State	Finished

Race 7: KEN PICKARD BENCHMARK 62 Handicap - 1100m 17 November 2023 - 16:05



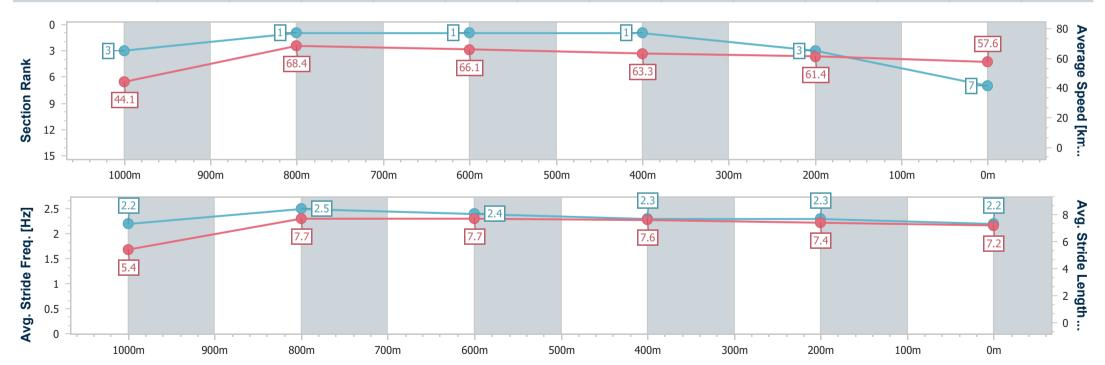
Page 8/8

TRIPLESDATA

data processed by

Track Rating: Good 3, Weather: Fine, Rail Position: +4.0m Entire Course

Section	Overall	1000m	800m	600m	400m	200m				
Section Times	1:05.17 [7] (0:08.20)	0:56.97 [3] (0:10.38)	0:46.59 [1] (0:10.92)	0:35.67 [1] (0:11.44)	0:24.23 [1] (0:11.78)	0:12.45 [3] (0:12.45)				
Average Speed [km/h]	44.1	68.4	66.1	63.3	61.4	57.6				
Top Speed [km/h]	66.8	69.8	67.9	64.8	62.9	60.5				
Avg. Dist. to Rail [m]	7.1	1.8	0.7	1.0	1.0	0.3				
Avg. Stride Freq. [Hz]	2.2	2.5	2.4	2.3	2.3	2.2				
Avg. Stride Length [m]	5.4	7.7	7.7	7.6	7.4	7.2				



Report Created: Fri 17 November 2023 20:13 GMT+10

[] Ranking at each section and finish

-:--- No data available at this section

NA No data available