

# Race 1: FOLLOW @IPSWICHTURFCLUB QTIS Three-Year-Old BENCHMARK 60 Handicap - 800m

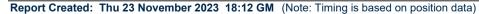
23 November 2023 - 12:35



Track Rating: Soft 6, Weather: Overcast, Rail Position: +6.0m Entire Course

Section Field		3				Overall 0:45.04 (0:13.03)	600m 0:32.01 (0:10.24)	400m 0:21.77 (0:10.71)	200m 0:11.06 (0:11.06)		Last 600m 0:32.01	
Rank	TAB	Horse/Jockey	Barrier	Top Speed [km/h]	Fastest Section					Margin		Distance Travelled [m]
1	6	AVONE	6	72.3	0:10.05	0:45.04 [1]	0:31.79 [4]	0:21.74 [2]	0:11.06 [1]	0:45.04	0:31.79	
		Emily Lang		600m	600m	(0:13.25)	(0:10.05)	(0:10.68)	(0:11.06)			
2	3	MINTO'S D'ORO	3	70.6	0:10.26	0:45.26 [2]	0:31.72 [7]	0:21.46 [6]	0:10.95 [5]	1.3L	0:31.72	-4
		Jasper Franklin		Overall	600m	(0:13.54)	(0:10.26)	(0:10.51)	(0:10.95)			
3	5	CHAKRA BOY	5	70.8	0:10.19	0:45.70 [3]	0:32.27 [6]	0:22.08 [5]	0:11.43 [3]	3.8L	0:32.27	-4
		Justin Stanley		600m	600m	(0:13.43)	(0:10.19)	(0:10.65)	(0:11.43)			
4	8	SZABO	2	71.8	0:10.24	0:45.80 [4]	0:32.57 [3]	0:22.33 [4]	0:11.53 [4]	4.3L	0:32.57	-3
		Billie-Rose Andrew		600m	600m	(0:13.23)	(0:10.24)	(0:10.80)	(0:11.53)			
5	4	TOUTE SWEET	7	69.9	0:10.40	0:45.89 [5]	0:32.47 [5]	0:22.07 [7]	0:11.25 [7]	4.8L	0:32.47	+0
		Jai Williams		400m	600m	(0:13.42)	(0:10.40)	(0:10.82)	(0:11.25)			
6	1	FEMME FATALE	8	72.3	0:10.28	0:46.01 [6]	0:32.98 [1]	0:22.70 [3]	0:11.60 [6]	5.3L	0:32.98	+3
		James Orman		600m	600m	(0:13.03)	(0:10.28)	(0:11.10)	(0:11.60)			
7	7	FIND YOUR OWN	1	72.4	0:10.12	0:46.14 [7]	0:32.99 [2]	0:22.87 [1]	0:12.02 [2]	6.1L	0:32.99	-3
		Ben Thompson		600m	600m	(0:13.15)	(0:10.12)	(0:10.85)	(0:12.02)			

Scratched: Fastheartbeat (#2), Win And Tonic (#9)



No data available

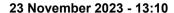
NA



Page 1/16



#### Race 2: CONTRACT CHEFS AUSTRALIA Maiden Handicap - 1690m





Track Rating: Soft 6, Weather: Overcast, Rail Position: +6.0m Entire Course

Rame	Section Field						Overall 1:43.48 (0:19.58)	1400m 1:23.90 (0:11.96)	1200m 1:11.94 (0:11.99)	1000m 0:59.95 (0:12.21)	800m 0:47.74 (0:11.99)	600m 0:35.75 (0:12.05)	400m 0:23.70 (0:11.72)	Last 600m 0:35.75	
Ryan Maloney	Rank	TAB	Horse/Jockey	Barrier											
2 1 UNITED FRONT 2 63.7 0:11.77 1:43.82 [2] 1:23.83 [6] 1:11.65 [6] 0:59.68 [5] 0.47.46 [5] 0:35.44 [5] 0:23.61 [3] 0:35.44 +4      James Orman	1	2	MANNERHEIM	14	64.9	0:11.72	1:43.48 [1]	1:23.90 [1]	1:11.94 [1]	0:59.95 [1]	0:47.74 [1]	0:35.75 [1]	0:23.70 [1]	0:35.75	
James Orman   Overall   400m   (0:19.99)   (0:12.18)   (0:11.97)   (0:12.22)   (0:12.02)   (0:11.83)   (0:11.77)   (0:11.83)   (0:11.77)   (0:12.22)   (0:12.02)   (0:11.83)   (0:11.77)   (0:11.83)   (0:11.77)   (0:12.22)   (0:12.02)   (0:12.02)   (0:12.02)   (0:11.83)   (0:11.77)   (0:11.83)   (0:11.77)   (0:11.83)   (0:11.90)   (0:11.83)   (0:11.83)   (0:11.90)			Ryan Maloney		Overall	400m	(0:19.58)	(0:11.96)	(0:11.99)	(0:12.21)	(0:11.99)	(0:12.05)	(0:11.72)		
3         10         NASSAU COUNTY         12         64.2         0:11.75         1:43.85 [3]         1:23.93 [5]         1:12.18 [2]         1:00.19 [2]         0:47.91 [2]         0:35.90 [2]         0:23.92 [2]         0:35.90         +6           Taylor Marshall         Overall         1400m         (0:19.92)         (0:11.75)         (0:11.99)         (0:12.28)         (0:12.01)         (0:11.98)         (0:11.90)           4         4         GLEN MASSEY         3         62.9         0:11.70         1:43.94 [4]         1:23.87 [7]         1:11.63 [7]         0:59.52 [7]         0:47.22 [8]         0:23.53 [7]         0:35.28         +8           Karl Zechner         Overall         200m         (0:20.07)         (0:12.24)         (0:12.11)         (0:12.30)         (0:11.94)         (0:11.75)         (0:11.83)           5         7         THE GARF         9         62.9         0:11.83         1:44.84 [5]         1:24.57 [8]         1:12.35 [8]         1:00.36 [8]         0:48.16 [7]         0:36.27 [7]         0:24.44 [6]         0:36.27         +2           Justin Huxtable         Overall         600m         (0:20.27)         (0:12.22)         (0:11.99)         (0:11.89)         (0:11.83)         (0:11.81)           1         <	2	1	UNITED FRONT	2	63.7	0:11.77	1:43.82 [2]	1:23.83 [6]	1:11.65 [6]	0:59.68 [5]	0:47.46 [5]	0:35.44 [5]	0:23.61 [3]	0:35.44	+4
Taylor Marshall Overall 1400m (0:19.92) (0:11.75) (0:11.99) (0:12.28) (0:12.01) (0:11.98) (0:11.90)  4 4 GLEN MASSEY Karl Zechner Overall 200m (0:20.07) (0:12.24) (0:12.11) (0:12.30) (0:11.94) (0:11.75) (0:11.83)  5 7 THE GARF Overall 200m (0:20.07) (0:12.24) (0:12.11) (0:12.30) (0:11.94) (0:11.75) (0:11.83)  5 7 THE GARF Justin Huxtable Overall 600m (0:20.27) (0:12.22) (0:11.99) (0:12.20) (0:11.89) (0:11.89) (0:11.83) (0:12.17)  6 13 DELORME Fired Gard Gard Gard Gard Gard Gard Gard Gar			James Orman		Overall	400m	(0:19.99)	(0:12.18)	(0:11.97)	(0:12.22)	(0:12.02)	(0:11.83)	(0:11.77)		
4 4 GLEN MASSEY Karl Zechner Overall 200m (0:20.07) (0:12.24) (0:12.11) (0:12.30) (0:11.94) (0:11.75) (0:11.83)  5 7 THE GARF Justin Huxtable Overall 600m (0:20.27) (0:12.22) (0:11.99) (0:12.29) (0:11.89) (0:11.89) (0:11.89) (0:11.89) (0:12.30) (0:12.24) (0:12.30) (0:11.89) (0:11.83)  6 13 DELORME 6 63.2 0:11.99 1:45.15 [6] 1:25.25 [4] 1:13.11 [5] 1:00.99 [6] 0:48.62 [6] 0:36.63 [6] 0:24.60 [8] 0:36.63 +6  Trudy Thornton Overall 800m (0:19.90) (0:12.14) (0:12.12) (0:12.37) (0:11.99) (0:12.03) (0:11.99) (0:12.24)  7 3 SLAVA IOLA MYIOLIO 8 64.1 0:11.94 1:45.91 [7] 1:26.19 [2] 1:14.16 [3] 1:02.02 [4] 0:49.69 [4] 0:37.75 [4] 0:25.65 [4] 0:37.75 +3  Jason Taylor Overall 800m (0:19.72) (0:12.03) (0:12.14) (0:12.33) (0:11.94) (0:12.10) (0:12.10) (0:12.50)  8 5 LUCIFER THE CAT 10 62.5 0:11.82 1:46.01 [8] 1:25.64 [9] 1:13.35 [9] 1:01.33 [9] 0:49.04 [9] 0:37.12 [9] 0:25.30 [9] 0:37.12 +1  Mark Du Plessis Overall 600m (0:20.37) (0:12.29) (0:12.02) (0:12.02) (0:11.92) (0:11.92) (0:11.82) (0:12.31)	3	10	NASSAU COUNTY	12	64.2	0:11.75	1:43.85 [3]	1:23.93 [5]	1:12.18 [2]	1:00.19 [2]	0:47.91 [2]	0:35.90 [2]	0:23.92 [2]	0:35.90	+6
Karl Zechner         Overall         200m         (0:20.07)         (0:12.24)         (0:12.11)         (0:12.30)         (0:11.94)         (0:11.75)         (0:11.83)           5         7         THE GARF         9         62.9         0:11.83         1:44.84 [5]         1:24.57 [8]         1:12.35 [8]         1:00.36 [8]         0:48.16 [7]         0:36.27 [7]         0:24.44 [6]         0:36.27         +2           Justin Huxtable         Overall         600m         (0:20.27)         (0:12.22)         (0:11.99)         (0:12.20)         (0:11.89)         (0:11.83)         (0:12.17)           6         13         DELORME         6         63.2         0:11.99         1:45.15 [6]         1:25.25 [4]         1:13.11 [5]         1:00.99 [6]         0:48.62 [6]         0:36.63 [6]         0:24.60 [8]         0:36.63         +6           Trudy Thornton         Overall         800m         (0:19.90)         (0:12.14)         (0:12.12)         (0:12.37)         (0:11.99)         (0:12.03)         (0:12.04)           7         3         SLAVA IOLA MYIOLIO         8         64.1         0:11.94         1:45.91 [7]         1:26.19 [2]         1:14.16 [3]         1:02.02 [4]         0:49.69 [4]         0:37.75 [4]         0:25.65 [4]         0:37.75         +			Taylor Marshall		Overall	1400m	(0:19.92)	(0:11.75)	(0:11.99)	(0:12.28)	(0:12.01)	(0:11.98)	(0:11.90)		
5         7         THE GARF         9         62.9         0:11.83         1:44.84 [5]         1:24.57 [8]         1:12.35 [8]         1:00.36 [8]         0:48.16 [7]         0:36.27 [7]         0:24.44 [6]         0:36.27         +2           Justin Huxtable         Overall         600m         (0:20.27)         (0:12.22)         (0:11.99)         (0:11.89)         (0:11.89)         (0:11.83)         (0:12.17)           6         13         DELORME         6         63.2         0:11.99         1:45.15 [6]         1:25.25 [4]         1:13.11 [5]         1:00.99 [6]         0:48.62 [6]         0:36.63 [6]         0:24.60 [8]         0:36.63         +6           Trudy Thornton         Overall         800m         (0:19.90)         (0:12.14)         (0:12.37)         (0:11.99)         (0:12.03)         (0:12.03)         (0:11.99)         (0:12.03)         (0:12.02)         (0:11.99)         (0:12.03)         (0:12.02)         (0:12.03)         (0:11.99)         (0:12.03)         (0:12.10)         (0:12.10)         (0:12.56)         (0:12.56)         (0:12.56)         1         1:25.64 [9]         1:13.35 [9]         1:01.33 [9]         0:49.04 [9]         0:37.12 [9]         0:37.12 [9]         0:37.12 [9]         0:37.12 [9]         0:37.12 [9]         0:37.12 [9]         0:37.12 [9] </th <th>4</th> <th>4</th> <th>GLEN MASSEY</th> <th>3</th> <th>62.9</th> <th>0:11.70</th> <th>1:43.94 [4]</th> <th>1:23.87 [7]</th> <th>1:11.63 [7]</th> <th>0:59.52 [7]</th> <th>0:47.22 [8]</th> <th>0:35.28 [8]</th> <th>0:23.53 [7]</th> <th>0:35.28</th> <th>+8</th>	4	4	GLEN MASSEY	3	62.9	0:11.70	1:43.94 [4]	1:23.87 [7]	1:11.63 [7]	0:59.52 [7]	0:47.22 [8]	0:35.28 [8]	0:23.53 [7]	0:35.28	+8
Justin Huxtable         Overall         600m         (0:20.27)         (0:12.22)         (0:11.99)         (0:12.20)         (0:11.89)         (0:11.83)         (0:12.17)           6         13         DELORME         6         63.2         0:11.99         1:45.15 [6]         1:25.25 [4]         1:13.11 [5]         1:00.99 [6]         0:48.62 [6]         0:36.63 [6]         0:24.60 [8]         0:36.63         +6           Trudy Thornton         Overall         800m         (0:19.90)         (0:12.14)         (0:12.12)         (0:12.37)         (0:11.99)         (0:12.03)         (0:12.24)           7         3         SLAVA IOLA MYIOLIO         8         64.1         0:11.94         1:45.91 [7]         1:26.19 [2]         1:14.16 [3]         1:02.02 [4]         0:49.69 [4]         0:37.75 [4]         0:25.65 [4]         0:37.75         +3           Jason Taylor         Overall         800m         (0:19.72)         (0:12.03)         (0:12.14)         (0:12.33)         (0:11.94)         (0:12.10)         (0:12.56)           8         5         LUCIFER THE CAT Mark Du Plessis         10         62.5         0:11.82         1:46.01 [8]         1:25.64 [9]         1:13.35 [9]         1:01.33 [9]         0:49.04 [9]         0:37.12 [9]         0:25.30 [9] <t< th=""><td></td><th></th><td>Karl Zechner</td><th></th><td>Overall</td><td>200m</td><td>(0:20.07)</td><td>(0:12.24)</td><td>(0:12.11)</td><td>(0:12.30)</td><td>(0:11.94)</td><td>(0:11.75)</td><td>(0:11.83)</td><td></td><td></td></t<>			Karl Zechner		Overall	200m	(0:20.07)	(0:12.24)	(0:12.11)	(0:12.30)	(0:11.94)	(0:11.75)	(0:11.83)		
6 13 DELORME 6 63.2 0:11.99 1:45.15 [6] 1:25.25 [4] 1:13.11 [5] 1:00.99 [6] 0:48.62 [6] 0:36.63 [6] 0:24.60 [8] 0:36.63 +6 Trudy Thornton Overall 800m (0:19.90) (0:12.14) (0:12.12) (0:12.37) (0:11.99) (0:12.03) (0:12.24)  7 3 SLAVA IOLA MYIOLIO 8 64.1 0:11.94 1:45.91 [7] 1:26.19 [2] 1:14.16 [3] 1:02.02 [4] 0:49.69 [4] 0:37.75 [4] 0:25.65 [4] 0:37.75 +3  Jason Taylor Overall 800m (0:19.72) (0:12.03) (0:12.14) (0:12.33) (0:11.94) (0:12.10) (0:12.56)  8 5 LUCIFER THE CAT 10 62.5 0:11.82 1:46.01 [8] 1:25.64 [9] 1:13.35 [9] 1:01.33 [9] 0:49.04 [9] 0:37.12 [9] 0:25.30 [9] 0:37.12 +1  Mark Du Plessis Overall 600m (0:20.37) (0:12.29) (0:12.02) (0:12.29) (0:11.92) (0:11.92) (0:11.82) (0:12.31)  9 11 ENTERPRISE FUSE 1 63.5 0:11.97 1:46.81 [9] 1:27.04 [3] 1:14.97 [4] 1:03.00 [3] 0:50.72 [3] 0:38.67 [3] 0:26.50 [5] 0:38.67 -2	5	7	THE GARF	9	62.9	0:11.83	1:44.84 [5]	1:24.57 [8]	1:12.35 [8]	1:00.36 [8]	0:48.16 [7]	0:36.27 [7]	0:24.44 [6]	0:36.27	+2
Trudy Thornton			Justin Huxtable		Overall	600m	(0:20.27)	(0:12.22)	(0:11.99)	(0:12.20)	(0:11.89)	(0:11.83)	(0:12.17)		
7 3 SLAVA IOLA MYIOLIO 8 64.1 0:11.94 1:45.91 [7] 1:26.19 [2] 1:14.16 [3] 1:02.02 [4] 0:49.69 [4] 0:37.75 [4] 0:25.65 [4] 0:37.75 +3    Jason Taylor   Overall 800m (0:19.72) (0:12.03) (0:12.14) (0:12.33) (0:11.94) (0:12.10) (0:12.56)  8 5 LUCIFER THE CAT 10 62.5 0:11.82 1:46.01 [8] 1:25.64 [9] 1:13.35 [9] 1:01.33 [9] 0:49.04 [9] 0:37.12 [9] 0:25.30 [9] 0:37.12 +1    Mark Du Plessis   Overall 600m (0:20.37) (0:12.29) (0:12.02) (0:12.02) (0:11.92) (0:11.82) (0:12.31)  9 11 ENTERPRISE FUSE 1 63.5 0:11.97 1:46.81 [9] 1:27.04 [3] 1:14.97 [4] 1:03.00 [3] 0:50.72 [3] 0:38.67 [3] 0:26.50 [5] 0:38.67 -2	6	13	DELORME	6	63.2	0:11.99	1:45.15 [6]	1:25.25 [4]	1:13.11 [5]	1:00.99 [6]	0:48.62 [6]	0:36.63 [6]	0:24.60 [8]	0:36.63	+6
Jason Taylor         Overall         800m         (0:19.72)         (0:12.03)         (0:12.14)         (0:12.33)         (0:11.94)         (0:12.10)         (0:12.56)           8         5         LUCIFER THE CAT Name Plessis         10         62.5         0:11.82         1:46.01 [8]         1:25.64 [9]         1:13.35 [9]         1:01.33 [9]         0:49.04 [9]         0:37.12 [9]         0:25.30 [9]         0:37.12         +1           Mark Du Plessis         Overall         600m         (0:20.37)         (0:12.29)         (0:12.29)         (0:11.92)         (0:11.82)         (0:12.31)           9         11         ENTERPRISE FUSE         1         63.5         0:11.97         1:46.81 [9]         1:27.04 [3]         1:14.97 [4]         1:03.00 [3]         0:50.72 [3]         0:38.67 [3]         0:26.50 [5]         0:38.67         -2			Trudy Thornton		Overall	800m	(0:19.90)	(0:12.14)	(0:12.12)	(0:12.37)	(0:11.99)	(0:12.03)	(0:12.24)		
8 5 LUCIFER THE CAT 10 62.5 0:11.82 1:46.01 [8] 1:25.64 [9] 1:13.35 [9] 1:01.33 [9] 0:49.04 [9] 0:37.12 [9] 0:25.30 [9] 0:37.12 +1  Mark Du Plessis Overall 600m (0:20.37) (0:12.29) (0:12.02) (0:12.02) (0:11.92) (0:11.92) (0:11.82) (0:12.31)  9 11 ENTERPRISE FUSE 1 63.5 0:11.97 1:46.81 [9] 1:27.04 [3] 1:14.97 [4] 1:03.00 [3] 0:50.72 [3] 0:38.67 [3] 0:26.50 [5] 0:38.67 -2	7	3	SLAVA IOLA MYIOLIO	8	64.1	0:11.94	1:45.91 [7]	1:26.19 [2]	1:14.16 [3]	1:02.02 [4]	0:49.69 [4]	0:37.75 [4]	0:25.65 [4]	0:37.75	+3
Mark Du Plessis         Overall         600m         (0:20.37)         (0:12.29)         (0:12.02)         (0:12.29)         (0:11.92)         (0:11.82)         (0:12.31)           9         11         ENTERPRISE FUSE         1         63.5         0:11.97         1:46.81 [9]         1:27.04 [3]         1:14.97 [4]         1:03.00 [3]         0:50.72 [3]         0:38.67 [3]         0:26.50 [5]         0:38.67         -2			Jason Taylor		Overall	800m	(0:19.72)	(0:12.03)	(0:12.14)	(0:12.33)	(0:11.94)	(0:12.10)	(0:12.56)		
9 11 ENTERPRISE FUSE 1 63.5 0:11.97 1:46.81 [9] 1:27.04 [3] 1:14.97 [4] 1:03.00 [3] 0:50.72 [3] 0:38.67 [3] 0:26.50 [5] 0:38.67 -2	8	5	LUCIFER THE CAT	10	62.5	0:11.82	1:46.01 [8]	1:25.64 [9]	1:13.35 [9]	1:01.33 [9]	0:49.04 [9]	0:37.12 [9]	0:25.30 [9]	0:37.12	+1
			Mark Du Plessis		Overall	600m	(0:20.37)	(0:12.29)	(0:12.02)	(0:12.29)	(0:11.92)	(0:11.82)	(0:12.31)		
Micheal Hellyer Overall 1200m (0:19.77) (0:12.07) (0:11.97) (0:12.28) (0:12.05) (0:12.17) (0:12.65)	9	11	ENTERPRISE FUSE	1	63.5	0:11.97	1:46.81 [9]	1:27.04 [3]	1:14.97 [4]	1:03.00 [3]	0:50.72 [3]	0:38.67 [3]	0:26.50 [5]	0:38.67	-2
			Micheal Hellyer		Overall	1200m	(0:19.77)	(0:12.07)	(0:11.97)	(0:12.28)	(0:12.05)	(0:12.17)	(0:12.65)		

Scratched: Diablo Bolt (#6), The Khan (#8), Isa Tinken (#9), A Bit Bazarre (#12), Viscount Sydney (#14)

Report Created: Thu 23 November 2023 18:12 GM (Note: Timing is based on position data)

[] Ranking at each section and finish .:-..- No data available at this section

No data available

NA





#### Race 2: CONTRACT CHEFS AUSTRALIA Maiden Handicap - 1690m



23 November 2023 - 13:10

Track Rating: Soft 6, Weather: Overcast, Rail Position: +6.0m Entire Course

 
 Section
 200m
 Last 600m

 Field Times
 0:11.98 (0:11.98)
 0:35.75

Rank	TAB	Horse/Jockey	Barrier	Top Speed [km/h]	Fastest Section		Margin			Distance Travelled [m]
1	2	MANNERHEIM	14	64.9	0:11.72	0:11.98 [1]	1:43.48		0:35.75	
		Ryan Maloney		Overall	400m	(0:11.98)				
2	1	UNITED FRONT	2	63.7	0:11.77	0:11.84 [3]	1.8L		0:35.44	+4
		James Orman		Overall	400m	(0:11.84)				
3	10	NASSAU COUNTY	12	64.2	0:11.75	0:12.02 [2]	2L		0:35.90	+6
		Taylor Marshall		Overall	1400m	(0:12.02)				
4	4	GLEN MASSEY	3	62.9	0:11.70	0:11.70 [4]	2.5L		0:35.28	+8
		Karl Zechner		Overall	200m	(0:11.70)				
5	7	THE GARF	9	62.9	0:11.83	0:12.27 [5]	7.8L		0:36.27	+2
		Justin Huxtable		Overall	600m	(0:12.27)				
6	13	DELORME	6	63.2	0:11.99	0:12.36 [6]	9.6L		0:36.63	+6
		Trudy Thornton		Overall	800m	(0:12.36)				
7	3	SLAVA IOLA MYIOLIO	8	64.1	0:11.94	0:13.09 [7]	13.9L		0:37.75	+3
		Jason Taylor		Overall	800m	(0:13.09)				
8	5	LUCIFER THE CAT	10	62.5	0:11.82	0:12.99 [9]	14.4L		0:37.12	+1
		Mark Du Plessis		Overall	600m	(0:12.99)				
9	11	ENTERPRISE FUSE	1	63.5	0:11.97	0:13.85 [8]	18.9L		0:38.67	-2
		Micheal Hellyer		Overall	1200m	(0:13.85)				

Scratched: Diablo Bolt (#6), The Khan (#8), Isa Tinken (#9), A Bit Bazarre (#12), Viscount Sydney (#14)

Report Created: Thu 23 November 2023 18:12 GM (Note: Timing is based on position data)

[] Ranking at each section and finish
---- No data available at this section

NA

No data available at this section No data available





#### Race 3: BLONDIES POWDER COATING Maiden Plate - 1200m



23 November 2023 - 13:45

Track Rating: Soft 5, Weather: Overcast, Rail Position: +6.0m Entire Course

Section Field		5				Overall 1:10.81 (0:13.66)	1000m 0:57.15 (0:10.83)	800m 0:46.32 (0:11.40)	600m 0:34.92 (0:11.59)	400m 0:23.33 (0:11.59)	200m 0:11.74 (0:11.74)		Last 600m 0:34.92	
Rank	TAE	B Horse/Jockey	Barrier	Top Speed [km/h]	Fastest Section							Margin		Distance Travelled [m]
1	8	WHAT A WEEKEND	7	69.1	0:10.96	1:10.81 [1]	0:56.96 [4]	0:46.00 [3]	0:34.64 [3]	0:23.14 [2]	0:11.72 [2]	1:10.81	0:34.64	
		Jake Bayliss		Overall	1000m	(0:13.85)	(0:10.96)	(0:11.36)	(0:11.50)	(0:11.42)	(0:11.72)			
2	7	SMART RECOGNITION	9	69.0	0:10.83	1:11.07 [2]	0:57.41 [1]	0:46.58 [1]	0:35.18 [1]	0:23.59 [1]	0:12.00 [1]	1.5L	0:35.18	+2
		Michael Rodd		Overall	1000m	(0:13.66)	(0:10.83)	(0:11.40)	(0:11.59)	(0:11.59)	(0:12.00)			
3	2	PRADO	1	65.8	0:11.16	1:11.31 [3]	0:56.72 [10]	0:45.51 [10]	0:34.03 [10]	0:22.87 [8]	0:11.57 [4]	2.8L	0:34.03	+4
		Justin Huxtable		600m	600m	(0:14.59)	(0:11.21)	(0:11.48)	(0:11.16)	(0:11.30)	(0:11.57)			
4	13	MISS ANACHEEVA	6	65.9	0:11.11	1:11.84 [4]	0:57.93 [5]	0:46.82 [5]	0:35.31 [5]	0:23.66 [5]	0:11.93 [5]	5.8L	0:35.31	+1
		Jaden Lloyd		Overall	1000m	(0:13.91)	(0:11.11)	(0:11.51)	(0:11.65)	(0:11.73)	(0:11.93)			
5	17	OH WHAT A GEM	5	64.9	0:11.20	1:11.93 [5]	0:57.84 [7]	0:46.64 [7]	0:35.11 [7]	0:23.54 [7]	0:11.80 [6]	6.2L	0:35.11	+1
		Sean Cormack		Overall	1000m	(0:14.09)	(0:11.20)	(0:11.53)	(0:11.57)	(0:11.74)	(0:11.80)			
6	10	GRANDCOEUR	8	68.9	0:10.99	1:11.94 [6]	0:58.15 [2]	0:47.16 [2]	0:35.77 [2]	0:24.24 [3]	0:12.42 [3]	6.3L	0:35.77	+4
		Luke Tarrant		1000m	1000m	(0:13.79)	(0:10.99)	(0:11.39)	(0:11.53)	(0:11.82)	(0:12.42)			
7	3	WITH RESPECT	19	65.9	0:11.20	1:12.07 [7]	0:58.11 [6]	0:46.91 [6]	0:35.31 [6]	0:23.72 [6]	0:11.92 [7]	6.8L	0:35.31	+3
		Dan McGillivray		Overall	1000m	(0:13.96)	(0:11.20)	(0:11.60)	(0:11.59)	(0:11.80)	(0:11.92)			
8	4	BOVIDAE	13	68.4	0:11.12	1:12.62 [8]	0:58.77 [3]	0:47.65 [4]	0:36.11 [4]	0:24.48 [4]	0:12.45 [8]	10.1L	0:36.11	+6
		Martin Harley		1000m	1000m	(0:13.85)	(0:11.12)	(0:11.54)	(0:11.63)	(0:12.03)	(0:12.45)			
9	15	SUKKARY	3	65.0	0:11.13	1:12.66 [9]	0:58.26 [9]	0:47.13 [9]	0:35.53 [9]	0:24.02 [9]	0:12.18 [9]	10.3L	0:35.53	+2
		Samantha Collett		1000m	1000m	(0:14.40)	(0:11.13)	(0:11.60)	(0:11.51)	(0:11.84)	(0:12.18)			
10	11	REEL GRACEFUL	2	66.9	0:11.08	1:12.91 [10]	0:58.51 [8]	0:47.43 [8]	0:35.83 [8]	0:24.27 [10]	0:12.28 [10]	11.8L	0:35.83	+5
		Jai Williams		Overall	1000m	(0:14.40)	(0:11.08)	(0:11.60)	(0:11.56)	(0:11.99)	(0:12.28)			

Scratched: Italian Award (#1), Kazotsky (#5), Mystic Mac (#6), Alabama Gold (#9), Flying D'amore (#12), Shot Out (#14), Nicconium (#16), La Bella Diva (#18), Marlee's Zander (#19), Aynat (#20)

Report Created: Thu 23 November 2023 18:12 GM (Note: Timing is based on position data)

[] Ranking at each section and finish No data available at this section

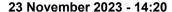
NA No data available SCN Saddle cloth number DNF Did not finish Did not track

DNT





#### Race 4: SAMMUT BULOW Class 4 Handicap - 1200m





Track Rating: Soft 5, Weather: Overcast, Rail Position: +6.0m Entire Course

Section Field						Overall 1:11.10 (0:13.79)	1000m 0:57.31 (0:11.31)	800m 0:46.00 (0:11.66)	600m 0:34.34 (0:11.60)	400m 0:22.74 (0:11.28)	200m 0:11.46 (0:11.46)		Last 600m 0:34.34	
Rank	TAB	Horse/Jockey	Barrier	Top Speed [km/h]	Fastest Section							Margin		Distance Travelled [m]
1	5	MEDIA SCANDAL	1	65.4	0:11.22	1:11.10 [1]	0:57.18 [3]	0:45.81 [3]	0:34.09 [3]	0:22.49 [4]	0:11.27 [3]	1:11.10	0:34.09	
		Jake Bayliss		1000m	400m	(0:13.92)	(0:11.37)	(0:11.72)	(0:11.60)	(0:11.22)	(0:11.27)			
2	4	JUST SUPER	3	67.1	0:11.28	1:11.28 [2]	0:57.49 [1]	0:46.18 [1]	0:34.52 [1]	0:22.92 [1]	0:11.64 [1]	1L	0:34.52	-2
		Cejay Graham		1000m	400m	(0:13.79)	(0:11.31)	(0:11.66)	(0:11.60)	(0:11.28)	(0:11.64)			
3	6	MOST DAZZLING	6	66.3	0:11.32	1:11.48 [3]	0:57.63 [2]	0:46.31 [2]	0:34.60 [2]	0:23.07 [2]	0:11.74 [2]	2L	0:34.60	+2
		Emily Lang		1000m	1000m	(0:13.85)	(0:11.32)	(0:11.71)	(0:11.53)	(0:11.33)	(0:11.74)			
4	2	KERMANTIC	8	68.3	0:11.34	1:11.57 [4]	0:57.43 [5]	0:46.09 [5]	0:34.31 [5]	0:22.76 [6]	0:11.38 [6]	2.5L	0:34.31	+1
		Robbie Dolan		Overall	1000m	(0:14.14)	(0:11.34)	(0:11.78)	(0:11.55)	(0:11.38)	(0:11.38)			
4	1	STAR GAMBLE	9	65.6	0:11.26	1:11.57 [4]	0:57.22 [6]	0:45.96 [6]	0:34.29 [6]	0:22.84 [5]	0:11.48 [5]	2.5L	0:34.29	+5
		James Orman		1000m	1000m	(0:14.35)	(0:11.26)	(0:11.67)	(0:11.45)	(0:11.36)	(0:11.48)			
6	9	ALMIGHTY RISING	7	65.7	0:11.21	1:11.64 [6]	0:57.53 [4]	0:46.32 [4]	0:34.58 [4]	0:23.11 [3]	0:11.62 [4]	2.8L	0:34.58	+4
		Michael Cahill		1000m	1000m	(0:14.11)	(0:11.21)	(0:11.74)	(0:11.47)	(0:11.49)	(0:11.62)			
7	10	DELAYED LAUNCH	5	64.8	0:11.35	1:12.31 [7]	0:57.93 [7]	0:46.57 [7]	0:34.84 [7]	0:23.49 [7]	0:11.91 [7]	6.6L	0:34.84	+0
		Melea Castle		1000m	600m	(0:14.38)	(0:11.36)	(0:11.73)	(0:11.35)	(0:11.58)	(0:11.91)			

Scratched: Stick To Your Guns (#3), Substitution (#7), Flying Annie (#8)

Report Created: Thu 23 November 2023 18:12 GM (Note: Timing is based on position data)

[] Ranking at each section and finish .:-..- No data available at this section

No data available

NA

SCN Saddle cloth number
DNF Did not finish

DNF Did not finishDNT Did not track





#### Race 5: TAB Class 2 Handicap - 1200m

23 November 2023 - 14:55



Track Rating: Good 4, Weather: Overcast, Rail Position: +6.0m Entire Course

Section Field		S				Overall 1:10.53 (0:13.66)	1000m 0:56.87 (0:10.60)	800m 0:46.27 (0:10.95)	600m 0:35.32 (0:11.39)	400m 0:23.93 (0:11.72)	200m 0:12.21 (0:12.21)		Last 600m 0:35.32	
Rank	TAE	B Horse/Jockey	Barrier	Top Speed [km/h]	Fastest Section							Margin		Distance Travelled [m]
1	1	PACIFIC ATLANTIC	1	68.2	0:10.90	1:10.53 [1]	0:56.72 [3]	0:45.82 [4]	0:34.68 [4]	0:23.35 [3]	0:11.81 [3]	1:10.53	0:34.68	
		James Orman		Overall	1000m	(0:13.81)	(0:10.90)	(0:11.14)	(0:11.33)	(0:11.54)	(0:11.81)			
2	2	FENTON	11	69.3	0:10.60	1:10.80 [2]	0:57.14 [1]	0:46.54 [1]	0:35.59 [1]	0:24.20 [1]	0:12.48 [1]	1.5L	0:35.59	-2
		Jag Guthmann-Chester		1000m	1000m	(0:13.66)	(0:10.60)	(0:10.95)	(0:11.39)	(0:11.72)	(0:12.48)			
3	3	REEANON	6	69.8	0:10.77	1:10.98 [3]	0:57.31 [2]	0:46.54 [2]	0:35.41 [2]	0:24.02 [2]	0:12.34 [2]	2.5L	0:35.41	-2
		Mark Du Plessis		1000m	1000m	(0:13.67)	(0:10.77)	(0:11.13)	(0:11.39)	(0:11.68)	(0:12.34)			
4	11	BULLET FORCE	10	66.2	0:11.11	1:11.43 [4]	0:57.51 [6]	0:46.40 [7]	0:35.23 [7]	0:23.92 [6]	0:12.23 [4]	5L	0:35.23	+5
		Damien Thornton		1000m	1000m	(0:13.92)	(0:11.11)	(0:11.17)	(0:11.31)	(0:11.69)	(0:12.23)			
5	5	FLOP TURN RIVER	9	68.1	0:10.85	1:11.67 [5]	0:57.45 [8]	0:46.60 [8]	0:35.41 [8]	0:23.94 [8]	0:12.26 [8]	6.3L	0:35.41	+1
		Les Tilley		1000m	1000m	(0:14.22)	(0:10.85)	(0:11.19)	(0:11.47)	(0:11.68)	(0:12.26)			
6	12	TERESHKOVA	3	68.5	0:10.80	1:11.87 [6]	0:58.06 [4]	0:47.26 [3]	0:36.07 [3]	0:24.56 [4]	0:12.63 [5]	7.3L	0:36.07	+2
		Micheal Hellyer		1000m	1000m	(0:13.81)	(0:10.80)	(0:11.19)	(0:11.51)	(0:11.93)	(0:12.63)			
7	10	THE POWER OF ONE	2	68.0	0:10.79	1:11.94 [7]	0:57.78 [7]	0:46.99 [6]	0:35.76 [6]	0:24.39 [7]	0:12.55 [7]	7.6L	0:35.76	-2
		Sean Cormack		1000m	1000m	(0:14.16)	(0:10.79)	(0:11.23)	(0:11.37)	(0:11.84)	(0:12.55)			
8	8	TRAITORS' GATE	4	68.0	0:11.01	1:12.56 [8]	0:58.72 [5]	0:47.71 [5]	0:36.53 [5]	0:25.10 [5]	0:13.19 [6]	11.1L	0:36.53	+5
		Justin Huxtable		Overall	1000m	(0:13.84)	(0:11.01)	(0:11.18)	(0:11.43)	(0:11.91)	(0:13.19)			

Scratched: Kernel Boom (#4), Mixed Spice (#6), Surcote (#7), Reign Of Power (#9)

Report Created: Thu 23 November 2023 18:12 GM (Note: Timing is based on position data)

[] Ranking at each section and finish

NA

No data available at this section No data available





#### Race 6: SIRROMET BENCHMARK 70 Handicap - 800m



23 November 2023 - 15:36

Track Rating: Good 4, Weather: Overcast, Rail Position: +6.0m Entire Course

Section Field		5				Overall 0:45.40 (0:13.07)	600m 0:32.33 (0:10.19)	400m 0:22.14 (0:10.82)	200m 0:11.32 (0:11.32)		Last 600m 0:32.33	
Rank	TAE	B Horse/Jockey	Barrier	Top Speed [km/h]	Fastest Section					Margin		Distance Travelled [m]
1	9	HOT OR NOT	6	71.7	0:10.28	0:45.40 [1]	0:32.02 [4]	0:21.74 [4]	0:11.15 [3]	0:45.40	0:32.02	
		Emily Lang		600m	600m	(0:13.38)	(0:10.28)	(0:10.59)	(0:11.15)			
2	11	DESTINY'S REPUBLIC	1	72.4	0:10.19	0:45.58 [2]	0:32.51 [1]	0:22.32 [1]	0:11.50 [1]	1L	0:32.51	+0
		Micheal Hellyer		600m	600m	(0:13.07)	(0:10.19)	(0:10.82)	(0:11.50)			
3	5	SENSATIONAL REWARD	15	70.9	0:10.41	0:45.64 [3]	0:32.24 [5]	0:21.83 [5]	0:11.14 [4]	1.3L	0:32.24	+1
		Justin Stanley		600m	600m	(0:13.40)	(0:10.41)	(0:10.69)	(0:11.14)			
4	4	POLYLITHIC	4	72.3	0:10.23	0:45.66 [4]	0:32.46 [2]	0:22.23 [2]	0:11.56 [2]	1.4L	0:32.46	+1
		James Orman		600m	600m	(0:13.20)	(0:10.23)	(0:10.67)	(0:11.56)			
5	8	PIANIST	11	72.4	0:10.39	0:45.73 [5]	0:31.95 [10]	0:21.56 [9]	0:10.99 [7]	1.7L	0:31.95	+1
		Martin Harley		600m	600m	(0:13.78)	(0:10.39)	(0:10.57)	(0:10.99)			
6	3	NEVER PAID	2	70.9	0:10.29	0:45.84 [6]	0:32.25 [6]	0:21.96 [6]	0:11.26 [5]	2.2L	0:32.25	-2
		Adin Thompson		600m	600m	(0:13.59)	(0:10.29)	(0:10.70)	(0:11.26)			
7	2	BARONESSA	14	71.1	0:10.31	0:46.14 [7]	0:32.42 [9]	0:22.11 [8]	0:11.36 [8]	4L	0:32.42	+3
		Stacey Callow		600m	600m	(0:13.72)	(0:10.31)	(0:10.75)	(0:11.36)			
8	12	PRINCE OF MARAKESH	7	70.3	0:10.33	0:46.34 [8]	0:32.70 [7]	0:22.37 [7]	0:11.50 [9]	5L	0:32.70	-3
		Rikki Jamieson		600m	600m	(0:13.64)	(0:10.33)	(0:10.87)	(0:11.50)			
9	13	ELKA ELEVEN	8	70.9	0:10.39	0:46.34 [9]	0:33.13 [3]	0:22.74 [3]	0:11.76 [6]	5.1L	0:33.13	+4
		Olivia Kendal		600m	600m	(0:13.21)	(0:10.39)	(0:10.98)	(0:11.76)			
10	1	STELLAR POWER	13	69.8	0:10.52	0:46.35 [10]	0:32.69 [8]	0:22.17 [10]	0:11.23 [10]	5.2L	0:32.69	+2
		Jasper Franklin		600m	600m	(0:13.66)	(0:10.52)	(0:10.94)	(0:11.23)			

Scratched: Copper Sunset (#6), Steel My Thunder (#10), Stormtrooper (#15)

Report Created: Thu 23 November 2023 18:12 GM (Note: Timing is based on position data)

[] Ranking at each section and finish .:-..- No data available at this section

NA No data available

SCN Saddle cloth number
DNF Did not finish

**DNF** Did not finish DNT Did not track



Page 7/16



#### Race 6: SIRROMET BENCHMARK 70 Handicap - 800m

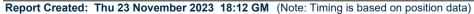


23 November 2023 - 15:36

Track Rating: Good 4, Weather: Overcast, Rail Position: +6.0m Entire Course

Section Field		s				Overall 0:45.40 (0:13.07)	600m 0:32.33 (0:10.19)	400m 0:22.14 (0:10.82)	200m 0:11.32 (0:11.32)		Last 600m 0:32.33	
Rank	TA	B Horse/Jockey	Barrier	Top Speed [km/h]	Fastest Section					Margin		Distance Travelled [m]
11	14	SHIPS AHOY	9	67.4	0:10.80	0:46.65 [11]	0:32.84 [11]	0:22.04 [11]	0:11.17 [12]	6.7L	0:32.84	+3
		Andrew Spinks		600m	600m	(0:13.81)	(0:10.80)	(0:10.87)	(0:11.17)			
12	7	SEQUESAY	12	70.0	0:10.43	0:46.74 [12]	0:32.42 [12]	0:21.99 [12]	0:11.27 [11]	7.2L	0:32.42	+3
		Michael Cahill		600m	600m	(0:14.32)	(0:10.43)	(0:10.72)	(0:11.27)			

Scratched: Copper Sunset (#6), Steel My Thunder (#10), Stormtrooper (#15)

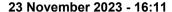




Page 8/16



#### Race 7: BARRIER REEF POOLS Class 1 Handicap - 1690m





Track Rating: Good 4, Weather: Overcast, Rail Position: +6.0m Entire Course

Section Field		5				Overall 1:44.37 (0:19.19)	1400m 1:25.18 (0:11.39)	1200m 1:13.79 (0:11.96)	1000m 1:01.83 (0:12.66)	800m 0:49.17 (0:12.54)	600m 0:36.63 (0:11.70)	400m 0:24.93 (0:12.20)	Last 600m 0:36.63	
Rank	TAB	B Horse/Jockey	Barrier	Top Speed [km/h]	Fastest Section									Distance Travelled [m]
1	8	WEST CORK	18	67.2	0:11.39	1:44.37 [1]	1:25.18 [1]	1:13.79 [1]	1:01.83 [1]	0:49.17 [1]	0:36.63 [1]	0:24.91 [2]	0:36.63	
		Nathan Evans		Overall	1400m	(0:19.19)	(0:11.39)	(0:11.96)	(0:12.66)	(0:12.54)	(0:11.72)	(0:12.19)		
2	4	TAMBOURINE MAN	6	63.6	0:11.68	1:44.47 [2]	1:24.73 [4]	1:13.05 [4]	1:01.00 [4]	0:48.53 [5]	0:36.31 [5]	0:24.62 [4]	0:36.31	+5
		Blake Spriggs		1400m	1400m	(0:19.74)	(0:11.68)	(0:12.05)	(0:12.47)	(0:12.22)	(0:11.69)	(0:12.07)		
3	15	DUCHESS BREE	5	63.1	0:11.69	1:44.65 [3]	1:24.15 [9]	1:12.43 [9]	1:00.53 [9]	0:48.25 [9]	0:36.06 [9]	0:24.37 [8]	0:36.06	+3
		Karl Zechner		1400m	600m	(0:20.50)	(0:11.72)	(0:11.90)	(0:12.28)	(0:12.19)	(0:11.69)	(0:11.88)		
4	7	MIGHTY JUDD	16	64.5	0:11.56	1:44.70 [4]	1:25.29 [2]	1:13.73 [2]	1:01.88 [2]	0:49.27 [2]	0:36.90 [3]	0:25.26 [1]	0:36.90	+2
		Justin Stanley		Overall	1400m	(0:19.41)	(0:11.56)	(0:11.85)	(0:12.61)	(0:12.37)	(0:11.64)	(0:12.20)		
5	9	TOOLATEMATE	9	63.0	0:11.68	1:44.71 [5]	1:24.40 [8]	1:12.72 [8]	1:00.80 [8]	0:48.67 [6]	0:36.92 [2]	0:25.18 [3]	0:36.92	+6
		Ben Thompson		1400m	1400m	(0:20.31)	(0:11.68)	(0:11.92)	(0:12.13)	(0:11.75)	(0:11.74)	(0:12.20)		
6	3	RUSSIAN MYSTIC	1	63.0	0:11.70	1:44.72 [6]	1:24.83 [5]	1:13.12 [5]	1:01.18 [5]	0:48.88 [4]	0:36.53 [6]	0:24.83 [5]	0:36.53	-1
		Jaden Lloyd		Overall	600m	(0:19.89)	(0:11.71)	(0:11.94)	(0:12.30)	(0:12.35)	(0:11.70)	(0:12.13)		
7	5	DUNZOOMING	17	65.6	0:11.39	1:45.07 [7]	1:25.33 [3]	1:13.94 [3]	1:01.94 [3]	0:49.42 [3]	0:36.97 [4]	0:24.92 [6]	0:36.97	+3
		Michael Cahill		Overall	1400m	(0:19.74)	(0:11.39)	(0:12.00)	(0:12.52)	(0:12.45)	(0:12.05)	(0:12.32)		
8	1	ENCOMPASS	7	63.0	0:11.72	1:45.23 [8]	1:24.50 [10]	1:12.77 [11]	1:00.87 [12]	0:48.58 [11]	0:36.52 [10]	0:24.80 [9]	0:36.52	+7
		Jake Bayliss		600m	600m	(0:20.73)	(0:11.73)	(0:11.90)	(0:12.29)	(0:12.06)	(0:11.72)	(0:12.04)		
9	16	CRYSTALLIZATION	4	63.6	0:11.66	1:45.44 [9]	1:25.38 [6]	1:13.72 [6]	1:01.76 [6]	0:49.31 [7]	0:37.05 [7]	0:25.19 [7]	0:37.05	+5
		Rikki Jamieson		Overall	1400m	(0:20.06)	(0:11.66)	(0:11.96)	(0:12.45)	(0:12.26)	(0:11.86)	(0:12.30)		
10	2	AMALGAMATION	3	63.3	0:11.56	1:46.20 [10]	1:25.46 [11]	1:13.90 [10]	1:01.93 [10]	0:49.62 [10]	0:37.39 [11]	0:25.33 [11]	0:37.39	+2
		Samantha Collett		1400m	1400m	(0:20.74)	(0:11.56)	(0:11.97)	(0:12.31)	(0:12.23)	(0:12.06)	(0:12.48)		

Scratched: Mana Combat (#6), Cluster's Rein (#10), Maple Door (#11), Archer's Game (#12), Scapini (#14), American Pioneer (#18)

DNT

Report Created: Thu 23 November 2023 18:12 GM (Note: Timing is based on position data)

[] Ranking at each section and finish No data available at this section

NA No data available





#### Race 7: BARRIER REEF POOLS Class 1 Handicap - 1690m




23 November 2023 - 16:11

Track Rating: Good 4, Weather: Overcast, Rail Position: +6.0m Entire Course

Section Field		s				Overall 1:44.37 (0:19.19)	1400m 1:25.18 (0:11.39)	1200m 1:13.79 (0:11.96)	1000m 1:01.83 (0:12.66)	800m 0:49.17 (0:12.54)	600m 0:36.63 (0:11.70)	400m 0:24.93 (0:12.20)	Last 600m 0:36.63	
Rank	TAE	3 Horse/Jockey	Barrier	Top Speed [km/h]	Fastest Section									Distance Travelled [m]
11	13	APACHE FLASH	2	64.7	0:11.67	1:46.29 [11]	1:26.06 [7]	1:14.39 [7]	1:02.41 [7]	0:50.15 [8]	0:37.83 [8]	0:25.78 [10]	0:37.83	+0
		Nozi Tomizawa		Overall	1400m	(0:20.23)	(0:11.67)	(0:11.98)	(0:12.26)	(0:12.32)	(0:12.05)	(0:12.65)		
12	17	JESTER STATEMENT	10	62.4	0:11.73	1:46.52 [12]	1:25.72 [12]	1:13.99 [12]	1:02.18 [11]	0:49.83 [12]	0:37.49 [12]	0:25.36 [12]	0:37.49	+4
		Girish Goomany		1200m	1400m	(0:20.80)	(0:11.73)	(0:11.81)	(0:12.35)	(0:12.34)	(0:12.13)	(0:12.48)		

Scratched: Mana Combat (#6), Cluster's Rein (#10), Maple Door (#11), Archer's Game (#12), Scapini (#14), American Pioneer (#18)





Page 10/16



#### Race 7: BARRIER REEF POOLS Class 1 Handicap - 1690m



23 November 2023 - 16:11

Track Rating: Good 4, Weather: Overcast, Rail Position: +6.0m Entire Course

Section Field		S				200m 0:12.73 (0:12.73)			Last 600m 0:36.63	
Rank	TAE	B Horse/Jockey	Barrier	Top Speed [km/h]	Fastest Section		Margin			Distance Travelled [m]
1	8	WEST CORK	18	67.2	0:11.39	0:12.72 [2]	1:44.37		0:36.63	
		Nathan Evans		Overall	1400m	(0:12.72)				
2	4	TAMBOURINE MAN	6	63.6	0:11.68	0:12.55 [4]	0.5L		0:36.31	+5
		Blake Spriggs		1400m	1400m	(0:12.55)				
3	15	DUCHESS BREE	5	63.1	0:11.69	0:12.49 [6]	1.5L		0:36.06	+3
		Karl Zechner		1400m	600m	(0:12.49)				
4	7	MIGHTY JUDD	16	64.5	0:11.56	0:13.06 [1]	1.7L		0:36.90	+2
		Justin Stanley		Overall	1400m	(0:13.06)				
5	9	TOOLATEMATE	9	63.0	0:11.68	0:12.98 [3]	1.8L		0:36.92	+6
		Ben Thompson		1400m	1400m	(0:12.98)				
6	3	RUSSIAN MYSTIC	1	63.0	0:11.70	0:12.70 [5]	1.9L		0:36.53	-1
		Jaden Lloyd		Overall	600m	(0:12.70)				
7	5	DUNZOOMING	17	65.6	0:11.39	0:12.60 [7]	3.9L		0:36.97	+3
		Michael Cahill		Overall	1400m	(0:12.60)				
8	1	ENCOMPASS	7	63.0	0:11.72	0:12.76 [8]	4.7L		0:36.52	+7
		Jake Bayliss		600m	600m	(0:12.76)				
9	16	CRYSTALLIZATION	4	63.6	0:11.66	0:12.89 [9]	6L		0:37.05	+5
		Rikki Jamieson		Overall	1400m	(0:12.89)				
10	2	AMALGAMATION	3	63.3	0:11.56	0:12.85 [11]	10.3L		0:37.39	+2
		Samantha Collett		1400m	1400m	(0:12.85)				

Scratched: Mana Combat (#6), Cluster's Rein (#10), Maple Door (#11), Archer's Game (#12), Scapini (#14), American Pioneer (#18)

Report Created: Thu 23 November 2023 18:12 GM (Note: Timing is based on position data)

[] Ranking at each section and finish

NA No data available at this section

SCN Saddle cloth number
DNF Did not finish
DNT Did not track



Page 11/16



#### Race 7: BARRIER REEF POOLS Class 1 Handicap - 1690m



23 November 2023 - 16:11

Track Rating: Good 4, Weather: Overcast, Rail Position: +6.0m Entire Course

Section Field		5				200m 0:12.73 (0:12.73)		Last 600m 0:36.63	
Rank	TAB	B Horse/Jockey	Barrier	Top Speed [km/h]	Fastest Section		Margin		Distance Travelled [m]
11	13	APACHE FLASH	2	64.7	0:11.67	0:13.13 [10]	10.8L	0:37.83	+0
		Nozi Tomizawa		Overall	1400m	(0:13.13)			
12	17	JESTER STATEMENT	10	62.4	0:11.73	0:12.88 [12]	12.1L	0:37.49	+4
		Girish Goomany		1200m	1400m	(0.12.88)			

Scratched: Mana Combat (#6), Cluster's Rein (#10), Maple Door (#11), Archer's Game (#12), Scapini (#14), American Pioneer (#18)

Report Created: Thu 23 November 2023 18:12 GM (Note: Timing is based on position data)

[] Ranking at each section and finish:---- No data available at this sectionNA No data available

SCN Saddle cloth number
DNF Did not finish
DNT Did not track



Page 12/16



#### Race 8: RAY WHITE IPSWICH BENCHMARK 62 Handicap - 1350m



23 November 2023 - 16:50

Track Rating: Good 4, Weather: Overcast, Rail Position: +6.0m Entire Course

	SPICY LEGEND Jag Guthmann-Chester DEELOSH	Barrier 10	Top Speed [km/h]	Fastest Section 0:11.21								D: 4
	Jag Guthmann-Chester	10		0.11.21								Distance Travelled [m]
J	-			0.11.21	1:21.33 [1]	1:10.12 [2]	0:58.67 [1]	0:46.86 [1]	0:35.03 [1]	0:23.57 [1]	0:35.03	
	DEELOSH		1200m	Overall	(0:11.21)	(0:11.45)	(0:11.81)	(0:11.83)	(0:11.46)	(0:11.52)		
2 10 [		1	65.0	0:11.47	1:21.49 [2]	1:10.01 [4]	0:58.54 [3]	0:46.76 [3]	0:34.93 [3]	0:23.44 [4]	0:34.93	+0
N	Michael Rodd		1200m	1200m	(0:11.48)	(0:11.47)	(0:11.78)	(0:11.83)	(0:11.49)	(0:11.53)		
3 9 S	STAR SEEKER	16	65.5	0:11.17	1:21.60 [3]	1:10.43 [1]	0:58.90 [2]	0:47.06 [2]	0:35.23 [2]	0:23.73 [2]	0:35.23	+6
J	Jai Williams		1200m	Overall	(0:11.17)	(0:11.53)	(0:11.84)	(0:11.83)	(0:11.50)	(0:11.64)		
4 11	NDENTED HEAD	11	64.5	0:11.45	1:21.68 [4]	1:09.99 [5]	0:58.40 [5]	0:46.62 [6]	0:34.87 [5]	0:23.42 [5]	0:34.87	+5
F	Ryan Wiggins		600m	600m	(0:11.69)	(0:11.59)	(0:11.78)	(0:11.75)	(0:11.45)	(0:11.55)		
5 2 J	JERONIMOS	8	65.4	0:11.25	1:21.79 [5]	1:09.45 [9]	0:57.92 [9]	0:46.13 [9]	0:34.31 [9]	0:22.96 [9]	0:34.30	+4
F	Robbie Dolan		1200m	400m	(0:12.34)	(0:11.53)	(0:11.79)	(0:11.82)	(0:11.35)	(0:11.25)		
6 1 S	SURIN BEACH	9	65.7	0:11.34	1:21.83 [6]	1:09.84 [7]	0:58.50 [6]	0:46.81 [5]	0:34.92 [6]	0:23.43 [6]	0:34.92	+7
J	Jasper Franklin		1200m	1200m	(0:11.99)	(0:11.34)	(0:11.69)	(0:11.89)	(0:11.49)	(0:11.60)		
7 13 P	PARIS AVENUE	5	64.6	0:11.35	1:21.91 [7]	1:10.52 [3]	0:58.91 [4]	0:47.12 [4]	0:35.35 [3]	0:24.00 [3]	0:35.35	+7
J	Justin Huxtable		400m	600m	(0:11.39)	(0:11.61)	(0:11.79)	(0:11.77)	(0:11.35)	(0:11.62)		
8 17 S	SIR PICCOLO	4	63.6	0:11.42	1:22.00 [8]	1:09.88 [8]	0:58.38 [8]	0:46.57 [8]	0:34.82 [8]	0:23.32 [8]	0:34.82	+3
С	Dan McGillivray		1200m	400m	(0:12.12)	(0:11.50)	(0:11.81)	(0:11.75)	(0:11.50)	(0:11.42)		
9 7 J	JAC THE GREAT	6	64.5	0:11.26	1:22.01 [9]	1:10.11 [6]	0:58.58 [7]	0:46.76 [7]	0:34.91 [7]	0:23.49 [7]	0:34.92	+9
N	Micheal Hellyer		600m	400m	(0:11.90)	(0:11.53)	(0:11.82)	(0:11.85)	(0:11.42)	(0:11.26)		

Scratched: Redente Choice (#3), Texas Storm (#4), Crazy Brave (#5), Jubai Pride (#6), Sizzling Gal (#8), Reign Of Power (#12), Pretty Little Lass (#15), The Golden Soul (#16), Mickey's Pride (#18)

Report Created: Thu 23 November 2023 18:12 GM (Note: Timing is based on position data)

[] Ranking at each section and finish

NA

No data available at this section No data available





#### Race 8: RAY WHITE IPSWICH BENCHMARK 62 Handicap - 1350m



23 November 2023 - 16:50

Track Rating: Good 4, Weather: Overcast, Rail Position: +6.0m Entire Course

 
 Section
 200m
 Last 600m

 Field Times
 0:12.05 (0:12.05)
 0:35.03

						(0.12.03)			
Rank	TAB	Horse/Jockey	Barrier	Top Speed [km/h]	Fastest Section		Margin		Distance Travelled [m]
1	14	SPICY LEGEND	10	64.4	0:11.21	0:12.05 [1]	1:21.33	0:35.03	
		Jag Guthmann-Chester		1200m	Overall	(0:12.05)			
2	10	DEELOSH	1	65.0	0:11.47	0:11.91 [4]	0.8L	0:34.93	+0
		Michael Rodd		1200m	1200m	(0:11.91)			
3	9	STAR SEEKER	16	65.5	0:11.17	0:12.09 [2]	1.3L	0:35.23	+6
		Jai Williams		1200m	Overall	(0:12.09)			
4	11	INDENTED HEAD	11	64.5	0:11.45	0:11.87 [5]	1.7L	0:34.87	+5
		Ryan Wiggins		600m	600m	(0:11.87)			
5	2	JERONIMOS	8	65.4	0:11.25	0:11.70 [8]	2.2L	0:34.30	+4
		Robbie Dolan		1200m	400m	(0:11.70)			
6	1	SURIN BEACH	9	65.7	0:11.34	0:11.83 [7]	2.4L	0:34.92	+7
		Jasper Franklin		1200m	1200m	(0:11.83)			
7	13	PARIS AVENUE	5	64.6	0:11.35	0:12.38 [3]	2.8L	0:35.35	+7
		Justin Huxtable		400m	600m	(0:12.38)			
8	17	SIR PICCOLO	4	63.6	0:11.42	0:11.90 [9]	3.3L	0:34.82	+3
		Dan McGillivray		1200m	400m	(0:11.90)			
9	7	JAC THE GREAT	6	64.5	0:11.26	0:12.24 [6]	3.4L	0:34.92	+9
		Micheal Hellyer		600m	400m	(0:12.24)			

Scratched: Redente Choice (#3), Texas Storm (#4), Crazy Brave (#5), Jubai Pride (#6), Sizzling Gal (#8), Reign Of Power (#12), Pretty Little Lass (#15), The Golden Soul (#16), Mickey's Pride (#18)

Report Created: Thu 23 November 2023 18:12 GM (Note: Timing is based on position data)

[] Ranking at each section and finish

NA

No data available at this section No data available





#### Race 9: GREAT NORTHERN RATINGS BAND 0 - 58 Handicap - 1350m



23 November 2023 - 17:30

Track Rating: Good 4, Weather: Overcast, Rail Position: +6.0m Entire Course

Section Field		5				Overall 1:21.62 (0:11.25)	1200m 1:10.37 (0:11.08)	1000m 0:59.29 (0:11.59)	800m 0:47.70 (0:11.67)	600m 0:36.03 (0:11.94)	400m 0:24.09 (0:12.09)	Last 600m 0:36.03	
Rank	TAB	Horse/Jockey	Barrier	Top Speed [km/h]	Fastest Section								Distance Travelled [m]
1	13	CHAYSE 'N' ADAM	1	65.3	0:11.16	1:21.62 [1]	1:10.16 [4]	0:59.00 [3]	0:47.47 [3]	0:35.76 [3]	0:23.98 [3]	0:35.76	
		Sean Cormack		1200m	1200m	(0:11.46)	(0:11.16)	(0:11.53)	(0:11.71)	(0:11.78)	(0:12.07)		
2	10	ARCHER'S GAME	4	65.5	0:11.14	1:21.75 [2]	1:10.41 [2]	0:59.27 [2]	0:47.76 [2]	0:36.03 [2]	0:24.22 [1]	0:36.03	+5
		Emily Lang		1200m	1200m	(0:11.34)	(0:11.14)	(0:11.51)	(0:11.73)	(0:11.81)	(0:12.09)		
3	8	CRAZY EYED FRED	13	65.8	0:11.18	1:21.85 [3]	1:10.16 [8]	0:58.98 [8]	0:47.45 [7]	0:35.74 [6]	0:23.99 [6]	0:35.74	+3
		Micheal Hellyer		1200m	1200m	(0:11.69)	(0:11.18)	(0:11.53)	(0:11.71)	(0:11.75)	(0:12.02)		
4	16	PARISIAN LADY	2	64.9	0:11.18	1:21.93 [4]	1:10.42 [6]	0:59.24 [6]	0:47.70 [5]	0:35.94 [4]	0:24.12 [5]	0:35.94	+5
		Justin Stanley		1200m	1200m	(0:11.51)	(0:11.18)	(0:11.54)	(0:11.76)	(0:11.82)	(0:11.97)		
5	3	THE GOLDEN SOUL	5	67.0	0:11.02	1:21.97 [5]	1:10.37 [7]	0:59.35 [5]	0:47.76 [4]	0:35.97 [5]	0:24.20 [4]	0:35.97	+7
		Jai Williams		1200m	1200m	(0:11.60)	(0:11.02)	(0:11.59)	(0:11.79)	(0:11.77)	(0:11.95)		
6	9	MICKEY'S PRIDE	14	65.8	0:11.16	1:22.07 [6]	1:10.15 [9]	0:58.99 [9]	0:47.51 [9]	0:35.79 [9]	0:24.05 [9]	0:35.79	+5
		Ryan Maloney		1200m	1200m	(0:11.92)	(0:11.16)	(0:11.48)	(0:11.72)	(0:11.74)	(0:11.90)		
7	19	CANNON HILL	15	65.6	0:11.16	1:22.21 [7]	1:10.10 [10]	0:58.94 [10]	0:47.43 [10]	0:35.78 [10]	0:24.08 [10]	0:35.78	+1
		Samantha Collett		1200m	1200m	(0:12.11)	(0:11.16)	(0:11.51)	(0:11.65)	(0:11.70)	(0:11.99)		
8	18	STRIKE THE NIGHT	8	66.7	0:11.13	1:22.26 [8]	1:10.77 [5]	0:59.64 [3]	0:47.91 [6]	0:36.04 [7]	0:24.26 [7]	0:36.04	+10
		Tiffani Brooker		1200m	1200m	(0:11.49)	(0:11.13)	(0:11.73)	(0:11.87)	(0:11.78)	(0:11.98)		
9	11	TOP BABE	10	65.3	0:11.27	1:22.32 [9]	1:10.90 [3]	0:59.63 [7]	0:47.87 [8]	0:36.09 [8]	0:24.31 [8]	0:36.09	+10
		Olivia Kendal		1200m	1200m	(0:11.42)	(0:11.27)	(0:11.76)	(0:11.78)	(0:11.78)	(0:11.93)		
10	4	CHANCE WITH WOLVES	19	67.1	0:11.08	1:22.93 [10]	1:11.68 [1]	1:00.60 [1]	0:49.01 [1]	0:37.34 [1]	0:25.37 [2]	0:37.34	+2
		Adin Thompson		1200m	1200m	(0:11.25)	(0:11.08)	(0:11.59)	(0:11.67)	(0:11.97)	(0:12.28)		

Scratched: Golly Hutt (#1), Roadhouse (#2), Singer Sargent (#5), Badgers Nuts (#6), Boomi's Buddy (#7), Scapini (#12), Pharma Boom (#14), Never Dance (#15), True Patriot (#17), Midnight Boom (#20), Tere

Report Created: Thu 23 November 2023 18:12 GM (Note: Timing is based on position data)

[] Ranking at each section and finish .:-..- No data available at this section

NA No data available

SCN Saddle cloth number
DNF Did not finish

DNT Did not track





#### Race 9: GREAT NORTHERN RATINGS BAND 0 - 58 Handicap - 1350m



23 November 2023 - 17:30

Track Rating: Good 4, Weather: Overcast, Rail Position: +6.0m Entire Course

 
 Section
 200m
 Last 600m

 Field Times
 0:12.00 (0:12.00)
 0:36.03

						(0112100)			
Rank	TAB	Horse/Jockey	Barrier	Top Speed [km/h]	Fastest Section		Margin		Distance Travelled [m]
1	13	CHAYSE 'N' ADAM	1	65.3	0:11.16	0:11.91 [2]	1:21.62	0:35.76	
		Sean Cormack		1200m	1200m	(0:11.91)			
2 10	10	ARCHER'S GAME	4	65.5	0:11.14	0:12.13 [1]	0.5L	0:36.03	+5
		Emily Lang		1200m	1200m	(0:12.13)			
3	8	CRAZY EYED FRED	13	65.8	0:11.18	0:11.97 [6]	1L	0:35.74	+3
		Micheal Hellyer		1200m	1200m	(0:11.97)			
4	16	PARISIAN LADY	2	64.9	0:11.18	0:12.15 [4]	1.4L	0:35.94	+5
		Justin Stanley		1200m	1200m	(0:12.15)			
5	3	THE GOLDEN SOUL	5	67.0	0:11.02	0:12.25 [3]	1.6L	0:35.97	+7
		Jai Williams		1200m	1200m	(0:12.25)			
6	9	MICKEY'S PRIDE	14	65.8	0:11.16	0:12.15 [7]	2.1L	0:35.79	+5
		Ryan Maloney		1200m	1200m	(0:12.15)			
7	19	CANNON HILL	15	65.6	0:11.16	0:12.09 [10]	2.9L	0:35.78	+1
		Samantha Collett		1200m	1200m	(0:12.09)			
8	18	STRIKE THE NIGHT	8	66.7	0:11.13	0:12.28 [9]	3.1L	0:36.04	+10
		Tiffani Brooker		1200m	1200m	(0:12.28)			
9	11	TOP BABE	10	65.3	0:11.27	0:12.38 [8]	3.4L	0:36.09	+10
		Olivia Kendal		1200m	1200m	(0:12.38)			
10	4	CHANCE WITH WOLVES	19	67.1	0:11.08	0:13.09 [5]	6.9L	0:37.34	+2
		Adin Thompson		1200m	1200m	(0:13.09)			

Scratched: Golly Hutt (#1), Roadhouse (#2), Singer Sargent (#5), Badgers Nuts (#6), Boomi's Buddy (#7), Scapini (#12), Pharma Boom (#14), Never Dance (#15), True Patriot (#17), Midnight Boom (#20), Tere

Report Created: Thu 23 November 2023 18:12 GM (Note: Timing is based on position data)

[] Ranking at each section and finish .:-..- No data available at this section

NA No data available

