

Race 1: WIMMERS PREMIUM SOFT DRINKS BENCHMARK 65 Handicap - 1800m



26 December 2023 - 13:18

Track Rating: Soft 7, Weather: Overcast, Rail Position: +3m

| Section Field | | s | | | | Overall 1:51.29 (0:13.57) | 1600m 1:37.72 (0:11.53) | 1400m 1:26.19 (0:11.75) | 1200m 1:14.44 (0:12.45) | 1000m 1:01.99 (0:12.86) | 800m 0:49.13 (0:12.72) | 600m 0:36.41 (0:12.24) | Last 600m 0:36.41 | |
|---------------|-----|------------------|---------|---------------------|--------------------|---------------------------------|-------------------------------|-------------------------------|-------------------------------|-------------------------------|------------------------------|------------------------------|----------------------|---------------------------|
| Rank | TAE | B Horse/Jockey | Barrier | Top Speed [km/h] | Fastest Section | | | | | | | | | Distance Travelled [m] |
| 1 | 7 | DIANA'S AFFAIR | 4 | 64.2 | 0:11.54 | 1:51.29 [1] | 1:37.32 [4] | 1:25.58 [4] | 1:13.90 [4] | 1:01.64 [5] | 0:48.76 [5] | 0:36.24 [4] | 0:36.24 | |
| | | Ben Thompson | | 1600m | 400m | (0:13.97) | (0:11.74) | (0:11.68) | (0:12.26) | (0:12.88) | (0:12.52) | (0:12.31) | | |
| 2 | 5 | ARTS OBJECT | 7 | 63.8 | 0:11.63 | 1:51.52 [2] | 1:37.88 [2] | 1:26.23 [3] | 1:14.60 [2] | 1:02.19 [2] | 0:49.27 [2] | 0:36.64 [1] | 0:36.64 | -1 |
| | | Angela Jones | | 1400m | 1400m | (0:13.64) | (0:11.65) | (0:11.63) | (0:12.41) | (0:12.92) | (0:12.63) | (0:12.24) | | |
| 3 | 2 | RAGING POLE | 8 | 63.1 | 0:11.63 | 1:51.76 [3] | 1:37.72 [5] | 1:25.66 [6] | 1:14.03 [6] | 1:01.94 [6] | 0:49.08 [6] | 0:36.29 [7] | 0:36.29 | +1 |
| | | Emily Lang | | 1400m | 1400m | (0:14.04) | (0:12.06) | (0:11.63) | (0:12.09) | (0:12.86) | (0:12.79) | (0:12.10) | | |
| 4 | 9 | WILLNOTQUIT | 5 | 64.3 | 0:11.45 | 1:52.10 [4] | 1:37.80 [8] | 1:25.87 [7] | 1:14.13 [7] | 1:02.08 [7] | 0:49.31 [7] | 0:36.64 [6] | 0:36.64 | +0 |
| | | Robbie Dolan | | 400m | 400m | (0:14.30) | (0:11.93) | (0:11.74) | (0:12.05) | (0:12.77) | (0:12.67) | (0:12.53) | | |
| 5 | 3 | SPILL THE SECRET | 9 | 66.1 | 0:11.53 | 1:52.28 [5] | 1:38.71 [1] | 1:27.18 [1] | 1:15.43 [1] | 1:02.98 [1] | 0:50.12 [1] | 0:37.34 [2] | 0:37.34 | +0 |
| | | Jasper Franklin | | 1600m | 1600m | (0:13.57) | (0:11.53) | (0:11.75) | (0:12.45) | (0:12.86) | (0:12.78) | (0:12.36) | | |
| 6 | 8 | HARMONY REIGNS | 10 | 63.5 | 0:11.71 | 1:52.35 [6] | 1:38.14 [7] | 1:25.97 [8] | 1:14.11 [8] | 1:01.98 [8] | 0:49.23 [8] | 0:36.69 [8] | 0:36.69 | +6 |
| | | Jaden Lloyd | | 600m | 400m | (0:14.21) | (0:12.17) | (0:11.86) | (0:12.13) | (0:12.75) | (0:12.54) | (0:12.21) | | |
| 7 | 10 | SEERESS | 1 | 63.6 | 0:11.63 | 1:53.05 [7] | 1:38.94 [6] | 1:27.20 [5] | 1:15.57 [5] | 1:03.40 [4] | 0:50.65 [4] | 0:37.92 [5] | 0:37.92 | -1 |
| | | Tiffani Brooker | | 1600m | 1400m | (0:14.11) | (0:11.74) | (0:11.63) | (0:12.17) | (0:12.75) | (0:12.73) | (0:12.43) | | |
| 8 | 1 | GENTLE PRINCE | 3 | 63.7 | 0:11.58 | 1:55.34 [8] | 1:41.67 [3] | 1:30.09 [2] | 1:18.32 [3] | 1:05.90 [3] | 0:53.00 [3] | 0:40.31 [3] | 0:40.31 | -5 |
| | | Jai Williams | | 1600m | 1600m | (0:13.67) | (0:11.58) | (0:11.77) | (0:12.42) | (0:12.90) | (0:12.69) | (0:12.41) | | |

Report Created: Tue 26 December 2023 18:09 GMT (Note: Timing is based on position data)

[] Ranking at each section and finish
:---- No data available at this section

NA

No data available at this section No data available





Race 1: WIMMERS PREMIUM SOFT DRINKS BENCHMARK 65 Handicap -1800m



26 December 2023 - 13:18

Track Rating: Soft 7, Weather: Overcast, Rail Position: +3m

| Sectio Field | | S | | | | 400m 0:24.17 (0:11.78) | 200m 0:12.39 (0:12.39) | | | Last 600m 0:36.41 | |
|-----------------|-----|------------------|---------|---------------------|--------------------|------------------------------|------------------------------|---------|--|----------------------|---------------------------|
| Rank | TAB | B Horse/Jockey | Barrier | Top Speed [km/h] | Fastest Section | | | Margin | | | Distance Travelled [m] |
| 1 | 7 | DIANA'S AFFAIR | 4 | 64.2 | 0:11.54 | 0:23.93 [3] | 0:12.39 [1] | 1:51.29 | | 0:36.24 | |
| | | Ben Thompson | | 1600m | 400m | (0:11.54) | (0:12.39) | | | | |
| 2 | 5 | ARTS OBJECT | 7 | 63.8 | 0:11.63 | 0:24.40 [1] | 0:12.59 [2] | 1.3L | | 0:36.64 | -1 |
| | | Angela Jones | | 1400m | 1400m | (0:11.81) | (0:12.59) | | | | |
| 3 | 2 | RAGING POLE | 8 | 63.1 | 0:11.63 | 0:24.19 [6] | 0:12.55 [3] | 2.6L | | 0:36.29 | +1 |
| | | Emily Lang | | 1400m | 1400m | (0:11.64) | (0:12.55) | | | | |
| 4 | 9 | WILLNOTQUIT | 5 | 64.3 | 0:11.45 | 0:24.11 [8] | 0:12.66 [6] | 4.4L | | 0:36.64 | +0 |
| | | Robbie Dolan | | 400m | 400m | (0:11.45) | (0:12.66) | | | | |
| 5 | 3 | SPILL THE SECRET | 9 | 66.1 | 0:11.53 | 0:24.98 [2] | 0:12.94 [4] | 5.4L | | 0:37.34 | +0 |
| | | Jasper Franklin | | 1600m | 1600m | (0:12.04) | (0:12.94) | | | | |
| 6 | 8 | HARMONY REIGNS | 10 | 63.5 | 0:11.71 | 0:24.48 [7] | 0:12.77 [7] | 5.7L | | 0:36.69 | +6 |
| | | Jaden Lloyd | | 600m | 400m | (0:11.71) | (0:12.77) | | | | |
| 7 | 10 | SEERESS | 1 | 63.6 | 0:11.63 | 0:25.49 [5] | 0:13.68 [5] | 9.7L | | 0:37.92 | -1 |
| | | Tiffani Brooker | | 1600m | 1400m | (0:11.81) | (0:13.68) | | | | |
| 8 | 1 | GENTLE PRINCE | 3 | 63.7 | 0:11.58 | 0:27.90 [4] | 0:15.39 [8] | 23L | | 0:40.31 | -5 |
| | | Jai Williams | | 1600m | 1600m | (0:12.51) | (0:15.39) | | | | |

Report Created: Tue 26 December 2023 18:09 GMT (Note: Timing is based on position data)

[] Ranking at each section and finish No data available at this section





Race 2: HIGGINS COATINGS Class 4 Handicap - 1400m



26 December 2023 - 13:55

Track Rating: Soft 7, Weather: Overcast, Rail Position: +3m

| Section Field | | 5 | | | | Overall 1:24.20 (0:13.98) | 1200m 1:10.22 (0:11.11) | 1000m 0:59.11 (0:11.27) | 800m 0:47.84 (0:11.92) | 600m 0:35.92 (0:12.24) | 400m 0:23.68 (0:11.32) | Last 600m 0:35.92 | |
|---------------|-----|-----------------|---------|---------------------|--------------------|---------------------------------|-------------------------------|-------------------------------|------------------------------|------------------------------|------------------------------|----------------------|---------------------------|
| Rank | TAB | 3 Horse/Jockey | Barrier | Top Speed [km/h] | Fastest Section | | | | | | | | Distance Travelled [m] |
| 1 | 1 | HOLLYWOOD NORTH | 2 | 66.1 | 0:11.21 | 1:24.20 [1] | 1:10.13 [3] | 0:58.91 [2] | 0:47.37 [2] | 0:35.33 [2] | 0:23.57 [2] | 0:35.33 | |
| | | Jasper Franklin | | 400m | 400m | (0:14.07) | (0:11.22) | (0:11.54) | (0:12.04) | (0:11.76) | (0:11.21) | | |
| 2 | 7 | CRAZY BRAVE | 1 | 65.2 | 0:11.36 | 1:24.83 [2] | 1:10.85 [1] | 0:59.41 [4] | 0:47.72 [3] | 0:35.78 [3] | 0:24.02 [3] | 0:35.78 | +2 |
| | | Damien Thornton | | 400m | 400m | (0:13.98) | (0:11.44) | (0:11.69) | (0:11.94) | (0:11.76) | (0:11.36) | | |
| 3 | 3 | HE KNOWS | 7 | 65.5 | 0:11.39 | 1:24.85 [3] | 1:10.57 [6] | 0:59.16 [5] | 0:47.42 [5] | 0:35.51 [5] | 0:23.63 [5] | 0:35.51 | +3 |
| | | Angela Jones | | 600m | 400m | (0:14.28) | (0:11.41) | (0:11.74) | (0:11.91) | (0:11.88) | (0:11.39) | | |
| 4 | 10 | BRAVE ENOUGH | 9 | 68.4 | 0:10.83 | 1:25.10 [4] | 1:10.84 [5] | 1:00.01 [1] | 0:48.74 [1] | 0:36.82 [1] | 0:24.58 [1] | 0:36.82 | +0 |
| | | Tiffani Brooker | | 1200m | 1200m | (0:14.26) | (0:10.83) | (0:11.27) | (0:11.92) | (0:12.24) | (0:11.77) | | |
| 5 | 2 | MASTER MARKO | 3 | 65.3 | 0:11.42 | 1:25.45 [5] | 1:11.30 [4] | 0:59.71 [6] | 0:47.94 [6] | 0:36.08 [6] | 0:24.15 [6] | 0:36.08 | +4 |
| | | Jaden Lloyd | | 400m | 400m | (0:14.15) | (0:11.59) | (0:11.77) | (0:11.86) | (0:11.93) | (0:11.42) | | |
| 6 | 8 | HOOKS | 6 | 65.4 | 0:11.38 | 1:26.03 [6] | 1:11.46 [7] | 1:00.08 [7] | 0:48.27 [7] | 0:36.40 [7] | 0:24.54 [7] | 0:36.40 | +8 |
| | | Todd Banks | | 600m | 1200m | (0:14.57) | (0:11.38) | (0:11.81) | (0:11.87) | (0:11.86) | (0:11.51) | | |
| 7 | 5 | FLYING ROTHE | 10 | 64.8 | 0:11.40 | 1:26.12 [7] | 1:12.11 [2] | 1:00.71 [3] | 0:48.98 [4] | 0:37.02 [4] | 0:24.93 [4] | 0:37.02 | +7 |
| | | Robbie Dolan | _ | 1200m | 1200m | (0:14.01) | (0:11.40) | (0:11.73) | (0:11.96) | (0:12.09) | (0:11.85) | | |

Scratched: Summer In Siam (#4), Majestics Request (#6), Charlie's Case (#9)

Report Created: Tue 26 December 2023 18:09 GMT (Note: Timing is based on position data)

[] Ranking at each section and finish .:-..- No data available at this section

า





Race 2: HIGGINS COATINGS Class 4 Handicap - 1400m

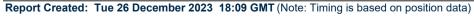


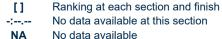
26 December 2023 - 13:55

Track Rating: Soft 7, Weather: Overcast, Rail Position: +3m

| Section Field | | ; | | | | 200m 0:12.36 (0:12.36) | | | Last 600m 0:35.92 | |
|---------------|-----|-----------------|---------|---------------------|--------------------|------------------------------|---------|--|----------------------|---------------------------|
| Rank | TAB | Horse/Jockey | Barrier | Top Speed [km/h] | Fastest Section | | Margin | | | Distance Travelled [m] |
| 1 | 1 | HOLLYWOOD NORTH | 2 | 66.1 | 0:11.21 | 0:12.36 [1] | 1:24.20 | | 0:35.33 | |
| | | Jasper Franklin | | 400m | 400m | (0:12.36) | | | | |
| 2 | 7 | CRAZY BRAVE | 1 | 65.2 | 0:11.36 | 0:12.66 [2] | 3.5L | | 0:35.78 | +2 |
| | | Damien Thornton | | 400m | 400m | (0:12.66) | | | | |
| 3 | 3 | HE KNOWS | 7 | 65.5 | 0:11.39 | 0:12.24 [4] | 3.6L | | 0:35.51 | +3 |
| | | Angela Jones | | 600m | 400m | (0:12.24) | | | | |
| 4 | 10 | BRAVE ENOUGH | 9 | 68.4 | 0:10.83 | 0:12.81 [3] | 4.9L | | 0:36.82 | +0 |
| | | Tiffani Brooker | | 1200m | 1200m | (0:12.81) | | | | |
| 5 | 2 | MASTER MARKO | 3 | 65.3 | 0:11.42 | 0:12.73 [5] | 6.9L | | 0:36.08 | +4 |
| | | Jaden Lloyd | | 400m | 400m | (0:12.73) | | | | |
| 6 | 8 | HOOKS | 6 | 65.4 | 0:11.38 | 0:13.03 [6] | 10.2L | | 0:36.40 | +8 |
| | | Todd Banks | | 600m | 1200m | (0:13.03) | | | | |
| 7 | 5 | FLYING ROTHE | 10 | 64.8 | 0:11.40 | 0:13.08 [7] | 10.6L | | 0:37.02 | +7 |
| | | Robbie Dolan | | 1200m | 1200m | (0:13.08) | | | | |

Scratched: Summer In Siam (#4), Majestics Request (#6), Charlie's Case (#9)









Race 3: PROTECTORAL Maiden Plate - 1000m





Track Rating: Soft 7, Weather: Overcast, Rail Position: +3m

| Section Field | | | | | | Overall 0:59.29 (0:12.61) | 800m 0:46.68 (0:10.86) | 600m 0:35.82 (0:11.79) | 400m 0:24.03 (0:11.56) | 200m 0:12.47 (0:12.47) | | Last 600m 0:35.82 | |
|---------------|-----|--------------------|---------|---------------------|--------------------|---------------------------------|------------------------------|------------------------------|------------------------------|------------------------------|---------|----------------------|---------------------------|
| Rank | TAB | Horse/Jockey | Barrier | Top Speed [km/h] | Fastest Section | | | | | | Margin | | Distance Travelled [m] |
| 1 | 6 | YIDABAH | 6 | 71.0 | 0:10.78 | 0:59.29 [1] | 0:46.57 [2] | 0:35.79 [2] | 0:24.01 [2] | 0:12.47 [1] | 0:59.29 | 0:35.79 | |
| | | Damien Thornton | | 800m | 800m | (0:12.72) | (0:10.78) | (0:11.78) | (0:11.54) | (0:12.47) | | | |
| 2 | 10 | BOITUMELO | 13 | 71.3 | 0:10.86 | 0:59.46 [2] | 0:46.85 [1] | 0:35.99 [1] | 0:24.20 [1] | 0:12.61 [2] | 0.8L | 0:35.99 | +4 |
| | | Rhiannon Payne | | Overall | 800m | (0:12.61) | (0:10.86) | (0:11.79) | (0:11.59) | (0:12.61) | | | |
| 3 | 8 | ATLANTIC LACE | 15 | 69.5 | 0:10.85 | 0:59.48 [3] | 0:46.09 [8] | 0:35.24 [7] | 0:23.75 [5] | 0:12.49 [3] | 0.9L | 0:35.24 | +8 |
| | | Luke Tarrant | | 800m | 800m | (0:13.39) | (0:10.85) | (0:11.49) | (0:11.26) | (0:12.49) | | | |
| 4 | 11 | DARE I SAY | 4 | 69.2 | 0:11.01 | 0:59.67 [4] | 0:46.67 [5] | 0:35.66 [5] | 0:23.87 [6] | 0:12.24 [6] | 1.9L | 0:35.66 | -4 |
| | | Angela Jones | | 800m | 800m | (0:13.00) | (0:11.01) | (0:11.79) | (0:11.63) | (0:12.24) | | | |
| 5 | 7 | ZEPHALONG | 5 | 69.3 | 0:10.91 | 0:59.77 [5] | 0:46.88 [4] | 0:35.97 [4] | 0:24.10 [4] | 0:12.46 [5] | 2.4L | 0:35.97 | +2 |
| | | Tiffani Brooker | | Overall | 800m | (0:12.89) | (0:10.91) | (0:11.87) | (0:11.64) | (0:12.46) | | | |
| 6 | 1 | DAULAT MACHTIGKUDA | 3 | 68.7 | 0:11.00 | 1:00.05 [6] | 0:46.91 [6] | 0:35.91 [6] | 0:24.08 [7] | 0:12.30 [7] | 3.9L | 0:35.91 | +2 |
| | | Emily Lang | | 800m | 800m | (0:13.14) | (0:11.00) | (0:11.83) | (0:11.78) | (0:12.30) | | | |
| 7 | 12 | INSPIRED SHADOWS | 1 | 69.1 | 0:10.97 | 1:00.06 [7] | 0:46.69 [7] | 0:35.72 [8] | 0:23.67 [8] | 0:12.21 [8] | 4L | 0:35.72 | +0 |
| | | Nathan Thomas | | 800m | 800m | (0:13.37) | (0:10.97) | (0:12.05) | (0:11.46) | (0:12.21) | | | |
| 8 | 9 | BE CAREFUL | 10 | 70.8 | 0:10.80 | 1:00.17 [8] | 0:47.38 [3] | 0:36.58 [3] | 0:24.80 [3] | 0:13.12 [4] | 4.5L | 0:36.58 | +2 |
| | | Samantha Collett | | 800m | 800m | (0:12.79) | (0:10.80) | (0:11.78) | (0:11.68) | (0:13.12) | | | |

Scratched: Takeru (#5), Lovezeladys (#2), Romeus (#4), Winlike Emma (#15), Pauli (#3), Succulent (#13), Terrona (#14)

Report Created: Tue 26 December 2023 18:09 GMT (Note: Timing is based on position data)

[] Ranking at each section and finish
:---- No data available at this section

NA

No data available at this section No data available





Race 4: TAB OPEN Handicap - 1000m

26 December 2023 - 15:12

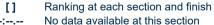


Track Rating: Soft 7, Weather: Overcast, Rail Position: +3m

| Sectio Field 1 | | | | | | Overall 0:57.87 (0:12.51) | 800m 0:45.36 (0:10.73) | 600m 0:34.63 (0:11.26) | 400m 0:23.37 (0:11.26) | 200m 0:12.11 (0:12.11) | | Last 600m 0:34.63 | |
|-------------------|-----|------------------|---------|---------------------|--------------------|---------------------------------|------------------------------|------------------------------|------------------------------|------------------------------|---------|----------------------|---------------------------|
| Rank | TAB | Horse/Jockey | Barrier | Top Speed [km/h] | Fastest Section | | | | | | Margin | | Distance Travelled [m] |
| 1 | 8 | RELIABLE RUBY | 3 | 70.5 | 0:10.67 | 0:57.87 [1] | 0:44.83 [7] | 0:34.16 [7] | 0:22.80 [7] | 0:12.05 [2] | 0:57.87 | 0:34.16 | |
| | | Damien Thornton | | 800m | 800m | (0:13.04) | (0:10.67) | (0:11.36) | (0:10.75) | (0:12.05) | | | |
| 2 | 5 | KAVAK | 7 | 70.0 | 0:10.86 | 0:58.08 [2] | 0:45.42 [3] | 0:34.56 [6] | 0:23.33 [5] | 0:12.05 [6] | 1L | 0:34.56 | -1 |
| | | Luke Tarrant | | 600m | 800m | (0:12.66) | (0:10.86) | (0:11.23) | (0:11.28) | (0:12.05) | | | |
| 3 | 2 | WINSIDE | 2 | 70.0 | 0:10.61 | 0:58.42 [3] | 0:45.79 [2] | 0:35.18 [1] | 0:23.88 [3] | 0:12.57 [3] | 3L | 0:35.18 | -3 |
| | | Emily Lang | | 800m | 800m | (0:12.63) | (0:10.61) | (0:11.30) | (0:11.31) | (0:12.57) | | | |
| 4 | 1 | LA AMIGO | 5 | 70.3 | 0:10.74 | 0:58.52 [4] | 0:46.01 [1] | 0:35.27 [2] | 0:24.00 [2] | 0:12.76 [1] | 3.4L | 0:35.27 | +3 |
| | | Anthony Allen | | 800m | 800m | (0:12.51) | (0:10.74) | (0:11.27) | (0:11.24) | (0:12.76) | | | |
| 5 | 9 | SHOCK AND AWE | 10 | 71.3 | 0:10.73 | 0:58.52 [5] | 0:45.81 [5] | 0:35.08 [5] | 0:23.79 [4] | 0:12.63 [4] | 3.5L | 0:35.08 | +1 |
| | | Robbie Dolan | | 800m | 800m | (0:12.71) | (0:10.73) | (0:11.29) | (0:11.16) | (0:12.63) | | | |
| 6 | 10 | STELLAR POWER | 1 | 69.4 | 0:10.65 | 0:59.11 [6] | 0:46.44 [4] | 0:35.79 [3] | 0:24.29 [6] | 0:12.76 [7] | 6.8L | 0:35.79 | -4 |
| | | Samantha Collett | | 800m | 800m | (0:12.67) | (0:10.65) | (0:11.50) | (0:11.53) | (0:12.76) | | | |
| 7 | 6 | GOGOL | 4 | 72.2 | 0:10.61 | 0:59.21 [7] | 0:46.46 [6] | 0:35.85 [4] | 0:24.71 [1] | 0:13.25 [5] | 7.3L | 0:35.85 | -1 |
| | | Jai Williams | | 800m | 800m | (0:12.75) | (0:10.61) | (0:11.14) | (0:11.46) | (0:13.25) | | | |

Scratched: Rejoiced (#3), Fetch (#7), Perseids (#4)





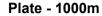
No data available

NA





Race 5: BUTLER MCDERMOTT LAWYERS QTIS Three-Year-Old Maiden



26 December 2023 - 15:52



Track Rating: Soft 7, Weather: Overcast, Rail Position: +3m

| Section Field | | | | | | Overall 0:58.31 (0:12.68) | 800m 0:45.63 (0:10.58) | 600m 0:35.05 (0:11.35) | 400m 0:23.70 (0:11.34) | 200m 0:12.36 (0:12.36) | | Last 600m 0:35.05 | |
|---------------|-----|-----------------|---------|---------------------|--------------------|---------------------------------|------------------------------|------------------------------|------------------------------|------------------------------|---------|----------------------|---------------------------|
| Rank | TAB | Horse/Jockey | Barrier | Top Speed [km/h] | Fastest Section | | | | | | Margin | | Distance Travelled [m] |
| 1 | 1 | ESJAY | 1 | 71.6 | 0:10.47 | 0:58.31 [1] | 0:45.52 [4] | 0:35.05 [1] | 0:23.70 [1] | 0:12.36 [1] | 0:58.31 | 0:35.05 | |
| | | Jai Williams | | Overall | 800m | (0:12.79) | (0:10.47) | (0:11.35) | (0:11.34) | (0:12.36) | | | |
| 2 | 13 | RICH MINX | 20 | 70.9 | 0:10.58 | 0:58.32 [2] | 0:45.32 [7] | 0:34.74 [4] | 0:23.44 [3] | 0:12.17 [2] | 0.1L | 0:34.74 | +4 |
| | | Emily Lang | | 800m | 800m | (0:13.00) | (0:10.58) | (0:11.30) | (0:11.27) | (0:12.17) | | | |
| 3 | 10 | DASHING HOPE | 14 | 69.7 | 0:11.01 | 0:58.39 [3] | 0:45.63 [2] | 0:34.62 [6] | 0:23.18 [6] | 0:12.15 [3] | 0.4L | 0:34.62 | +8 |
| | | Bailey Wheeler | | 800m | 800m | (0:12.76) | (0:11.01) | (0:11.44) | (0:11.03) | (0:12.15) | | | |
| 4 | 2 | MEAT PIE ARTIE | 11 | 69.3 | 0:10.90 | 0:58.59 [4] | 0:45.23 [12] | 0:34.33 [12] | 0:23.01 [12] | 0:11.93 [8] | 1.4L | 0:34.33 | +5 |
| | | Robbie Dolan | | 800m | 800m | (0:13.36) | (0:10.90) | (0:11.32) | (0:11.08) | (0:11.93) | | | |
| 5 | 22 | DIVINE GEM | 15 | 69.9 | 0:10.92 | 0:58.76 [5] | 0:45.83 [6] | 0:34.91 [7] | 0:23.37 [8] | 0:12.21 [7] | 2.2L | 0:34.91 | +9 |
| | | Nathan Thomas | | 800m | 800m | (0:12.93) | (0:10.92) | (0:11.54) | (0:11.16) | (0:12.21) | | | |
| 6 | 18 | INTEGRITY LANE | 5 | 69.5 | 0:10.82 | 0:58.76 [6] | 0:45.87 [5] | 0:35.05 [5] | 0:23.66 [5] | 0:12.36 [6] | 2.3L | 0:35.05 | +1 |
| | | Damien Thornton | | 800m | 800m | (0:12.89) | (0:10.82) | (0:11.39) | (0:11.30) | (0:12.36) | | | |
| 7 | 5 | NOMIKAI | 13 | 71.6 | 0:10.84 | 0:58.81 [7] | 0:46.13 [1] | 0:35.29 [3] | 0:23.73 [4] | 0:12.53 [4] | 2.5L | 0:35.29 | +4 |
| | | Cejay Graham | | Overall | 800m | (0:12.68) | (0:10.84) | (0:11.56) | (0:11.20) | (0:12.53) | | | |
| 8 | 19 | BALLETTO | 2 | 71.2 | 0:10.63 | 0:59.15 [8] | 0:46.39 [3] | 0:35.76 [2] | 0:24.27 [2] | 0:12.87 [5] | 4.3L | 0:35.76 | +2 |
| | | Angela Jones | | 800m | 800m | (0:12.76) | (0:10.63) | (0:11.49) | (0:11.40) | (0:12.87) | | | |
| 9 | 15 | TOUCHOFCLASS | 22 | 70.6 | 0:10.97 | 0:59.44 [9] | 0:46.39 [8] | 0:35.42 [10] | 0:23.92 [10] | 0:12.64 [10] | 5.8L | 0:35.42 | +10 |
| | | Luke Tarrant | | 800m | 800m | (0:13.05) | (0:10.97) | (0:11.50) | (0:11.28) | (0:12.64) | | | |
| 10 | 7 | RUBOS | 16 | 69.7 | 0:10.91 | 0:59.73 [10] | 0:46.23 [14] | 0:35.32 [13] | 0:23.82 [13] | 0:12.42 [12] | 7.3L | 0:35.32 | +8 |
| | | Sean Cormack | | 800m | 800m | (0:13.50) | (0:10.91) | (0:11.50) | (0:11.40) | (0:12.42) | | | |

Scratched: Beau's Girl (#8), Daisy's Pride (#9), The Author (#14), Up The Country (#16), Like Smoke (#17), Lady Roth (#21), Mr Dollar (#4), Laydownlily (#12), Kelanoa (#11)

Report Created: Tue 26 December 2023 18:09 GMT (Note: Timing is based on position data)

[] Ranking at each section and finish .:-..- No data available at this section

NA No data available

SCN Saddle cloth number
DNF Did not finish
DNT Did not track

data processed by TRIPLESDATA



Race 5: BUTLER MCDERMOTT LAWYERS QTIS Three-Year-Old Maiden Plate - 1000m



26 December 2023 - 15:52

Track Rating: Soft 7, Weather: Overcast, Rail Position: +3m

| Section Field | | | | | | Overall 0:58.31 (0:12.68) | 800m 0:45.63 (0:10.58) | 600m 0:35.05 (0:11.35) | 400m 0:23.70 (0:11.34) | 200m 0:12.36 (0:12.36) | | Last 600m 0:35.05 | |
|------------------|-----|------------------|---------|---------------------|--------------------|---------------------------------|------------------------------|------------------------------|------------------------------|------------------------------|--------|----------------------|---------------------------|
| Rank | TAB | Horse/Jockey | Barrier | Top Speed [km/h] | Fastest Section | | | | | | Margin | | Distance Travelled [m] |
| 11 | 3 | MIDNIGHT MADNESS | 7 | 68.8 | 0:10.81 | 1:00.15 [11] | 0:47.03 [9] | 0:36.22 [9] | 0:24.87 [7] | 0:13.37 [9] | 9.6L | 0:36.22 | +2 |
| | | Craig Robertson | | Overall | 800m | (0:13.12) | (0:10.81) | (0:11.35) | (0:11.50) | (0:13.37) | | | |
| 12 | 6 | PARCHEMIN | 8 | 71.0 | 0:10.62 | 1:00.42 [12] | 0:47.01 [13] | 0:36.39 [11] | 0:24.85 [11] | 0:13.17 [11] | 11.1L | 0:36.39 | +3 |
| | | Anthony Allen | | 800m | 800m | (0:13.41) | (0:10.62) | (0:11.54) | (0:11.68) | (0:13.17) | | | |
| 13 | 23 | TWILIGHT STEPS | 3 | 70.2 | 0:10.73 | 1:01.07 [13] | 0:47.89 [10] | 0:37.16 [8] | 0:25.59 [9] | 0:13.62 [13] | 14.9L | 0:37.16 | -2 |
| | | Samantha Collett | | 800m | 800m | (0:13.18) | (0:10.73) | (0:11.57) | (0:11.97) | (0:13.62) | | | |
| 14 | 20 | FAY'S FLYIN' | 10 | 69.5 | 0:11.17 | 1:01.08 [14] | 0:47.77 [11] | 0:36.60 [14] | 0:24.65 [14] | 0:12.94 [14] | 15L | 0:36.60 | +6 |
| | | Melea Castle | | Overall | 800m | (0:13.31) | (0:11.17) | (0:11.95) | (0:11.71) | (0:12.94) | | | |

Scratched: Beau's Girl (#8), Daisy's Pride (#9), The Author (#14), Up The Country (#16), Like Smoke (#17), Lady Roth (#21), Mr Dollar (#4), Laydownlily (#12), Kelanoa (#11)

Report Created: Tue 26 December 2023 18:09 GMT (Note: Timing is based on position data)

[] Ranking at each section and finish .:-..- No data available at this section

No data available

NA





Race 6: MARTIN COLLINS AUSTRALIA Fillies and Mares BENCHMARK 60 Handicap - 1200m

26 December 2023 - 16:32



Track Rating: Soft 7, Weather: Overcast, Rail Position: +3m

| Section Field | | 5 | | | | Overall 1:12.24 (0:12.82) | 1000m 0:59.42 (0:11.00) | 800m 0:48.42 (0:11.70) | 600m 0:36.72 (0:12.01) | 400m 0:24.71 (0:11.95) | 200m 0:12.76 (0:12.76) | | Last 600m 0:36.72 | |
|---------------|-----|-------------------|---------|---------------------|--------------------|---------------------------------|-------------------------------|------------------------------|------------------------------|------------------------------|------------------------------|---------|----------------------|---------------------------|
| Rank | TAB | Horse/Jockey | Barrier | Top Speed [km/h] | Fastest Section | | | | | | | Margin | | Distance Travelled [m] |
| 1 | 1 | PIECE OF TURF | 6 | 67.1 | 0:11.04 | 1:12.24 [1] | 0:58.69 [7] | 0:47.65 [7] | 0:35.91 [8] | 0:24.02 [7] | 0:12.56 [3] | 1:12.24 | 0:35.91 | |
| | | Jai Williams | | 1000m | 1000m | (0:13.55) | (0:11.04) | (0:11.74) | (0:11.89) | (0:11.46) | (0:12.56) | | | |
| 2 | 3 | KWIK AZ HELL | 11 | 68.1 | 0:11.08 | 1:12.41 [2] | 0:59.59 [1] | 0:48.51 [2] | 0:36.76 [2] | 0:24.78 [2] | 0:12.84 [2] | 1L | 0:36.76 | +4 |
| | | Luke Tarrant | | 1000m | 1000m | (0:12.82) | (0:11.08) | (0:11.75) | (0:11.98) | (0:11.94) | (0:12.84) | | | |
| 3 | 4 | NEGATION | 12 | 67.4 | 0:11.25 | 1:12.42 [3] | 0:58.75 [8] | 0:47.50 [9] | 0:35.87 [9] | 0:24.01 [9] | 0:12.32 [9] | 1.1L | 0:35.87 | +4 |
| | | Jasper Franklin | | 1000m | 1000m | (0:13.67) | (0:11.25) | (0:11.63) | (0:11.86) | (0:11.69) | (0:12.32) | | | |
| 4 | 5 | DEEP CLEAN | 14 | 68.0 | 0:10.91 | 1:12.51 [4] | 0:58.74 [9] | 0:47.83 [8] | 0:36.32 [6] | 0:24.34 [6] | 0:12.68 [6] | 1.5L | 0:36.32 | +5 |
| | | Ben Thompson | | 1000m | 1000m | (0:13.77) | (0:10.91) | (0:11.51) | (0:11.98) | (0:11.66) | (0:12.68) | | | |
| 5 | 8 | GERRYMANDER | 5 | 69.6 | 0:10.83 | 1:12.64 [5] | 0:59.65 [2] | 0:48.82 [1] | 0:37.12 [1] | 0:25.11 [1] | 0:13.16 [1] | 2.3L | 0:37.12 | -1 |
| | | Samantha Collett | | 1000m | 1000m | (0:12.99) | (0:10.83) | (0:11.70) | (0:12.01) | (0:11.95) | (0:13.16) | | | |
| 6 | 10 | THAT'S ALL GOOD | 4 | 66.2 | 0:11.26 | 1:12.91 [6] | 0:59.11 [10] | 0:47.85 [10] | 0:36.21 [10] | 0:24.45 [10] | 0:12.80 [10] | 3.8L | 0:36.21 | +0 |
| | | Jaden Lloyd | | 1000m | 1000m | (0:13.80) | (0:11.26) | (0:11.64) | (0:11.76) | (0:11.65) | (0:12.80) | | | |
| 7 | 6 | ROMANOVA | 1 | 66.1 | 0:11.16 | 1:12.96 [7] | 0:59.69 [5] | 0:48.53 [5] | 0:36.85 [5] | 0:24.92 [5] | 0:13.18 [4] | 4L | 0:36.85 | +3 |
| | | Robbie Dolan | | 1000m | 1000m | (0:13.27) | (0:11.16) | (0:11.68) | (0:11.93) | (0:11.74) | (0:13.18) | | | |
| 8 | 9 | QUEEN'S SECRET | 2 | 67.1 | 0:11.29 | 1:13.20 [8] | 0:59.93 [6] | 0:48.64 [6] | 0:36.87 [7] | 0:24.96 [8] | 0:13.18 [8] | 5.3L | 0:36.87 | +3 |
| | | Bailey Wheeler | | 1000m | 1000m | (0:13.27) | (0:11.29) | (0:11.77) | (0:11.91) | (0:11.78) | (0:13.18) | | | |
| 9 | 15 | FLAMIN' READY | 13 | 68.8 | 0:10.91 | 1:13.42 [9] | 1:00.18 [4] | 0:49.27 [4] | 0:37.53 [4] | 0:25.43 [4] | 0:13.49 [7] | 6.6L | 0:37.53 | +6 |
| | | Minonette Kennedy | | 1000m | 1000m | (0:13.24) | (0:10.91) | (0:11.74) | (0:12.10) | (0:11.94) | (0:13.49) | | | |
| 10 | 11 | BEST SONG | 3 | 67.2 | 0:11.03 | 1:13.49 [10] | 1:00.45 [3] | 0:49.42 [3] | 0:37.66 [3] | 0:25.70 [3] | 0:13.67 [5] | 6.9L | 0:37.66 | +1 |
| | | Tiffani Brooker | | Overall | 1000m | (0:13.04) | (0:11.03) | (0:11.76) | (0:11.96) | (0:12.03) | (0:13.67) | | | |

Scratched: Seiryu (#13), Jungle Shadows (#14), Fortuneer (#7), Barbary Royale (#2), Whistle Hoff (#16)

Report Created: Tue 26 December 2023 18:09 GMT (Note: Timing is based on position data)

[] Ranking at each section and finish .:-..- No data available at this section

NA No data available





Race 6: MARTIN COLLINS AUSTRALIA Fillies and Mares BENCHMARK 60 Handicap - 1200m

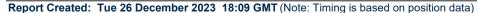
SCT SUNSHINE COAST TURF CLUB

26 December 2023 - 16:32

Track Rating: Soft 7, Weather: Overcast, Rail Position: +3m

| Section Field Times | | | | Overall 1:12.24 (0:12.82) | 1000m 0:59.42 (0:11.00) | 800m 0:48.42 (0:11.70) | 600m 0:36.72 (0:12.01) | 400m 0:24.71 (0:11.95) | 200m 0:12.76 (0:12.76) | | Last 600m 0:36.72 | |
|------------------------|---------|---------------------|--------------------|---------------------------------|-------------------------------|------------------------------|------------------------------|------------------------------|------------------------------|--------|----------------------|---------------------------|
| Rank TAB Horse/Jockey | Barrier | Top Speed [km/h] | Fastest Section | | | | | | | Margin | | Distance Travelled [m] |
| 11 12 LAWBREAKER | 15 | 65.6 | 0:11.20 | 1:13.50 [11] | 0:59.46 [11] | 0:48.26 [11] | 0:36.58 [11] | 0:24.64 [11] | 0:12.82 [11] | 7L | 0:36.58 | +0 |
| Anthony Allen | | 1000m | 1000m | (0:14.04) | (0:11.20) | (0:11.68) | (0:11.94) | (0:11.82) | (0:12.82) | | | |

Scratched: Seiryu (#13), Jungle Shadows (#14), Fortuneer (#7), Barbary Royale (#2), Whistle Hoff (#16)





Page 10/15



Race 7: BARRIER REEF POOLS Colts, Geldings and Entires BENCHMARK 60 Handicap - 1200m

26 December 2023 - 17:10



Track Rating: Soft 7, Weather: Overcast, Rail Position: +3m

| Sectio Field 1 | | 3 | | | | Overall 1:11.89 (0:12.79) | 1000m 0:59.10 (0:11.11) | 800m 0:47.99 (0:11.91) | 600m 0:36.08 (0:11.67) | 400m 0:24.41 (0:11.83) | 200m 0:12.58 (0:12.58) | | Last 600m 0:36.08 | |
|-------------------|-----|------------------|---------|---------------------|--------------------|---------------------------------|-------------------------------|------------------------------|------------------------------|------------------------------|------------------------------|---------|----------------------|---------------------------|
| Rank | TAB | Horse/Jockey | Barrier | Top Speed [km/h] | Fastest Section | | | | | | | Margin | | Distance Travelled [m] |
| 1 | 9 | BAD EDUCATION | 7 | 66.6 | 0:11.18 | 1:11.89 [1] | 0:58.78 [5] | 0:47.60 [5] | 0:35.70 [5] | 0:24.06 [3] | 0:12.57 [2] | 1:11.89 | 0:35.70 | |
| | | Jasper Franklin | | 1000m | 1000m | (0:13.11) | (0:11.18) | (0:11.90) | (0:11.64) | (0:11.49) | (0:12.57) | | | |
| 2 | 15 | SUKICHE | 3 | 66.5 | 0:11.29 | 1:12.28 [2] | 0:59.02 [6] | 0:47.73 [7] | 0:35.83 [6] | 0:23.93 [6] | 0:12.49 [5] | 2.3L | 0:35.83 | -3 |
| | | Samantha Collett | | 1000m | 1000m | (0:13.26) | (0:11.29) | (0:11.90) | (0:11.90) | (0:11.44) | (0:12.49) | | | |
| 3 | 1 | ADONISEA | 1 | 68.1 | 0:11.13 | 1:12.51 [3] | 0:59.72 [1] | 0:48.59 [2] | 0:36.70 [1] | 0:25.03 [1] | 0:13.20 [1] | 3.6L | 0:36.70 | -6 |
| | | Jai Williams | | Overall | 1000m | (0:12.79) | (0:11.13) | (0:11.89) | (0:11.67) | (0:11.83) | (0:13.20) | | | |
| 4 | 3 | APPLECROSS | 2 | 65.3 | 0:11.37 | 1:12.67 [4] | 0:59.80 [3] | 0:48.43 [4] | 0:36.58 [4] | 0:24.75 [4] | 0:13.00 [3] | 4.4L | 0:36.58 | -2 |
| | | Emily Lang | | 1000m | 1000m | (0:12.87) | (0:11.37) | (0:11.85) | (0:11.83) | (0:11.75) | (0:13.00) | | | |
| 5 | 4 | POET'S DAY | 4 | 68.6 | 0:11.07 | 1:12.93 [5] | 1:00.10 [2] | 0:49.03 [1] | 0:37.11 [2] | 0:25.11 [2] | 0:13.19 [4] | 5.9L | 0:37.11 | +2 |
| | | Craig Robertson | | 1000m | 1000m | (0:12.83) | (0:11.07) | (0:11.92) | (0:12.00) | (0:11.92) | (0:13.19) | | | |
| 6 | 14 | CASH ARTIST | 5 | 66.5 | 0:11.32 | 1:13.02 [6] | 0:59.65 [7] | 0:48.33 [8] | 0:36.22 [8] | 0:24.43 [7] | 0:12.80 [6] | 6.3L | 0:36.22 | +0 |
| | | Tiffani Brooker | | Overall | 1000m | (0:13.37) | (0:11.32) | (0:12.11) | (0:11.79) | (0:11.63) | (0:12.80) | | | |
| 7 | 11 | ТНЕТОУВОУ | 8 | 67.7 | 0:11.15 | 1:14.31 [7] | 1:00.94 [8] | 0:49.79 [6] | 0:37.80 [7] | 0:25.59 [8] | 0:13.42 [8] | 13.8L | 0:37.80 | +3 |
| | | Sean Cormack | | 1000m | 1000m | (0:13.37) | (0:11.15) | (0:11.99) | (0:12.21) | (0:12.17) | (0:13.42) | | | |
| 8 | 6 | TA CHANSON | 6 | 67.4 | 0:11.20 | 1:14.41 [8] | 1:01.42 [4] | 0:50.22 [3] | 0:38.34 [3] | 0:26.27 [5] | 0:13.87 [7] | 14.3L | 0:38.34 | +1 |
| | | Melea Castle | | Overall | 1000m | (0:12.99) | (0:11.20) | (0:11.88) | (0:12.07) | (0:12.40) | (0:13.87) | | | |

Scratched: Spirit Of Giving (#12), Dealing's Done (#8), Secret Statement (#10), Mr Brose (#2), Tersane (#7), Tecoma Street (#13), Addriel (#5)

Report Created: Tue 26 December 2023 18:09 GMT (Note: Timing is based on position data)

[] Ranking at each section and finish .:-..- No data available at this section

No data available

NA





Race 8: CALOUNDRA RSL BENCHMARK 62 Handicap - 1600m



26 December 2023 - 17:43

Track Rating: Soft 7, Weather: Overcast, Rail Position: +3m

| Section Field | | 5 | | | | Overall 1:37.25 (0:12.71) | 1400m 1:24.54 (0:11.09) | 1200m 1:13.45 (0:11.40) | 1000m 1:02.05 (0:12.32) | 800m 0:49.73 (0:12.67) | 600m 0:37.06 (0:12.30) | 400m 0:24.76 (0:12.00) | Last 600m 0:37.06 | |
|---------------|-----|--------------------|---------|---------------------|--------------------|---------------------------------|-------------------------------|-------------------------------|-------------------------------|------------------------------|------------------------------|------------------------------|----------------------|---------------------------|
| Rank | TAB | B Horse/Jockey | Barrier | Top Speed [km/h] | Fastest Section | | | | | | | | | Distance Travelled [m] |
| 1 | 14 | WICKED'N' LOVIN'IT | 5 | 66.9 | 0:11.07 | 1:37.25 [1] | 1:24.04 [7] | 1:12.97 [7] | 1:01.52 [7] | 0:49.22 [6] | 0:36.72 [5] | 0:24.39 [3] | 0:36.72 | |
| | | Samantha Collett | | 1400m | 1400m | (0:13.21) | (0:11.07) | (0:11.45) | (0:12.30) | (0:12.50) | (0:12.33) | (0:11.90) | | |
| 2 | 4 | BETTER YET | 6 | 66.8 | 0:11.03 | 1:37.26 [2] | 1:24.25 [5] | 1:13.22 [4] | 1:01.73 [3] | 0:49.45 [3] | 0:36.79 [3] | 0:24.55 [2] | 0:36.79 | -1 |
| | | Ben Thompson | | 1400m | 1400m | (0:13.01) | (0:11.03) | (0:11.49) | (0:12.28) | (0:12.66) | (0:12.24) | (0:11.78) | | |
| 3 | 3 | WEST CORK | 10 | 68.0 | 0:11.09 | 1:37.47 [3] | 1:24.76 [1] | 1:13.67 [1] | 1:02.24 [2] | 0:49.88 [2] | 0:37.28 [1] | 0:24.98 [1] | 0:37.28 | +1 |
| | | Nathan Evans | | 1400m | 1400m | (0:12.71) | (0:11.09) | (0:11.43) | (0:12.36) | (0:12.60) | (0:12.30) | (0:12.05) | | |
| 4 | 13 | PRETTY LITTLE LASS | 11 | 66.9 | 0:11.13 | 1:38.21 [4] | 1:24.99 [8] | 1:13.86 [8] | 1:02.28 [8] | 0:49.79 [8] | 0:37.25 [8] | 0:24.96 [6] | 0:37.25 | +3 |
| | | Sean Cormack | | 1400m | 1400m | (0:13.22) | (0:11.13) | (0:11.58) | (0:12.49) | (0:12.54) | (0:12.29) | (0:12.01) | | |
| 5 | 11 | SET ABLAZE | 3 | 66.7 | 0:11.14 | 1:38.27 [5] | 1:24.33 [11] | 1:13.19 [11] | 1:01.80 [11] | 0:49.48 [11] | 0:37.08 [9] | 0:24.79 [10] | 0:37.08 | -3 |
| | | Nathan Thomas | | 1400m | 1400m | (0:13.94) | (0:11.14) | (0:11.39) | (0:12.32) | (0:12.40) | (0:12.29) | (0:12.15) | | |
| 6 | 1 | MAUI | 4 | 65.6 | 0:11.30 | 1:38.28 [6] | 1:24.94 [9] | 1:13.64 [10] | 1:02.16 [10] | 0:49.69 [10] | 0:37.02 [11] | 0:24.64 [11] | 0:37.02 | +8 |
| | | Emily Lang | | 1400m | 1400m | (0:13.34) | (0:11.30) | (0:11.48) | (0:12.47) | (0:12.67) | (0:12.38) | (0:11.95) | | |
| 7 | 12 | KABOOM | 8 | 67.1 | 0:11.12 | 1:39.02 [7] | 1:26.06 [3] | 1:14.94 [6] | 1:03.47 [4] | 0:51.07 [4] | 0:38.49 [4] | 0:25.96 [5] | 0:38.49 | +4 |
| | | Jasper Franklin | | 1400m | 1400m | (0:12.96) | (0:11.12) | (0:11.47) | (0:12.40) | (0:12.58) | (0:12.53) | (0:12.43) | | |
| 8 | 5 | CYGNET RIVER | 7 | 67.3 | 0:11.03 | 1:39.33 [8] | 1:26.32 [6] | 1:15.29 [5] | 1:03.67 [5] | 0:51.32 [5] | 0:38.58 [6] | 0:25.98 [7] | 0:38.58 | +5 |
| | | Bailey Wheeler | | Overall | 1400m | (0:13.01) | (0:11.03) | (0:11.62) | (0:12.35) | (0:12.74) | (0:12.60) | (0:12.60) | | |
| 9 | 16 | HELL OF A PRINCE | 15 | 68.3 | 0:10.84 | 1:39.64 [9] | 1:26.65 [4] | 1:15.81 [2] | 1:04.44 [1] | 0:52.12 [1] | 0:39.28 [2] | 0:26.69 [4] | 0:39.28 | +5 |
| | | Melea Castle | | 1400m | 1400m | (0:12.99) | (0:10.84) | (0:11.37) | (0:12.32) | (0:12.84) | (0:12.59) | (0:12.59) | | |
| 10 | 2 | IVANOV | 13 | 67.7 | 0:11.12 | 1:40.18 [10] | 1:27.30 [2] | 1:16.18 [3] | 1:04.49 [6] | 0:52.10 [7] | 0:39.39 [7] | 0:26.81 [8] | 0:39.39 | +8 |
| | | Craig Robertson | | 1400m | 1400m | (0:12.88) | (0:11.12) | (0:11.69) | (0:12.39) | (0:12.71) | (0:12.58) | (0:12.67) | | |

Scratched: Disputed River (#10), Anthropica (#15), Taupo Tiger (#7), Diana's Affair (#6), Spirit's Charm (#9)

Report Created: Tue 26 December 2023 18:09 GMT (Note: Timing is based on position data)

[] Ranking at each section and finish .:-..- No data available at this section

NA No data available





Race 8: CALOUNDRA RSL BENCHMARK 62 Handicap - 1600m



26 December 2023 - 17:43

Track Rating: Soft 7, Weather: Overcast, Rail Position: +3m

| Section Field Times | | | | | | Overall 1:37.25 (0:12.71) | 1400m 1:24.54 (0:11.09) | 1200m 1:13.45 (0:11.40) | 1000m 1:02.05 (0:12.32) | 800m 0:49.73 (0:12.67) | 600m 0:37.06 (0:12.30) | 400m 0:24.76 (0:12.00) | Last 600m 0:37.06 | |
|-----------------------|---|---------------|---------|---------------------|--------------------|---------------------------------|-------------------------------|-------------------------------|-------------------------------|------------------------------|------------------------------|------------------------------|----------------------|---------------------------|
| Rank TAB Horse/Jockey | | | Barrier | Top Speed [km/h] | Fastest Section | | | | | | | | | Distance Travelled [m] |
| 11 | 8 | DAINTREE DIVA | 2 | 67.5 | 0:11.08 | 1:40.89 [11] | 1:27.47 [10] | 1:16.39 [9] | 1:04.83 [9] | 0:52.35 [9] | 0:39.63 [10] | 0:27.44 [9] | 0:39.63 | +1 |
| | | Jaden Lloyd | | 1400m | 1400m | (0:13.42) | (0:11.08) | (0:11.56) | (0:12.48) | (0:12.72) | (0:12.19) | (0:12.62) | | |

Scratched: Disputed River (#10), Anthropica (#15), Taupo Tiger (#7), Diana's Affair (#6), Spirit's Charm (#9)



Page 13/15

No data available

NA



Section

Sunshine Coast QLD Professional

Race 8: CALOUNDRA RSL BENCHMARK 62 Handicap - 1600m



Last 600m

26 December 2023 - 17:43

Track Rating: Soft 7, Weather: Overcast, Rail Position: +3m

200m

| Field | | s | | | | 0:12.76 (0:12.76) | | ' | 0:37.06 | |
|-------|-----|--------------------|---------|---------------------|--------------------|----------------------|---------|---|---------|---------------------------|
| Rank | TAE | B Horse/Jockey | Barrier | Top Speed [km/h] | Fastest Section | | Margin | | | Distance Travelled [m] |
| 1 | 14 | WICKED'N' LOVIN'IT | 5 | 66.9 | 0:11.07 | 0:12.49 [3] | 1:37.25 | | 0:36.72 | |
| | | Samantha Collett | | 1400m | 1400m | (0:12.49) | | | | |
| 2 | 4 | BETTER YET | 6 | 66.8 | 0:11.03 | 0:12.77 [1] | 0.1L | | 0:36.79 | -1 |
| | | Ben Thompson | | 1400m | 1400m | (0:12.77) | | | | |
| 3 | 3 | WEST CORK | 10 | 68.0 | 0:11.09 | 0:12.93 [2] | 1.1L | | 0:37.28 | +1 |
| | | Nathan Evans | | 1400m | 1400m | (0:12.93) | | | | |
| 4 | 13 | PRETTY LITTLE LASS | 11 | 66.9 | 0:11.13 | 0:12.95 [4] | 5.4L | | 0:37.25 | +3 |
| | | Sean Cormack | | 1400m | 1400m | (0:12.95) | | | | |
| 5 | 11 | SET ABLAZE | 3 | 66.7 | 0:11.14 | 0:12.64 [8] | 5.6L | | 0:37.08 | -3 |
| | | Nathan Thomas | | 1400m | 1400m | (0:12.64) | | | | |
| 6 | 1 | MAUI | 4 | 65.6 | 0:11.30 | 0:12.69 [7] | 5.7L | | 0:37.02 | +8 |
| | | Emily Lang | | 1400m | 1400m | (0:12.69) | | | | |
| 7 | 12 | KABOOM | 8 | 67.1 | 0:11.12 | 0:13.53 [5] | 10L | | 0:38.49 | +4 |
| | | Jasper Franklin | | 1400m | 1400m | (0:13.53) | | | | |
| 8 | 5 | CYGNET RIVER | 7 | 67.3 | 0:11.03 | 0:13.38 [9] | 11.8L | | 0:38.58 | +5 |
| | | Bailey Wheeler | | Overall | 1400m | (0:13.38) | | | | |
| 9 | 16 | HELL OF A PRINCE | 15 | 68.3 | 0:10.84 | 0:14.10 [6] | 13.6L | | 0:39.28 | +5 |

16.6L

Scratched: Disputed River (#10), Anthropica (#15), Taupo Tiger (#7), Diana's Affair (#6), Spirit's Charm (#9)

1400m

67.7

1400m

Report Created: Tue 26 December 2023 18:09 GMT (Note: Timing is based on position data)

13

[] Ranking at each section and finish .:-..- No data available at this section

Melea Castle

Craig Robertson

2 IVANOV

10

NA No data available

SCN Saddle cloth number
DNF Did not finish
DNT Did not track

(0:14.10)

0:14.14 [10]

(0:14.14)

1400m

0:11.12

1400m



0:39.39

+8



Race 8: CALOUNDRA RSL BENCHMARK 62 Handicap - 1600m



26 December 2023 - 17:43

Track Rating: Soft 7, Weather: Overcast, Rail Position: +3m

 Section
 200m
 Last 600m

 Field Times
 0:12.76 (0:12.76)
 0:37.06

| Rank TAB Horse/Jockey | | Barrier | Top Speed [km/h] | Fastest Section | , , | Margin | | Distance Travelled [m] | | |
|-----------------------|----|---------|---------------------|--------------------|-------|---------|--------------|---------------------------|---------|----|
| | 11 | 8 | DAINTREE DIVA | 2 | 67.5 | 0:11.08 | 0:14.82 [11] | 20.6L | 0:39.63 | +1 |
| | | | Jaden Lloyd | | 1400m | 1400m | (0:14.82) | | | |

Scratched: Disputed River (#10), Anthropica (#15), Taupo Tiger (#7), Diana's Affair (#6), Spirit's Charm (#9)

Report Created: Tue 26 December 2023 18:09 GMT (Note: Timing is based on position data)

[] Ranking at each section and finish:---- No data available at this sectionNo data available

