

Race 1: IPSWICH PARTY HIRE Class 4 Handicap - 800m



06 January 2024 - 13:39

Track Rating: Good 4, Weather: Overcast, Rail Position: True

Section Field		S				Overall 0:44.81 (0:13.02)	600m 0:31.79 (0:10.09)	400m 0:21.70 (0:10.55)	200m 0:11.15 (0:11.15)		Last 600m 0:31.79	
Rank	TAE	B Horse/Jockey	Barrier	Top Speed [km/h]	Fastest Section					Margin		Distance Travelled [m]
1	4	CAPITAL REIGN	1	73.7	0:09.92	0:44.81 [1]	0:31.51 [5]	0:21.59 [3]	0:11.15 [2]	0:44.81	0:31.51	
		Micheal Hellyer		600m	600m	(0:13.30)	(0:09.92)	(0:10.44)	(0:11.15)			
2	2	POLYLITHIC	6	73.5	0:10.10	0:44.84 [2]	0:31.82 [1]	0:21.72 [2]	0:11.18 [1]	0.2L	0:31.82	+8
		Emily Lang		Overall	600m	(0:13.02)	(0:10.10)	(0:10.54)	(0:11.18)			
3	5	THIS IS ONE	3	74.5	0:09.94	0:44.91 [3]	0:31.74 [4]	0:21.80 [1]	0:11.23 [3]	0.5L	0:31.74	+2
		Nozi Tomizawa		600m	600m	(0:13.17)	(0:09.94)	(0:10.57)	(0:11.23)			
4	1	PRINCESS LUNAR	2	72.5	0:10.15	0:45.21 [4]	0:32.09 [2]	0:21.94 [5]	0:11.13 [5]	2.3L	0:32.09	+4
		Yvette Lewis		Overall	600m	(0:13.12)	(0:10.15)	(0:10.81)	(0:11.13)			
5	3	BOSTON CITY	4	71.8	0:10.14	0:45.47 [5]	0:32.34 [3]	0:22.20 [4]	0:11.41 [4]	3.8L	0:32.34	+7
		Tiffani Brooker		600m	600m	(0:13.13)	(0:10.14)	(0:10.79)	(0:11.41)			

Scratched: Suniki (#6)





No data available

NA





Race 2: SATURDAY RACING 13TH JANUARY QTIS Three-Year-Old BENCHMARK 60 Handicap - 800m

06 January 2024 - 14:15



Track Rating: Good 4, Weather: Overcast, Rail Position: True

Section Field		3				Overall 0:45.00 (0:13.08)	600m 0:31.92 (0:10.22)	400m 0:21.70 (0:10.55)	200m 0:11.15 (0:11.15)		Last 600m 0:31.92	
Rank	TAB	B Horse/Jockey	Barrier	Top Speed [km/h]	Fastest Section					Margin		Distance Travelled [m]
1	5	LADY INVADER	9	72.4	0:10.22	0:45.00 [1]	0:31.92 [1]	0:21.70 [1]	0:11.15 [1]	0:45.00	0:31.92	
		Savannah McCann		Overall	600m	(0:13.08)	(0:10.22)	(0:10.55)	(0:11.15)			
2	11	SPIKED	2	72.1	0:10.17	0:45.40 [2]	0:32.19 [3]	0:22.02 [2]	0:11.34 [2]	2.3L	0:32.19	-2
		Sariah Champkin		600m	600m	(0:13.21)	(0:10.17)	(0:10.68)	(0:11.34)			
3	2	TRICKETEER	11	72.5	0:10.27	0:45.50 [3]	0:32.19 [4]	0:21.92 [6]	0:11.13 [4]	2.8L	0:32.19	+4
		Les Tilley		600m	600m	(0:13.31)	(0:10.27)	(0:10.79)	(0:11.13)			
4	3	TOUTE SWEET	4	70.6	0:10.48	0:45.55 [4]	0:32.06 [8]	0:21.58 [8]	0:10.94 [7]	3L	0:32.06	-1
		Brodie Loy		600m	600m	(0:13.49)	(0:10.48)	(0:10.64)	(0:10.94)			
5	6	GAVILAN	1	72.4	0:10.08	0:45.56 [5]	0:32.21 [6]	0:22.13 [3]	0:11.35 [3]	3.1L	0:32.21	-2
		Jai Williams		Overall	600m	(0:13.35)	(0:10.08)	(0:10.78)	(0:11.35)			
6	4	COOROI HEIGHTS	8	72.4	0:10.18	0:45.76 [6]	0:32.44 [5]	0:22.26 [5]	0:11.32 [5]	4.1L	0:32.44	+3
		Ryan Wiggins		600m	600m	(0:13.32)	(0:10.18)	(0:10.94)	(0:11.32)			
7	1	BEDAUB	3	71.6	0:10.30	0:46.32 [7]	0:32.93 [7]	0:22.63 [7]	0:11.66 [8]	7.4L	0:32.93	+2
		Emily Lang		600m	600m	(0:13.39)	(0:10.30)	(0:10.97)	(0:11.66)			
8	7	SIDE SHOW SALLY	7	72.3	0:10.31	0:46.48 [8]	0:33.31 [2]	0:23.00 [4]	0:12.04 [6]	8.2L	0:33.31	+0
		Tiffani Brooker		600m	600m	(0:13.17)	(0:10.31)	(0:10.96)	(0:12.04)			

Scratched: Bernice's Spirit (#8), Song Sung Blue (#9), Speedy Macho (#10)

Report Created: Sat 6 January 2024 17:53 GMT+10 (Note: Timing is based on position data)

[] Ranking at each section and finish .:-..- No data available at this section

No data available

NA





Race 3: TAB Maiden Plate - 1350m

06 January 2024 - 14:49



Track Rating: Good 4, Weather: Overcast, Rail Position: True

Section Field		;				Overall 1:21.78 (0:11.23)	1200m 1:10.55 (0:11.03)	1000m 0:59.52 (0:11.75)	800m 0:47.77 (0:12.43)	600m 0:35.34 (0:12.09)	400m 0:23.25 (0:11.70)	Last 600m 0:35.34	
Rank	TAB	Horse/Jockey	Barrier	Top Speed [km/h]	Fastest Section								Distance Travelled [m]
1	3	SECRETLY BETTER	2	65.7	0:11.10	1:21.78 [1]	1:10.31 [4]	0:59.21 [4]	0:47.47 [3]	0:35.02 [4]	0:22.94 [3]	0:35.02	
		Kirk Matheson		1200m	1200m	(0:11.47)	(0:11.10)	(0:11.74)	(0:12.45)	(0:12.08)	(0:11.54)		
2	10	GURU CLASS	10	66.7	0:11.03	1:21.80 [2]	1:10.57 [1]	0:59.54 [1]	0:47.79 [1]	0:35.36 [1]	0:23.27 [1]	0:35.36	+0
		Corey Bayliss		1200m	1200m	(0:11.23)	(0:11.03)	(0:11.75)	(0:12.43)	(0:12.09)	(0:11.70)		
3	12	LA BELLA DIVA	6	66.0	0:11.13	1:22.21 [3]	1:10.55 [7]	0:59.42 [6]	0:47.67 [6]	0:35.14 [7]	0:23.13 [6]	0:35.14	+2
		Sariah Champkin		1200m	1200m	(0:11.66)	(0:11.13)	(0:11.75)	(0:12.53)	(0:12.01)	(0:11.54)		
4	1	JOE MAMA	5	66.2	0:11.10	1:22.29 [4]	1:10.92 [2]	0:59.82 [3]	0:47.97 [4]	0:35.55 [3]	0:23.45 [4]	0:35.55	+6
		Beau-Dene Appo		1200m	1200m	(0:11.37)	(0:11.10)	(0:11.85)	(0:12.42)	(0:12.10)	(0:11.69)		
5	5	SENNACHIE	3	65.1	0:11.19	1:22.35 [5]	1:10.66 [8]	0:59.47 [7]	0:47.78 [7]	0:35.32 [6]	0:23.33 [5]	0:35.32	+5
		Tyler Leslight		1200m	1200m	(0:11.69)	(0:11.19)	(0:11.69)	(0:12.46)	(0:11.99)	(0:11.81)		
6	13	TSUKINO	11	64.7	0:11.34	1:22.73 [6]	1:10.86 [10]	0:59.52 [9]	0:47.97 [9]	0:35.45 [9]	0:23.37 [8]	0:35.45	+5
		Jake Molloy		1200m	1200m	(0:11.87)	(0:11.34)	(0:11.55)	(0:12.52)	(0:12.08)	(0:11.61)		
7	4	SEEYA LATER GATER	13	64.8	0:11.32	1:22.87 [7]	1:10.86 [11]	0:59.54 [11]	0:47.93 [11]	0:35.65 [8]	0:23.48 [9]	0:35.65	+6
		Boris Thornton		1200m	1200m	(0:12.01)	(0:11.32)	(0:11.61)	(0:12.28)	(0:12.17)	(0:11.71)		
8	2	NIGHT RULER	4	63.6	0:11.51	1:23.13 [8]	1:11.38 [9]	0:59.87 [10]	0:48.20 [10]	0:35.68 [11]	0:23.43 [11]	0:35.68	+6
		Chris Whiteley		1200m	1200m	(0:11.75)	(0:11.51)	(0:11.67)	(0:12.52)	(0:12.25)	(0:11.63)		
9	9	CATCH CRIES	1	64.4	0:11.39	1:23.29 [9]	1:11.67 [6]	1:00.28 [8]	0:48.57 [8]	0:35.98 [10]	0:23.71 [10]	0:35.98	+2
		Nathan Thomas		1200m	1200m	(0:11.62)	(0:11.39)	(0:11.71)	(0:12.59)	(0:12.27)	(0:11.77)		
10	11	I AM PEARL	8	67.8	0:10.85	1:23.36 [10]	1:11.90 [3]	1:01.05 [2]	0:49.29 [2]	0:36.82 [2]	0:24.71 [2]	0:36.82	+5
		Andrew Spinks		1200m	1200m	(0:11.46)	(0:10.85)	(0:11.76)	(0:12.47)	(0:12.11)	(0:12.08)		

Scratched: Zartamay (#6), Whisky Tycoon (#8), Above The World (#14), Dance Babe (#15)

Report Created: Sat 6 January 2024 17:53 GMT+10 (Note: Timing is based on position data)

[] Ranking at each section and finish .:-..- No data available at this section

NA No data available





Race 3: TAB Maiden Plate - 1350m

06 January 2024 - 14:49



Track Rating: Good 4, Weather: Overcast, Rail Position: True

	ectio eld T		S				Overall 1:21.78 (0:11.23)	1200m 1:10.55 (0:11.03)	1000m 0:59.52 (0:11.75)	800m 0:47.77 (0:12.43)	600m 0:35.34 (0:12.09)	400m 0:23.25 (0:11.70)	Last 600m 0:35.34	
R	ank	TAE	B Horse/Jockey	Barrier	Top Speed [km/h]	Fastest Section								Distance Travelled [m]
	11	7	TO THE WORLD	7	66.3	0:11.06	1:25.64 [11]	1:14.05 [5]	1:02.99 [5]	0:51.16 [5]	0:38.62 [5]	0:26.48 [7]	0:38.62	+9
			Jai Williams		1200m	1200m	(0:11.59)	(0:11.06)	(0:11.83)	(0:12.54)	(0:12.14)	(0:12.38)		

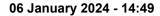
Scratched: Zartamay (#6), Whisky Tycoon (#8), Above The World (#14), Dance Babe (#15)



Page 4/13



Race 3: TAB Maiden Plate - 1350m





Track Rating: Good 4, Weather: Overcast, Rail Position: True

 Section
 200m
 Last 600m

 Field Times
 0:11.55 (0:11.55)
 0:35.34

						,			
Rank	TAB	Horse/Jockey	Barrier	Top Speed [km/h]	Fastest Section		Margin		Distance Travelled [m]
1	3	SECRETLY BETTER	2	65.7	0:11.10	0:11.40 [2]	1:21.78	0:35.02	
		Kirk Matheson		1200m	1200m	(0:11.40)			
2	10	GURU CLASS	10	66.7	0:11.03	0:11.57 [1]	0.1L	0:35.36	+0
		Corey Bayliss		1200m	1200m	(0:11.57)			
3	12	LA BELLA DIVA	6	66.0	0:11.13	0:11.59 [4]	2.4L	0:35.14	+2
		Sariah Champkin		1200m	1200m	(0:11.59)			
4	1	JOE MAMA	5	66.2	0:11.10	0:11.76 [3]	2.8L	0:35.55	+6
		Beau-Dene Appo		1200m	1200m	(0:11.76)			
5	5	SENNACHIE	3	65.1	0:11.19	0:11.52 [6]	3L	0:35.32	+5
		Tyler Leslight		1200m	1200m	(0:11.52)			
6	13	TSUKINO	11	64.7	0:11.34	0:11.76 [7]	5L	0:35.45	+5
		Jake Molloy		1200m	1200m	(0:11.76)			
7	4	SEEYA LATER GATER	13	64.8	0:11.32	0:11.77 [8]	5.8L	0:35.65	+6
		Boris Thornton		1200m	1200m	(0:11.77)			
8	2	NIGHT RULER	4	63.6	0:11.51	0:11.80 [9]	7.3L	0:35.68	+6
		Chris Whiteley		1200m	1200m	(0:11.80)			
9	9	CATCH CRIES	1	64.4	0:11.39	0:11.94 [10]	8.1L	0:35.98	+2
		Nathan Thomas		1200m	1200m	(0:11.94)			
10	11	I AM PEARL	8	67.8	0:10.85	0:12.63 [5]	8.4L	0:36.82	+5
		Andrew Spinks		1200m	1200m	(0:12.63)			

Scratched: Zartamay (#6), Whisky Tycoon (#8), Above The World (#14), Dance Babe (#15)

Report Created: Sat 6 January 2024 17:53 GMT+10 (Note: Timing is based on position data)


[] Ranking at each section and finish .:-..- No data available at this section

NA No data available





Race 3: TAB Maiden Plate - 1350m





Track Rating: Good 4, Weather: Overcast, Rail Position: True

Section 200m
Field Times 0:11.55 0:35.34

Rank TAB Horse/Jockey Barrier Top Speed [km/h] Fastest Section Margin Distance Travelled [m

				[km/h]	Section				Travelled [m]
11	7	TO THE WORLD	7	66.3	0:11.06	0:14.10 [11]	21.7L	0:38.62	+9
		lai Williams		1200m	1200m	(0.14 10)			

Scratched: Zartamay (#6), Whisky Tycoon (#8), Above The World (#14), Dance Babe (#15)





Page 6/13



Race 4: RECOVERY RACES 27TH JANUARY BENCHMARK 62 Handicap - 2150m

Ipswichturfclub

06 January 2024 - 15:29

Track Rating: Good 4, Weather: Overcast, Rail Position: True

Section Field		5				Overall 2:14.07 (0:11.58)	2000m 2:02.49 (0:11.63)	1800m 1:50.86 (0:11.97)	1600m 1:38.89 (0:12.62)	1400m 1:26.27 (0:12.80)	1200m 1:13.47 (0:12.42)	1000m 1:01.05 (0:12.77)	Last 600m 0:35.75	
Rank	TAB	B Horse/Jockey	Barrier	Top Speed [km/h]	Fastest Section									Distance Travelled [m]
1	4	HARBELLE	2	63.6	0:11.58	2:14.07 [1]	2:02.26 [5]	1:50.56 [4]	1:38.53 [5]	1:25.75 [5]	1:13.04 [5]	1:00.68 [4]	0:35.48	
		Brodie Loy		2000m	200m	(0:11.81)	(0:11.70)	(0:12.03)	(0:12.78)	(0:12.71)	(0:12.36)	(0:12.75)		
2	2	SILVER WARRIOR	4	62.5	0:11.58	2:14.39 [2]	2:02.81 [1]	1:51.00 [3]	1:38.91 [3]	1:26.16 [3]	1:13.44 [4]	1:01.07 [3]	0:35.78	-7
		Emily Lang		200m	Overall	(0:11.58)	(0:11.81)	(0:12.09)	(0:12.75)	(0:12.72)	(0:12.37)	(0:12.76)		
3	9	VISUAL ELEMENT	1	63.1	0:11.66	2:14.40 [3]	2:02.65 [4]	1:50.84 [6]	1:38.69 [6]	1:25.90 [6]	1:13.12 [6]	1:00.78 [6]	0:35.53	-6
		Les Tilley		400m	200m	(0:11.75)	(0:11.81)	(0:12.15)	(0:12.79)	(0:12.78)	(0:12.34)	(0:12.72)		
4	3	VAN GOGH	5	64.8	0:11.59	2:14.45 [4]	2:02.83 [3]	1:51.24 [1]	1:39.24 [2]	1:26.48 [2]	1:13.81 [2]	1:01.36 [2]	0:36.10	+0
		Sophie Wilcock		2000m	2000m	(0:11.62)	(0:11.59)	(0:12.00)	(0:12.76)	(0:12.67)	(0:12.45)	(0:12.78)		
5	10	IRIDESSA	3	62.5	0:11.59	2:14.48 [5]	2:02.36 [7]	1:50.57 [7]	1:38.54 [7]	1:25.88 [7]	1:13.14 [8]	1:00.77 [8]	0:35.63	-1
		Jaden Lloyd		400m	200m	(0:12.12)	(0:11.79)	(0:12.03)	(0:12.66)	(0:12.74)	(0:12.37)	(0:12.65)		
6	7	STRONGBOW	7	62.7	0:11.61	2:14.88 [6]	2:02.96 [6]	1:51.35 [5]	1:39.35 [4]	1:26.64 [4]	1:13.95 [3]	1:01.43 [5]	0:36.39	+4
		Jag Guthmann-Chester		2000m	2000m	(0:11.92)	(0:11.61)	(0:12.00)	(0:12.71)	(0:12.69)	(0:12.52)	(0:12.55)		
7	11	LA VITTORIA	6	63.6	0:11.61	2:15.08 [7]	2:02.60 [9]	1:50.99 [8]	1:39.07 [8]	1:26.42 [8]	1:13.76 [7]	1:01.41 [7]	0:36.40	+5
		Tahlia Fenlon		2000m	2000m	(0:12.48)	(0:11.61)	(0:11.92)	(0:12.65)	(0:12.66)	(0:12.35)	(0:12.62)		
8	5	TIME TO TESTIFY	9	62.7	0:11.88	2:15.24 [8]	2:02.99 [8]	1:51.11 [9]	1:38.98 [10]	1:26.39 [10]	1:13.66 [10]	1:01.29 [10]	0:36.28	+8
		Boris Thornton		400m	2000m	(0:12.25)	(0:11.88)	(0:12.13)	(0:12.59)	(0:12.73)	(0:12.37)	(0:12.58)		
9	1	TEA LEAVES	8	62.4	0:11.74	2:15.38 [9]	2:02.80 [10]	1:51.06 [10]	1:39.14 [9]	1:26.55 [9]	1:13.80 [9]	1:01.48 [9]	0:36.41	-2
		Jasper Franklin		2000m	2000m	(0:12.58)	(0:11.74)	(0:11.92)	(0:12.59)	(0:12.75)	(0:12.32)	(0:12.62)		
10	8	FLEETING CHANCE	10	62.7	0:11.60	2:15.58 [10]	2:03.98 [2]	1:52.36 [2]	1:40.40 [1]	1:27.78 [1]	1:14.98 [1]	1:02.56 [1]	0:37.26	-9
		Kirk Matheson		2000m	Overall	(0:11.60)	(0:11.62)	(0:11.96)	(0:12.62)	(0:12.80)	(0:12.42)	(0:12.77)		

Scratched: Contreras (#6)

NA

Report Created: Sat 6 January 2024 17:53 GMT+10 (Note: Timing is based on position data)

[] Ranking at each section and finish .:-..- No data available at this section

No data available

SCN Saddle cloth number

DNF Did not finish
DNT Did not track





Race 4: RECOVERY RACES 27TH JANUARY BENCHMARK 62 Handicap - 2150m



06 January 2024 - 15:29

Track Rating: Good 4, Weather: Overcast, Rail Position: True

Section Field		·				800m 0:48.28 (0:12.53)	600m 0:35.75 (0:12.11)	400m 0:23.64 (0:12.06)	200m 0:11.58 (0:11.58)		Last 600m 0:35.75	
Rank	TAB	Horse/Jockey	Barrier	Top Speed [km/h]	Fastest Section					Margin		Distance Travelled [m]
1	4	HARBELLE	2	63.6	0:11.58	0:47.93 [5]	0:35.48 [4]	0:23.44 [3]	0:11.58 [1]	2:14.07	0:35.48	
		Brodie Loy		2000m	200m	(0:12.45)	(0:12.04)	(0:11.86)	(0:11.58)			
2	2	SILVER WARRIOR	4	62.5	0:11.58	0:48.31 [4]	0:35.78 [5]	0:23.68 [5]	0:11.68 [3]	1.8L	0:35.78	-7
		Emily Lang		200m	Overall	(0:12.53)	(0:12.10)	(0:12.00)	(0:11.68)			
3	9	VISUAL ELEMENT	1	63.1	0:11.66	0:48.06 [7]	0:35.53 [8]	0:23.46 [8]	0:11.66 [4]	1.9L	0:35.53	-6
		Les Tilley		400m	200m	(0:12.53)	(0:12.07)	(0:11.80)	(0:11.66)			
4	3	VAN GOGH	5	64.8	0:11.59	0:48.58 [2]	0:36.10 [2]	0:24.02 [1]	0:11.94 [2]	2.1L	0:36.10	+0
		Sophie Wilcock		2000m	2000m	(0:12.48)	(0:12.08)	(0:12.08)	(0:11.94)			
5	10	IRIDESSA	3	62.5	0:11.59	0:48.12 [8]	0:35.63 [7]	0:23.52 [9]	0:11.59 [8]	2.3L	0:35.63	-1
		Jaden Lloyd		400m	200m	(0:12.49)	(0:12.11)	(0:11.93)	(0:11.59)			
6	7	STRONGBOW	7	62.7	0:11.61	0:48.88 [3]	0:36.39 [3]	0:24.21 [4]	0:12.02 [6]	4.6L	0:36.39	+4
		Jag Guthmann-Chester		2000m	2000m	(0:12.49)	(0:12.18)	(0:12.19)	(0:12.02)			
7	11	LA VITTORIA	6	63.6	0:11.61	0:48.79 [6]	0:36.40 [6]	0:24.29 [6]	0:12.19 [9]	5.6L	0:36.40	+5
		Tahlia Fenlon		2000m	2000m	(0:12.39)	(0:12.11)	(0:12.10)	(0:12.19)			
8	5	TIME TO TESTIFY	9	62.7	0:11.88	0:48.71 [10]	0:36.28 [9]	0:24.35 [7]	0:12.37 [7]	6.4L	0:36.28	+8
		Boris Thornton		400m	2000m	(0:12.43)	(0:11.93)	(0:11.98)	(0:12.37)			
9	1	TEA LEAVES	8	62.4	0:11.74	0:48.86 [9]	0:36.41 [10]	0:24.27 [10]	0:12.25 [10]	7.2L	0:36.41	-2
		Jasper Franklin		2000m	2000m	(0:12.45)	(0:12.14)	(0:12.02)	(0:12.25)			
10	8	FLEETING CHANCE	10	62.7	0:11.60	0:49.79 [1]	0:37.26 [1]	0:25.02 [2]	0:12.76 [5]	8.2L	0:37.26	-9
		Kirk Matheson		2000m	Overall	(0:12.53)	(0:12.24)	(0:12.26)	(0:12.76)			

Scratched: Contreras (#6)

NA

Report Created: Sat 6 January 2024 17:53 GMT+10 (Note: Timing is based on position data)

[] Ranking at each section and finish No data available at this section

No data available

SCN Saddle cloth number DNF Did not finish Did not track

DNT





Race 5: ROSS SAVERIN MEMORIAL BENCHMARK 58 Handicap - 1666m



06 January 2024 - 16:09

Track Rating: Good 4, Weather: Overcast, Rail Position: True

nes				Overall 1:43.27 (0:18.82)	1400m 1:24.45 (0:12.51)	1200m 1:11.94 (0:12.99)	1000m 0:58.95 (0:12.65)	800m 0:46.30 (0:12.41)	600m 0:33.89 (0:11.68)	400m 0:22.21 (0:11.04)	Last 600m 0:33.89	
AB Horse/Jockey	Barrier	Top Speed [km/h]	Fastest Section									Distance Travelled [m]
3 MOTELL	1	66.2	0:11.04	1:43.27 [1]	1:24.45 [1]	1:11.94 [1]	0:58.95 [1]	0:46.30 [1]	0:33.89 [1]	0:22.21 [1]	0:33.89	
Jai Williams		400m	400m	(0:18.82)	(0:12.51)	(0:12.99)	(0:12.65)	(0:12.41)	(0:11.68)	(0:11.04)		
6 ТОВА	4	65.3	0:11.10	1:44.01 [2]	1:24.63 [5]	1:12.09 [5]	0:58.96 [5]	0:46.39 [5]	0:34.09 [5]	0:22.39 [6]	0:34.09	+2
Les Tilley		400m	400m	(0:19.38)	(0:12.54)	(0:13.13)	(0:12.57)	(0:12.30)	(0:11.70)	(0:11.10)		
10 ABOVE THE S	KY 2	64.1	0:11.27	1:44.11 [3]	1:25.11 [3]	1:12.52 [3]	0:59.41 [3]	0:46.79 [3]	0:34.41 [3]	0:22.75 [3]	0:34.41	+0
Taylor Marshal		400m	400m	(0:19.00)	(0:12.59)	(0:13.11)	(0:12.62)	(0:12.38)	(0:11.66)	(0:11.27)		
7 DARCHINIAN	9	65.2	0:11.32	1:44.18 [4]	1:24.29 [7]	1:11.92 [7]	0:58.82 [7]	0:46.24 [7]	0:34.12 [7]	0:22.69 [5]	0:34.12	+6
Nozi Tomizawa		600m	400m	(0:19.89)	(0:12.37)	(0:13.10)	(0:12.58)	(0:12.12)	(0:11.43)	(0:11.32)		
11 MANTINELLO	3	64.3	0:11.34	1:44.24 [5]	1:25.08 [4]	1:12.59 [4]	0:59.53 [4]	0:46.89 [4]	0:34.53 [4]	0:22.87 [4]	0:34.53	+6
Karl Zechner		600m	400m	(0:19.16)	(0:12.49)	(0:13.06)	(0:12.64)	(0:12.36)	(0:11.66)	(0:11.34)		
8 IRRIGATOR	7	64.2	0:11.32	1:44.57 [6]	1:24.96 [6]	1:12.49 [6]	0:59.43 [6]	0:46.90 [6]	0:34.61 [6]	0:22.92 [7]	0:34.61	+6
Emily Lang		600m	400m	(0:19.61)	(0:12.47)	(0:13.06)	(0:12.53)	(0:12.29)	(0:11.69)	(0:11.32)		
9 BIGGIE	6	63.0	0:11.66	1:45.23 [7]	1:26.39 [2]	1:13.86 [2]	1:00.84 [2]	0:48.15 [2]	0:35.73 [2]	0:23.90 [2]	0:35.73	+5
Kirk Matheson		600m	400m	(0:18.84)	(0:12.53)	(0:13.02)	(0:12.69)	(0:12.42)	(0:11.83)	(0:11.66)		
1 1	MOTELL Jai Williams TOBA Les Tilley MARCHINIAN Nozi Tomizawa MANTINELLO Karl Zechner Karling Lang BIGGIE	AB Horse/Jockey Barrier MOTELL Jai Williams TOBA Les Tilley ABOVE THE SKY Taylor Marshall ABOVE THE SKY Taylor Marshall MOZI Tomizawa MANTINELLO Karl Zechner REMILY Lang BIGGIE ABORTIAN REMILY BIGGIE ABORTIAN ABORTIAN ABORTIAN ABORTIAN ABORTIAN BIRRIGATOR ABORTIAN ABORTIAN BIRRIGATOR BIRRIGATOR	AB Horse/Jockey Barrier Top Speed [km/h] MOTELL Jai Williams 400m TOBA Les Tilley ABOVE THE SKY Taylor Marshall ABOVE THE SKY Top Company Top Company Top Speed [km/h] 400m 7 DARCHINIAN Posi Tomizawa 600m 1 MANTINELLO SKIRI Zechner 600m 8 IRRIGATOR Emily Lang 600m 9 BIGGIE 6 63.0	AB Horse/Jockey Barrier Top Speed [km/h] MOTELL 1 66.2 0:11.04 Jai Williams 400m 400m TOBA Les Tilley ABOVE THE SKY Taylor Marshall TOBA Nozi Tomizawa MANTINELLO Rarl Zechner Rarlier Top Speed [km/h] 400m 400m 400m	AB Horse/Jockey Barrier Top Speed [km/h] MOTELL 1 66.2 0:11.04 1:43.27 [1] Jai Williams 400m 400m (0:18.82) TOBA Les Tilley 400m 400m (0:19.38) ABOVE THE SKY Taylor Marshall 7 DARCHINIAN Nozi Tomizawa 1 MANTINELLO MANTINELLO MANTINELLO METERICATOR Fastest Section 1:43.27 [1] 400m 400m (0:18.82) 400m 400m (0:19.38) 400m 400m (0:19.38) 600m 400m (0:19.90) 7 DARCHINIAN Fastest Section 1:44.01 [2] 1:44.01 [2] 1:44.11 [3] 1:44.11 [3] 1:44.12 [4] 1:45.23 [7] 1:44.57 [6] 1:45.23 [7]	Barrier Top Speed Fastest Section	AB Horse/Jockey Barrier Top Speed [km/h] 3 MOTELL 1 66.2 0:11.04 1:43.27 [1] 1:24.45 [1] 1:11.94 [1] Jai Williams 400m 400m (0:18.82) (0:12.51) (0:12.99) 5 TOBA 4 65.3 0:11.10 1:44.01 [2] 1:24.63 [5] 1:12.09 [5] Les Tilley 400m 400m (0:19.38) (0:12.54) (0:13.13) 0 ABOVE THE SKY 2 64.1 0:11.27 1:44.11 [3] 1:25.11 [3] 1:12.52 [3] Taylor Marshall 400m 400m (0:19.00) (0:12.59) (0:13.11) 7 DARCHINIAN 9 65.2 0:11.32 1:44.18 [4] 1:24.29 [7] 1:11.92 [7] Nozi Tomizawa 600m 400m (0:19.89) (0:12.37) (0:13.10) 1 MANTINELLO 3 64.3 0:11.34 1:44.24 [5] 1:25.08 [4] 1:12.59 [4] Karl Zechner 600m 400m (0:19.16) (0:12.49) (0:13.06) 8 IRRIGATOR 7 64.2 0:11.32 1:44.57 [6] 1:24.96 [6] 1:12.49 [6] Emily Lang 6 6 63.0 0:11.66 1:45.23 [7] 1:26.39 [2] 1:13.86 [2]	AB Horse/Jockey Barrier Top Speed [km/h] B	AB Horse/Jockey Barrier Top Speed [km/h] 3 MOTELL 1 66.2 0:11.04 1:43.27 [1] 1:24.45 [1] 1:11.94 [1] 0:58.95 [1] 0:46.30 [1] Jai Williams 400m 400m (0:18.82) (0:12.51) (0:12.99) (0:12.65) (0:12.41) 5 TOBA Les Tilley 400m 400m (0:19.38) (0:12.54) (0:12.99) (0:12.65) (0:12.41) 0 ABOVE THE SKY Taylor Marshall 400m 400m (0:19.00) (0:19.00) (0:12.59) (0:13.11) (0:12.62) (0:12.38) 7 DARCHINIAN 9 65.2 0:11.32 1:44.18 [4] 1:24.29 [7] 1:11.92 [7] 0:58.82 [7] 0:46.24 [7] Nozi Tomizawa 600m 400m (0:19.89) (0:12.37) (0:13.10) (0:12.58) (0:12.12) 1 MANTINELLO 3 64.3 0:11.34 1:44.24 [5] 1:25.08 [4] 1:12.59 [4] 0:59.53 [4] 0:46.89 [4] Karl Zechner 600m 400m (0:19.60) (0:19.49) (0:12.49) (0:13.06) (0:12.64) (0:12.36) 8 IRRIGATOR 7 64.2 0:11.32 1:44.57 [6] 1:24.96 [6] 1:12.49 [6] 0:59.43 [6] 0:46.90 [6] Emily Lang 6 Goom 400m (0:19.61) (0:12.47) (0:13.06) (0:12.53) (0:12.29) 9 BIGGIE 6 6 63.0 0:11.66 1:45.23 [7] 1:26.39 [2] 1:13.86 [2] 1:00.84 [2] 0:48.15 [2]	AB Horse/Jockey Barrier Top Speed [km/h] 3 MOTELL 1 66.2 0:11.04 1:43.27 [1] 1:24.45 [1] 1:11.94 [1] 0:58.95 [1] 0:46.30 [1] 0:33.89 [1] Jai Williams 400m 400m (0:18.82) (0:12.51) (0:12.99) (0:12.65) (0:12.41) (0:11.68) 5 TOBA 4 65.3 0:11.10 1:44.01 [2] 1:24.63 [5] 1:12.09 [5] 0:58.96 [5] 0:46.39 [5] 0:34.09 [5] Les Tilley 400m 400m (0:19.38) (0:12.54) (0:13.13) (0:12.57) (0:12.30) (0:11.70) 0 ABOVE THE SKY 7 Taylor Marshall 400m 400m (0:19.00) (0:12.59) (0:13.11) (0:12.62) (0:12.38) (0:11.66) 7 DARCHINIAN 9 65.2 0:11.32 1:44.18 [4] 1:24.29 [7] 1:11.92 [7] 0:58.82 [7] 0:46.24 [7] 0:34.12 [7] Nozi Tomizawa 1 MANTINELLO 3 64.3 0:11.34 1:44.24 [5] 1:25.08 [4] 1:12.59 [4] 0:59.53 [4] 0:46.89 [4] 0:34.53 [4] Karl Zechner 6 00m 400m (0:19.66) (0:12.49) (0:13.06) (0:12.64) (0:12.69) (0:13.66) 8 IRRIGATOR 7 64.2 0:11.32 1:44.57 [6] 1:24.96 [6] 1:12.49 [6] 0:59.43 [6] 0:46.90 [6] 0:34.61 [6] Emily Lang 6 63.0 0:11.66 1:45.23 [7] 1:26.39 [2] 1:13.86 [2] 1:00.84 [2] 0:48.15 [2] 0:35.73 [2]	AB Horse/Jockey Barrier Top Speed [km/h] AB MOTELL 1 66.2 0:11.04 1:43.27 [1] 1:24.45 [1] 1:11.94 [1] 0:58.95 [1] 0:46.30 [1] 0:33.89 [1] 0:22.21 [1] 1:11.94 [1] 0:12.95 [1]	AB Horse/Jockey Barrier Top Speed [km/h] B

Scratched: Azure Pride (#1), West Cork (#2), Son Of Satono (#4), Googaz (#5)

Report Created: Sat 6 January 2024 17:53 GMT+10 (Note: Timing is based on position data)

[] Ranking at each section and finish No data available at this section No data available

NA





Race 5: ROSS SAVERIN MEMORIAL BENCHMARK 58 Handicap - 1666m



06 January 2024 - 16:09

Track Rating: Good 4, Weather: Overcast, Rail Position: True

Section Field		3				200m 0:11.17 (0:11.17)			Last 60 0:33.8	
Rank	TAB	B Horse/Jockey	Barrier	Top Speed [km/h]	Fastest Section		Margin			Distance Travelled [m]
1	3	MOTELL	1	66.2	0:11.04	0:11.17 [1]	1:43.27		0:33.	39
		Jai Williams		400m	400m	(0:11.17)				
2	6	ТОВА	4	65.3	0:11.10	0:11.29 [4]	4.3L		0:34.0	9 +2
		Les Tilley		400m	400m	(0:11.29)				
3	10	ABOVE THE SKY	2	64.1	0:11.27	0:11.48 [2]	4.8L		0:34.4	l1 +0
		Taylor Marshall		400m	400m	(0:11.48)				
4	7	DARCHINIAN	9	65.2	0:11.32	0:11.37 [5]	5.1L		0:34.	2 +6
		Nozi Tomizawa		600m	400m	(0:11.37)				
5	11	MANTINELLO	3	64.3	0:11.34	0:11.53 [3]	5.4L		0:34.	53 +6
		Karl Zechner		600m	400m	(0:11.53)				
6	8	IRRIGATOR	7	64.2	0:11.32	0:11.60 [6]	7.2L		0:34.0	61 +6
		Emily Lang		600m	400m	(0:11.60)				
7	9	BIGGIE	6	63.0	0:11.66	0:12.24 [7]	11L		0:35.	' 3 +5
		Kirk Matheson		600m	400m	(0:12.24)				

Scratched: Azure Pride (#1), West Cork (#2), Son Of Satono (#4), Googaz (#5)

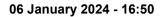
Report Created: Sat 6 January 2024 17:53 GMT+10 (Note: Timing is based on position data)

[] Ranking at each section and finish:---- No data available at this sectionNA No data available





Race 6: SIRROMET BENCHMARK 62 Handicap - 1200m





Track Rating: Good 4, Weather: Overcast, Rail Position: True

Sectio Field 1		s				Overall 1:09.60 (0:13.75)	1000m 0:55.85 (0:11.17)	800m 0:44.68 (0:11.13)	600m 0:33.55 (0:11.21)	400m 0:22.34 (0:11.02)	200m 0:11.32 (0:11.32)		Last 600m 0:33.55	
Rank	TAE	B Horse/Jockey	Barrier	Top Speed [km/h]	Fastest Section							Margin		Distance Travelled [m]
1	8	FORTUNEER	5	66.9	0:10.92	1:09.60 [1]	0:55.58 [4]	0:44.36 [4]	0:33.18 [4]	0:22.24 [3]	0:11.32 [1]	1:09.60	0:33.18	
		Emily Lang		600m	400m	(0:14.02)	(0:11.22)	(0:11.18)	(0:10.94)	(0:10.92)	(0:11.32)			
2	3	BAD EDUCATION	2	65.8	0:11.02	1:09.77 [2]	0:55.82 [3]	0:44.60 [3]	0:33.46 [3]	0:22.29 [4]	0:11.27 [3]	1L	0:33.46	-4
		Jasper Franklin		400m	400m	(0:13.95)	(0:11.22)	(0:11.14)	(0:11.17)	(0:11.02)	(0:11.27)			
3	1	MAGIC IN ME	6	66.1	0:11.13	1:09.99 [3]	0:56.24 [1]	0:45.07 [1]	0:33.94 [1]	0:22.73 [1]	0:11.54 [2]	2.3L	0:33.94	-6
		Sophie Wilcock		Overall	800m	(0:13.75)	(0:11.17)	(0:11.13)	(0:11.21)	(0:11.19)	(0:11.54)			
4	2	HILL BILLY FLYER	1	66.1	0:11.06	1:10.26 [4]	0:55.95 [5]	0:44.82 [5]	0:33.70 [5]	0:22.64 [5]	0:11.52 [5]	3.8L	0:33.70	-4
		Micheal Hellyer		600m	600m	(0:14.31)	(0:11.13)	(0:11.12)	(0:11.06)	(0:11.12)	(0:11.52)			
5	5	DEALING'S DONE	4	66.0	0:10.98	1:10.46 [5]	0:55.81 [8]	0:44.73 [7]	0:33.67 [7]	0:22.69 [7]	0:11.71 [6]	4.8L	0:33.67	-7
		Jaden Lloyd		400m	600m	(0:14.65)	(0:11.08)	(0:11.06)	(0:10.98)	(0:10.98)	(0:11.71)			
6	4	KALUMBURU	7	66.5	0:10.98	1:10.47 [6]	0:56.09 [6]	0:44.89 [6]	0:33.73 [6]	0:22.75 [6]	0:11.47 [7]	4.9L	0:33.73	-2
		Justin Stanley		600m	600m	(0:14.38)	(0:11.20)	(0:11.16)	(0:10.98)	(0:11.28)	(0:11.47)			
7	6	STAR OF ROBIGLEN	10	66.1	0:11.11	1:10.58 [7]	0:56.70 [2]	0:45.50 [2]	0:34.34 [2]	0:23.23 [2]	0:12.02 [4]	5.4L	0:34.34	-3
		Jag Guthmann-Chester		400m	600m	(0:13.88)	(0:11.20)	(0:11.16)	(0:11.11)	(0:11.21)	(0:12.02)			
8	9	DUCHESS BREE	9	65.9	0:10.97	1:10.67 [8]	0:55.88 [9]	0:44.51 [9]	0:33.54 [9]	0:22.48 [9]	0:11.44 [9]	5.9L	0:33.54	-6
		Sariah Champkin		800m	800m	(0:14.79)	(0:11.37)	(0:10.97)	(0:11.06)	(0:11.04)	(0:11.44)			
9	10	SUKICHE	8	66.7	0:10.96	1:10.89 [9]	0:56.40 [7]	0:45.10 [8]	0:33.92 [8]	0:22.96 [8]	0:11.73 [8]	7.2L	0:33.92	+1
		Andrew Spinks		600m	600m	(0:14.49)	(0:11.30)	(0:11.18)	(0:10.96)	(0:11.23)	(0:11.73)			

Scratched: He's For The Girls (#7)

NA

Report Created: Sat 6 January 2024 17:53 GMT+10 (Note: Timing is based on position data)

[] Ranking at each section and finish .:-..- No data available at this section

No data available





Race 7: GREAT NORTHERN BENCHMARK 78 Handicap - 1100m

06 January 2024 - 17:26



Track Rating: Good 4, Weather: Overcast, Rail Position: True

Section Field		5				Overall 1:03.14 (0:08.11)	1000m 0:55.03 (0:10.67)	800m 0:44.36 (0:10.76)	600m 0:33.60 (0:11.10)	400m 0:22.50 (0:11.07)	200m 0:11.43 (0:11.43)		Last 600m 0:33.60	
Rank	TAB	Horse/Jockey	Barrier	Top Speed [km/h]	Fastest Section							Margin		Distance Travelled [m]
1	7	WANDA ROX	16	69.0	0:08.27	1:03.14 [1]	0:54.87 [4]	0:44.01 [4]	0:33.38 [4]	0:22.28 [4]	0:11.37 [3]	1:03.14	0:33.38	
		Savannah McCann		800m	Overall	(0:08.27)	(0:10.86)	(0:10.63)	(0:11.10)	(0:10.91)	(0:11.37)			
2	14	SKILORD	3	66.6	0:08.24	1:03.19 [2]	0:54.95 [3]	0:44.04 [5]	0:33.19 [5]	0:22.15 [5]	0:11.18 [5]	0.2L	0:33.19	-4
		Jake Molloy		1000m	Overall	(0:08.24)	(0:10.91)	(0:10.85)	(0:11.04)	(0:10.97)	(0:11.18)			
3	1	REJOICED	10	69.7	0:08.31	1:03.41 [3]	0:55.10 [6]	0:44.62 [2]	0:33.87 [1]	0:22.77 [1]	0:11.70 [1]	1.2L	0:33.87	-2
		Jai Williams		1000m	Overall	(0:08.31)	(0:10.48)	(0:10.75)	(0:11.10)	(0:11.07)	(0:11.70)			
4	10	PACIFIC PADRINO	11	67.9	0:08.46	1:03.45 [4]	0:54.99 [8]	0:43.91 [9]	0:32.94 [9]	0:22.11 [8]	0:11.23 [7]	1.4L	0:32.94	-3
		Taylor Marshall		600m	Overall	(0:08.46)	(0:11.08)	(0:10.97)	(0:10.83)	(0:10.88)	(0:11.23)			
5	8	AMITY GAL	4	67.3	0:08.28	1:03.58 [5]	0:55.30 [5]	0:44.24 [7]	0:33.35 [6]	0:22.36 [7]	0:11.32 [8]	2.2L	0:33.35	+0
		Tiffani Brooker		600m	Overall	(0:08.28)	(0:11.06)	(0:10.89)	(0:10.99)	(0:11.04)	(0:11.32)			
6	3	OVIDIUS	8	69.1	0:08.11	1:03.59 [6]	0:55.48 [1]	0:44.81 [1]	0:33.96 [2]	0:22.91 [2]	0:11.87 [2]	2.3L	0:33.96	-3
		Yvette Lewis		1000m	Overall	(0:08.11)	(0:10.67)	(0:10.85)	(0:11.05)	(0:11.04)	(0:11.87)			
7	11	HARLEQUIN FIELD	2	67.4	0:08.53	1:03.81 [7]	0:55.28 [10]	0:44.15 [10]	0:33.08 [10]	0:22.16 [10]	0:11.32 [10]	3.6L	0:33.08	-1
		Jaden Lloyd		400m	Overall	(0:08.53)	(0:11.13)	(0:11.07)	(0:10.92)	(0:10.84)	(0:11.32)			
8	13	DARE TO SHARE	7	68.7	0:08.33	1:03.83 [8]	0:55.50 [7]	0:44.62 [6]	0:33.60 [7]	0:22.75 [6]	0:11.66 [6]	3.7L	0:33.60	+3
		Sariah Champkin		1000m	Overall	(0:08.33)	(0:10.88)	(0:11.02)	(0:10.85)	(0:11.09)	(0:11.66)			
9	12	SHOCK AND AWE	6	68.9	0:08.23	1:03.99 [9]	0:55.76 [2]	0:45.12 [3]	0:34.29 [3]	0:23.15 [3]	0:11.99 [4]	4.5L	0:34.29	-5
		Micheal Hellyer		1000m	Overall	(0:08.23)	(0:10.64)	(0:10.83)	(0:11.14)	(0:11.16)	(0:11.99)			
10	15	GRANITE PRINCE	1	66.7	0:08.46	1:04.08 [10]	0:55.62 [9]	0:44.66 [8]	0:33.65 [8]	0:22.69 [9]	0:11.61 [9]	4.9L	0:33.65	-4
		Kenji Yoshida		1000m	Overall	(0:08.46)	(0:10.96)	(0:11.01)	(0:10.96)	(0:11.08)	(0:11.61)			

Scratched: Perseids (#2), Kooled (#4), Olympic Legend (#6), Hard Landing (#9), Duchess Bree (#16)

Report Created: Sat 6 January 2024 17:53 GMT+10 (Note: Timing is based on position data)

[] Ranking at each section and finish .:-..- No data available at this section

NA No data available

SCN Saddle cloth number
DNF Did not finish

DNT Did not track



Page 12/13



Race 7: GREAT NORTHERN BENCHMARK 78 Handicap - 1100m



06 January 2024 - 17:26

Track Rating: Good 4, Weather: Overcast, Rail Position: True

Section Field Times					Overall 1:03.14 (0:08.11)	1000m 0:55.03 (0:10.67)	800m 0:44.36 (0:10.76)	600m 0:33.60 (0:11.10)	400m 0:22.50 (0:11.07)	200m 0:11.43 (0:11.43)				
Rank TAB Horse/Jockey			Barrier	Top Speed [km/h]	Fastest Section							Margin		Distance Travelled [m]
11	5	AMERICAN SAINT	13	65.2	0:08.66	1:04.37 [11]	0:55.71 [11]	0:44.47 [11]	0:33.38 [11]	0:22.29 [11]	0:11.26 [11]	6.4L	0:33.38	-2
		Justin Stanley		1000m	Overall	(0:08.66)	(0:11.24)	(0:11.09)	(0:11.09)	(0:11.03)	(0:11.26)			

Scratched: Perseids (#2), Kooled (#4), Olympic Legend (#6), Hard Landing (#9), Duchess Bree (#16)



